Chapter 5: Food, Fibre, and other Ecosystem Products

Coordinating Lead Authors: Rachel Bezner Kerr (USA/Canada), Toshihiro Hasegawa (Japan), Rodel Lasco (Philippines)

Lead Authors: Indra Bhatt (India), Delphine Deryng (Germany/France), Aidan Farrell (Trinidad and Tobago/Ireland), Helen Gurney-Smith (Canada/United Kingdom), Hui Ju (China), Salvador Lluch-Cota (Mexico), Francisco Meza (Chile), Gerald Nelson (USA), Henry Neufeldt (Denmark/Germany), Philip Thornton (Kenya/United Kingdom)

Contributing Authors: Guleid Artan (Kenya/Somalia), Ayansina Ayanlade (Nigeria), Marta Baraibar (Kenya/Spain), Manuel Barange (South Africa/Italy), Mucahid Mustafa Bayrak (The Netherlands), Ermias A. Betemariam (Kenya/Ethiopia), Edwin Castellanos (Guatemala), William Cheung (Canada), Priscilla Claeys (Belgium), Jennifer Clapp (Canada), Verónica Crespo-Pérez (Ecuador), Shouro Dasgupta (Italy/Bangladesh), Deborah Delgado Pugley (Peru), Alice Favero (USA), Jennifer Franco (The Netherlands), Eranga Galappaththi (Canada/Sri Lanka), Amelie Gaudin (USA/France), Adugna Gemeda (Ethiopia), Patrick Gonzalez (USA), Jack Heinemann (New Zealand/USA), Ann Kingiri (Kenya), Xiaoyue Li (China), Ana Maria Loboguerrero (Colombia), Dianne Mayberry (Australia), Kenneth Kemucie Mwangi (Kenya), Christine Negra (USA), Kari Marie Norgaard (USA), Hanson Nyantakyi-Frimpong (USA/Ghana), Patricia Pinho (Brazil), Julio C. Postigo (USA/Peru), Bronwen Powell (Canada), Victoria Reyes-García (Spain), Marta Rivera-Ferre (Spain), Abubakr A.M. Salih (Kenya/Sudan), Arnim Scheidel (Spain/Austria), Matthew Schnurr (Canada), Anna Schlingmann (Spain/Germany), Rupert Seidl (Germany), Gudeta W. Sileshi (Tanzania), Doris Soto (Chile), Pete Smith (United Kingdom), Elizabeth Sprout (United Kingdom/USA), M. Cristina Tirado-von der Pahlen (USA/Spain), Hitomi Wakatsuki (Japan), Jennifer Vanos

Review Editors: Pauline Dube (Botswana), James Morison (United Kingdom)

(Canada), Lewis Ziska (USA), Robert Zougmoré (Burkina Faso)

Chapter Scientists: Emily Baker (USA), Hitomi Wakatsuki (Japan), Elizabeth Sprout (United Kingdom/USA)

Date of Draft: 1 October 2021 **Notes:** TSU Compiled Version

Table of Contents

Exe	cutive Summary	4
5.1	Introduction	8
	5.1.1 Scope of the Chapter	8
	5.1.2 Starting Point: AR5 and Recent IPCC Special Reports	8
	5.1.3 Chapter Framework	
5.2	Observed Impacts and Key Risks	
	5.2.1 Detection and Attribution of Observed Impacts	
	5.2.2 Key Risks	
5.3	Methodologies and Associated Uncertainties	17
	5.3.1 Methodologies for Assessing Impacts and Risks	
	5.3.2 Methodologies for Assessing Vulnerabilities and Adaptation	
5.4	Crop-based Systems	
	5.4.1 Observed Impacts	
Box	5.1: Evidence for Simultaneous Crop Failures due to Climate Change	
	5.4.2 Assessing Vulnerabilities within Production Systems	27
	5.4.3 Projected Impacts	30
Box	5.2: Case Study: Wine	
	5.3: Pollinators	
_ 0		

	5.4: Soil Health	
	5.4.4 Adaptation Options	
5.5	Livestock-based Systems	45
	5.5.1 Observed Impacts	45
	5.5.2 Assessing Vulnerabilities	46
	5.5.3 Projected Impacts	47
	5.5.4 Adaptation in Livestock-based Systems	51
Box	5.5: Alternative Sources of Protein for Food and Feed	
	Forestry Systems	
	5.6.1 Observed Impacts	
	5.6.2 Projected Impacts	
	5.6.3 Adaptation	
Box	5.6: Contributions of Indigenous and local knowledge: an example	
5.7		
	5.7.1 Medicinal Plants	
	5.7.2 Resin and Gum	
	5.7.3 Wild Foods	
	5.7.4 Observed and Projected Impacts	
5.8	Ocean-based and Inland Fisheries Systems	69
J. .	5.8.1 Observed Impacts	70
	5 8 2 Assessing Vulnerabilities	70 71
	5.8.2 Assessing Vulnerabilities	
	5.8.4 Adaptation	73 71
Cra	ss-Chapter Box: MOVING PLATE: Sourcing food when species distributions change	
5.9		73 27
3.7	5.9.1 Observed Impacts	82 83
	5.9.2 Assessing Vulnerabilities	83 84
	5.9.3 Projected Impacts	86
	5.9.4 Aquaculture Adaptation	00
	5.9.5 Contributions of Indigenous, Traditional, and Local Knowledge	03
5 10	Mixed Systems	93 04
J.10	Mixed Systems	9 4 0.1
	5.10.2 Assessing Vulnerabilities	9 7 05
	5.10.3 Projected Impacts	95
Dov	5.7: Perspectives of crop and livestock farmers on observed changes in climate in the Sahel	
DUX	5.10.4 Adaptation Strategies	98
Dov	5.10.4 Adaptation Strategies 5.10.4 Adaptation and Maladaptation in Cocoa and Coffee Production	
	The Supply Chain from Postharvest to Food	
J.11	5.11.1 Current and Future Climate Change Impacts on Food Safety	
	5.11.1 Current and Future Climate Change Impacts on Food Loss in Storage, Distribution and	
	Processing	
	5.11.3 Current and Projected Impacts on Transportation and Distribution: Domestic and Intern	
	Trade	
	5.11.4 Adaptation in the Post-harvest Supply Chain	
5 12	Food Security, Consumption and Nutrition	
J.14	5.12.1 Introduction	
	5.12.1 Introduction	
	5.12.3 Observed Impacts	
D ~=	5 0. Degant I agest Cogo Study, Climate as Commanding Effect on Earl Securit	111
Box	5.9: Desert Locust Case Study: Climate as Compounding Effect on Food Security	
	5.12.4 Projected Impacts on Food Security	113
	5.12.4 Projected Impacts on Food Security	113 115
	5.12.4 Projected Impacts on Food Security	113 115 116
	5.12.4 Projected Impacts on Food Security	113115116118
	5.12.4 Projected Impacts on Food Security 5.10: Food Safety Interactions with Food Security and Malnutrition 5.12.5 Adaptation Options for Food Security and Nutrition 5.12.6 Changing Dietary Patterns 5.12.7 Integrated Multisectoral Food Security and Nutrition Adaptation Options	113115116118
Box	5.12.4 Projected Impacts on Food Security	113115116118119

5.13.1 Impacts of Global Land Deals on Land Use, Vulnerable Groups, and Adaptation to Climate
Change121
5.13.2 Trade-offs Generated by Agricultural Intensification and Expansion124
5.13.3 Competition Between Food Systems in Land and Ocean
5.13.4 Maladaptation Responses and sustainable solutions
5.13.5 Climate Change and Climate Response Impacts on Indigenous People130
5.13.6 Increased Presence of Financial Actors in the Agrifood System
5.13.7 Climate Change Interactions with other Drivers – Food-Water-Health-Energy-Security Nexus
5.14 Implementation Pathways to Adaptation and Co-benefits134
5.14.1 State of Adaptation of Food, Feed, Fibre, and Other Ecosystem Products134
Box 5.11: Agroecology as a Transformative Climate Change Adaptation Approach139
5.14.2 Enabling Conditions for Implementing Adaptation
Box 5.12: Is Climate-smart Agriculture Overlooking Gender and Power Relations?144
Box 5.13: Supporting youth adaptation in food systems145
5.14.3 Climate-resilient Development Pathways
Cross-Working Group Box BIOECONOMY: Mitigation and Adaptation via the Bioeconomy157
FAQ5.1: How is climate change (already) affecting people's ability to have enough nutritious food? 162
FAQ5.2: How will climate change impact food availability by mid and late century and who will suffer
most?163
FAQ5.3: Land is going to be an important resource for mitigating climate change: How is the
increasing competition for land threatening global food security and who will be affected the
most?164
FAQ5.4: What are effective adaptation strategies for improving food security in a warming world? 166
FAQ5.5: Climate change is not the only factor threatening global food security: other than climate
action, what other actions are needed to end hunger and ensure access by all people to nutritious
and sufficient food all year round?167
References169

Executive Summary

Current Impacts

1 2

Climate change impacts are stressing agriculture, forestry, fisheries, and aquaculture, increasingly hindering efforts to meet human needs (high confidence¹). Human-induced warming has slowed growth of agricultural productivity over the past 50 years in mid- and low-latitudes (medium confidence). Crop yields are compromised by surface ozone (high confidence). Methane emissions have negatively impacted crop yields by increasing temperatures and surface ozone concentrations (medium confidence). Warming is negatively affecting crop and grassland quality and harvest stability (high confidence). Warmer and drier conditions have increased tree mortality and forest disturbances in many temperate and boreal biomes (high confidence), negatively impacting provisioning services (medium confidence). Ocean warming has decreased sustainable yields of some wild fish populations (high confidence). Ocean acidification and warming have already affected farmed aquatic species (high confidence). {5.2.1, 5.4.1, 5.5.1, 5.6.1, 5.7.1, 5.8.1, 5.9.1}

Warming has altered the distribution, growing area suitability and timing of key biological events, such as flowering and insect emergence, impacting food quality and harvest stability (high confidence). It is very likely² that climate change is altering the distribution of cultivated, wild terrestrial, marine and freshwater species. At higher-latitudes warming has expanded potential area but has also altered phenology (high confidence), potentially causing plant-pollinator and pest mismatches (medium confidence). At low-latitude temperatures have crossed upper tolerance thresholds more frequently leading to heat stress (high confidence). {5.4.1, 5.7.4, 5.8.1, Cross-Chapter Box MOVING PLATE this Chapter, 5.12.3.4}

Climate-related extremes have affected the productivity of all agricultural and fishery sectors, with negative consequences for food security and livelihoods (*high confidence*). The frequency of sudden food production losses has increased since at least mid-20th century on land and sea (*medium evidence*, *high agreement*). Droughts, floods, and marine heatwaves contribute to reduced food availability and increased food prices, threatening food security, nutrition, and livelihoods of millions (*high confidence*). Droughts induced by the 2015-2016 El Niño, partially attributable to human influences (*medium confidence*), caused acute food insecurity in various regions, including eastern and southern Africa and the dry corridor of Central America (*high confidence*). In the northeast Pacific, a recent 5-year warm period impacted the migration, distribution, and abundance of key fish resources (*high confidence*). Increasing variability in grazing systems has negatively affected animal fertility, mortality, and herd recovery rates, reducing livestock keepers' resilience (*medium confidence*). {WGI AR6 Sections 11.2-11.8, 5.2.1, 5.4.1, 5.4.2, 5.5.2,5.8.1, 5.9.1, 5.12.1, 5.14.2, 5.14.6, Cross-Chapter Box MOVING PLATE this Chapter}

Climate change impacts everybody, but vulnerable groups, such as women, children, low-income households, Indigenous or other minority groups and small-scale producers, are often at higher risk of malnutrition, livelihood loss, rising costs and competition over resources (high confidence). Increasing competition for land, energy, and water, exacerbates impacts of climate change on food security (high confidence). {5.4.2.2, 5.5.2.6; 5.8.2.2, 5.9.2.1, 5.12.2, 5.12.3.1; 5.12.3.2; 5.12.3.3; 5.13.1, 5.13.3, 5.13.4}

Projected Impacts

Climate change will make some current food production areas unsuitable (*high confidence*). Current global crop and livestock areas will increasingly become climatically unsuitable under a high emission scenario (*high confidence*) (e.g.,10% by 2050, over 30 % by 2100 under SSP-8.5 vs below 8% by 2100 under SSP1-2.6). Increased, potentially concurrent climate extremes will periodically increase simultaneous losses

In this Report, the following summary terms are used to describe the available evidence: limited, medium, or robust; and for the degree of agreement: low, medium, or high. A level of confidence is expressed using five qualifiers: very low, low, medium, high, and very high, and typeset in italics, e.g., *medium confidence*. For a given evidence and agreement statement, different confidence levels can be assigned, but increasing levels of evidence and degrees of agreement are correlated with increasing confidence.

In this Report, the following terms have been used to indicate the assessed likelihood of an outcome or a result: Virtually certain 99–100% probability, Very likely 90–100%, Likely 66–100%, About as likely as not 33–66%, Unlikely 0–33%, Very unlikely 0–10%, and Exceptionally unlikely 0–1%. Additional terms (Extremely likely: 95–100%, More likely than not >50–100%, and Extremely unlikely 0–5%) may also be used when appropriate. Assessed likelihood is typeset in italics, e.g., *very likely*. This Report also uses the term 'likely range' to indicate that the assessed likelihood of an outcome lies within the 17-83% probability range.

in major food-producing regions (*medium confidence*). {WGI Section 11.8, 5.2.2, 5.4.1, 5.4.3, 5.5.2, 5.5.3, Cross-Chapter Box MOVING PLATE in Chapter 5 this Chapter, Section 5.12.4}

Impacts on food availability and nutritional quality will increase the number of people at risk of hunger, malnutrition and diet-related mortality (high confidence). Climate change will increase the number of people at risk of hunger in mid-century, concentrated in Sub-Saharan Africa, South Asia and Central America (high confidence) (e.g. between 8 million under SSP1-6.0 to 80 million people under SSP3-6.0). Increased CO₂ concentrations will reduce nutrient density in some crops (high confidence). Climate change will increase loss of years of full health³ by 10% in 2050 under RCP8.5 due to undernutrition and micronutrient deficiencies (medium evidence, high agreement). {5.2.2, 5.4.2, 5.4.3, 5.12.1.2, 5.12.4; Cross-Chapter Box MOVING PLATE this Chapter}

Climate change will increasingly expose outdoor workers and animals to heat stress, reducing labour capacity, animal health, and dairy and meat production (high confidence). The number of days with climatically stressful conditions for outdoor workers will increase by up to 250 workdays per year by century's end in some parts of South Asia, tropical sub-Saharan Africa and parts of Central and South America under SSP5-8.5, with negative consequences such as reduced food productivity, higher costs and prices (medium confidence). From early-to end-century, cattle, sheep, goats, pigs and poultry in the low latitudes will face 72-136 additional days per year of extreme stress from high heat and humidity under SSP5-8.5. Meat and milk productivity will be reduced (medium confidence). {5.5.3.4; 5.12.4}

Climate change will further increase pressures on terrestrial ecosystem services supporting global food systems (*high* confidence). Climate change will reduce the effectiveness of pollinator agents as species are lost from certain areas, or the coordination of pollinator activity and flower receptiveness is disrupted in some regions (*high* confidence). Greenhouse gas emissions will negatively impact air, soil, and water quality, exacerbating direct climatic impacts on yields (*high* confidence). {5.4.3, Box5.3, Box5.4, 5.5.3.4; 5.7.1, 5.7.4, 5.10.3}

Climate change will significantly alter aquatic food provisioning services and water security with regional variances (high confidence). Climate change will reduce marine fisheries and aquaculture productivity, altering the species that will be fished or cultured, and reducing aquaculture habitat in tropical and sub-tropical areas (high confidence).. Global ocean animal biomass will decrease by 5 to 17% under RCP2.6 and 8.5 respectively from 1970 to 2100 with an average decline of 5% for every 1°C of warming, affecting food provisioning, revenue value and distribution, (medium confidence). Global marine aquaculture will decline under warming and acidification from 2020 to 2100, with potential short-term gains for temperate finfish and overall negative impacts on bivalve aquaculture from habitat reduction (50-100% for some countries in the Northern Hemisphere) (medium confidence). Changes in precipitation, sea level, temperature, and extreme climate events will affect food provisioning from inland and coastal aquatic systems (high confidence). Sea-level rise and altered precipitation will increase coastal inundation and water conflicts between water-dependent sectors, such as rice production, direct human use, and hydropower (medium confidence). {5.8.3, 5.9.3, 5.13, Cross-Chapter Box SLR in Chapter 3}.

The occurrence and distribution of pests, weeds and diseases, including zoonoses, in agricultural, forest and food systems (terrestrial and aquatic) will be altered and their control will become costlier (*medium confidence*). Changes in the rates of reproduction and distribution of weeds, insect pests, pathogens and disease vectors will increase biotic stress on crops, forests, and livestock, and will increase the risk of biodiversity loss and ecosystem degradation (*medium evidence*, *high agreement*). Risks will increase for climate-driven emerging zoonoses (*medium evidence*, *high agreement*). {5.4.1.3, 5.9.4, Cross-Chapter Box MOVING PLATE this Chapter}

Forest production systems will have variable responses to climate change across regions, with negative effects being more predominant in tropical forests (high confidence). In temperate and boreal regions, some productivity gains are projected, but tree mortality will increase in some areas (high confidence). In tropical forests, change in species composition and forest structure will lower production (medium confidence). Some models project a possible increase in global wood supply and lowering of average wood

³ Disability-Adjusted Life Years or DALYs.

prices, but they do not account for the negative impacts of extreme events and thus possibly overestimate the wood supply (*medium confidence*). {5.6.2}

Climate change will negatively impact food safety (*high confidence*). Higher temperatures and humidity will favour toxigenic fungi, plant and animal-based pathogens, and harmful algal blooms (HABs) (*high confidence*). More frequent and intense flood events and increased melting of snow and ice will increase food contamination (*high confidence*). Incidence and severity of harmful algal blooms and water-borne diseases will increase, as will indirect effects from infrastructure damage during extreme events (*high confidence*). {5.4.3, 5.5.2.3, 5.8.1, 5.8.2, 5.8.3, 5.9.1, 5.11.1, 5.11.3, 5.12.3; Cross-Chapter Box ILLNESS in Chapter 2}

Adaptation

Many autonomous adaptation options have been implemented in both terrestrial and aquatic systems, but on-farm adaptations are insufficient to meet SDG2 (high confidence). Autonomous responses include livestock and farm management, switching varieties/species and altered timing of key farm activities such as planting or stocking (high confidence). However, because of limited adaptive capacities and non-climatic compounding drivers of food insecurity, SDG2 will not be met (high confidence). {Table 5.1, 5.4.4; 5.5.4, 5.9.4, 5.10.4; 5.12.4}

Various adaptation options are currently feasible and effective at reducing climate impacts in different socio-cultural, economic, and geographical contexts (high confidence) but some lack adequate economic or institutional feasibility or information on limits (medium confidence). Feasible and effective options include cultivar improvements, community-based adaptation, agricultural diversification, climate services, adaptive eco-management in fisheries and aquaculture. There is limited evidence, medium agreement on the institutional feasibility or cost effectiveness of adaptation activities, and the limits to such adaptations. {5.4.4, 5.5.4, 5.6.3, 5.8.4, 5.9.4, 5.10.4, 5.11.4, 5.12.4, 5.14.1}

Ecosystem-based approaches such as diversification, land restoration, agroecology, and agroforestry have the potential to strengthen resilience to climate change with multiple co-benefits but trade-offs and benefits vary with socio-ecological context (high confidence). Ecosystem-based approaches support long-term productivity and ecosystem services such as pest control, soil health, pollination and buffering of temperature extremes (high confidence), but potential and trade-offs vary by socio-economic context, ecosystem zone, species combinations and institutional support (medium confidence). {5.4.4.4, 5.6.3, 5.10.4, 5.14.1, Cross-Chapter Box NATURAL in Chapter 2; Cross-Working Group Box BIOECONOMY this Chapter}

Bio-based products as part of a circular bioeconomy have potential to support adaptation and mitigation, with sectoral integration, transparent governance and stakeholder involvement key to maximizing benefits and managing trade-offs (high confidence). A sustainable bioeconomy relying on bioresources will need to be supported by technology innovation and international cooperation and governance of global trade to disincentivize environmental and social externalities (medium confidence). {Cross-Working Group Box BIOECONOMY this Chapter}

Sustainable resource management in response to distribution shifts of terrestrial and aquatic species under climate change is an effective adaptation option to reduce food and nutritional risk, conflict and loss of livelihood (*medium confidence*). Adaptive transboundary governance and ecosystem-based management, livelihood diversification, capacity development and improved knowledge-sharing will reduce conflict and promote the fair distribution of sustainably-harvested wild products and revenues (*medium confidence*). Other options include shared quotas and access rights considering trade-offs, shifting livelihoods to follow target species, new markets for emerging species, and technology {Cross Chapter Box MOVING PLATE this Chapter, 5.8.4, 5.14.3.4}

Implemented adaptation in crop production will be insufficient to offset the negative effects of climate change (*high confidence*). Currently available management options have the potential to compensate global crop production losses due to climate change up to \sim 2- $^{\circ}$ C warming, but the negative impacts even with adaptation will grow substantially from the mid-century under high temperature change scenarios (*high*

confidence). Regionally, the negative effects will prevail sooner where current temperatures are already higher as in lower latitudes (*high confidence*). {5.2.2, 5.4.3, 5.4.4, 5.8.4, 5.9.4, 5.14.2.4}

Supportive public policies will enhance effectiveness and/or feasibility of adaptation in ecosystem provisioning services (*medium confidence*). Policies that support system transitions include shifting subsidies, removing perverse incentives, regulation and certification, green public procurement, investment in sustainable value chains, support for capacity-building, access to insurance premiums and payments for ecosystem services, social protection, among others (*medium confidence*). {5.4.4.3; 5.4.4.4; 5.10.4.4; 5.12.6; 5.13.4; 5.14.1.3; 5.14.2.4; Box 5.13, Cross-Working Group Box BIOECONOMY in Chapter 2}.

Harnessing youth innovation and vision alongside other SDGs such as gender equity, Indigenous knowledge, local knowledge, urban and rural livelihoods, will support effective climate change adaptation to ensure resilient economies in food systems (high confidence). Adaptation strategies that address power inequities lead to co-benefits in equity outcomes and resilience for vulnerable groups (medium confidence). Indigenous knowledge and local knowledge facilitate adaptation strategies for ecosystem provisioning, especially when combined with scientific knowledge using participatory and community-based approaches (high confidence). {5.4.4.3, Table 5.6, 5.6.3, 5.8.4, 5.9.2, 5.9.4.1, 5.9.5, 5.10.2.2, 5.12.7, 5.12.8, 5.13.4, 5.13.5, 5.14.1.1, 5.14.1.2, 5.14.1.4,5.14.2.1, Box 5.13, 5.14.2.2 }

Policy decisions related to climate change adaptation and mitigation that ignore or worsen risks of adverse effects for different groups and ecosystems increase vulnerability, negatively affect capacity to deal with climate impacts, and impede sustainable development (medium confidence with robust evidence, medium agreement). Lacking sufficient stakeholder participation, large-scale land acquisitions have had mostly negative implications for vulnerable groups and climate change adaptation (high confidence). Policy and program appraisal of adaptation options that consider the risks of adverse effects across different groups at different scales and use inclusive rights-based approaches help avoid maladaptation (medium confidence). Successful forest adaptation involves recognition of land rights and cooperation with Indigenous Peoples and other local communities who depend on forest resources (high confidence). {5.6.3; 5.12.3, 5.13.1; 5.13.2; 5.14.2.1}

Financial barriers limit implementation of adaptation options in agriculture, fisheries, aquaculture and forestry and vastly more public and private investment is required (high confidence). Public-sector investment in adaptation of agriculture, forestry and fisheries has grown four-fold since 2010 but adaptation costs will be much higher to meet future adaptation needs (medium confidence). Expanding access to financial services and pooling climate risks will enable and incentivize climate change adaptation (medium confidence). {5.14.3, 5.14.5., Cross-Chapter Box FINANCE in Chapter 17}.

Climate-resilient development pathways offer a way forward to guide climate action in food system transitions, but operationalisation is hampered by limited indicators and analyses (*medium confidence*). Robust analyses are needed that detail plausible pathways to move towards more resilient, equitable and sustainable food systems in ways that are socially, economically and environmentally acceptable through time (*high confidence*). Appropriate monitoring and rapid feedback to food system actors will be critical to the success of many current and future adaptation actions (*high confidence*). {5.14.4}

5.1 Introduction

5.1.1 Scope of the Chapter

This chapter assesses the scientific literature produced after AR5 dealing with past, current, and future climate change effects on managed ecosystems that provide provisioning and cultural services. It spans low and high intensity production systems for food, feed, fibre, and other ecosystem products.

Climate change has already had global impacts, including high income countries. Special emphasis is placed on the assessment of vulnerabilities of particular groups that are context- and location-specific, such as Indigenous Peoples and other minorities, women and small-scale food producers. The report builds on the IPCC AR5 and recent Special Reports. This chapter combines food systems, fibre, wood, and other products from ecosystems previously detailed in separate chapters of AR5, with an increased focus on ecosystem services, including the long-term sustainability of the global food system (Figure 5.1). The chapter focuses on key climate risks, implementation and outcomes of adaptation solutions for different groups as well as limits to adaptation.

5.1.2 Starting Point: AR5 and Recent IPCC Special Reports

AR5 Chapter 7 reported with *high confidence* that food production systems were being negatively impacted by climate change, including both terrestrial and aquatic food species (Porter et al., 2014). Increased temperatures will have large negative impacts on the food production system under 2°C warming by late 20th century, with temperatures exceeding 4°C posing even greater risk to global food security (Porter et al., 2014). Adaptation options are needed to reduce the risk from climate change, but there was limited information of their effectiveness.

The 1.5°C Special Report concluded that climate-related risks to food security will rise under 1.5°C and will increase further under 2°C or higher. Above 1.5°C, currently available adaptation options will be much less effective and site-specific limits to adaptation will be reached for vulnerable regions and sectors. There was high confidence that limiting warming to 1.5°C will result in smaller net reductions in yields of major crops affecting food availability and nutrition, and that rising temperatures will adversely affect livestock via changes in feed quality, fertility, production, spread of diseases and water availability.

The SRCCL expanded beyond the 1.5°C report to provide more in-depth information on climate change interactions with food security, desertification, and degradation. There was *high confidence* that climate risks, both for slow changes and extreme events, are interlinked with ecosystem services, health, and food security, often cascading and potentially reinforcing effects. Climate change already affects all dimensions of food security, namely availability, access, utilization, and stability, by disrupting food production, quality, storage, transport, and retail. These effects exacerbate competition for land and water resources, leading to increased deforestation, biodiversity reduction and loss of wetlands. With *high certainty*, limiting global warming would lower future risks related to land, such as water scarcity, fire, vegetation shifts, degradation, desertification and food insecurity and malnutrition, particularly for those most vulnerable today: small-scale food producers in low-income countries, Indigenous communities, women, and the urban poor. SRCCL assessed a range of adaptation pathways to increase food resilience.

The SROCC identified climate change impacts of warming, deoxygenation and acidification of the ocean and reductions in snow, sea ice and glaciers as having major negative impacts on fisheries and crops watered from mountain runoff, agriculture. These impacts affect food provisioning of food and directly threatening livelihoods and food security of vulnerable coastal communities and glacier-fed river basins. Climate change impacts on fisheries will be particularly high in tropical regions, where reductions in catch are expected to be among the largest globally, leading to negative economic and social effects for fishing communities and with implications for the supply of fish and shellfish (*high confidence*). While specific impacts will depend on the level of global warming and mitigative action to improve fisheries and aquaculture management, some current management practices and extraction levels may not be viable in the future.

5.1.3 Chapter Framework

This chapter is taking a food systems approach similar to the food security chapter in SRCCL (Mbow et al., 2019), with close attention to food system linkages, interactions and impacts on ecosystem services and biodiversity (Steffen et al., 2015; Raworth, 2017; Gerten et al., 2020). Climate change directly affects food systems, and the impacts on terrestrial or aquatic food production will become increasingly negative, although regionally some changes may be beneficial in the near future (Porter et al., 2014). Current food system trajectories are leading to biodiversity loss, land and aquatic ecosystem degradation without delivering food security and nutrition, sustainable and healthy livelihoods to many (Steffen et al., 2015). Addressing climate change in isolation ignores these interconnections, which is why the chapter considers integrated adaptation solutions to allow humanity to thrive in the long term. At the same time, social foundations of equality, justice and political participation are crucial in order to move toward a safe operating space for humanity (Raworth, 2017). The SDGs provide the most comprehensive set of metrics of humanity's progress in achieving equitable and thriving socio-ecological systems. Therefore, while the focus of this chapter is climate change impacts, vulnerability and adaptation of food systems, feed, fibre and other ecosystem products, other environmental and social challenges are considered concomitantly.

Food system and natural systems interact via political, economic, social, cultural, and demographic factors in complex ways, leading to food security and sustainability outcomes. The food system has a supply (production) and demand (consumption) side, connected via processing, trade and retail, with loss and waste streams all along the food chain. Natural ecosystems provide multiple services (regulating, supporting, provisioning, cultural) to the food system. Food security and nutrition strongly depend on the driving forces connecting food and natural systems while at the same time positively or negatively influencing them. Climate change frequently exacerbates the effects of other drivers of change, further limiting the environment within which humanity can safely operate and thrive. The chapter assesses how climate change affects the four pillars of food security and nutrition and how these effects can be mediated by various factors, including our adaptation responses, social equity, underlying ecosystem services and governance (Figure 5.1). Adaptation solutions are a major emphasis of this chapter, including many ecosystem-based adaptation options (Table 5.1), which fall under the broader umbrella of nature-based solutions (Seddon et al., 2020).

Ecosystem-based adaptation, defined as the "use of ecosystem management activities to increase the resilience and reduce the vulnerability of people and ecosystems to climate change" (Campbell et al., 2009), has at its core the recognition that there are unexploited synergies in agricultural systems that can increase productivity and resilience. These can result from increasing biodiversity, adding organic matter to soils, integrating livestock and aquatic species, including aquaculture, into farming practices, broadening landscape practices to exploit crop-forestry synergies, supporting beneficial insect populations, and altering pest management practices that have unintended negative consequences. In addition, the chapter considers socio-economic strategies to build resilience in the food system, strengthening local and regional economies, building on Indigenous and local knowledge, addressing social inequity, inclusive, participatory and democratic governance of food systems (HLPE, 2019; Wezel et al., 2020).

CIR

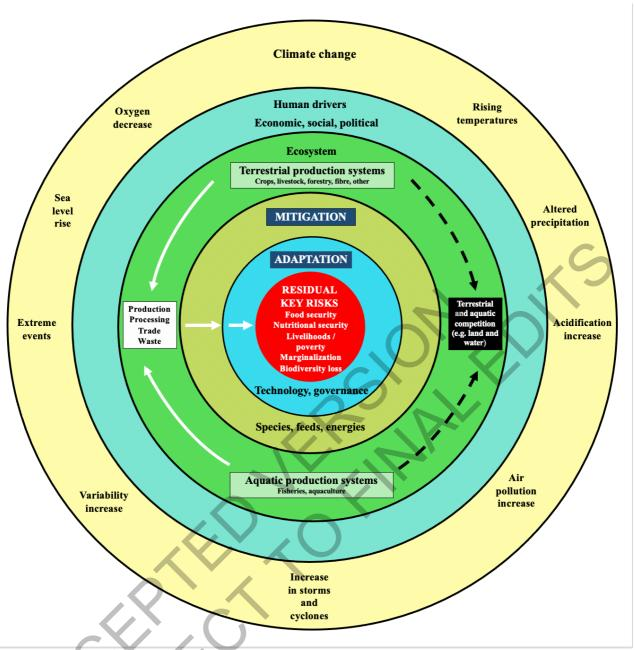


Figure 5.1: Conceptual framework of Chapter 5

Table 5.1: Adaptation strategies assessment in food, fibre, and other ecosystem provisioning services.

Adaptation strategies/options	Systems	Benefits	Constraints or enablers	Confidence	Relevant sections
Ecosystem-based integrated approaches such as agroecology that increase soil organic matter, enhance soil and water conservation, and diversify food production systems Certain types of urban	Crops	Improve resilience of food systems Provide mitigation measures and co-benefits in health, ecosystem services and other	Secure tenure arrangements are often critical for delivering successful ecosystem-based adaptation.	High	(5.4.4.5, 5.6.3, 5.12.3, Cross- Chapter Box NATURAL in Chapter 2, 5.14.3.6, 5.14.3.11; Cross- Chapter Box
agriculture		sustainable development goals			HEALTH in Chapter 7)

		• Improve			
		productivity and			
		yield stability			
		-	D 11 1 1	77. 1	(5.4.4.4
• Increasing	Crops,	• Increase	Policies and	High	(5.4.4.4,
agroecosystem diversification through	Livestock, Aquacultur	resilience, productivity,	technologies that support		5.14.3.1, 5.14.3.6)
-expanding crop,	e, Mixed,	and	diversification at		3.14.3.0)
animal, fish and other	Agroforestr	sustainability of	landscape and farm		
species genetic	y systems	farming systems	levels: programs		
diversity		under climate	that reward farmers		
-varying spatial and		change.	for diversification		
temporal arrangements			practices, reduced		
including mixed planting, crop			incentives for intensified		
rotations, integrated			monocultures,		
crop, livestock and			extension support		
agroforestry systems			and market		•
			infrastructure for		
			diverse crops, and		
			productivity		
			research on a greater variety of crops with		
			support for post-		
			harvest processing		
			and regional		
			markets		
• Changing the relative	Crops-	• Increase	Gender inequalities	Medium	(5.5.4;
emphasis on crops and	livestock	resilience	can act as a risk		5.10.4)
	122177.0d		multiplion		
livestock Changing crop	mixed system		multiplier		
Changing crop varieties and livestock	system		multiplier		
 Changing crop 		2	multiplier		
Changing crop varieties and livestock	system particularly in the tropics and	2	multiplier		
Changing crop varieties and livestock	system particularly in the	5/0	multiplier		
Changing crop varieties and livestock	system particularly in the tropics and	× <0	multiplier		
Changing crop varieties and livestock breeds and species	system particularly in the tropics and subtropics				
Changing crop varieties and livestock breeds and species Indigenous and local	system particularly in the tropics and subtropics Crops,	• Increase	Indigenous	High	(5.4.4.5,
Changing crop varieties and livestock breeds and species Indigenous and local knowledge including	system particularly in the tropics and subtropics Crops, Forestry,	resilience and	Indigenous knowledge and local	High	5.6.3,
Changing crop varieties and livestock breeds and species Indigenous and local knowledge including participatory plant	system particularly in the tropics and subtropics Crops,	resilience and sustainability of	Indigenous knowledge and local knowledge can	High	
Changing crop varieties and livestock breeds and species Indigenous and local knowledge including	system particularly in the tropics and subtropics Crops, Forestry,	resilience and	Indigenous knowledge and local	High	5.6.3,
Changing crop varieties and livestock breeds and species Indigenous and local knowledge including participatory plant breeding or	system particularly in the tropics and subtropics Crops, Forestry,	resilience and sustainability of food, fibre, forest, and small-scale	Indigenous knowledge and local knowledge can facilitate adaptation when combined with scientific	High	5.6.3,
Changing crop varieties and livestock breeds and species Indigenous and local knowledge including participatory plant breeding or community-based	system particularly in the tropics and subtropics Crops, Forestry,	resilience and sustainability of food, fibre, forest, and small-scale fisheries	Indigenous knowledge and local knowledge can facilitate adaptation when combined with scientific knowledge and	High	5.6.3,
Changing crop varieties and livestock breeds and species Indigenous and local knowledge including participatory plant breeding or community-based	system particularly in the tropics and subtropics Crops, Forestry,	resilience and sustainability of food, fibre, forest, and small-scale	Indigenous knowledge and local knowledge can facilitate adaptation when combined with scientific knowledge and utilized in	High	5.6.3,
Changing crop varieties and livestock breeds and species Indigenous and local knowledge including participatory plant breeding or community-based	system particularly in the tropics and subtropics Crops, Forestry,	resilience and sustainability of food, fibre, forest, and small-scale fisheries	Indigenous knowledge and local knowledge can facilitate adaptation when combined with scientific knowledge and utilized in management	High	5.6.3,
Changing crop varieties and livestock breeds and species Indigenous and local knowledge including participatory plant breeding or community-based	system particularly in the tropics and subtropics Crops, Forestry, Fisheries	resilience and sustainability of food, fibre, forest, and small-scale fisheries production	Indigenous knowledge and local knowledge can facilitate adaptation when combined with scientific knowledge and utilized in management regimes.	High Medium	5.6.3, 5.14.3)
Changing crop varieties and livestock breeds and species Indigenous and local knowledge including participatory plant breeding or community-based adaptation	system particularly in the tropics and subtropics Crops, Forestry,	resilience and sustainability of food, fibre, forest, and small-scale fisheries	Indigenous knowledge and local knowledge can facilitate adaptation when combined with scientific knowledge and utilized in management		5.6.3,
Changing crop varieties and livestock breeds and species Indigenous and local knowledge including participatory plant breeding or community-based adaptation Land restoration	system particularly in the tropics and subtropics Crops, Forestry, Fisheries	resilience and sustainability of food, fibre, forest, and small-scale fisheries production	Indigenous knowledge and local knowledge can facilitate adaptation when combined with scientific knowledge and utilized in management regimes. Partnerships between key stakeholders such as		5.6.3, 5.14.3)
Changing crop varieties and livestock breeds and species Indigenous and local knowledge including participatory plant breeding or community-based adaptation Land restoration Agroforestry	system particularly in the tropics and subtropics Crops, Forestry, Fisheries	resilience and sustainability of food, fibre, forest, and small-scale fisheries production • Improve resilience and	Indigenous knowledge and local knowledge can facilitate adaptation when combined with scientific knowledge and utilized in management regimes. Partnerships between key stakeholders such as researchers, forest		5.6.3, 5.14.3)
Changing crop varieties and livestock breeds and species Indigenous and local knowledge including participatory plant breeding or community-based adaptation Land restoration Agroforestry	system particularly in the tropics and subtropics Crops, Forestry, Fisheries	resilience and sustainability of food, fibre, forest, and small-scale fisheries production • Improve resilience and	Indigenous knowledge and local knowledge can facilitate adaptation when combined with scientific knowledge and utilized in management regimes. Partnerships between key stakeholders such as researchers, forest managers,		5.6.3, 5.14.3)
Changing crop varieties and livestock breeds and species Indigenous and local knowledge including participatory plant breeding or community-based adaptation Land restoration Agroforestry	system particularly in the tropics and subtropics Crops, Forestry, Fisheries	resilience and sustainability of food, fibre, forest, and small-scale fisheries production • Improve resilience and	Indigenous knowledge and local knowledge can facilitate adaptation when combined with scientific knowledge and utilized in management regimes. Partnerships between key stakeholders such as researchers, forest managers, Indigenous and local		5.6.3, 5.14.3)
Changing crop varieties and livestock breeds and species Indigenous and local knowledge including participatory plant breeding or community-based adaptation Land restoration Agroforestry	system particularly in the tropics and subtropics Crops, Forestry, Fisheries	resilience and sustainability of food, fibre, forest, and small-scale fisheries production • Improve resilience and	Indigenous knowledge and local knowledge can facilitate adaptation when combined with scientific knowledge and utilized in management regimes. Partnerships between key stakeholders such as researchers, forest managers, Indigenous and local forest dependent		5.6.3, 5.14.3)
Changing crop varieties and livestock breeds and species Indigenous and local knowledge including participatory plant breeding or community-based adaptation Land restoration Agroforestry	system particularly in the tropics and subtropics Crops, Forestry, Fisheries	resilience and sustainability of food, fibre, forest, and small-scale fisheries production • Improve resilience and	Indigenous knowledge and local knowledge can facilitate adaptation when combined with scientific knowledge and utilized in management regimes. Partnerships between key stakeholders such as researchers, forest managers, Indigenous and local		5.6.3, 5.14.3)

1	l mer i				1 /5 1 4 2 4
• Improved management	Fisheries	• Promote		Medium	(5.14.3.4;
practices that consider		sustainable			Cross-
fish stocks and the		harvesting and			Chapter Box
ecosystem (ecosystem-		fair distribution			MOVING
based management,		of wild fish			PLATE this
adaptive management,		products and			Chapter)
co-management,		revenues			
adaptive eco-		 Proactive 			
management, and		dynamic			
active adaptive		fisheries			
management)		management			
Adopting		and			
complementary		diversification			
productive activities to		based on			
reduce economic		scientific,			
dependence on		Indigenous and			
fisheries		local knowledge			
• Developing capacity		will facilitate			
• Improving information		adaptive			
flows in adaptive co-		fisheries			
management		planning and	63		_
transboundary		reduce conflict			
resource management		(national and			
• Gear or vessel		international)			
modifications		over resources.			
	Aquacultur	• Enhance	6 (1)	11: -1.	(5.14.2.5)
Adaptation options	•		Governance that	High	(5.14.3.5)
that incorporate	e	sustainable	recognizes		
ecological knowledge		aquaculture	unexploited		
and risk into		production	biological and		
management decisions			socioeconomic		
in the near- and long-			food system		
term			synergies and		
			equity would lead to		
			positive adaptation		
		Y ,()	strategy		
			development and		
			implementation, but		
			options may be		
			limited for those		
			most at risk due to		
		1	technological cost		
			and low financial		
			and low linancial access		
• Effective linkage of	Freshwater	Reduce the risk	Changing	Medium	(5.8.4,
freshwater aquatic	fisheries	of food	precipitation	wieaium	5.9.4.)
	and	insecurity and			J.7.4.J
food provisioning		livelihood loss	patterns will increase competition		
management to the	aquaculture	for those reliant	for limited		
adaptation plans of	systems,	on freshwater			
other water-using		on freshwater for inland	freshwater supplies.		
sectors, considering					
trade-offs of		fisheries and			
production with		aquaculture			
community nutritional					
needs					

Agricultural production systems that integrate crops, livestock, forestry, fisheries, and aquaculture	Mixed system	Increase food production per unit of land Reduce climate risks Reduce GHG emission Confer buffering capacity Increasing household resilience though the benefits and challenges depend on local context.	Uncertainties exist concerning the scalability of integrated systems; their uptake face particular barriers around risk, land tenure, social inclusion, information and management skill, and the nature and timing of benefit flows.	High	(5.10.4)
• Investments in	Post-	Improve food	The extent to which	Medium	(5.11.4)
improved humidity	harvest	utilization and	adaptation activities	1.100.000	(3.11.1)
and temperature		access and	beyond harvest are		
control in storage facilities for perishable		thereby resilience to	cost-effective, and the limits to such		
items, and changes in		climate change.	adaptation, are		
public policy that		_	location-specific and		
control international trade and domestic			largely unknown		
market transactions					
• Integrated	Production	• Protect	Differentiated	Medium	(5.12.4)
multisectoral food system adaptation	and post- harvest	vulnerable	responses based on food security level		
approaches that	narvest	groups against livelihood risks;	and climate risk can		
address food		• Enhance	be effective.		
production,		responsiveness			
consumption, and equity issues.		to extreme events			
 Nutrition and gender 					
sensitive agriculture					
programs, adaptive social protection and					
disaster risk					
management are					
examples. • Rights-based	Production	Improved food	Focus on	Medium	(5.12.4)
approaches, including	and post-	security and	meaningful	Meatum	(3.12.4)
legislation, gender	harvest	nutrition for	participation in		
transformative		marginalized	governance, design, and implementation		
approaches to agriculture,		groups; • Increased	of adaptation		
recognition of rights to		resilience	strategies of those		
land, seeds, fishing areas and other natural		through	groups who are		
resources, and		capacity- building of	vulnerable including gender. Can be		
community-based		marginalized	conflicts and		
adaptation.		groups; • Address	tradeoffs, such as		
		• Address questions of	between addressing land rights or		
		access to	traditional fishing		
		resources for	grounds.		
		marginalized groups.			

Climate services	Production	Can support	For some high- and	Medium	(5.14.1)
		decision-makers it	medium-income		
		agriculture by	countries, evidence		
		providing tailored	suggests that climate		
		information that	services have been		
		can inform the	underutilized. In		
		implementation of	low-income		
		specific adaptation			
		options	climate services can		
			increase yields,		
			incomes and		
			promote changes in		
			farmers' practices,		
			but low confidence		
			that climate services		
			are delivering on		
			their potential,		
			whether they are		
			being accessed by		
			the vulnerable, and		
			how these services		•
			are contributing to		
			food security and		
			nutrition.		

5.2 Observed Impacts and Key Risks

5.2.1 Detection and Attribution of Observed Impacts

Detection and attribution of climate change impacts on the food system remain challenging because many non-climate drivers are involved (Porter et al., 2014), but have been improved by recently developed climate model outputs tailored for impact attribution (Iizumi et al., 2018; Moore, 2020; Ortiz-Bobea et al., 2021).

Climate change has caused regionally different, but mostly negative, impacts on crop yields, quality, and marketability of products (*high confidence*) (see Section 5.4.1 for observed impacts). There is *medium evidence and high agreement* that the effects of human-induced climate warming since the pre-industrial era has had significantly negative effects on global crop production, acting as a drag on the growth of agricultural production (Iizumi et al., 2018; Moore, 2020; Ortiz-Bobea et al., 2021). One global study using an empirical model estimated the negative effect of anthropogenic warming trends from 1961 to 2017 to be on average 5.3 % for three staple crops (5.9% for maize, 4.9% for wheat, and 4.2 % for rice) (Moore, 2020). Another study using a process-based crop model found a yield loss of 4.1% (0.5-8.4%) for maize and 4.5% (0.5-8.4%) for soybean between 1981 and 2010 relative to the non-warming condition, even with CO₂ fertilisation effects (Iizumi et al., 2018). Human-induced warming trends since 1961 have also slowed down the growth of agricultural total factor productivity by 21% (Ortiz-Bobea et al., 2021). Regionally, heat and rainfall extremes intensified by human-induced warming in West Africa have reduced millet and sorghum yields by 10-20%, and 5-15 %, respectively (Sultan et al., 2019).

Methane emissions significantly impact crop yields by increasing temperatures as a GHG and surface ozone concentrations as a precursor (*medium confidence*) (Shindell, 2016; Van Dingenen, 2018; Shindell et al., 2019). Shindell (2016) estimated a net yield loss of $9.5\pm3.0\%$ for four major crops due to anthropogenic emissions (1850-2010), after incorporation of the positive effect of CO_2 ($6.5\pm1.0\%$) and the negative effects of warming ($10.9\pm3.2\%$) and tropospheric ozone elevation ($5.0\pm1.5\%$). Although these estimates were not linked with historical yield changes, more than half of the estimated yield loss is attributable to increasing temperature and ozone concentrations from methane emissions, suggesting the importance of methane mitigation in alleviating yield losses (*medium confidence*) (Section 5.4.1.4).

Climate change is already affecting livestock production (*high confidence*) (Section 5.5.1). The effects include direct impacts of heat stress on mortality and productivity, and indirect impacts have been observed

on grassland quality, shifts in species distribution and range changes in livestock diseases (Sections 5.5.1.1 – 5.5.1.3). Quantitative assessment of observed impacts is still limited.

In aquatic systems, more evidence has accumulated since AR5 on warming-induced shifts (mainly poleward) of species (*high confidence*) (Section 5.8.1, Cross-Chapter Box MOVING PLATE this Chapter), causing significant challenges for resource allocation between different countries and fishing fleets. Quantitative assessments of climate change impacts on production are still limited, but (Free et al., 2019) estimated a 4.1% global loss of the maximum sustainable yield of several marine fish populations from 1930 to 2010 due to climate change. The effects of climate change on aquaculture are apparent but diverse, depending on the types and species of aquaculture (*high confidence*) (Section 5.9.1). Temperature increases, acidification, salt intrusion, oxygen deficiency, floods, and droughts have negatively impacted production via reduced growing suitability, mortalities, or damages to infrastructure (Section 5.9.1).

The impacts of climate change on food provisioning have cascading effects on key elements of food security, such as food prices, household income, food safety and nutrition of vulnerable groups (Peri, 2017; Ubilava, 2018; 5.11, 5.12). Climate extreme events are frequently causing acute food insecurity (Section 5.12.3, FSIN, 2021). There is growing evidence that human-induced climate warming has amplified climate extreme events (Seneviratne et al., 2021), but detection and attribution of food insecurity to anthropogenic climate change is still limited by a lack of long-term data and complexity of food systems (Phalkey et al., 2015; Cooper et al., 2019). A recent event attribution study by Funk (2018) demonstrated that anthropogenic enhancement of the 2015/16 El Niño increased drought-induced crop production losses in Southern Africa. Human-induced warming also exacerbated the 2007 drought in southern Africa, causing food shortages, price spikes, and acute food insecurity in Lesoto (Verschuur et al., 2021).

5.2.2 Key Risks

Key risks in this chapter are grouped into those related to food security, food safety and dietary health, livelihoods of people in related sectors and ecosystem services (Table 16.9). Determining when a risk is considered severe is challenging to quantify because of the complexity of the food system, uncertainty about the effects and ethical challenges.

Current levels of food insecurity are already high in some parts of the world, and often exacerbated by short-term food shortages and price spikes caused by weather extremes partly linked to climate change (Sections 5.2.1, 5.12.3, 16.5.2). Climate change will increase malnourished populations through direct impacts on food production and have cascading impacts on food prices and household incomes, all of which will reduce access to safe and nutritious food (*high confidence*) (Figure 5.2, 5.12).

Extreme climate events will become more frequent and force some of the current food production areas beyond the safe climatic space for production (*high confidence*) (Sections 5.4.3, 5.5.2). Globally, 10% of the currently suitable area for major crops and livestock are projected to be climatically unsuitable in midcentury and 31-34% by the end of the century under SSP5-8.5 (Kummu et al., 2021). Adverse effects of climate change on food production will become more severe when global temperatures rise by more than 2°C (Sections 5.4.4.1, 5.12.4.1). One study estimated that the heat stress from projected 3°C warming above baseline (1986-2005) would reduce labour capacity by 30-50% in Sub-Saharan Africa and southeast Asia, leading to an 5% increase in crop prices because of higher labour cost and production losses, thereby undermining food availability, access, and livelihood (de Lima et al., 2021). Thiault et al. (2019) projected that by 2100 climate change under RCP8.5 could have negative impacts on both agriculture and marine fisheries productivity in countries where 90% of the world population live. A global analysis of shellfish aquaculture estimated that habitat suitability will decline beyond 2060 globally, but much sooner in some Asian countries (Stewart-Sinclair et al., 2020; 5.9.1). These negative effects in the second half of the century will be much less under RCP2.6.

Climate change impacts will increase the number of people at risk of hunger in 2050 ranging from 8 million people under SSP1 to 80 million people under SSP3 scenarios (RCP6.0), compared to a world with no climate change (Mbow et al., 2019). Estimates also vary depending on the adaptation and mitigation assumptions (Hasegawa et al., 2018; Janssens et al., 2020). Geographically, nearly 80% of the population at risk of hunger are projected to occur in Africa and Asia (Nelson et al., 2018). Projections of risk of hunger

beyond 2050 are limited, but it will grow from the mid-century toward the end of the century, with more people at risk under RCP8.5 compared to RCP4.5 (Richardson et al., 2018). Regional disparity is projected to increase, particularly under a high emission scenario.

Complex pathways from climate/weather variability to undernutrition in subsistence farming households

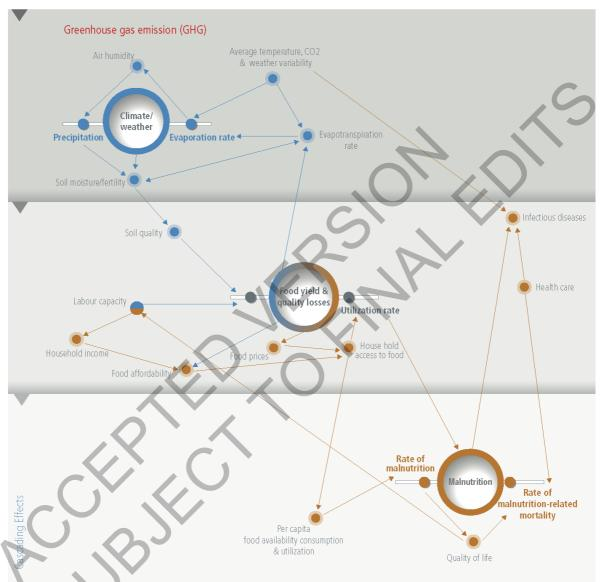


Figure 5.2: Complex pathways from climate/weather variability to malnutrition in subsistence farming households. The factors involved in and the probable impacts of weather variables on crop yields (blue arrows) and of production on malnutrition (red arrows). Adapted and revised from (Phalkey et al., 2015)

Climate change will increase the costs and management challenges of providing safe food. The safety challenges arise from contamination caused by increased prevalence of pathogens, harmful algal bloom, and toxic inorganic bioaccumulation (*high confidence*) (Sections 5.8, 5.9, 5.11, 5.12). Micronutrient deficiency is prevalent across many regions and will continue to be a problem at least during the first half of the century (Nelson et al., 2018), with significant implications for human health (Section 5.12.4).

Food security and healthy balanced diets will also be undermined by reduced livelihoods and health of people in agriculture and food-related sectors (Sections 5.12.3, 5.12.4), diminished ecosystem services provided by pollinators, the soil biome (Section 5.4.3), and water systems, and climate-mitigation related

policies that solely focus on reducing GHG emissions without considering their potential to increase competition with food production for scarce land and water (Section 5.13.3).

5.3 Methodologies and Associated Uncertainties

Chapter text draws on previous IPCC reports, other reports (i.e., HLPE, FAO, IPBES, and Traffic), and literature published since 2014. This section highlights key trends in research topics and methods since AR5.

5.3.1 Methodologies for Assessing Impacts and Risks

Since AR5, there are more examples of observed impacts from past climate change in cropping systems (Section 5.4.1), pastoral systems (Section 5.5.1), forests (Section 5.6.1), fisheries (Section 5.8.1) and in mixed farming systems (Section 5.10.1). These assessments of observed impacts make use of historical data on climate, production area and yield to attribute the role of climate in driving changes in suitability, production, yield, food quality or Total Factor Productivity (Ortiz-Bobea et al., 2021). Observations across the global food-systems have been analysed (Cottrell et al., 2019), with the advantage that unexpected impacts due to changes in seasonality and biotic interactions can be detected. Quantitative analysis is only possible in places with adequate historical data, in many cases studies rely on qualitative assessments, often drawing on farmers perceptions of climate impacts.

Projecting future climate impacts relies on modelling that combines climate data with data from experimental studies testing how species respond to each climate factor. In cropping and forest systems, a network of experimental studies with plants exposed to elevated CO₂ concentrations, ozone and elevated temperature provides data on the fundamental responses to climate and atmospheric conditions (i.e., free-air carbon dioxide enrichment (FACE) and temperature free-air controlled enhancement (T-FACE) systems). FACE results have been combined and assessed more extensively since AR5 (Bishop et al., 2014; Haworth et al., 2016; Kimball, 2016; Ainsworth and Long, 2021; SM5.3). Field-based FACE studies have several advantages over more enclosed testing chambers, although results from more controlled experiments and coordination between different methods continue to give new insights into crop responses to climate change and variability (Drag et al., 2020; Ainsworth and Long, 2021; Sun et al., 2021). Experimental results have limitations and can be difficult to scale up (Porter et al., 2014; Haworth et al., 2016), but generally the conclusions follow known plant responses (Lemonnier and Ainsworth, 2018). As highlighted in AR5, there is a scarcity of FACE infrastructure in the tropics and subtropics (Leakey et al., 2012; Lemonnier and Ainsworth, 2018; Toreti et al., 2020). One area that has been further investigated is the negative impact of elevated CO₂ on crop nutritional value, which has important implications for human nutrition (Scheelbeek et al., 2018; Smith and Myers, 2018; Toreti et al., 2020; Ainsworth and Long, 2021). Increasingly, experimental studies seek to examine the interaction between climatic factors such as temperature, drought and ozone, or the responses of understudied food-systems, crop species, cultivars, and management interventions (Kimball, 2016; Ainsworth and Long, 2021). The use of experimental data to improve projections has also expanded in other systems. There has been an increased focus on the impact of warming on livestock health and productivity (5.5.2). Aquatic system studies have incorporated projected impacts on physiology, distribution, phenology, and productivity (5.8.3).

Modelling approaches differ widely and serve different purposes (Table 5.2; Porter et al., 2014; Jones, 2017a). The use of process-based and statistical modelling alongside remote sensing and other spatial data has grown. Projections increasingly draw on a combination of modelling approaches and coordinated efforts for model intercomparisons and ensemble techniques, using standardized emission scenarios (RCPs). For major crops, models of global yield impacts from CO₂ concentration, air temperature and precipitation, have been refined and compared (Challinor et al., 2014; Iizumi et al., 2017; Ruane et al., 2017; Zhao et al., 2017; Rojas et al., 2019). Despite advances since AR5, modelling is still constrained by limited data from field experiments (Ruane et al., 2017). Increasingly, studies attempt to incorporate effects of elevated CO₂, ozone, and climate extremes (Barlow et al., 2015; Schauberger et al., 2019a; Vogel et al., 2019), as well as attempts to incorporate more complex interactions with soil and crop management (Basso et al., 2018; Smith et al., 2020b). However, only a few models consider crop protein content and other quality factors (Nuttall et al., 2017; Asseng et al., 2019). Some models take account of the impacts of climate on the timing of key

Do Not Cite, Quote or Distribute

biological events (phenology) in the target species, however incorporating biotic interactions with pests, pathogens, and pollinators remains a challenge (Table 5.2; Sections 5.4.1, 5.4.2). 2

3 4

5

6

7

8

1

In addition to productivity projections, research also draws on climate suitability estimates (Table 5.2). These compare the known climate suitability of species and habitats with projected climate conditions across different locations. Such projections are useful especially for incorporating movement of pests and pathogens but cannot be applied in isolation if non-climate constraints are not considered. As different research groups use different assumptions and data inputs, more coordination is needed if suitability projections are to be compared globally (SM5.3).

9 10 11

12

13

14

15

16

17

18

19

Increasingly, projections look across different disciplines and across multiple components of the foodsystem, including livestock, fisheries and mixed farming systems (Campbell et al., 2016; Mbow et al., 2019). Major timber species have been modelled, with projected impacts on productivity, duration of rotation and distribution (i.e., climate suitability) (Albert et al., 2018). Livestock systems are influenced by plant productivity projections via their feedstock, e.g., rangeland cattle impacted by changes in net primary production (NPP) (Boone et al., 2018). Direct climate impacts on animals are also projected, using indices based on direct observations (Section 5.5.3). Since AR5, Fish-MIP has allowed for global intercomparisons and ensemble projections of marine fisheries (Fisheries and Marine Ecosystem Model Intercomparison Project), and projections capturing interactions from multiple food systems (e.g., Inter-Sectoral Impact Model Intercomparison Project (ISI–MIP); Sections 5.8, 5.10).

20 21 22

23

24

25

26

27

28

29

30

31

32

33

34

35

36

37

38

39

Global simulations have uncovered important differences between regions (Deryng et al., 2016; Blanchard et al., 2017). Efforts to coordinate and combine regional and global modelling studies allow for greater insight into regional differences in climate change impacts, e.g., the Coordinated Global and Regional Assessments (CGRA) performed by the Agricultural Model Intercomparison and Improvement Project (AgMIP) (Blanchard et al., 2017; Müller et al., 2017; Rosenzweig et al., 2018; Ruane et al., 2018; Lotze et al., 2019). Increasingly, multi-model intercomparisons are used to evaluate global gridded crop models' performance and sensitivity to temperature, water, nitrogen, and CO₂ within AgMIP, with the focus mostly on major annual crops (Valdivia et al., 2015; Ruane et al., 2017; Müller et al., 2021a). Differences in model type, structures and input data can result in large variation in projections, particularly for the response of crops to elevated CO₂ and temperature (5.4.3.1), methods for quantifying and minimizing this uncertainty have been developed, but improvement is still needed (Li et al., 2014b; Asseng et al., 2015; Zhao et al., 2017; Folberth et al., 2019; Tao et al., 2020; Müller et al., 2021a; Ruane et al., 2021). The use of multi-model intercomparisons has widened the range of uncertainties but has increased the robustness of impact assessments (Asseng et al., 2013; Challinor et al., 2014; Zhao et al., 2017). Model outputs are strongly influenced by decisions over which factors to include, e.g., including drought impacts can result in positive yield projections switching to neutral or negative values (Gray et al., 2016; Jin et al., 2018). Models are also limited in their ability to incorporate socio-economic drivers and extreme events (Porter et al., 2014; Campbell et al., 2016; Ruane et al., 2017; Jagermeyr and Frieler, 2018; Webber et al., 2018; Schewe et al., 2019).

40 41 42

43

44

45

46

47

48 49

50

51

For long-term projections and integrated assessments, a large component of uncertainty remains the ability to represent socio-economic responses to climate change and the degree to which these will mitigate or exacerbate climatic changes (Valdivia et al., 2015; Prestele et al., 2016; Arneth et al., 2019). This includes the potential adaptation responses of food producers. Models that incorporate alternative socio-economic responses offer one solution (e.g., AgMIP) (Nelson et al., 2014; Von Lampe et al., 2014; Wiebe et al., 2015; Rosenzweig et al., 2018; van Zeist et al., 2020). Another approach is the use of solution-oriented scenarios to compare the effectiveness of adaptation options (Le Mouël and Forslund, 2017; Arneth et al., 2019), or to quantify the time period in which adaptation responses will become essential (Challinor et al., 2016; Rojas et al., 2019). Others point to the necessity of managing food systems within the context of uncertainty (Campbell et al., 2016).

52 53 54

55

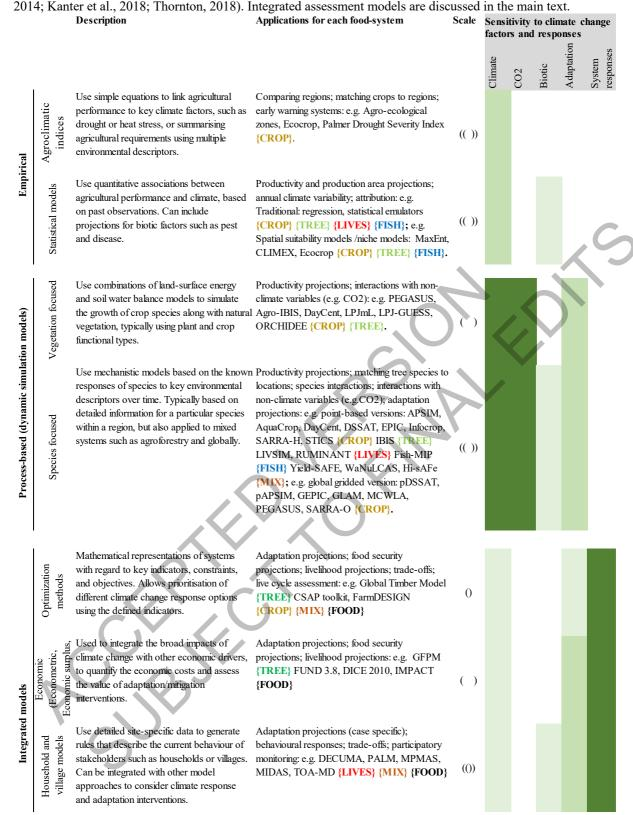
56

57

Table 5.2: A comparison of modelling approaches and their application in climate change impact projections. Model types are categorised by: food system, with labels representing the food systems from this chapter where each model type is used ([CROP], [TREE], [LIVES], [FISH], [MIX], [FOOD]); scale over which each model type is usually applied (local [()], regional [()], global [()], or a combination of these); and sensitivity to climate change where the

2

colour intensity indicates the ability of each model type to incorporate each of the listed factors. After (Van Wijk et al.,



5.3.2 Methodologies for Assessing Vulnerabilities and Adaptation

Methods for monitoring vulnerability and adaptation are under-researched but have increased since AR5. Increasingly, projections move from individual crops, to assessing risks across the food systems and the relative vulnerability of different systems (Campbell et al., 2016; Gil et al., 2017; Lipper et al., 2017; Richardson et al., 2018). Adaptation options can be considered as parameters in integrated models, such as

8

9

10

those used in ISI-MIP, while others use systematic assessments of case studies, e.g., the application of agentbased household models to assessments of adaptation in livestock systems (Section 5.5.4). Quantitative studies are less common than qualitative assessments and there is a need to combine modelling and qualitative approaches more effectively (Beveridge et al., 2018a; Vermeulen et al., 2018).

5 6

7

8

9

10

11

12

13

14

15

16

17

18

19

20

The food system is dynamic with changes in management practices driven by many factors including climate adaptation (Iizumi, 2019; Iizumi et al., 2021a). Adaptation potential, such as expected advances in crop breeding, are often not explicitly accounted for in modelling studies, but more recent studies do quantify the potential for adaptation (Iizumi et al., 2017; Tao et al., 2017; Aggarwal et al., 2019; Minoli et al., 2019). To account for this complexity, case studies rely on data derived from the perception and practices of stakeholders who are engaged in adaptation (usually autonomous adaptation) (Hussain et al., 2016; Lipper et al., 2017; Ankrah, 2018; Sousa-Silva et al., 2018). Case studies use a range of different indicators to monitor climate response options, making quantitative comparisons more difficult (Gil et al., 2017; Vermeulen et al., 2018). However, systematic comparisons have provided valuable insights (Descheemaeker et al., 2018; Shaffril et al., 2018; Aggarwal et al., 2019; Bene et al., 2019), e.g., the sustainable livelihood framework has been applied widely to diverse aquatic systems (Bueno and Soto, 2017; Barange and Cochrane, 2018) and the Livelihood Vulnerability Index is well used across systems (Section 5.14). Coordinated efforts such as the AgMIP also provide systematic assessments (Blanchard et al., 2017; Lipper et al., 2017; Antle et al., 2018). Nonetheless, the full effectiveness of different adaptation options is difficult to assess given that many impacts have not yet occurred (due to the cumulative nature of impacts and the inertia in the climate system (Stocker et al., 2013; Zickfeld et al., 2013).

21 22 23

24

25

26

Transformation of the food system that addresses all dimensions of ecosystem services is discussed in this chapter, including risk management and the communication of uncertainties (Section 5.14). The focus is on flexible approaches to risk and uncertainty, assessing trends, drivers, and trade-offs under different future scenarios (Campbell et al., 2016).

27 28 29

5.4 Crop-based Systems

30 31 32

33

34

Crops such as cereals, vegetables, fruit, roots, tubers, oilseeds, and sugar account for about 80 % of the dietary energy supply (FAO, 2019f). Crops are a significant source of food and income for about 600 million farms in the world, 90 % of which are family farms (Lowder et al., 2019). Previous assessment reports focused on yields of staple crops such as maize, wheat and rice, but studies are emerging on climate change impacts on other crops.

353637

5.4.1 Observed Impacts

Observed impacts on major crops

39 40 41

42

43

38

AR5 Chapter 7 stated with confidence that warmer temperatures have benefited agriculture in the high latitudes, and more evidence has been published to support the statement. Typical examples include poleward expansion of growing areas and reduction of cold stress in East Asia and North America (Table SM5.1).

444546

47

48 49

50

51

52

Recent warming trends have generally shortened the life cycle of major crops (*high confidence*) (Zhang et al., 2014; Shen and Liu, 2015; Ahmed et al., 2018; Liu et al., 2018c; Tan et al., 2021). Some studies, however, observed prolonged crop growth duration despite the warming trends (Mueller et al., 2015; Tao et al., 2016; Butler et al., 2018; Zhu et al., 2018b) due to shifts in planting dates and/or adoption of longer-duration cultivars in mid to high latitudes. Conversely, in mid-to-low latitudes in Asia, a review study found that farmers favoured early maturing cultivars to reduce risks of damages due to drought, flood and/or heat (Shaffril et al., 2018), suggesting that region-specific adaptations are already occurring in different parts of the world (*high confidence*).

535455

56

Global yields of major crops per unit land area have increased 2.5 - 3-fold since 1960. Plant breeding, fertilisation, irrigation, and integrated pest management have been the major drivers, but many studies have

14 15

16 17

18

29

27

28

31 32

30

33

34 35

found significant impacts from recent climate trends on crop yield (high confidence) (Figure 5.3; See Section 5.2.1 for the change attributable to anthropogenic climate change). Climate impacts for the past 20-50 years differ by crops and regions. Positive effects have been identified for

rice and wheat in Eastern Asia, and for wheat in Northern Europe. The effects are mostly negative in Sub-Saharan Africa, South America and Caribbean, Southern Asia, Western and Southern Europe. Climate factors that affected long-term yield trends also differ between regions. For example, in Western Africa, 1°Cwarming above preindustrial climate has increased heat and rainfall extremes, and reduced yields by 10-20% for millet, and 5-15 % for sorghum (Sultan et al., 2019). In Australia, declined rainfall and increased temperatures reduced yield potential of wheat by 27%, accounting for the low yield growth between 1990

and 2015 (Hochman et al., 2017). In Southern Europe, climate warming has negatively impacted yields of almost all major crops, leading to recent yield stagnation (Moore and Lobell, 2015; Agnolucci and De Lipsis, 2020; Brás et al., 2021).

Synthesis of observed impacts on crop yields & productivity



Confidence level: High Medium Low

Figure 5.3: Synthesis of literature on observed impacts of climate change on productivity by crop type and region. The figure draws on >150 articles categorised by: agriculture total factor productivity including literature estimating all agricultural outputs in a region; major crop species including literature assessing yield changes in the four major crops; crop categories including productivity changes (yield, quality, and other perceived changes) in a range of crops with different growth habits. The assessment uses literature published since AR5, although the timespan often extends prior to 2014. The direction of the effect and the confidence are based on the reported impacts and attribution, and on the number of articles. See SM5.1 and SM5.2 for details.

Ortiz-Bobea et al. (2021) analysed agricultural Total Factor Productivity (TFP), defined as the ratio of all agricultural outputs to all agricultural inputs, and found that while TFP has increased between 1961 and 2015, the climate change trends reduced global TFP growth by a cumulative 21% over a 55-year period relative to TFP growth under counterfactual non-climate change conditions. Greater effects (30-33%) were in Africa, Latin America and the Caribbean (Figure 5.3).

Climate variability is a major source of variation in crop production (Ray et al., 2015; Iizumi and Ramankutty, 2016; Frieler et al., 2017; Cottrell et al., 2019)(Table SM5.1). Weather signals in yield variability are generally stronger in productive regions than in the less productive regions (Frieler et al., 2017), where other yield constraints exist such as pests, diseases, and poor soil fertility (Mills et al., 2018;

Impact level: Positive

S Mixed

NA = not assessed

5.2.2). Nevertheless, yield variability in less productive regions has severe impacts on local food availability and livelihood (*high confidence*) (FAO, 2021).

Climate-related hazards that cause crop losses are increasing (*medium evidence, high agreement*) (Cottrell et al., 2019; Mbow et al., 2019; Brás et al., 2021; FAO, 2021; Ranasinghe et al., 2021). Drought-related yield losses have occurred in about 75% of the global harvested area (Kim et al., 2019b) and increased in recent years (Lesk et al., 2016). Heatwaves have reduced yields of wheat (Zampieri et al., 2017) and rice (Liu et al., 2019b). The combined effects of heat and drought decreased global average yields of maize, soybeans, and wheat by 11.6, 12.4, and 9.2% (Matiu et al., 2017). In Europe, crop losses due to drought and heat have tripled over the last five decades (Brás et al., 2021), pointing to the importance of assessing multiple stresses. Globally, floods also increased in the past 50 years, causing direct damages to crops and indirectly reduced yields by delaying planting, which cost 4.5 billion USD in the 2010 flood in Pakistan and 572 million USD in the 2015 flood in Myanmar (FAO, 2021).

[START BOX 5.1 HERE]

Box 5.1: Evidence for Simultaneous Crop Failures due to Climate Change

Simultaneous yield losses across major producing regions can be a threat to food security but had not been quantified by the time of AR5. Large-scale sea surface temperature (SST) oscillations greatly influence global yield of major crops (*high confidence*) (Anderson et al., 2019b; Najafi et al., 2019; Ubilava and Abdolrahimi, 2019; Heino et al., 2020; Iizumi et al., 2021b) and food prices (Ubilava, 2018). Some studies showed that crop yields in different regions covaried with SST oscillations, suggesting occurrences of teleconnected yield failures (crop losses caused by related factors in distant regions; Table Box 5.1.1) (*medium confidence*). Evidence is still limited that synchronised crop failures are increasing with ongoing climate change.

Table Box 5.1.1: A summary of peer-review papers detecting synchronised yield losses

Regions/	Period	Observed impacts	Climate	Evide	Evidenc	Reference
Commodities	studied		driver	nce for multi ple bread baske t failur es	e for increasi ng risks due to multiple breadba sket failures	
Global	1961-	Not only yields of each crop	Sea surface	High	NA	Najafi et al.
breadbaskets for	2013	covaried in many countries, but	temperatur			(2019)
maize, rice,		also that of different crops,	e			
sorghum and		maize in particular, covaried	anomalies			
soybean		with other crops.	(SST),			
			atmospheri			
			c and			
			oceanic in-			
			dices, air			
			temperatur			
			e anomalies			
			(AT) and Palmer			
			Drought			
			Severity			
			Index			
			(PDSI)			

breadbaskets for wheat, soybean, and maize Global breadbaskets for wheat, soybean, and maize Climate modes induce yield reductions in some places by increases in other places (e.g., Soybean yields in the United States and southeast South America.) Since 1961, ENSO in 1983 was the only climate mode that showed global synchronous crop failures. Climate mode synchronous crop failures. Climate mode shad sheets for wheat, soybean, and maize Crop failures. Climate mode that showed global synchronous crop failures. Climate mode shad was a five a modes of the showed global synchronous crop failures. Climate mode shad sheets of breadbaskets (or wheat, soybean in northern South America.) Crop failures. Climate mode shad sheets of breadbaskets of breadbaskets of breadbaskets. C.g. ENSO affects soybean in northern South America. Crop failures. Climate modes induce yield variability in major breadbaskets of breadbaskets. C.g. ENSO affects soybean in northern South America. Crop failures. Crop failures. Climate modes induce yield variability in major breadbaskets. C.g. ENSO affects soybean in northern South America. Crop failures. Crop failures. Climate modes induce yield was failure modes induce yield was failures. Crop failures. Climate modes induce yield for modes. Climate modes induce yield for modes. Climate modes induce yield was failures. Climate modes induce yield was failures. Climate modes induce yield for modes. Cl							
the Indian Ocean Dipole (IOD), tropical Atlantic variability (TAV), and the North Atlantic Oscillation (NAO)) account for 18, 7, and 6% of global marize, wheat, and soybean production variability. PNSO events sometimes offset yield reductions in some places by increases in other places (e.g., Soybean yields in the United States and southeast South America). Since 1961, ENSO in 1983 was the only climate mode that showed global synchronous crop failures. Climate modes induce yield variability in major breadbaskets for wheat, soybean, and maize Climate modes induce yield variability in major breadbaskets, e.g. ENSO affects about half of maize and wheat areas. IOD and ENSO influence what in Australia. ENSO affects soybean in northern South America. SST anomalies from the 1980-producing countries Climate modes induce yield variability in major breadbaskets, e.g. ENSO affects soybean in northern South America. SST anomalies from the 1980-global synchronous draw areas, south said, and another south and the producing countries. Climate modes induce yield variability in major breadbaskets, e.g. ENSO affects soybean in northern South America. SST anomalies from the 1980-global synchronous draw areas, south said, and sustralia, and Abdolarabini (2019) surface temperatur (a), Precipitati on SST reduced maize yield by up to 20% in these countries. Climate modes induce yield variability in major draw and who area with a soybean mair of the producing countries. Climate modes induce yield variability in major draw and who area with a soybean mair of the producing of	Global		Climate modes (El Niño	Climate	Medi	NA	Anderson et
the Indian Ocean Dipole (IOD), tropical Atlantic variability (TAV), and the North Atlantic Oscillatanic (NAD) account for Is, 7, and 6% of global maize, wheat, and soybean production variability. PINSO events sometimes offset yield reductions in some places by increases in other places (e.g., Soybean yields in the United States and southeast South America). Since 1961, FNSO in 1983 was the only climate mode that showed global synchronous crop failures. Climate modes induce yield variability in major before what in Australia. LNSO affects about half of maize and wheat areas. 10D and ENSO influence what in Australia. LNSO affects about half of maize and wheat areas. 10D and ENSO influence what in Australia. LNSO affects about half of maize and wheat areas. 10D and ENSO influence what in Australia. LNSO affects about half of maize and wheat areas. 10D and ENSO influence what in Australia. LNSO affects about half of maize and wheat areas. 10D and ENSO influence what in Australia. LNSO affects about half of maize and wheat areas. 10D and ENSO influence what in Australia. LNSO affects about half of maize and wheat areas. 10D and ENSO influence what in Australia. LNSO affects about half of maize and wheat areas. 10D and ENSO influence what in Australia. LNSO affects about half of maize and wheat areas. 10D and ENSO influence what in Australia. LNSO affects about half of maize and wheat areas. 10D and ENSO influence what in Australia. LNSO affects about half of maize and wheat areas. 10D and ENSO influence what in Australia, and Lower Endough and the producing countries are solved and and the producing countries. Global Endough and ENSO influence what in Australia, and Lower Endough and ENSO influence what in Australia, and Lower Endough and Endough and ENSO influence what in Australia, and Lower Endough and Endough	breadbaskets for		Southern Oscillation (ENSO),	modes	um		al. (2019b)
and maize Tropical Atlantic variability (TAV), and the North Atlantic Oscillation (NAO) account for 18, 7, and 696 of global maize, wheat, and soybean production variability. ENSO events sometimes offset yield reductions in some places by increases in other places (e.g., Soybean yields in the United States and southeast South America). Since 1961, ENSO in 1983 was the only climate mode that showed global synchronous crop failures. Climate modes induce yield variability in major breadbaskets for wheat, soybean, and maize Climate modes induce yield variability in major breadbaskets for wheat, soybean, and maize Climate modes induce yield variability in major breadbaskets for wheat, soybean, and maize Climate modes induce yield variability in major breadbaskets for wheat, soybean, and wheat areas, IOD and ENSO influence what in Australia. ENSO affects soybean in northern South America. America.	wheat, soybean,				(1983		, ,
Global reductions in some places by increases in other places (e.g., Soybean, yelds in the United States and southeast South America). Since 1961, ENSO in 1983 was the only climate mode that showed global synchronous crop failures. Climate modes induce yield variability in major. Since 1961, ENSO in 1983 was the only climate mode that showed global synchronous crop failures. Climate modes induce yield variability in major. Since 1961, ENSO in 1983 was the only climate mode that showed global synchronous crop failures. Climate modes induce yield variability in major breadbaskets, e.g. ENSO affects about half of maize and wheat areas. IOD and ENSO afficers what in Australia. ENSO affects soybean in northern South America. SST anomalites from the 1980-2017 and ENSO affects worked and the producing countries 67 maize 1961- SST anomalites from the 1980-2010 base period in the Niño34 región, a rectangular area bounded by 120 W-170-W and 5%. 5% is used as a driver. Marize yields are tele-connected among the softly-eastern tier of Sub-Salaram Afreja, as well as Central America, South Assia, and Australia. A 1-degree increase in SST reduced maize yield by up to 20% in these countries. Global 1967- Effelibood of simultaneous climate risks increased from 1967-1990 to 1991-2012 in the global breadbasket (Lower 25th yield deviation percentile events at province level) for wheat, soybean maize, but not rice. Likelihood of simultaneous climate risks increased from 1967-1990 to 1991-2012 in China, India, australia, Indonesia, and Brazil) Climate modes have and wheat area of whe					. `		
Global sometimes offset yield reductions in some places by increases in other places (e.g., Soybean yields in the United States and southeast South America). Global breadbaskets for wheat, and soybean production variability. ENSO events sometimes offset yield reductions in some places by increases in other places (e.g., Soybean yields in the United States and southeast South America). Since 1961, FNSO in 1983 was the only climate mode that showed global synchronous crop failures. Climate modes induce yield modes of the control of the con					,		
Since 18, 7, and 6% of global maize, wheat, and soybean production variability. ENSO events sometimes offset yield reductions in some places by increases in other places (e.g., Soybean, yields in the United States and southeast South America). Since 1961, ENSO in 1983 was the only climate mode that showed global synchronous crop failures. Climate modes induce yield variability in major breadbaskets for wheat, soybean, and maize 1961- global for a major and wheat areas. IOD and ENSO affects soybean in northern South America. 2017 and ENSO affects soybean in northern South America. 2017 and ENSO affects soybean in northern South America. 2010 base period in the Niffo3.4 region, a rectangular area bounded by 120 W- 170-W and 5x-5- is used as a driver. Maize yields are tele-connected among the south-eastern tier of Sub-Salparan Africa, as well as Central America, South Asia, and Australia. A 1-degree increase in SST reduced maize yield by up to 20% in these countries. 2012 2012 2012 2012 2012 2012 2013 2014 2015 2014 2015							
Wheat, and soybean production variability. ENSO events sometimes offset yield reductions in some places by increases in other places (e.g., Soybean yields in the United States and southeast South America). Since 1961, ENSO in 1983 was the only climate mode that showed global synchronous crop failures. Climate modes induce yield variability in major breadbaskets for wheat, soybean, and maize 1961-							
Global breadbaskets for wheat, soybean and maize 67 maize producing countries 67 maize producing countries 68 maize producing countries 69 maize producing countries 69 maize producing countries 69 maize producing countries 60 maize producing countries 61 maize producing countries 62 maize producing countries 63 maize producing countries 64 maize producing countries 65 maize producing countries 66 maize producing countries 67 maize producing countries 68 maize producing countries 69 maize producing countries 69 maize producing countries 60 maize producing countries 61 maize producing countries 62 maize producing countries 63 maize producing countries 64 modes 65 maize producing countries 66 maize producing countries 67 maize producing countries 68 producing countries 69 maize producing countries 60 producing count							
Global States and southeast South America). Since 1961, ENSO in 1983 was the only climate mode that showed global synchronous crop failures. Global breadbaskets for wheat, soybean, and maize 67 maize 1961- 2017 2010 base period in the Nifo3-4 region, a rectangular area bounded by 120-W-170-W and 5-S-5 is used as a driver. Maize yields are tele-comected among the south-eastern tier of Sub-Saharan Africa, as well as Central Americas, south Asia, and Australia. A 1-degree increase in SST reduced maize yield by 100 to 1991-2012 in the global breadbasket (the United States, Argentina, Australia, Elikola deviation percentile events at province level) for wheat, soybean and surge, but not rice. Likelihood of simultaneous climate risks increased from 1967-1990 to 1991-2012 in the global breadbasket (Lower 25th yield deviation percentile events at province level) for wheat, soybean maize, but not rice. Likelihood of simultaneous climate risks increased from 1967-1990 to 1991-2012 in China (Lower 25th yield deviation percentile events at province level) for wheat, soybean maize, but not rice. Likelihood of simultaneous climate risks increased from 1967-1990 to 1991-2012 in China (Lower 25th yield deviation percentile events at province precentile events at province level) for wheat, soybean maize, but not rice. Likelihood of simultaneous climate risks increased from 1967-1990 to 1991-2012 in China (Lower 25th yield deviation percentile events at province precentile events at province precentile events at province level province at province that the province and the deviation percentile events at province precentile events at province level) for wheat, soybean maize, but not rice. Likelihood of simultaneous climate risks increased from 1967-1990 to 1991-2012 in China (Lower 25th yield deviation percentile events at province precentile events at province province and the province province and the modes under th							
Global breadbaskets for wheat, soybean and maize Global producing countries Global p							
Global breadbaskets for wheat, soybean and maize 67 maize producing countries 67 maize producing countries Global breadbaskets for wheat, soybean, and maize 68 maize producing countries 69 maize producing countries 60 maize producing producing development for producing countries 60 maize producing producing producing countries 60 maize producing producing producing countries 60 maize producing producing producing producing countries 60 maize producing producing producing countries 60 maize producing							
Global breadbaskets for wheat, soybean, and maize 67 maize producing countries 67 maize producing countries 68 ST amounties from the 1980-producing countries 69 ST is used as a driver. Maize yields are telecomected among the south-eastern tier of Sub-Saharan Afriga, as well as Central America, and Australia. A 1-degree increase in SST reduced maize yield by up to 20% in these countries. Global producing countries							
Global breadbaskets for wheat, soybean, and maize 67 maize producing countries 1961. 2017 67 maize producing countries Global preadbaskets or what in Australia. ENSO affects about half of maize and wheat areas. IOD and ENSO influence what in Australia. ENSO affects soybean in northern South America. SST anomalies from the 1980-producing countries 1961- 2017 2017 Global producing countries Global producing coun			increases in other places (e.g.,				
Global breadbaskets for wheat, soybean, and maize 67 maize producing countries 1961. 2017 67 maize producing countries Global preadbaskets or what in Australia. ENSO affects about half of maize and wheat areas. IOD and ENSO influence what in Australia. ENSO affects soybean in northern South America. SST anomalies from the 1980-producing countries 1961- 2017 2017 Global producing countries Global producing coun			Soybean yields in the United				
Global breadbaskets for wheat, soybean, and maize Global breadbaskets for wheat, soybean, and maize Global breadbaskets e.g. ENSO affects about half of maize and wheat areas. IOD and ENSO influence what in Australia. ENSO affects soybean in northern South America. SST anomalies from the 1980-2017 base period in the Niño 4 región, a rectangular area bounded by 120-W-770-W and 35-5-5 is used as a driver. Maize yields are tele-connected among the south-eastern tier of Sub-Saharan Africa, as well as Central America, South Asia, and Australia. A 1-degree increase in SST reduced maize yield by up to 20% in these countries. Global breadbasket (the United States, Argentina, Europe, Russia/Ukraine, China, India, Australia, India, Australia, India, Australia, Indonesia, and Brazil) Global brad breadbasket (Lower 25th yield deviation percentile events at province level) for wheat, soybean maize, but not rice. Likelihood of simultaneous climate risks increased from 1967-1990 to 1991-2012 in the global breadbasket (Lower 25th yield deviation percentile events at province level) for wheat, soybean maize, but not rice. Likelihood of simultaneous climate risks increased from 1967-1990 to 1991-2012 in the global breadbasket (Lower 25th yield deviation percentile events at province level) for wheat, soybean maize, but not rice. Likelihood of simultaneous climate risks increased from 1967-1990 to 1991-2012 in the global breadbasket (Lower 25th yield deviation percentile events at province level) for wheat, soybean maize, but not rice. Likelihood of simultaneous climate risks increased from 1967-1990 to 1991-2012 in the global breadbasket (Lower 25th yield deviation percentile events at province level) for wheat, soybean maize, but not rice.							
Global breadbaskets for wheat, soybean, and maize Global breadbaskets for wheat, soybean, and maize Global breadbaskets e.g. ENSO affects about half of maize and wheat areas. IOD and ENSO influence what in Australia. ENSO affects soybean in northern South America. SST anomalies from the 1980-2017 base period in the Niño 4 región, a rectangular area bounded by 120-W-770-W and 35-5-5 is used as a driver. Maize yields are tele-connected among the south-eastern tier of Sub-Saharan Africa, as well as Central America, South Asia, and Australia. A 1-degree increase in SST reduced maize yield by up to 20% in these countries. Global breadbasket (the United States, Argentina, Europe, Russia/Ukraine, China, India, Australia, India, Australia, India, Australia, Indonesia, and Brazil) Global brad breadbasket (Lower 25th yield deviation percentile events at province level) for wheat, soybean maize, but not rice. Likelihood of simultaneous climate risks increased from 1967-1990 to 1991-2012 in the global breadbasket (Lower 25th yield deviation percentile events at province level) for wheat, soybean maize, but not rice. Likelihood of simultaneous climate risks increased from 1967-1990 to 1991-2012 in the global breadbasket (Lower 25th yield deviation percentile events at province level) for wheat, soybean maize, but not rice. Likelihood of simultaneous climate risks increased from 1967-1990 to 1991-2012 in the global breadbasket (Lower 25th yield deviation percentile events at province level) for wheat, soybean maize, but not rice. Likelihood of simultaneous climate risks increased from 1967-1990 to 1991-2012 in the global breadbasket (Lower 25th yield deviation percentile events at province level) for wheat, soybean maize, but not rice.							
Global breadbaskets for wheat, soybean, and maize Gramize and maize Gramize countries Global breadbaskets (Lower 25th yield deviation percentile events at province level) for wheat, soybean in northern South America. Gramize producing countries Gramize countries Gramize countries Gramize countries Gramize producing countries Gramize countries Gramize countries Gramize countries Gramize producing countries Gramize countries Gramize countries Gramize countries Gramize producing countries Gramize countries Gramize producing countries Gramize countries Gramize countries Gramize producing modes Gramize producing countries Gramize producing modes Gramize producing modes Gramize producing modes Gramize producing							
Global breadbaskets for wheat, soybean, and maize 67 maize producing countries 1961- 2017 2017 2017 2019 as period in the Niño3-4 region, a rectangular area bounded by 120-W-f70-W and 38-5-5 is used as a fidrer. Maize yields are tele-comected among the south-eastern tier of Sub-Saharan Affrea, as well as Central America. South Asia, and Australia. A 1-degree increase in SST reduced maize yield by up to 20% in these countries. Global breadbasket (the United States, Argentina, Europe, Russia/Ukraine, China, India, Australia, and Brazil) showed global synchronous crop failures. Climate modes induce yield modes modes modes of the Niño3-4 modes of the south areas from the 1980-2010 and ENSO influence what in Australia. ENSO affects about half of maize and wheat areas. IOD and ENSO influence what in Australia. ENSO affects about half of maize and wheat areas. IOD and ENSO influence what in Australia. ENSO affects about half of maize and wheat areas. IOD and ENSO influence what in Australia. ENSO affects about half of maize and wheat areas. IOD and ENSO influence what in Australia. ENSO affects about half of maize and wheat areas. IOD and ENSO influence what in Australia. ENSO affects about half of maize and wheat areas. IOD and ENSO influence what in Australia. ENSO affects about half of maize and wheat areas. IOD and ENSO influence what in Medi um (2019) What was a divinity and wheat areas. IOD and ENSO influence what areas. IOD and ENSO influence what in Medi um (2019) What was a divinity and wheat areas. Influence what areas. IOD and ENSO affects about half of the modes. Influence what areas. IOD and ENSO affects about half of the modes. Influence what areas. In							
Global breadbaskets for wheat, soybean, and maize 67 maize producing countries 1961- 2017 67 maize producing countries 68 maize modes induce yield variability in major breadbaskets, e.g. ENSO affects about half of maize and wheat areas. IOD and ENSO influence what in Australia. ENSO affects soybean in northern South America. 88 modes modes modes modes in modes in modes 69 maize producing countries 60 maize producing countries 61 maize producing countries 62 maize producing a mode modes in modes in modes in modes 63 maize producing area from the 1980-2010 base period in the Niño3-4 region, a rectangular area bounded by 120-W-770-W and 50-S-50 is used as a driver. 65 maize producing and 50-S-50 is used as a driver. 66 maize producing area from the 1980-2010 base period in the Niño3-4 region, a rectangular area from the 1980-2010 base period in the Niño3-4 region, a rectangular area from the 1980-2010 base period in the Niño3-4 region, a rectangular area from the 1980-2010 base period in the Niño3-4 region, a rectangular area from the 1980-2010 base period in the Niño3-4 region, a rectangular area from the 1980-2010 base period in the Niño3-4 region, a rectangular area from the 1980-2010 base period in the Niño3-4 region, a rectangular area from the 1980-2010 base period in the Niño3-4 region, a rectangular area from the 1980-2010 base period in the Niño3-4 region, a rectangular area from the 1980-2010 base period in the Niño3-4 region, a rectangular area from the 1980-2010 base period in the Niño3-4 region, a rectangular area from the 1980-2010 base period in the Niño3-4 region, a rectangular area from the 1980-2010 base period in the Niño3-4 region, a rectangular area from the 1980-2010 base period in the Niño3-4 region, a rectangular area from the 1980-2010 base period in the Niño3-4 region, a rectangular area from the 1980-2010 base period in the Niño3-4 region, a rectangular area from the 1980-2010 base period in the Niño3-4 region, a rectangular area from the Nedim Medi modes (Sca surface tempera							
Global breadbaskets for wheat, soybean, and maize 67 maize 1961- SST anomalies from the 1980- 2017 2017 2018 2018 2018 2019 2017 2018 2018 2018 2018 2019 2019 2019 2019 2019 2019 2019 2019 2010 base period in the Niño3-4 region, a rectangular area bounded by 120-W-170-W and 5'S-5's is used as a driver. Maize yields are tele-comected among the south-eastern tier of Sub-Saharan Afriea, as well as Central America, South Asia, and Australia. A 1-degree increase in SST reduced maize yield by up to 20% in these countries. Global breadbasket (the United States, Argentina, Europe, Russia/Ukraine, China, India, Australia, Indonesia, and Brazil) Global breadbasket (Lower 25th yield deviation percentile events at province level) for wheat, soybean maize, but not rice. Likelihood of simultaneous climate risks increased from 1967-1990 to 1991-2012 in China (Lower 25th yield deviation percentile events at province level) for lipst-2012 in China (Lower 25th yield deviation percentile events at province levents at province level) for lipst-2012 in China (Lower 25th yield deviation percentile events at lipst-2012 in China (Lower 25th yield deviation percentile events at lipst-2012 in China (Lower 25th yield deviation percentile events at lipst-2012 in China (Lower 25th yield deviation percentile events at lipst-2012 in China (Lower 25th yield deviation percentile events at lipst-2012 in China (Lower 25th yield deviation percentile events at lipst-2012 in China (Lower 25th yield deviation percentile events at lipst-2012 in China (Lower 25th yield deviation percentile events at lipst-2012 in China (Lower 25th yield deviation percentile events at lipst-2012 in China (Lower 25th yield deviation percentile events at lipst-2012 in China (Lower 25th yield deviation percentile events at lipst-2012 in China (Lower 25th yield deviation percentile events at lipst-2012 in China (Lower 25th yield deviation percentile events at lipst-2012 in China (Lower 25th yield deviation							
breadbaskets for wheat, soybean, and maize Variability in major breadbaskets. e.g. ENSO affects about half of maize and wheat areas. IOD and ENSO influence what in Australia. ENSO affects soybean in northern South America. SST anomalies from the 1980-2010 base period in the Niño3-4 region, a rectangular area bounded by 120-W-170-W and 5-S-5 is used as a driver. Maize yields are tele-connected among the south-eastern tier of Sub-Saharan Africa, as well as Central America, South Asia, and Australia. A 1-degree increase in SST reduced maize yield by up to 20% in these countries. Global televilor of Sub-Saharan Africa as well as Central America, South Asia, and Australia. A 1-degree increase in SST reduced maize yield by up to 20% in these countries. Global televilor of Sub-Saharan Africa as well as Central America, South Asia, and Australia A 1-degree increase in SST reduced maize yield by up to 20% in these countries. Global televilor of Simultaneous climate risks increased from 1967-1990 to 1991-2012 in the global breadbasket (Lower 25th yield deviation percentile events at province level) for wheat, soybean maize, but not rice. Likelihood of simultaneous climate risks increased from 1967-1990 to 1991-2012 in China (Lower 25th yield deviation percentile events at province level) for wheat, soybean maize, but not rice. Likelihood of simultaneous climate risks increased from 1967-1990 to 1991-2012 in China (Lower 25th yield deviation percentile events at province levels) for wheat, soybean maize, but not rice. Likelihood of simultaneous climate risks increased from 1967-1990 to 1991-2012 in China (Lower 25th yield deviation percentile events at province levels at the province levels and wheat areas. ION and wheat areas. ION and wheat areas. INSO affects soybean minodes (Scan modes under the modes of time the properties and wheat areas. ION and wheat are			crop failures.			•	
breadbaskets for wheat, soybean, and maize Variability in major breadbaskets. e.g. ENSO affects about half of maize and wheat areas. IOD and ENSO influence what in Australia. ENSO affects soybean in northern South America. SST anomalies from the 1980-2010 base period in the Niño3-4 region, a rectangular area bounded by 120-W-170-W and 5-S-5 is used as a driver. Maize yields are tele-connected among the south-eastern tier of Sub-Saharan Africa, as well as Central America, South Asia, and Australia. A 1-degree increase in SST reduced maize yield by up to 20% in these countries. Global televilor of Sub-Saharan Africa as well as Central America, South Asia, and Australia. A 1-degree increase in SST reduced maize yield by up to 20% in these countries. Global televilor of Sub-Saharan Africa as well as Central America, South Asia, and Australia A 1-degree increase in SST reduced maize yield by up to 20% in these countries. Global televilor of Simultaneous climate risks increased from 1967-1990 to 1991-2012 in the global breadbasket (Lower 25th yield deviation percentile events at province level) for wheat, soybean maize, but not rice. Likelihood of simultaneous climate risks increased from 1967-1990 to 1991-2012 in China (Lower 25th yield deviation percentile events at province level) for wheat, soybean maize, but not rice. Likelihood of simultaneous climate risks increased from 1967-1990 to 1991-2012 in China (Lower 25th yield deviation percentile events at province levels) for wheat, soybean maize, but not rice. Likelihood of simultaneous climate risks increased from 1967-1990 to 1991-2012 in China (Lower 25th yield deviation percentile events at province levels at the province levels and wheat areas. ION and wheat areas. ION and wheat areas. INSO affects soybean minodes (Scan modes under the modes of time the properties and wheat areas. ION and wheat are							
breadbaskets for wheat, soybean, and maize Variability in major breadbaskets. e.g. ENSO affects about half of maize and wheat areas. IOD and ENSO influence what in Australia. ENSO affects soybean in northern South America. SST anomalies from the 1980-2010 base period in the Niño3-4 region, a rectangular area bounded by 120-W-170-W and 5-S-5 is used as a driver. Maize yields are tele-connected among the south-eastern tier of Sub-Saharan Africa, as well as Central America, South Asia, and Australia. A 1-degree increase in SST reduced maize yield by up to 20% in these countries. Global televilor of Sub-Saharan Africa as well as Central America, South Asia, and Australia. A 1-degree increase in SST reduced maize yield by up to 20% in these countries. Global televilor of Sub-Saharan Africa as well as Central America, South Asia, and Australia A 1-degree increase in SST reduced maize yield by up to 20% in these countries. Global televilor of Simultaneous climate risks increased from 1967-1990 to 1991-2012 in the global breadbasket (Lower 25th yield deviation percentile events at province level) for wheat, soybean maize, but not rice. Likelihood of simultaneous climate risks increased from 1967-1990 to 1991-2012 in China (Lower 25th yield deviation percentile events at province level) for wheat, soybean maize, but not rice. Likelihood of simultaneous climate risks increased from 1967-1990 to 1991-2012 in China (Lower 25th yield deviation percentile events at province levels) for wheat, soybean maize, but not rice. Likelihood of simultaneous climate risks increased from 1967-1990 to 1991-2012 in China (Lower 25th yield deviation percentile events at province levels at the province levels and wheat areas. ION and wheat areas. ION and wheat areas. INSO affects soybean minodes (Scan modes under the modes of time the properties and wheat areas. ION and wheat are							
breadbaskets for wheat, soybean, and maize Variability in major breadbaskets. e.g. ENSO affects about half of maize and wheat areas. IOD and ENSO influence what in Australia. ENSO affects soybean in northern South America. SST anomalies from the 1980-2010 base period in the Niño3-4 region, a rectangular area bounded by 120-W-170-W and 5-S-5 is used as a driver. Maize yields are tele-connected among the south-eastern tier of Sub-Saharan Africa, as well as Central America, South Asia, and Australia. A 1-degree increase in SST reduced maize yield by up to 20% in these countries. Global televilor of Sub-Saharan Africa as well as Central America, South Asia, and Australia. A 1-degree increase in SST reduced maize yield by up to 20% in these countries. Global televilor of Sub-Saharan Africa as well as Central America, South Asia, and Australia A 1-degree increase in SST reduced maize yield by up to 20% in these countries. Global televilor of Simultaneous climate risks increased from 1967-1990 to 1991-2012 in the global breadbasket (Lower 25th yield deviation percentile events at province level) for wheat, soybean maize, but not rice. Likelihood of simultaneous climate risks increased from 1967-1990 to 1991-2012 in China (Lower 25th yield deviation percentile events at province level) for wheat, soybean maize, but not rice. Likelihood of simultaneous climate risks increased from 1967-1990 to 1991-2012 in China (Lower 25th yield deviation percentile events at province levels) for wheat, soybean maize, but not rice. Likelihood of simultaneous climate risks increased from 1967-1990 to 1991-2012 in China (Lower 25th yield deviation percentile events at province levels at the province levels and wheat areas. ION and wheat areas. ION and wheat areas. INSO affects soybean minodes (Scan modes under the modes of time the properties and wheat areas. ION and wheat are							
breadbaskets for wheat, soybean, and maize Variability in major breadbaskets. e.g. ENSO affects about half of maize and wheat areas. IOD and ENSO influence what in Australia. ENSO affects soybean in northern South America. SST anomalies from the 1980-2010 base period in the Niño3-4 region, a rectangular area bounded by 120-W-170-W and 5-S-5 is used as a driver. Maize yields are tele-connected among the south-eastern tier of Sub-Saharan Africa, as well as Central America, South Asia, and Australia. A 1-degree increase in SST reduced maize yield by up to 20% in these countries. Global televilor of Sub-Saharan Africa as well as Central America, South Asia, and Australia. A 1-degree increase in SST reduced maize yield by up to 20% in these countries. Global televilor of Sub-Saharan Africa as well as Central America, South Asia, and Australia A 1-degree increase in SST reduced maize yield by up to 20% in these countries. Global televilor of Simultaneous climate risks increased from 1967-1990 to 1991-2012 in the global breadbasket (Lower 25th yield deviation percentile events at province level) for wheat, soybean maize, but not rice. Likelihood of simultaneous climate risks increased from 1967-1990 to 1991-2012 in China (Lower 25th yield deviation percentile events at province level) for wheat, soybean maize, but not rice. Likelihood of simultaneous climate risks increased from 1967-1990 to 1991-2012 in China (Lower 25th yield deviation percentile events at province levels) for wheat, soybean maize, but not rice. Likelihood of simultaneous climate risks increased from 1967-1990 to 1991-2012 in China (Lower 25th yield deviation percentile events at province levels at the province levels and wheat areas. ION and wheat areas. ION and wheat areas. INSO affects soybean minodes (Scan modes under the modes of time the properties and wheat areas. ION and wheat are) .		
breadbaskets for wheat, soybean, and maize Variability in major breadbaskets. e.g. ENSO affects about half of maize and wheat areas. IOD and ENSO influence what in Australia. ENSO affects soybean in northern South America. SST anomalies from the 1980-2010 base period in the Niño3-4 region, a rectangular area bounded by 120-W-170-W and 5-S-5 is used as a driver. Maize yields are tele-connected among the south-eastern tier of Sub-Saharan Africa, as well as Central America, South Asia, and Australia. A 1-degree increase in SST reduced maize yield by up to 20% in these countries. Global televilor of Sub-Saharan Africa as well as Central America, South Asia, and Australia. A 1-degree increase in SST reduced maize yield by up to 20% in these countries. Global televilor of Sub-Saharan Africa as well as Central America, South Asia, and Australia A 1-degree increase in SST reduced maize yield by up to 20% in these countries. Global televilor of Simultaneous climate risks increased from 1967-1990 to 1991-2012 in the global breadbasket (Lower 25th yield deviation percentile events at province level) for wheat, soybean maize, but not rice. Likelihood of simultaneous climate risks increased from 1967-1990 to 1991-2012 in China (Lower 25th yield deviation percentile events at province level) for wheat, soybean maize, but not rice. Likelihood of simultaneous climate risks increased from 1967-1990 to 1991-2012 in China (Lower 25th yield deviation percentile events at province levels) for wheat, soybean maize, but not rice. Likelihood of simultaneous climate risks increased from 1967-1990 to 1991-2012 in China (Lower 25th yield deviation percentile events at province levels at the province levels and wheat areas. ION and wheat areas. ION and wheat areas. INSO affects soybean minodes (Scan modes under the modes of time the properties and wheat areas. ION and wheat are					\		
breadbaskets. e.g. ENSO affects about half of maize and wheat areas. IOD and ENSO influence what in Australia. ENSO affects soybean in northern South America. 1961- SST anomalies from the 1980- 2017 2010 base period in the Niño3.4 region, a rectangular area bounded by 120°W 170°W and 5°S-5° is used as a driver. Maize yields are tele-connected among the south-eastern tier of Sub-Saharan Africa, as well as Central America, South Asia, and Australia. A 1-degree increase in SST reduced maize yield by up to 20% in these countries. Global breadbasket (the United States, Argentina, Europe, Russia/Ukraine, China, India, Australia, Indonesia, and Brazil) Breadbaskets. e.g. ENSO affects about heat SNSO affects soybean microsuch and wheat areas. IOD and ENSO influence what in Australia area. ENSO affects soybean in northern South America. Climate miodes (Sea surface temperatur e), Precipitati on Precipitati on Suffects and Abdolrahimi (2019) Which is a surface temperatur e), Precipitati on Suffects are in SST reduced maize yield by up to 20% in these countries. Unspecific d um Gaupp et al. (2020) Unspecific d um Edium (2020) Climate miodes (Sea surface temperatur e), Precipitati on Suffects are in SST reduced maize yield deviation percentile events at province level) for wheat, soybean maize, but not rice. Likelihood of simultaneous climate risks increased from 1967-1990 to 1991-2012 in China (Lower 25th yield deviation percentile events at China (Lower 25th yield deviation	Global		Climate modes induce yield	Climate	Medi	NA	Heino et al.
wheat, soybean, and maize breadbaskets. e.g. ENSO affects about half of maize and wheat areas. IOD and ENSO influence what in Australia. ENSO affects soybean in northern South America. SST anomalies from the 1980-2017 2010 base period in the Niño3.4 region, a rectangular area bounded by 120 W-170 W and 5.5-5 is used as a driver. Maize yields are tele-connected among the south-eastern tier of Sub-Saharan Africa, as well as Central America, South Asia, and Australia. A 1-degree increase in SST reduced maize yield by up to 20% in these countries. Global breadbasket (the United States, Argentina, Europe, Russia/Ukraine, China, India, Australia, Indonesia, and Brazil) Breadbaskets. e.g. ENSO affects about heat SNSO influence what in Australia, and ENSO influence what in Australia, and endorse in soft and in the service of the south-eastern tier of Sub-Saharan Africa, as well as Central America, South Asia, and Australia. A 1-degree increase in SST reduced maize yield by up to 20% in these countries. Global breadbasket (Lower 25th yield deviation percentile events at province level) for wheat, soybean maize, but not rice. Likelihood of simultaneous climate risks increased from 1967-1990 to 1991-2012 in China (Lower 25th yield deviation percentile events at the south of simultaneous climate risks increased from 1967-1990 to 1991-2012 in China (Lower 25th yield deviation percentile events at province level) for wheat, soybean maize, but not rice. Likelihood of simultaneous climate risks increased from 1967-1990 to 1991-2012 in China (Lower 25th yield deviation percentile events at province levels at province levels and the south of the south o	breadbaskets for		variability in major	modes	um		(2020)
about half of maize and wheat areas. IOD and ENSO influence what in Australia. ENSO affects soybean in northern South America. 67 maize	wheat, soybean,		breadbaskets. e.g. ENSO affects				
areas. IOD and ENSO influence what in Australia. ENSO affects soybean in northern South America. 67 maize producing countries 1961-2017 2017 2018 SST anomalies from the 1980-2010 base period in the Niño3.4 region, a rectangular area bounded by 120°W-170°W and 5°S-5° is used as a driver. Maize yields are tele-connected among the south-eastern tier of Sub-Saharan Africa, as well as Central America, South Asia, and Australia. A 1-degree increase in SST reduced maize yield by up to 20% in these countries. Global 1967- Likelihood of simultaneous climate risks increased from 1967-1990 to 1991-2012 in the global breadbasket (Lower 25th yield deviation percentile events at province level) for wheat, soybean maize, but not rice. Likelihood of simultaneous climate risks increased from 1967-1990 to 1991-2012 in China (Lower 25th yield deviation percentile events at China, India, and Brazil) Australia. India (Lower 25th yield deviation percentile events at China, India, China, India, China, India, China (Lower 25th yield deviation percentile events at China (Lower 25th yield deviation percentile ev							
what in Australia. ENSO affects soybean in northern South America. 1961- 2017 SST anomalies from the 1980- 2010 base period in the Niño3.4 region, a rectangular area bounded by 120-W-170-W and 5°S-5° is used as a driver. Maïze yields are tele-connected among the south-eastern tier of Sub-Saharan Africa, as well as Central America, South Asia, and Australia. A 1-degree increase in SST reduced maize yield by up to 20% in these countries. Global breadbasket (the United States, Argentina, Europe, Russia/Ukraine, China, India, Australia, Indonesia, and Brazil) Brazil) what in Australia. ENSO affects soybean in northern South America. SST anomalies from the 1980- 2010 SST anomalies from the 1980- 2010 Unimate mixing a dather in the Niño3.4 region, a rectangular area bounded by 120-W-170-W and 5°S-5° is used as a driver. Maïze yields are tele-connected among the south-eastern tier of Sub-Saharan Africa, as well as Central America, South Asia, and Australia a l-degree increase in SST reduced maize yield by up to 20% in these countries. Unspecific d um medium (2020) Unspecific d um 1967-1990 to 1991-2012 in the global breadbasket (Lower 25th yield deviation percentile events at province level) for wheat, soybean maize, but not rice. Likelihood of simultaneous climate risks increased from 1967-1990 to 1991-2012 in China (Lower 25th yield deviation percentile events at 1967-1990 to 1991-2012 in China (Lower 25th yield deviation percentile events at 1967-1990 to 1991-2012 in China (Lower 25th yield deviation percentile events at 1967-1990 to 1991-2012 in China (Lower 25th yield deviation percentile events at 1967-1990 to 1991-2012 in China (Lower 25th yield deviation percentile events at 1967-1990 to 1991-2012 in China (Lower 25th yield deviation percentile events at 1967-1990 to 1991-2012 in China (Lower 25th yield deviation percentile events at 1967-1990 to 1991-2012 in China (Lower 25th yield deviation percentile events at 1967-1990 to 1991-2012 in China (Lower 25th yield deviation percentile events at 1967-1990							
soybean in northern South America. 1961- producing countries 1961- 2017 2010 base period in the Niño3.4 region, a rectangular area bounded by 120°W-170°W and 5°S-5° is used as a driver. Marze yields are tele-connected among the south-eastern tier of Sub-Saharan Africa, as well as Central America, South Asia, and Australia. A 1-degree increase in SST reduced maize yield by up to 20% in these countries. Global breadbasket (the United States, Argentina, Europe, Russia/Ukraine, China, India, Australia, Indonesia, and Brazil) SST anomalies from the 1980- 2010 base period in the Niño3.4 region, a rectangular area bounded by 120°W-170°W and 5°S-5° is used as a driver. Marze yields are tele-connected among the south-eastern tier of Sub-Saharan Africa, as well as on Unspecific d Unspecific d Umm Gaupp et al. (2020) Global Unspecific d Umm Gaupp et al. (2020)							
America. America 1961- 2017 2010 base period in the Niño 3.4 region, a rectangular area bounded by 120°W-170°W and 5°S-5° is used as a driver. Maize yields are tele-connected among the south-eastern tier of Sub-Saharan Africa, as well as Central America, South Asia, and Australia. A 1-degree increase in SST reduced maize yield by up to 20% in these countries. Global							
67 maize producing countries 1961- 2017 2010 base period in the Niño3.4 region, a rectangular area bounded by 120°W-170°W and 5°S-5° is used as a driver. Maize yields are tele-connected among the south-eastern tier of Sub-Saharan Africa, as well as Central America, South Asia, and Australia. A 1-degree increase in SST reduced maize yield by up to 20% in these countries. Global breadbasket (the United States, Argentina, Europe, Russia/Ukraine, China, India, Australia, Indonesia, and Brazil) Both and the producing of the product of the p							
producing countries 2017 2010 base period in the Niño3.4 region, a rectangular area bounded by 120°W–170°W and 5°S–5° is used as a driver. Maize yields are tele-connected among the south-eastern tier of Sub-Saharan Africa, as well as Central America, South Asia, and Australia. A 1-degree increase in SST reduced maize yield by up to 20% in these countries. Global breadbasket (the United States, Argentina, Europe, Russia/Ukraine, China, India, Australia, Indonesia, and Brazil) Brook and the Niño3.4 region, a rectangular area bounded by 120°W–170°W and 5°S–5° is used as a driver. Maize yields are tele-connected emperatur e), Precipitati on Sub-Saharan Africa, as well as Central America, South Asia, and Australia. A 1-degree increase in SST reduced maize yield by up to 20% in these countries. Unspecific d um Medium (2019) Wand Abdolrahimi (2019) China (Australia, Sub-Saharan Africa, as well as Central America, South Asia, and Australia, and Brazil) Elikelihood of simultaneous climate risks increased from 1967-1990 to 1991-2012 in China (Lower 25th yield deviation percentile events at province level) for wheat, soybean maize, but not rice. Likelihood of simultaneous climate risks increased from 1967-1990 to 1991-2012 in China (Lower 25th yield deviation percentile events at province level) for wheat, soybean maize, but not rice. Likelihood of simultaneous climate risks increased from 1967-1990 to 1991-2012 in China (Lower 25th yield deviation percentile events at province level) for wheat, soybean maize, but not rice. Likelihood of simultaneous climate risks increased from 1967-1990 to 1991-2012 in China (Lower 25th yield deviation percentile events at province level) for wheat, soybean maize, but not rice. Likelihood of simultaneous climate risks increased from 1967-1990 to 1991-2012 in China (Lower 25th yield deviation percentile events at province level) for wheat, soybean maize, but not rice.	67 maiza	1061		Climata	Madi	NI A	I Ibilarya and
region, a rectangular area bounded by 120°W-170°W and 5°S-5° is used as a driver. Maize yields are tele-connected among the south-eastern tier of Sub-Saharan Africa, as well as Central America, South Asia, and Australia. A 1-degree increase in SST reduced maize yield by up to 20% in these countries. Global breadbasket (the United States, Argentina, Europe, Russia/Ukraine, China, India, Australia, Indonesia, and Brazil) Fegion, a rectangular area bounded by 120°W and 5°S-5° is used as a driver. Maize yields are tele-connected temperatur e), Precipitati on Unspecific du um Gaupp et al. (2020) Unspecific du um Gaupp et al. (2020)						INA	
bounded by 120°W-170°W and 5°S-5° is used as a driver. Maize yields are tele-connected among the south-eastern tier of Sub-Saharan Africa, as well as Central America, South Asia, and Australia. A 1-degree increase in SST reduced maize yield by up to 20% in these countries. Global breadbasket (the United States, Argentina, Europe, Russia/Ukraine, China, India, Australia, Indonesia, and Brazil) Bounded by 120°W-170°W and 5°S-5° is used as a driver. Maize yields are tele-connected among the south-eastern tier of Sub-Saharan Africa, as well as Central America, South Asia, and Australia and Australia and Australia, Indonesia, and Brazil) Sub-Saharan Africa, as well as Central America, South Asia, and Australia and Australia, Indonesia, and Brazil) Sub-Saharan Africa, as well as Central America, South Asia, and Australia and Australia, Indonesia, and Brazil) Sub-Saharan Africa, as well as Central America, South Asia, and Australia and Australia, Indonesia, and Brazil) Sub-Saharan Africa, as well as Central America, South Asia, and Australia and Australia, Indonesia, and Indonesia, and Brazil)		2017			um		
So S - 50 is used as a driver. Maize yields are tele-connected among the south-eastern tier of Sub-Saharan Africa, as well as Central America, South Asia, and Australia. A 1-degree increase in SST reduced maize yield by up to 20% in these countries. Unspecific dimate risks increased from 1967-1990 to 1991-2012 in the global breadbasket (Lower 25th yield deviation percentile events at province level) for wheat, Soybean maize, but not rice. Australia, Indonesia, and Brazil) Likelihood of simultaneous climate risks increased from 1967-1990 to 1991-2012 in China (Lower 25th yield deviation percentile events at China (Lower 25th yield deviation percentile even	countries						(2019)
Maize yields are tele-connected among the south-eastern tier of Sub-Saharan Africa, as well as Central America, South Asia, and Australia. A 1-degree increase in SST reduced maize yield by up to 20% in these countries. Global 1967- Likelihood of simultaneous climate risks increased from United States, Argentina, Europe, Russia/Ukraine, China, India, Australia, Indonesia, and Brazil) Maize yields are tele-connected among the south-eastern tier of Sub-Saharan Africa, as well as Central America, South Asia, and Holder and Australia at protone to level of simultaneous climate risks increased from 1967-1990 to 1991-2012 in China (Lower 25th yield deviation percentile events at Pooling (Lower 25th yield deviation percentile events at Precipitati on Precipitation Preci							
among the south-eastern tier of Sub-Saharan Africa, as well as Central America, South Asia, and Australia. A 1-degree increase in SST reduced maize yield by up to 20% in these countries. Global 1967- Likelihood of simultaneous climate risks increased from United States, Argentina, Europe, Russia/Ukraine, China, India, Australia, Indonesia, and Brazil) Brazil) Robert Sub-Saharan Africa, as well as Central America, South Asia, and Australia, amod Australia at province level) for wheat, soybean maize, but not rice. Likelihood of simultaneous climate risks increased from 1967-1990 to 1991-2012 in China (Lower 25th yield deviation percentile events at China, India, China (Lower 25th yield deviation percentile events at							
Sub-Saharan Africa, as well as Central America, South Asia, and Australia. A 1-degree increase in SST reduced maize yield by up to 20% in these countries. Global breadbasket (the United States, Argentina, Europe, Russia/Ukraine, China, India, Australia, Indonesia, and Brazil) Sub-Saharan Africa, as well as Central America, South Asia, and Australia, Indonesia, and Brazil) Sub-Saharan Africa, as well as Central America, South Asia, and Al-degree increase in SST reduced maize yield by up to 20% in these countries. Unspecifie d um Gaupp et al. (2020) (2020)			Maize yields are tele-connected	e),			
Central America, South Asia, and Australia. A 1-degree increase in SST reduced maize yield by up to 20% in these countries. Global 1967- Likelihood of simultaneous climate risks increased from 1967-1990 to 1991-2012 in the global breadbasket (Lower 25th yield deviation percentile events at province level) for wheat, Soybean maize, but not rice. Likelihood of simultaneous climate risks increased from 1967-1990 to 1991-2012 in China (Lower 25th yield deviation percentile events at province level) for wheat, Soybean maize, but not rice. Likelihood of simultaneous climate risks increased from 1967-1990 to 1991-2012 in China (Lower 25th yield deviation percentile events at			among the south-eastern tier of	Precipitati			
and Australia. A 1-degree increase in SST reduced maize yield by up to 20% in these countries. Global			Sub-Saharan Africa, as well as	on			
and Australia. A 1-degree increase in SST reduced maize yield by up to 20% in these countries. Global							
increase in SST reduced maize yield by up to 20% in these countries. Global 1967- Likelihood of simultaneous climate risks increased from United States, Argentina, Europe, Russia/Ukraine, China, India, Australia, Indonesia, and Brazil) Inchina (Lower 25th yield deviation percentile events at increase in SST reduced maize yield by up to 20% in these countries. Unspecifie d um (2020) Hedium (2020) Index (2020) Medium (2020) Index (2020) Ind							
yield by up to 20% in these countries. Global 1967- Likelihood of simultaneous climate risks increased from United States, Argentina, Europe, Russia/Ukraine, China, India, Australia, Indonesia, and Brazil) yield by up to 20% in these countries. Likelihood of simultaneous climate risks increased from d (2020) Unspecific medi um (2020) (2020) Horaid Australia and climate risks increased from 1967-1990 to 1991-2012 in China (Lower 25th yield deviation percentile events at 1967-1990 to 1991-2012 in China (Lower 25th yield deviation percentile events at 1967-1990 to 1991-2012 in China (Lower 25th yield deviation percentile events at 1967-1990 to 1991-2012 in China (Lower 25th yield deviation percentile events at 1967-1990 to 1991-2012 in China (Lower 25th yield deviation percentile events at 1967-1990 to 1991-2012 in China (Lower 25th yield deviation percentile events at 1967-1990 to 1991-2012 in China (Lower 25th yield deviation percentile events at 1967-1990 to 1991-2012 in China (Lower 25th yield deviation percentile events at 1967-1990 to 1991-2012 in China (Lower 25th yield deviation percentile events at 1967-1990 to 1991-2012 in China (Lower 25th yield deviation percentile events at 1967-1990 to 1991-2012 in China (Lower 25th yield deviation percentile events at 1967-1990 to 1991-2012 in China (Lower 25th yield deviation percentile events at 1967-1990 to 1991-2012 in China (Lower 25th yield deviation percentile events at 1967-1990 to 1991-2012 in China (Lower 25th yield deviation percentile events at 1967-1990 to 1991-2012 in China (Lower 25th yield deviation percentile events at 1967-1990 to 1991-2012 in China (Lower 25th yield deviation percentile events at 1967-1990 to 1991-2012 in China (Lower 25th yield deviation percentile events at 1967-1990 to 1991-2012 in China (Lower 25th yield deviation percentile events at 1967-1990 to 1991-2012 in China (Lower 25th yield deviation percentile events at 1967-1990 to 1991-2012 in China (Lower 25th yield deviation percentile events at 1967-1990 to 1991-2012 in C							
Global breadbasket (the United States, Argentina, Europe, Russia/Ukraine, China, India, Australia, Indonesia, and Brazil) Likelihood of simultaneous climate risks increased from 1967-1990 to 1991-2012 in the global breadbasket (Lower 25th yield deviation percentile events at province level) for wheat, soybean maize, but not rice. Likelihood of simultaneous climate risks increased from 1967-1990 to 1991-2012 in China (Lower 25th yield deviation percentile events at							
Global breadbasket (the United States, Argentina, Europe, Russia/Ukraine, China, India, Australia, Indonesia, and Brazil) Likelihood of simultaneous climate risks increased from 1967-1990 to 1991-2012 in the global breadbasket (Lower 25th yield deviation percentile events at province level) for wheat, soybean maize, but not rice. Likelihood of simultaneous climate risks increased from 1967-1990 to 1991-2012 in China (Lower 25th yield deviation percentile events at			7 2				
breadbasket (the United States, Argentina, Europe, Russia/Ukraine, China, India, Australia, Indonesia, and Brazil) Climate risks increased from 1967-1990 to 1991-2012 in the global breadbasket (Lower 25th yield deviation percentile events at province level) for wheat, soybean maize, but not rice. Likelihood of simultaneous climate risks increased from 1967-1990 to 1991-2012 in China (Lower 25th yield deviation percentile events at	Clokel	1047		I Imam: f:	ma a 1:	madi	Canage -4 -1
United States, Argentina, Europe, Russia/Ukraine, China, India, Australia, Indonesia, and Brazil) 1967-1990 to 1991-2012 in the global breadbasket (Lower 25th yield deviation percentile events at province level) for wheat, soybean maize, but not rice. Likelihood of simultaneous climate risks increased from 1967-1990 to 1991-2012 in China (Lower 25th yield deviation percentile events at				. *		mealum	1 1
Argentina, Europe, Russia/Ukraine, China, India, Australia, Indonesia, and Brazil) global breadbasket (Lower 25th yield deviation percentile events at province level) for wheat, soybean maize, but not rice. Likelihood of simultaneous climate risks increased from 1967-1990 to 1991-2012 in China (Lower 25th yield deviation percentile events at		2012		a	um		(2020)
Europe, Russia/Ukraine, China, India, Australia, Indonesia, and Brazil) Europe, yield deviation percentile events at province level) for wheat, soybean maize, but not rice. Likelihood of simultaneous climate risks increased from 1967-1990 to 1991-2012 in China (Lower 25th yield deviation percentile events at							
Russia/Ukraine, China, India, Australia, Indonesia, and Brazil) at province level) for wheat, soybean maize, but not rice. Likelihood of simultaneous climate risks increased from 1967-1990 to 1991-2012 in China (Lower 25th yield deviation percentile events at							
China, India, Australia, Indonesia, and Brazil) Soybean maize, but not rice. Likelihood of simultaneous climate risks increased from 1967-1990 to 1991-2012 in China (Lower 25th yield deviation percentile events at							
Australia, Likelihood of simultaneous Indonesia, and climate risks increased from 1967-1990 to 1991-2012 in China (Lower 25th yield deviation percentile events at							
Indonesia, and Brazil) climate risks increased from 1967-1990 to 1991-2012 in China (Lower 25th yield deviation percentile events at							
Brazil) 1967-1990 to 1991-2012 in China (Lower 25th yield deviation percentile events at							
Brazil) 1967-1990 to 1991-2012 in China (Lower 25th yield deviation percentile events at	Indonesia, and		climate risks increased from				
China (Lower 25th yield deviation percentile events at	-						
deviation percentile events at	ĺ						
			province level)				

Global	Synchronous yield losses among	unspecifie	medi	medium	Mehrabi and
	major breadbaskets within each	d	um		Ramankutty
	commodity, such as maize and				(2019)
	soybean decreased between				
	1961 and 2008. In contrast,				
	synchronous yield variation				
	between crops has increased.				
	Under a scenario of				
	synchronization of all four				
	crops, the global maximum				
	production losses for rice,				
	wheat, soybean, and maize are				
	estimated to reach between				
	-17% and $-34%$.				

[END BOX 5.1 HERE]

5.4.1.2 Observed impacts on other crops (vegetables, fruit, nut, and fibre)

The impact of climate change on these diverse crop types is under-researched and uncertain (Manners and van Etten, 2018; Alae-Carew et al., 2020), there are reports of positive impacts in some cases but overall, the observed impacts are negative across all crop categories (Figure 5.3).

Above-ground annual crops consumed as vegetables, fruits, or salad are essential for food security and nutrition (5.12). In temperate regions, climate change can result in higher yields (Potopová et al., 2017; Bisbis et al., 2018), while in subtropical/tropical regions, negative impacts from heat and drought take precedence (Scheelbeek et al., 2018). Different species have different sensitivities to heat and drought (Prasad et al., 2017; Scheelbeek et al., 2018) and to combinations of stresses (Zandalinas et al., 2018). Above-ground vegetables are especially vulnerable to heat and drought stress during pollination and fruit set, resulting in negitive impacts on yiled (Daryanto et al., 2017; Sita et al., 2017; Brás et al., 2021)and harvest quality (Mattos et al., 2014; Bisbis et al., 2018). Growers have already seen negative impacts from the expansion of pest and disease agents due to warming (Section 5.4.1.3; Figure 5.3).

Below-ground vegetables include starchy roots and tubers that form a regular diet in many parts of the tropics and sub-tropics. Warming and climate variability has altered the rate of tuber development with yield impacts varying by location, including yield increases in some cases (Shimoda et al., 2018; Ray et al., 2019). These crops are considered stress tolerant but are more sensitive to drought than cereals (Daryanto et al., 2017). Impacts on water supply are critical as root crops are water-demanding for long periods, and highly sensitive to drought and heat events during tuber initiation (Dua et al., 2013; Potopová et al., 2017; Brás et al., 2021).

Among perennial tree crops, only grapevine, olive, almond, apple, coffee, and cocoa have received significant research attention. Concerns about climate impacts on harvest quality are widespread (Figure 5.3) (Barnuud et al., 2014; Bonada et al., 2015). In higher-latitude regions, the primary concern is the effect of temperature variability on harvest stability, pests and diseases and phenology (including fulfilment of winter chill requirements and risks due to early emergence in spring), (El Yaacoubi et al., 2014; Ramírez and Kallarackal, 2015; Santos et al., 2017; Gitea et al., 2019). In lower-latitude regions, information is limited, but studies are focused on increased tree mortality and yield loss due to drought, heat, and impacts from variability in the timing of the wet and dry seasons (Glenn et al., 2013; Ramírez and Kallarackal, 2015); see Box 5.7). In fruit trees, warming and climate variability have already affected fruit quality, such as acidity and texture in apples, or skin colour in grape berries (Sugiura et al., 2013; Sugiura et al., 2018). The reliability and stability of harvests has been impacted by climate variability, changes in the distribution of pests and pathogens (Seidel, 2014; Bois et al., 2017), and by the mismatch of important phenological events (such as bud emergence and flowering) (Guo and Shen, 2015; Legave et al., 2015; Ito et al., 2018; Vitasse et al., 2018). Perennial crops are particularly vulnerable to these impacts as they are exposed throughout the

year, with little potential for growers to adjust planting date or location. Negative impacts via disruption to phenology and pest dynamics are best studied in grapevine (see Box 5.2).

Among the fibre crops, cotton is particularly well studied. As cotton is heat tolerant and yield increases with extra plant growth, positive effects of increasing temperature are expected, but observed impacts have been mixed due to negative impacts on phenology and plant water status (Traore et al., 2013; Chen et al., 2015a; Cho and McCarl, 2017). Negative impacts of climate change due to proliferation of the pest cotton bollworm are widely reported (Ouyang et al., 2014; Huang and Hao, 2020).

The impacts of climate change on water availability (rainfall and irrigation supply) are an emerging issue. Increased occurrence of drought combined with limited access to irrigation water is already a key constraint, e.g., Californian almonds are predicted to increase their potential geographical range under climate warming (Parker, 2018), yet a trend of increasing drought has already resulted in trees being removed due to lack of access to irrigation water (Keppen and Dutcher, 2015; Kerr et al., 2018; Reisman, 2019).

5.4.1.3 Observed impacts on pests, diseases, and weeds

AR5 and SRCCL indicated that more frequent outbreaks and area expansion of pests and diseases are serious concerns under climate change but are under-researched because of the difficulties in assessing multi-species interactions (Porter et al., 2014; Mbow et al., 2019). High-quality historical and current observational data to detect changes in pests and diseases attributable to recent trends in climate are still limited.

Bebber (2013) found significant poleward expansions of many important groups of crop pests and pathogens since 1960, with an average shift of 2.7 km yr⁻¹. Different pest species populations respond differently to ongoing climate change, with some shifting, contracting, or expanding their current distribution range and others persisting or disappearing in their current range (*high confidence*). These asymmetric distribution changes can create novel species combinations or decouple existing ones (Pecl et al., 2017; Hobbs et al., 2018), but their consequences on future crop production and food security are hard to predict. Multi-species climate change experiments are rare (Bonebrake et al., 2018) but one study shows that under future climates, different pest assemblages of interacting species may alter levels of damage to crops compared to that by only one species (Crespo-Perez et al., 2015). Some studies highlight the importance of location-specific species interactions for more realistic projections of pest distribution, performance, and damage to crops, which in turn would allow more effective prevention and pest control strategies (Wilson et al., 2015; Carrasco et al., 2018).

Weeds are recognized as a primary constraint on crop production (Oerke, 2006), rangelands (DiTomaso et al., 2017) and forests (Webster et al., 2006). Climate change could favour the growth and development of weeds over crops with negative consequences for desired plants in managed systems (*medium evidence*, *high agreement*) (Peters et al., 2014; Ziska and McConnell, 2016). First, changes in temperature and precipitation alter the range, composition, and competitiveness of native and invasive weeds (Bradley et al., 2010). Second, rising concentrations of CO₂ enhance growth of C₃ species (~85% of plant species, including many weeds) (Ogren and Chollet, 1982; Ziska, 2003), and increase plant water use efficiency with potentially strong effects on invasive plant species establishment (Smith et al., 2000; Belote et al., 2004; Blumenthal et al., 2013).

Some invasive species within unmanaged areas will expand further, proliferate and be more competitive under climate change as they may benefit from increased resource ability (e.g., additional CO₂, enhanced precipitation) (Bradley et al., 2010; Kathiresan and Gualbert, 2016; Merow et al., 2017; Ramesh et al., 2017; Waryszak et al., 2018), which will make chemical weed-control more problematic (*medium evidence, high agreement*) (Waryszak et al., 2018; Ziska, 2020). The range of other invasive weeds may become static, or even decline (Bradley et al., 2016; Buckley and Csergo, 2017). A recent meta-analysis also supports that invasive plants respond more favourably to elevated CO₂ concentrations and elevated temperatures than native plants (Korres et al., 2016; Liu et al., 2017). Movement of invasive species into low fertility areas, however, could provide resource opportunities, especially if agriculture in those areas is limited (Randriambanona et al., 2019).

Rising CO₂ concentrations and climate change could reduce herbicide efficacy (*medium evidence*, *high agreement*). These reductions may be associated with physical environmental changes (precipitation, wind speed) that influence herbicide coverage (Ziska, 2016), as well as direct effects of CO₂ on plant biochemistry and herbicide resistance (Refatti et al., 2019). Increasing CO₂ levels and altered temperature and precipitation, are therefore projected to affect all aspects of weed biology (Peters et al., 2014; Ziska and McConnell, 2016), including establishment (Bradley et al., 2016), competition (Fernando et al., 2019), distribution, (Castellanos-Frías et al., 2016), and management (Waryszak et al., 2018).

A warmer climate increases the need for pesticides (Shakhramanyan et al., 2013; Ziska, 2014; Delcour et al., 2015; Zhang et al., 2018). Increases in temperature and CO₂ concentration may reduce pesticide efficiency by altering its metabolism, or accelerating detoxification (Matzrafi et al., 2016; Matzrafi, 2019). Intense rainfall also reduces persistence (Delcour et al., 2015). Invasive pests and pathogens impose an additional cost for the society (Bradshaw et al., 2016). Rapid and large-scale dispersal of pests is already a major threat to food security, as exemplified by the recent outbreak of desert locusts (see Box 5.8), indicating the importance of international cooperation. Taken together, the need for control of pests, disease and weeds will increase under climate change (*medium evidence, high agreement*). The use of toxic agricultural chemicals also has human health and environmental risks (Whitmee et al., 2015; IPBES, 2019). Surveillance for monitoring pest distribution and damages, climate-relevant pest-risk analysis, and climate-smart strategies for controlling pests with minimal impacts on human and environmental health are important tools in the face of climate change (IPPC Secretariat, 2021).

5.4.1.4 Observed impacts of ozone on crops

Tropospheric (i.e., the lowest 6–10 km of the atmosphere) ozone exacerbates negative impacts of climate change (*high confidence*) (Mattos et al., 2014; Chuwah et al., 2015; McGrath et al., 2015; Bisbis et al., 2018; Mills et al., 2018; Scheelbeek et al., 2018). Ozone is an air pollutant and short-lived greenhouse gas that affects air quality and global climate. It is a strong oxidant that reduces physiological functions, yield and quality of crops and animals. Surface ozone concentration has increased substantially since the late 19th century (Cooper et al., 2014; Forster et al., 2021; Gulev et al., 2021; Naik et al., 2021) and in some locations and times reaches levels that harm plants, animals, and human (*high confidence*) (Fleming et al., 2018).

Mills (2018) estimated global distributions of current yield losses of major crops due to ozone, pest and diseases, heat, and aridity (Figure 5.4). Ozone-induced yield losses in 2010-2012 averaged 12.4, 7.1, 4.4, and 6.1 % for soybean, wheat, rice, and maize, respectively. Spatial variation in yield losses is similar among different stresses; areas with a large loss due to ozone are also at high risk of yield losses due to pest and diseases and heat. Many vegetable crops are also susceptible to ozone, which will adversely impact quality and quantity (Mattos et al., 2014; Bisbis et al., 2018; Scheelbeek et al., 2018).

The estimated yield loss does not account for interactions with other climatic factors. Temperatures enhance not only ozone production but also ozone uptake by plants, exacerbating yield and quality damage. Burney (2014) estimated current yield losses due to the combined effects of ozone and heat in India at 36% for wheat and 20% for rice. Schauberger et al. (2019a) found global yield losses, ranging from 2 to 10% for soybean and 0 to 39% for wheat with a model that accounts for temperature, water, and CO₂ concentration on ozone uptake.

5.4.2 Assessing Vulnerabilities within Production Systems

Since AR5, vulnerability assessment has become a pivotal component of risk analysis associated with climate hazards, climate change and climate variability (UNDRR, 2019). Vulnerability assessment can be sectoral or regional but involves social and ecological indicators. This section presents examples of vulnerability assessment to climatic hazards and social vulnerabilities.

5.4.2.1 Vulnerability to climatic hazards

Drought is a major risk component in cropping systems globally, with substantial economic loss (Kim et al., 2019b), livelihood impacts (Shiferaw et al., 2014; Miyan, 2015), and ultimately health risks such as malnutrition (Phalkey et al., 2015; Cooper et al., 2019). Vulnerability to drought can be estimated with a range of indicators (Hagenlocher et al., 2019). Meza (2020) showed that drought risks could be exacerbated or moderated by regional differences in vulnerability (Figure 5.5). For instance, high-level risks observed in southern Africa, western Asia, and central Asia result from high vulnerability (low coping capacity), whereas risk levels are relatively low despite the high exposure by relatively high adaptive capacity to drought in other regions.

323334

2

4

5

6 7 8

9

10

11

12

13

14 15

16 17

18

19

20

21 22

Rainfed agriculture: drought risks, hazards, exposure & vulneraiblity indicators

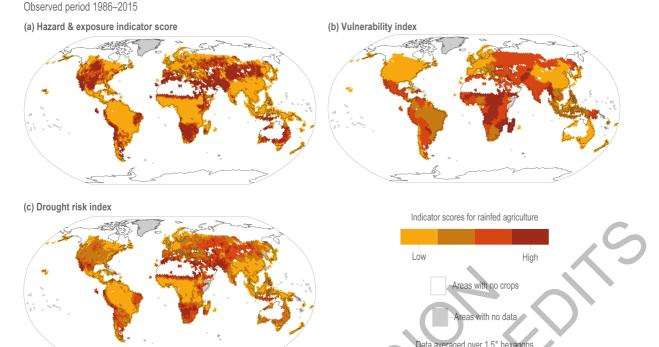


Figure 5.5: Hazard and exposure indicator score (a), vulnerability index (b) and drought risk index (c), for rainfed agricultural systems between 1986 and 2015. Drought hazard indicator is defined as the ratio of actual crop evapotranspiration to potential crop evapotranspiration, calculated for 24 crops. Vulnerability index is the country-scale weighted average of a total of 64 indicators including social and ecological susceptibility indicators, and coping capacity. Risk index is calculated by multiplying hazard/exposure indicator score and vulnerability index (Meza et al., 2020).

Regional-scale assessment also highlights the importance of adaptive capacity. For instance, rice and maize production in Viet Nam Mekong Delta has high exposure to multiple climate hazards such as flooding, sealevel rise, salinity intrusion, and drought (Parker et al., 2019). Risks can be moderated by a relatively high adaptive capacity because of infrastructure, resources, and high education levels (Parker et al., 2019). Another regional study demonstrated that erratic rains and high temperatures in southern and south-eastern Africa increased the vulnerability of agricultural soils, thereby exacerbating impacts of prolonged and frequent droughts (Sonwa et al., 2017a; See also Box 5.4).

Farm-scale assessment exemplifies context-sensitive vulnerability to climate hazards. Studies of coffee growers in Central America demonstrated that key vulnerability indicators varied greatly between regions and between farms, ranging from a lack of labour, postharvest infrastructure, conservation practices and transport that limits access to market, technical and financial assistance (Baca et al., 2014; Bouroncle et al., 2017). These region- and scale-specific vulnerability indicators assist in identifying ways to enhance resilience to climate hazards (*high confidence*).

5.4.2.2 Inequalities in cropping systems- other crops and regional disparities

While those working with major crops have benefited from the release of new cultivars, those growing other crops are typically reliant on a heritage cultivars or landraces. While Indigenous knowledge and local smallholder knowledge and practices play an important role in supporting agrobiodiversity which provides genetic diversity resistant to climate-related stresses, a global and national focus in international research, subsidies and support for a few crop species has contributed to an overall decline in agrobiodiversity (FAO, 2019e; Song et al., 2019) Similarly, there is a lack of agronomic innovation and research to service 'minor' crops (Moriondo et al., 2015; Manners and van Etten, 2018). Even some high value commodities grown outside high-income countries suffer from imbalances in the focus of available credit, research, and innovation (Section 5.4.4.3; Glover, 2014; Fischer, 2016; Farrell et al., 2018). There is a possibility that a lack of adaptive capacity and policy support will drive these growers to move away from these diverse crops,

further reducing the resilience of food systems by increasing risk of crop loss from pests, disease and drought and potential loss of Indigenous or local knowledge (Section 5.13.5, Table Box 5.1.1). In the Andean Altiplano of Bolivia, for example, Indigenous farmers have traditionally managed a diverse set of native crops which are drought and frost-tolerant, using cultural practices of seed selection and exchange, but have faced an increase in pests and diseases and a decline of traditional crops due to climate change related stresses, out-migration and intensification drivers (Meldrum et al., 2018).

5.4.2.3 Gender and other social inequalities

Social inequalities such as gender, ethnicity, and income level, which vary by time and place and may overlap, can compound vulnerability to climate change for producers within cropping systems (*high confidence*) (Table 5.3, Arora-Jonsson, 2011; Djoudi et al., 2013; Carr and Thompson, 2014; Mbow et al., 2019; Rao et al., 2019a; Nyantakyi-Frimpong, 2020a). Rather than binary and static categories (i.e., men vs women), social vulnerabilities are dynamic and intersect; to understand vulnerability the specific sociocultural identities, political and environmental context needs to be studied in relation to climate stress (Thompson-Hall et al., 2016; Rao et al., 2019a; Nyantakyi-Frimpong, 2020a).

Table 5.3: Examples of social inequalities in cropping systems that compound climate change vulnerability.

Social inequality	How social inequality increases vulnerability to climate change in cropping					
Social inequality	systems					
Gender inequality can create and worsen social vulnerability to climate change impacts within cropping systems (high confidence) (Carr and Thompson, 2014; Sugden et al., 2014; Nyantakyi-Frimpong and Bezner-Kerr, 2015; Rao et al., 2019a; Ebhuoma et al., 2020; Nyantakyi-Frimpong, 2020a; see Cross-Chapter Box GENDER in Chapter 18).	 Men and women have different access to and decision-making control over resources such as seeds, systemic differences in land tenure and agricultural employment, and their responsibilities, workloads and response to climate stresses differ due to systemic gender inequities and socio-cultural norms, which intersect with other inequities (e.g., income level, ethnicity) to compound vulnerability (Rao et al., 2019a; Ebhuoma et al., 2020; Nyantakyi-Frimpong, 2020a). In a study in northern Ghana, for example, poor widows with poor health had fewer resources to rely on during droughts than married women, particularly those married to local leaders; in contrast, due to gendered expectations, during floods low-income men suffered greater consequences (Nyantakyi-Frimpong, 2020a). Adaptation strategies such as migration can compound that vulnerability, but importantly the specific gendered vulnerability intersects with other inequalities which are context specific (Sugden et al., 2014; Nyantakyi- 					
	Frimpong, 2020a; Cross-Chapter Box MIGRATE in Chapter 7).					
Globally, smallholder food producers are more vulnerable than large-scale producers to climate change impacts (high confidence).	 In part because of limited policy, infrastructure and institutional support, low credit access, viable markets and limited political voice in policy debates (HLPE, 2013; Karttunen et al., 2017; Mbow et al., 2019; Nyantakyi-Frimpong, 2020a). Smallholder producers' vulnerability may be increased by heavy reliance on one crop for income, particularly if the crop requires significant capital investments (<i>medium confidence</i>) (Toufique and Belton, 2014; Craparo et al., 2015; Ovalle-Rivera et al., 2015). For example, smallholder coffee producers in southern Mexico and Central America are more vulnerable due to a range of factors, including unstable and low coffee prices, limited institutional support for small-scale producers, low negotiation capacity and access to markets, and heavy reliance on one crop for income (Economic Commission for Latin America and the Caribbean and System, 2014; Ovalle-Rivera et al., 2015; Ruiz Meza, 2015; Hannah et al., 2017; Bacon et al., 2021). Pest and disease outbreaks such as coffee leaf rust, extreme climatic events, ongoing conflict, poor governance, and low viability of livelihoods increased migration and high levels of food insecurity for this group (Robalino et al., 2015; Hannah et al., 2017; Donatti et al., 2019) which also varied by institutional and farm level responses, land size and income level (Quiroga et al., 2020; Bacon et al., 2021). 					
Farmworkers are another social group with heightened	 Farmworkers often experience job insecurity, food insecurity, poor working conditions, poverty, and social marginalization. Climate change impacts can compound their vulnerability, for example by worsening working conditions 					

vulnerability to climate	through increased temperatures and humidity (Section 5.12.3.1), or increase
change (medium confidence).	unreliability of work due to rainfall irregularity, flooding or drought, and can
	put them more at risk during climatic extreme events such as wildfires (Turhan
	et al., 2015; Greene, 2018; Mendez et al., 2020; Tigchelaar et al., 2020).

1 2 3

5.4.3 Projected Impacts

5.4.1.1 Advances in the characterisation of the effects of elevated atmospheric CO₂

Elevated CO₂ concentrations stimulate photosynthesis rates and biomass accumulation of C₃ crops, and enhance crop water use efficiency of various crop species including C₄ crops (*high confidence*) (Kimball, 2016; Toreti et al., 2020). Perennial crops and root crops may have a greater capacity for enhanced biomass under elevated CO₂ concentrations, although this does not always result in higher yields (Glenn et al., 2013; Kimball, 2016).

Recent FACE studies found that the effects of elevated CO₂ are greater under water-limited conditions (*medium confidence*) (Manderscheid et al., 2014; Fitzgerald et al., 2016; Kimball, 2016), which was generally reproduced by crop models (Deryng et al., 2016). However, drought sometimes negates the CO₂ effects (Jin et al., 2018).

There are significant interactions between CO₂, temperature, cultivars, nitrogen and phosphorous nutrients (Kimball, 2016; Toreti et al., 2020): Positive effects of rising CO₂ on yield are significantly reduced by higher temperatures for soybean, wheat and rice (*medium confidence*) (Ruiz-Vera et al., 2013; Cai et al., 2016; Gray et al., 2016; Hasegawa et al., 2016; Obermeier et al., 2016; Purcell et al., 2018; Wang et al., 2018). In aboveground vegetables, elevated CO₂ can in some cases reduce the impact of other climate stressors, while in others the negative impacts of other abiotic factors negate the potential benefit of elevated CO₂ (Bourgault et al., 2017; Bourgault et al., 2018; Parvin et al., 2018; Parvin et al., 2019). Significant variation exists among cultivars in yield response to elevated CO₂, which is positively correlated with yield potential in rice and soybean, suggesting the potential to develop cultivars for enhanced productivity under future elevated [CO₂] (Ainsworth and Long, 2021).

Elevated CO₂ reduces some important nutrients elements such as protein, iron, zinc, and some vitamins in the grains, fruit or vegetables to varying degrees depending on crop species and cultivars (*high confidence*) (Mattos et al., 2014; Myers et al., 2014; Dong et al., 2018; Scheelbeek et al., 2018; Zhu et al., 2018a; Jin et al., 2019; Ujiie et al., 2019). This is of particular relevance for fruit and vegetable crops given their importance in human nutrition (*high confidence*) (see Section 5.12.4 for potential impacts on nutrition; Nelson et al., 2018; Springmann et al., 2018). Recent experimental studies (Section 5.3.2), however, show some complex and counteracting interactions between CO₂ and temperature in wheat, soybean, and rice; heat stress negates the adverse effect of elevated CO₂ on some nutrient elements (Macabuhay et al., 2018; Kohler et al., 2019; Wang et al., 2019b). The CO₂ by temperature interaction for grain quality needs better quantitative understandings to predict food nutritional security in the future.

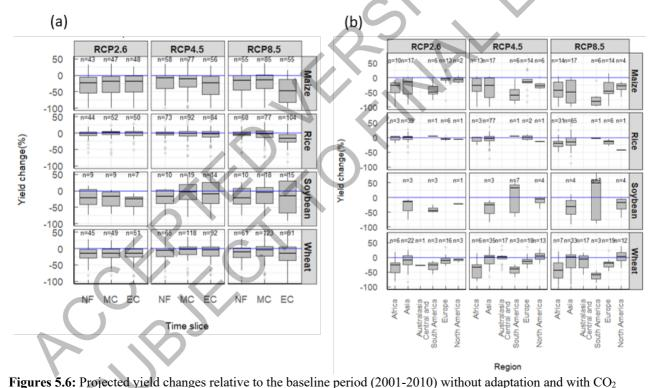
5.4.3.2 Projected impacts on major crop production

AR5 Chapter 7 estimated the crop yield reduction globally of about 1% per decade due to climate change (Porter et al., 2014), similar to that in the previous assessment reports (Porter et al., 2019). Additional research confirms that climate change will disproportionately affect crop yields among regions with more negative than positive effects being expected in most areas, especially in currently warm regions including Africa, Central and South America (high confidence).

A systematic literature search between 2014 and 2020 resulted in about 100 peer-reviewed papers that simulated crop yields of four major crops (maize, rice, soybean, and wheat) using CMIP5 data (Hasegawa et al., 2021b). Most studies focus on the relative change in crop yields due to climate change, but do not consider technological advances. Nevertheless, they provide useful insights into time-, scenario-, and warming-degree-dependent impacts of climate change.

The impact of climate change on crop yield without adaptation projected in the 21st century is generally negative even with the CO₂ fertilisation effects, with the overall median per-decade effect being –2.3% for maize, –3.3% for soybean, –0.7% for rice, and –1.3% for wheat, which are consistent with previous IPCC assessments (Porter et al., 2014). The effects vary greatly within each crop, timeframe, and RCP, but show a few common features across crops (Figure 5.6a). Differences in the projected impacts between RCPs are not pronounced by mid-century. From then onward, the negative effect becomes more pronounced under RCP8.5, notably in maize. Rice yields show less variation across models than other crops presumably because simulations are mostly under irrigated conditions. A part of the uncertainty in the projection is due to regional differences (Figure 5. 6b). Negative impacts on cereals are projected in Africa and Central and South America at the end of the century, which agrees with the previous studies (Aggarwal et al., 2019; Porter et al., 2019).

The differences due to regions, RCPs, and timeframes are related to the current temperature level and degree of warming (Figure 5.7). The projected effects of climate change are positive where current annual mean temperatures (T_{ave}) are below 10 °C, but they become negative with T_{ave} above around 15 °C. At T_{ave}>20°C, even a small degree of warming could result in adverse effects. In maize, negative effects are apparent at almost all temperature zones. A new study using the latest climate scenarios (CMIP6) and global gridded crop model ensemble projected that climate change impacts on major crop yields appear sooner than previously anticipated, mainly because of warmer climate projections and improved crop model sensitivities (Jägermeyr et al., 2021).



fertilization effects (Hasegawa et al., 2021b). The box is the interquartile range (IQR) and the middle line in the box represents the median. The upper- and lower-end of whiskers are median $1.5 \times IQR \pm$ median. Open circles are values outside the $1.5 \times IQR$. (a) at different time periods (Near Future, NF, Baseline-2039; Mid Century, MC, 2040-2069; End of Century, EC, 2070-2100) under three representative concentration pathways (RCPs), and (b) at different regions at EC.

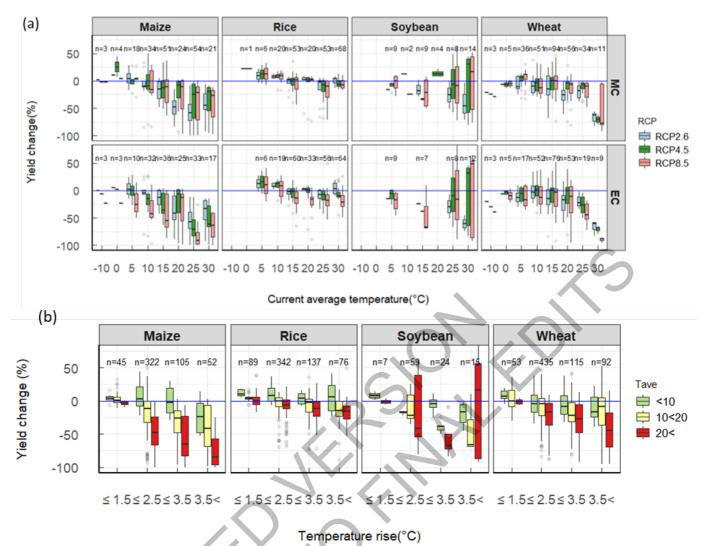


Figure 5.7: Projected yield changes relative to the baseline period (2001-2010) without adaptation and with CO_2 fertilization effects (Hasegawa et al., 2021b). (a) Mid-century (MC, 2040-2069) and end-century (EC, 2070-2100) projections under three RCP scenarios as a function of current annual temperature (T_{ave}), (b) as a function of global temperature rise from the baseline period by three T_{ave} levels. See Figure. 5.6 for legends.

As noted in Section 5.3.1, most simulations do not fully account for responses to pests, diseases, long-term change in soil, and some climate extremes (Rosenzweig et al., 2014), but studies are emerging to include some of these effects. For example, based on the temperature response of insect pest population and metabolic process, global yield losses of rice, maize, and wheat are projected to increase by 10 - 25 % per degree of warming (Deutsch et al., 2018). Rising temperatures reduce soil carbon and nitrogen, which in turn exacerbate the negative effects of + 3 °C warming on yield from 9 to 13 % in wheat and from 14 to 19 % in maize (Basso et al., 2018).

A few studies have examined possible occurrences of tele-connected yield losses (5.4.1.2) using future climate scenarios. Tigchelaar (2018) estimated that for the top four maize—exporting countries, the probability that simultaneous production losses greater than 10% occur in any given year increases from 0 to 7% under 2°C-warming and to 86% under 4 °C-warming. Gaupp (2019) estimated that risks of simultaneous failure in maize would increase from 6% to 40% at 1.5 °C and to 54% at 2 °C-warming, respectively, relative to the historical baseline climate. Large-scale changes in SST are the major factors causing simultaneous variation in climate extremes, which are projected to intensify under global warming (Cai et al., 2014; Perry et al., 2017). Consequently, risks of multi-breadbasket failures will also increase (*medium confidence*). Further examination is needed for the effects of spatial patterns of these extremes on breadbaskets in relation

to SST anomalies under more extreme climate scenarios.

Future surface ozone concentration is highly uncertain (Fiore et al., 2012; Turnock et al., 2018); it is projected to increase under RCPs.5 and to decrease under other RCPs depending largely on different methane emission trajectories because methane is an important precursor of ozone. Methane, therefore, reduces crop yield both from climate warming and ozone increase (Avnery et al., 2013). Shindell (2016) estimated yield losses of four major crops (to be $25 \pm 11\%$ by 2100 under RCPs.5, as a net balance of the positive effect of CO₂ (15± 2%) and negative effects of warming (35 ± 10%) and ozone (4.0 ± 1.3%), and that 62% of the yield loss was attributable to methane. This points to the importance of reducing methane and other precursors of ozone as an effective adaptation strategy (medium evidence, high agreement).

8 9 10

1

2

3

4

5

6

7

5.4.3.3 Projected impacts on other crops

11 12

13

14

15

16

Yield projections for crops other than cereals indicate mostly negative impacts on production due to a range of climate drivers (*high confidence*), with yield reductions similar to that of cereals expected in tropical, subtropical and semi-arid areas (Mbow et al., 2019). Springmann et al. (2016), compared the projected global food availability for different food groups under the SSP2 2050 scenario and found reductions in availability were similar in cereals, fruit and vegetables, and root and tubers (with legumes and oilseed crops showing a smaller reduction).

17 18 19

20

21

22

23

24 25

26

27

28

29 30

31

32

33

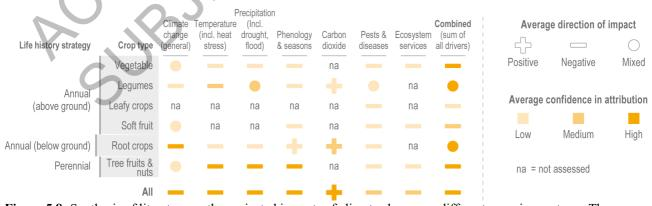
34

Fruit and vegetables have not been subject to extensive or coordinated yield projections (Figure 5.8). Yield projections have been performed for individual crops and locations (Ruane, 2014; Adhikari et al., 2015; Awoye et al., 2017; Ramachandran et al., 2017); but more often crop suitability models have been used (SM5.3). Zhao(2019) introduced a modelling approach that could be used to generate yield projections for a wider range of annual crops. The discussion here also draws on reviews of more restricted experimental studies. Negative impacts of climate change on crop production are expected across many cropping systems (Figure 5.8). Apart from the direct effects of elevated carbon dioxide, most changes are expected to have negative effects on crop production. Changes in temperature and rainfall are most often mentioned as drivers of climate impacts, but expected changes in phenology, pests and diseases are also raising concerns. (Scheelbeek et al., 2018) synthesized projections for vegetables and legumes, based on their response to climate factors under experimental conditions; in most cases the magnitude of the changes is comparable to the RCP 8.5 2100 forecasts. Scheelbeek et al. (2018) projected yield changes of: +22.0% (+11.6% to +32.5%) for a 250 ppm increase in CO₂ concentration; -34.7% (-44.6% to -24.9%) for a 50 % reduction in water availability; -8.9% (-15.6% to -2.2%) for a 25 % increase in ozone concentration; -31.5% for a 4°C increase in temperature (in papers with a baseline temperature of >20°C). Overall, impacts are expected to be largely negative in regions where the temperature is currently above 20°C, while some yield gains are expected in cooler regions (provided that water availability and other conditions are maintained). Scheelbeek et al. (2018), did not consider changes in pest and disease pressure, which are projected to increase with warming (see SM5.3).

35363738

39

Synthesis of literature on the projected impacts of climate change on different cropping systems



40 41 42

43 44

Figure 5.8: Synthesis of literature on the projected impacts of climate change on different cropping systems. The assessment includes projections of impacts on crop productivity over a range of emission scenarios and time periods. The projected impacts are disaggregated by the different climate and climate-related drivers. Impacts are reported as positive, negative or mixed. The assessment draws on >60 articles published since AR5. The confidence is based on the evidence given in individual articles and on the number of articles. See **SM5.2** information for details.

Systematic assessments of climate response for root crops as a group are lacking (Raymundo et al., 2014; Knox et al., 2016; Manners and van Etten, 2018). Climate suitability is projected to increase for tropical root crops (SM5.3) and some studies have found that root crops will be less negatively impacted than cereals, but there is no consensus on this (Brassard and Singh, 2008; Adhikari et al., 2015; Schafleitner, 2016; Manners et al., 2021). For potato, Raymundo et al. (2018) projected global yield reductions of 2-6% by 2055 under different RCPs, but with important differences among regions; tuber dry weight may experience reductions of 50 to 100% in marginal growing areas such as central Asia, while increases of up to 25% are expected in many high-yielding environments. Projections show yield increases of 6% per 100 ppm elevation in CO₂ but declines of 4.6% per °C and 2% per 10% decrease in rainfall (Fleisher et al., 2017). Jennings et al. (2020), projected an overall increase in global potato production, but only if widespread adoption of adaptation measures is achieved. Although increases in CO₂ could produce positive yield responses, the effects of temperature may offset these potential benefits (Dua et al., 2013; Raymundo et al., 2014). Warming offers the potential of longer growing seasons but can also have negative impacts through disrupted phenology and interactions with pests (Figure 5.8, Bebber, 2015; Pulatov et al., 2015).

Global yield modelling is lacking for woody perennial crops. Experimental studies suggest negative impacts on yields due to reduced water supply and increased soil salinity, as well as from warming and ozone (although evidence was limited for these) (Alae-Carew et al., 2020). Increasing CO₂ is expected to increase yields, but only where other factors, such as warming, do not become yield-limiting (Alae-Carew et al., 2020). Many local projections include large uncertainty because of a lack of observational data and reliable parametrization (Moriondo et al., 2015; Mosedale et al., 2016; Kerr et al., 2018; Mayer et al., 2019b). Most perennial crop models have found large negative impacts on yield and suitability, although CO₂ fertilisation and phenology are not always considered (Lobell and Field, 2011; Glenn et al., 2013). Perennial crops are often grown in dryland areas where rainfall or irrigation water can be critical (Mrabet et al., 2020). Valverde (2015) found that yield losses in the Mediterranean region were largely driven by reduced rainfall, with maximum estimated yield losses of 5.4% for grape, 14.9% for olive and 27.2% for almond under a relatively hot and dry scenario (by 2041–2070). Moriondo (2015) highlight the need for perennial crop models to incorporate phenology and extreme climate events. Equally challenging is the need to estimate the impact of biotic changes, particularly climate-driven movement of pests and diseases (Ponti et al., 2014; Bosso et al., 2016; Schulze-Sylvester and Reineke, 2019; Section 5.5.2.4).

For cotton, experimental studies suggest positive impacts from rising CO₂ and temperature (Zhang et al., 2017a; Jans et al., 2021), but projections show mixed impacts on yield, including large negative impacts in warmer regions due to heat, drought and the interaction of temperature with phenology (Yang et al., 2014; Williams et al., 2015; Adhikari et al., 2016; Rahman et al., 2018). Climate change is also expected to increase the demand for irrigation water, which will likely limit production (Jans et al., 2021). There are also concerns that fibre quality may deteriorate (e.g., air permeability of compressed cotton fibers) (Luo et al., 2016).

Higher temperatures and altered moisture levels are expected to present a food safety risk, particularly for above ground harvested vegetables (Figures 5.8; 5.10). Warmer and wetter weather is anticipated to increase fungal and microbial growth on leaves and fruit, while altered flooding regimes increase the risk of crop contamination (Liu et al., 2013; Uyttendaele et al., 2015). This is also true for perennial crops, e.g., warming and climate variability can increase fungal contamination of grapes including those associated with mycotoxins (Battilani, 2016; Paterson, 2018).

[START BOX 5.2 HERE]

Box 5.2: Case Study: Wine

Wine growing regions cover 7.4 million ha with a value of 35 billion USD in 2018 (OIV, 2019). Important regions (Italy, France, Spain, United States, Argentina, Australia, South Africa, Chile, Germany, China, Argentina) are located in areas where mean annual temperature roughly varies between 10 and 20 °C (Schultz and Jones, 2010; Mosedale et al., 2016).

Temperature is the primary determinant for vine development. Recent warming trends have advanced flowering, maturity, and harvest (high confidence) (Koufos et al., 2014; Cook and Wolkovich, 2016; Hall et al., 2016; Ruml et al., 2016; van Leeuwen and Destrac-Irvine, 2017; Koufos et al., 2020; Wang et al., 2020b; Wang and Li, 2020), and wine growing regions have expanded outside the normal temperature bounds of locally grown varieties (limited evidence, high agreement) (Kryza et al., 2015; Irimia et al., 2018). Milder winters have affected harvest in ice-wine growing regions (Pickering et al., 2015). Higher temperatures have mixed effects depending on site, but generally decreases grape quality (Barnuud et al., 2014; Morales et al., 2014; Sweetman et al., 2014; Kizildeniz et al., 2015; Kizildeniz et al., 2018). Warming increases sugar accumulation and decreases acidity (Leolini et al., 2019). Secondary metabolites are negatively affected (Biasi et al., 2019; Teslić et al., 2019). Developmental phases are projected to proceed faster in response to warming (high confidence) (Fraga et al., 2016a; Fraga et al., 2016b; García de Cortázar-Atauri et al., 2017; Costa et al., 2019; Molitor and Junk, 2019; Sánchez, 2019). However extreme high temperatures may have inhibitory effects on development (Cuccia et al., 2014).

In some cases, irrigation is required, and more frequent droughts are a key concern for yield and fruit quality (Morales et al., 2014; Bonada et al., 2015; Kizildeniz et al., 2015; Salazar-Parra, 2015; Kizildeniz et al., 2018; Funes et al., 2020). Water stress reduces shoot growth and berry size, and increases tannin and anthocyanin content (van Leeuwen and Darriet, 2016). However, controlled water stress produces positive impacts on wine quality, increasing skin phenolic compounds (van Leeuwen and Destrac-Irvine, 2017). The level of stress will depend on soil type, texture and organic matter content (Fraga et al., 2016a; Fraga et al., 2016b; Bonfante, 2017; García de Cortázar-Atauri et al., 2017; Leibar et al., 2017; Costa et al., 2019; Molitor and Junk, 2019; Sánchez, 2019). Increases in water demands with potential negative effects from increased soil salinity are among the most common effects of climate change in irrigated regions (*medium evidence*, *high agreement*) (Mirás-Avalos et al., 2018; Phogat et al., 2018).

Rising CO₂ will have mixed effects on vine growth and quality (*medium evidence*, *high agreement*) (Martínez-Lüscher et al., 2016; Edwards et al., 2017; van Leeuwen and Destrac-Irvine, 2017). Rising CO₂ concentrations will negatively affect wine quality by reducing anthocyanin concentration and colour intensity (Leibar et al., 2017).

Suitability responses to warming are region-specific. In regions where low temperature is a limiting factor, warming will enable growers to grow a wider range of varieties and obtain better-quality wines (*high confidence*) (Fuhrer et al., 2014; Mosedale et al., 2015; Mosedale et al., 2016; Meier et al., 2018; Jobin Poirier et al., 2019; Maciejczak and Mikiciuk, 2019). Subtropical and Mediterranean regions will experience major declines in fruit quality for high-quality wines (*high confidence*) (Resco et al., 2016; Lazoglou et al., 2018; Cardell et al., 2019; Fraga et al., 2019a; Fraga et al., 2019b; Teslić et al., 2019). These changes will also affect wine tourism (Nunes and Loureiro, 2016).

Impacts on suitability may reshape the geographical distribution of wine regions. Viability of the wine-growing regions will depend on the knowledge of local climatic variability (Neethling et al., 2019; Rességuier et al., 2020) and the implementation of adaptation strategies such as use of adapted plant material rootstocks, cultivars and clones, viticultural techniques (e.g., changing trunk height, leaf area to fruit weight ratio, timing of pruning), irrigation, enological interventions to control alcohol and acidity, as well as policy incentives and support (Callen et al., 2016; Ollat and Leeuwen, 2016; van Leeuwen and Destrac-Irvine, 2017; Merloni et al., 2018; Alikadic et al., 2019; del Pozo et al., 2019; Fraga et al., 2019b; Santillan et al., 2019; Morales-Castilla et al., 2020; Marín et al., 2021).

[END BOX 5.2 HERE]

[START BOX 5.3 HERE]

Box 5.3: Pollinators

Climate change will reduce the effectiveness of pollinator agents as species are lost from certain areas, or the coordination of pollinator activity and flower receptiveness is disrupted in some regions (*high confidence*)

(Potts et al., 2010; Gonzalez-Varo et al., 2013; Polce et al., 2014; Kerr et al., 2015; Potts et al., 2016; Settele et al., 2016; Giannini et al., 2017; Mbow et al., 2019). A modelling study estimates that complete removal of pollinators could reduce global fruit supply by 23%, vegetables by 16%, and nuts and seeds by 22%, leading to significant increases in nutrient-deficient population and malnutrition-related diseases (Smith and Haddad, 2015), highlighting the importance of this ecosystem service for human health.

Bees are an essential agricultural pollinator, widely recognized for their role in the fertilisation of many domesticated plants. The observed wide-spread decline in native bees and honeybee colony numbers, particularly in the U.S. and Europe, has been associated with a number of environmental stressors in addition to climate change, such as neonicotinoids and varroa mites, and has raised concerns regarding plant-pollinator networks, the stability of pollination services, global food production and the prevalence of malnutrition (Williams and Osborne, 2009; Potts et al., 2010; Chaplin-Kramer et al., 2014).

Any climatic influence on floral phenology or physiology could, potentially, alter bee biology. At present there is evidence that climate change induced asynchrony in pollen and pollinators can occur (Stemkovski et al., 2020). In addition, the nutritional composition of floral pollen may also affect the bee's health at the global level (*low evidence*). For example, the goldenrod (*Solidago* spp.), a ubiquitous pollen source for bees just prior to winter, has experienced a \sim 30% drop in protein since the onset of CO₂ emissions from the industrial revolution (Ziska et al., 2016).

Climate extremes could pose risks to pollinator when species tolerance is exceeded, with subsequent reduction in populations and potential extirpation (Nicholson and Egan, 2020; Soroye et al., 2020). The rate of climate change may induce potential mismatches in the timing of flowering and pollinator activity depending on the species (Bartomeus et al., 2011). For instance, Miller-Struttmann (2015) showed that long-tongued bumblebees may be at a disadvantage as warming temperatures are reducing their floral hosts, making generalist bumblebees more successful.

Overall, there is *medium confidence* that long-term mutualisms may be impacted directly by CO₂ increases in terms of nutrition, or by temperature and other climatic shifts that may alter floral emergence relative to pollinator life cycles. Additional research is needed to further our understanding of the biological basis for these effects, and their consequence for pollination services.

[END BOX 5.3 HERE]

5.4.3.4 Observed and projected impacts on cultural ecosystem service

Cultural ecosystem services (CES) are those non-material benefits, such as aesthetic experiences, recreation, spiritual enrichment, social relations, cultural identity, knowledge and other values (Millennium Ecosystem Assessment, 2005), which support physical and mental health and human well-being (Chan et al., 2012; Triguero-Mas et al., 2015). CES in agricultural and wild landscapes include recreational activities, access to wild or cultivated products, and cultural foods, spiritual rituals, heritage and memory dimensions, and aesthetic experiences (Daugstad et al., 2006; Calvet-Mir et al., 2012; Ruoso et al., 2015). Relative to other ecosystem services, CES in agricultural landscapes has had less research (Merlín-Uribe et al., 2012; Milcu et al., 2013; Bernues et al., 2014; Plieninger et al., 2014; van Berkel and Verburg, 2014; Ruoso et al., 2015; Quintas-Soriano et al., 2016). Agricultural heritage is a key aspect of CES and plays an important role in maintaining agrobiodiversity (Hanaček and Rodríguez-Labajos, 2018).

Climate change is projected to have negative impacts on Cultural ecosystem services (*medium confidence*) (Table 5.4). There is limited evidence that climate change has been the main driver affecting CES of agroecosystems confounded by other drivers such as migration and changing farming patterns (Hanaček and Rodríguez-Labajos, 2018; Dhakal and Kattel, 2019). Recent studies observed declines in CES in Alpine pastures and floodplains in Europe in part due to climate change impacts (Probstl-Haider et al., 2016; Schirpke et al., 2019). Another study estimated that the scenic beauty enjoyed by those who visit the vineyards in central Chile will decline by 18-28% by 2050 due to a combination of reduced precipitation, increased temperatures, and natural fire cycles (Martinez-Harms et al., 2017). More research is needed, however, particularly on cultural heritage, spiritually significant places, and in low-income countries.

Table 5.4: Projected Impacts on CES from Climate Change.

Region	CES	Climate Change	Projected impacts from	References
C + 1 Cl 'l	A 1 1	Scenario 195	climate change	N:
Central Chile,	Aesthetic	RCP 2.6 and 8.5.	Increased temperature,	Martinez-
South America	experience of		reduced precipitation and	Harms et al.
	scenic beauty in		increased fires will damage	(2017)
	vine-growing		scenic beauty of vineyards.	
	region.		Participatory scenario	
			analysis estimated	
			reduction in aesthetic	
			experience from scenic	
			beauty by 18-28% by 2050	
			for RCP 2.6, with greater	
			impacts under RCP 8.5.	
Mountainous	Cultural and	Temperature + 1.5 °C	Some decline in CES, with	Kirchner et
regions of Austria	aesthetic	from 2008 to 2040 and 4	tradeoffs between diversity	al. (2015)
	experiences in	precipitation scenarios	and cultural ecosystem	
	alpine pastures and	(High, similar, seasonal	services and provisioning	
	diverse agricultural	shift and Low).	services depending upon	
	landscapes	ŕ	the scenario.	
Forest and	Recreation, scenic	Regional scenarios, do	Not anticipated to be	Gorn et al.
agricultural	landscape beauty	not specify RCPs.	significantly changed by	(2018)
landscapes in	and spiritual value		climate change under most	, ,
southern Saxony-	of agricultural		scenarios, except for	
Anhalt in Germany	landscapes and		intensification scenario,	
j	forests.		which would lead to a	
			decline in the forest cultural	
			services as they provide	
			important historical and	
		~ </td <td>cultural ties.</td> <td></td>	cultural ties.	
Northeast Austria	Tourism,	Increased temperature	Increased agricultural	Probstl-
floodplains	recreation, cultural	by 2050 and 2100 and	intensification due to shifts	Haider et al.
(grasslands and	heritage.	seasonal shifts in	in climate and decline in	(2016)
wetlands)	and the second	precipitation.	CES is predicted, based on	(====)
		PP	farmer interviews.	
Mount Kenya,	Tourism,	Not specified	Glacier disappearance may	Evaristus
Kenya	recreation, spiritual		lead to reduced mountain	(2014)
· <i>y</i>	and cultural values.		trekking and other tourism	\/
		1	and recreational activities.	
Philippines	Nature-based	Not specified	Risk of typhoon, drought	Hidalgo
Trans	tourism in agri-	F	and strong wind, grass fire,	(2015)
	tourism		heavy rains. Anticipated to	\/
			increase vulnerability in	
	くわっ		terms of human health	
			services and energy use in	
			tourism.	
		<u>l</u>	wantin.	l

[START BOX 5.4 HERE]

Box 5.4: Soil Health

Soil health, defined as an integrative property that reflects the capacity of soil to respond to land management, continues to support provisioning ecosystem services (Kibblewhite et al., 2008). Climate change will have significant impacts on soil health indicators such as soil organic matter (SOM). For example, precipitation extremes can reduce soil biological functions, and increase surface flooding, waterlogging, soil erosion and susceptibility to salinization (Herbert et al., 2015; Chen and Mueller, 2018; Akter et al., 2019; Sánchez-Rodríguez et al., 2019).

4 5

6 7

8

10

11

12

The most significant threat to soil health is the loss of SOM (FAO and ITPS, 2015). SOM holds a great proportion of the nutrients, and regulates important soil physical, chemical, and biological processes, such as cation exchange capacity, pH-buffering, soil structure, water-holding capacity, and microbial activity (FAO and ITPS, 2015). Soils also hold the largest terrestrial organic carbon stock, 3-4 times greater than the atmosphere (Stoorvogel et al., 2017). At the global scale, climate and vegetation are the main drivers of soil carbon (SOC) storage (Wiesmeier et al., 2019). While organic matter input is the primary driver of SOC stocks (Fujisaki et al., 2018), temperature and soil moisture play a key role in SOC storage at the local scale (Carvalhais et al., 2014; Doetterl et al., 2015). Soil type, land-use and management practices also play important roles at the local scale.

Increase in soil temperature will negatively impact SOC, but primarily in higher latitudes (*medium confidence*) (Carey et al., 2016; Qi et al., 2016; Feng et al., 2017; Gregorich et al., 2017; Hicks Pries et al., 2017; Melillo et al., 2017; Hicks Pries et al., 2018). Experiments have shown that warming can accelerate litter mass loss and soil respiration (Lu et al., 2013) and reduces the soil recalcitrant C pool (Chen et al., 2020). SOC losses may speed up soil structural degradation, changes in soil stoichiometry and function (Hakkenberg et al., 2008; Tamene et al., 2019), with downstream effects on aquatic ecosystems. The rate and extent of SOC losses vary greatly depending on the scale of measurement (local to global), soil properties, climate, land-use, and management practices (Sanderman et al., 2017; Wiesmeier et al., 2019).

Adoption of practices that build SOC can improve crop resilience to climate change-related stresses such as agricultural drought. Iizumi and Wagai (2019) found that a relatively small increase in topsoil (0–30 cm) SOC could reduce drought damages to crops over 70% of the global harvested area. The effects of increasing SOC are more positive in drylands due to more efficient use of rainwater, which can increase drought tolerance (Iizumi and Wagai, 2019). Similarly, Sun et al. (2020) found that relative to local conventional tillage, conservation agriculture has a win-win outcome of enhanced C sequestration and increased crop yield in arid regions. However, the impact of no-till may be minimal if not supplemented with residue cover and cover crops. As such this is a highly debated area where some authors argue that no-till has limited effect and the evidence outside drylands is weak. Furthermore, the use of crop residues is constrained by its alternative uses (e.g., fuel, livestock feed, etc.) in much of the developing world. Practices that build up SOC may encourage soil microbial populations, which in turn can increase yield stability under drought conditions (Prudent et al., 2020).

Soil C sequestration is an important strategy to improve crop and livestock production sustainably that could be applied at large scales and at a low cost, if there was adequate institutional support and labour, using agroforestry, conservation agriculture, mixed cropping, and targeted application of fertiliser and compost (*high confidence*) (Paustian et al., 2016; Kongsager, 2018; Nath et al., 2018; Woolf et al., 2018; Corbeels et al., 2019; Kuyah et al., 2019; Corbeels et al., 2020; Muchane et al., 2020; Sun et al., 2020; Nath et al., 2021). For example, a widespread adoption of agroforestry, conservation agriculture, mixed cropping, and balanced application of fertiliser and compost by India's small landholders could increase annual C sequestration by 70–130 Tg CO₂e (Nath et al., 2018; Nath et al., 2021).

[END BOX 5.4 HERE]

5.4.4 Adaptation Options

 Adaptation strategies in crop production range from field and farm-level technical options such as crop management and cultivar/crop options to livelihood diversification and income protection such as index-based insurance. This section assesses crop management options for different crop types. Feasibility of adaptation options in various systems are addressed in Section 5.14.

5.4.4.1 Adaptation options for major crops

Crop management practices are the most commonly studied adaptation measures (Shaffril et al., 2018; Hansen et al., 2019a; Muchuru and Nhamo, 2019), but quantitative assessments are mostly limited to existing agronomic options such as changes in planting schedules, cultivars, and irrigation (Beveridge et al., 2018a; Aggarwal et al., 2019). This section draws on the global dataset used in Sections 5.4.3.2 (Hasegawa

et al., 2021b) to estimate adaptation potential, defined as the difference in simulated yields with and without adaptations. A caveat to the analysis is that the dataset includes management options if the literature treats them as adaptation. They include intensification measures such as fertilizer and water management, not allowing for physical and economic feasibility.

4 5 6

7

8

9

10

11

12

1

2

3

The overall adaptation potential of existing farm management practices to reduce yield losses averaged 8% in mid-century and 11% in end-century (Figure 5.9), which is insufficient to offset the negative impacts from climate change, particularly in currently warmer regions (Section 5.4.3.2). Emission scenarios, crop species, regions, or adaptation options do not show discernible differences. Combinations of two or more options do not necessarily have greater adaptation potential than a single option, though a fair comparison is difficult in the dataset from independent studies. One regional study in West Africa found that currently promising management would no longer be effective under future climate, suggesting the need to evaluate effectiveness under projected climate change.

13 14 15

16

17

18

19

20

21

22

23

24

25

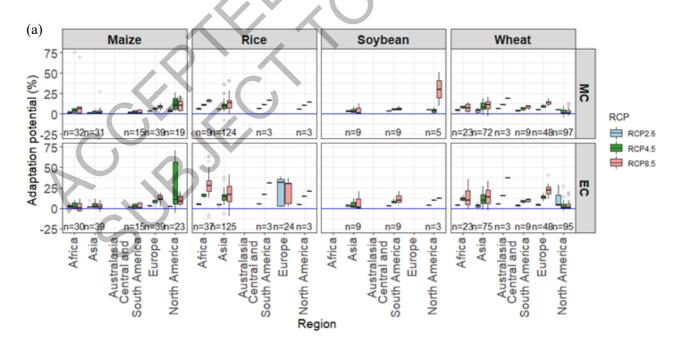
26

27

28

29

A global-scale meta-analysis estimated a 3-7% yield loss per degree increase in temperature (Zhao et al., 2017). Two global-scale studies using multiple global gridded crop models found that growing-season adaptation through cultivar changes offsets global production losses up to 2°C of temperature increase (Minoli et al., 2019; Zabel et al., 2021). While these studies do not account for CO₂ fertilisation effects, another global-scale study with the CO₂ fertilisation effects (Iizumi et al., 2020) showed that residual damage (climate change impacts after adaptation) would start to increase almost exponentially from 2040 toward the end of the century under RCP 8.5. The cost required for adaptation and due to residual damage is projected to rise from US\$63 billion at 1.5°C to US\$80 billion at 2°C and to US\$128 billion at 3°C (lizumi et al., 2020). All these global studies project that risks and damages are greater in tropical and arid regions, where crops are exposed to heat and drought stresses more often than in temperate regions (Sun et al., 2019; Kummu et al., 2021; SM5.4). There are still large uncertainties in the crop model projections (Müller et al., 2021a), but these (Iizumi et al., 2020) multiple lines of evidence suggest that warming beyond +2 °C (projected to be reached by mid-century under high emission scenarios) will substantially increase the cost of adaptation and the residual damage to major crops (high confidence). The residual damage will prevail much sooner in currently warmer regions, where the effect of even a modest temperature increase is greater (Section 5.4.3.2).



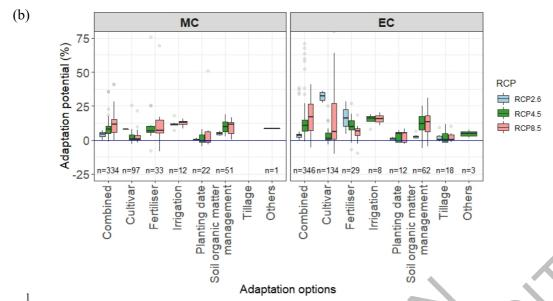


Figure 5.9: Adaptation potential, defined as the difference between yield impacts with and without adaptation in projected impacts (Hasegawa et al., 2021b). (a) projections under three RCP scenarios by regions and (b) by options at mid-century (MC, 2040-2069) and end-century (EC, 2070-2100). n is the number of simulations. See Figure 5.6 for legends.

Most crop modelling studies on adaptation are still limited to a handful of options for each crop type (Beveridge et al., 2018a). A range of other options are possible not just to reduce yield losses but to diversify risks to livelihoods, which are partially assessed in Sections 5.4.4.4 and 5.14.1. Current modelling approaches are not suited for the assessment of multiple dimensions of adaptation options. New studies are emerging that evaluate multiple options for productivity, sustainability, and greenhouse gas emission (Xin and Tao, 2019; Smith et al., 2020b), but local- and household-scale assessment, taking account of future climatic variability, needs to be enhanced (Beveridge et al., 2018a).

5.4.4.2 Adaptation options for other crops

Across this diverse group of cropping systems distinct adaptation options and adaptation limits have emerged (Figure 5. 10; Acevedo et al., 2020; Berrang-Ford et al., 2021b). Some crop types have already seen widescale implementation of climate adaptation (e.g., grapevines), while others show little evidence of preparation for climate change (e.g., leafy salad crops). Many adaptation responses are shared with the major crops, but prominent options such as plant breeding are under-utilized and there is a lack of evidence for assessing adaptation for many crops (Bisbis et al., 2018; Gunathilaka et al., 2018; Manners and van Etten, 2018). Figure 5.11 assesses several adaptation options based on the perceived importance of each in the literature. Fruit and vegetable crops tend to be more reliant on ecosystem services in the form of pollination, biocontrol, and other resources (water, nutrients, microbes, etc.), and ecosystem-based adaptation options are prominent. The range of crops means that there is great potential for crop switching, but cultural and economic barriers will make such options difficult to implement, with barriers to entry for production and marketing (Waha et al., 2013; Magrini et al., 2016; Kongsager, 2017; Rhiney et al., 2018). Perennial crops are exposed to a wide range of climate factors throughout the year and have significant barriers to implementing some of the common adaptation options, such as relocation or replacing tree species/cultivar, agronomic interventions on-farm are well used in high value tree crops and provide some climate resilience, but longer-term options will be needed (Glenn et al., 2013; Mosedale et al., 2016; Gunathilaka et al., 2018; Sugiura, 2019).

Many fruit and vegetable crops are water demanding, and adaptation responses relating to water management and access to irrigation water are crucial. Rainwater storage and deficit irrigation techniques are frequently mentioned as adaptation options and can minimise the burden on off-farm water supplies (Bisbis et al., 2018; Acevedo et al., 2020).

39 40

2

3

4

567

8

9

10

11

12

13

14 15

16 17

18

19

20

21

22

23

24

25

26

27

28

29

30

31

32 33

Synthesis of literature on the implementation of on-farm adaptation options across different cropping systems

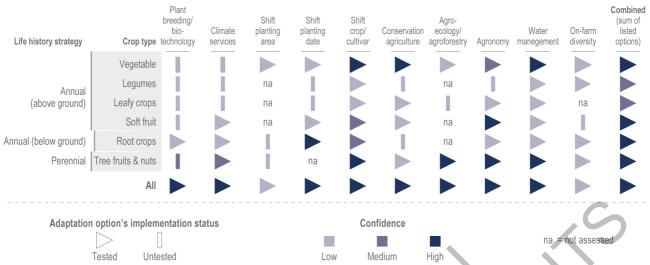


Figure 5.10: Synthesis of literature on the implementation of on-farm adaptation options across different cropping systems. Adaptation options that have been implemented by growers are considered 'tested', while those that have not are considered 'untested'. Untested options are those that appear in studies as suggestions by stakeholder or experts, but were not implemented within the study. The assessment draws on >200 articles published since AR5. The confidence is based on the evidence given in individual articles and on the number of articles. See SM5.2 for details.

5.4.4.3 Cultivar improvements

As stated in AR5, cultivar improvements are one effective countermeasure against climate change (Porter et al., 2014; Challinor et al., 2016; Atlin et al., 2017). Plant breeding biotechnology for climate change adaptation draws upon modern biotechnology and conventional breeding, with the latter often assisted by genomics and molecular markers. Plant breeding biotechnology will contribute to adaptation for large scale producers (*high confidence*). However, in addition to inconsistencies in meeting farmer expectations, a variety of socio-economic and political variables strongly influence, and limit, uptake of climate-resilient crops (Acevedo et al., 2020; Rhoné et al., 2020).

Genome sequencing significantly increases the rate and accuracy for identifying genes of agronomic traits that are relevant to climate change, including adaptation to stress from pests and disease, temperature, and water extremes (*high confidence*) (Brozynska et al., 2016; Scheben et al., 2016; Voss-Fels and Snowdon, 2016). Access to this information where it is needed and in practical timeframes, as well as the expertise to use it will limit the sharing of benefits by the most vulnerable groups and countries (*high agreement, limited evidence*) (Heinemann et al., 2018).

Genetic improvements for climate change adaptation using modern biotechnology have not reliably translated into the field (Hu and Xiong, 2014; Nuccio et al., 2018; Napier et al., 2019), but good progress has been made by conventional breeding. Desirable traits that adapt plants to environmental stress are inherited as a complex of genes each of which makes a small contribution to the trait (Negin and Moshelion, 2017). Adaptation by conventional breeding requires making rapid incremental changes in the best germplasm to keep pace with the environment (Millet et al., 2016; Atlin et al., 2017; Cobb et al., 2019). Further improvements would be difficult without in situ and ex situ conservation of plant genetic resources to maintain critical germplasm for breeding (Dempewolf et al., 2014; Castañeda-Álvarez et al., 2016).

Despite the advances in sequencing, phenotyping remains a significant bottleneck (Ghanem et al., 2015; Negin and Moshelion, 2017; Araus and Kefauver, 2018), the emergence of high-throughput phenotyping platforms may reduce this bottle neck in future. Emerging modern biotechnology such as gene/genome editing may in the future increase the ability to better translate genetic improvements into the field *(medium agreement, limited evidence)* (Puchta, 2017; Yamamoto et al., 2018; Friedrichs et al., 2019; Kawall, 2019; Zhang et al., 2019).

Other breeding approaches assisted by genomics have been making steady gains in introducing traits that adapt crops to climate change (*high confidence*). DNA sequence information is used to identify markers of desirable traits that can be enriched in breeding programs, as well as to quantify the genetic variability in species (Gepts, 2014; Brozynska et al., 2016; Voss-Fels and Snowdon, 2016). However, breeding for smallholder farmers and the stresses caused by climate change is unlikely to be addressed by the private sector and will require more public investment and adjusting to the local social-ecological system (Glover, 2014; Heinemann et al., 2014; Acevedo et al., 2020). Modern biotechnology has not demonstrated the scale neutrality needed to serve smallholder dominated agroecosystems, due to a combination of the kinds of traits and restrictions that come from the predominant intellectual property rights instruments used in their commercialization, as well as the focus on a small number of major crop species (*medium confidence*) (Fischer, 2016; Montenegro de Wit et al., 2020).

Globally, there is a notable lack of programs aimed specifically at breeding for climate resilience in fruits and vegetables, although there have been calls to begin this process (Kole et al., 2015). Breeding for climate resilience in vegetables has great potential given the range of crop species available. Tolerance to abiotic stress is reasonably advanced in pulses (Araújo et al., 2015; Varshney et al., 2018), but examples of translation to commercial cultivars are still limited (Varshney et al., 2018; Varshney et al., 2019). The infrastructure for germplasm collection, maintenance, testing, and breeding lags behind that of major crops (partly because of the large number of species involved) (Keatinge et al., 2016; Atlin et al., 2017).

Participatory plant breeding (PPB) facilitates interaction between Indigenous and local knowledge systems and scientific research and can be an effective adaptation strategy in generating varieties well adapted to the socio-ecological context and climate hazards (*high confidence*) (Table 5.5, Westengen and Brysting, 2014; Humphries et al., 2015; Anderson et al., 2016; Migliorini et al., 2016; Leitão et al., 2019; Ceccarelli and Grando, 2020; Singh et al., 2020).

Table 5.5: Participatory plant breeding as cultivar improvement adaptation method.

Region	Crop(s) used for breeding	Results
West Africa	Sorghum and pearl millet	 Released sorghum and millet varieties which were selected for climate variability (e.g., drought), low soil fertility, pest and disease resistance, gendered preferences for processing, and nutrition (Camacho-Henriquez et al., 2015; Weltzien et al., 2019). – Farmers who adopted these varieties increased yield, income and food security, alongside increased technical knowledge of plant breeding, and increased breeders' understanding of local farmers' varietal requirements (Trouche et al., 2016). Joint learning with scientists led to increased genetic gain both in terms of operational scale and focused breeding for diverse farmer priorities (Weltzien et al., 2019).
South America (Andes)	Potato	 PPB with Indigenous Quechua and Aymara farmers resulted in potato varieties with traits from wild relatives, with yield stability, higher yields under low input use and disease resistance under climate change impacts such as increased hail or frost events and upward expansion of pests and diseases (Camacho-Henriquez et al., 2015; Scurrah et al., 2019).
Asia (southwest China)	Maize	 PPB done primarily with women farmers, led to 1500 landraces safeguarded, 12 farmer-preferred varieties released and 30 landraces released, bred for improved yield (15-20% increases), drought resistance, taste, market potential and other priority traits (Song et al., 2019). Studies suggest PPB improved farmer knowledge, income, and access to resilient seeds, and strengthened institutions

such as women-led farmer cooperatives and a Farmer Network of China (Song et al., 2019).
--

5.4.4.4 Integrated approach to enhance agroecosystem resilience

4 5

Diversifying agricultural systems is an adaptation strategy that can strengthen resilience to climate change, with socio-economic and environmental co-benefits, but tradeoffs and benefits vary by socio-ecological context (*high confidence*) (Table 5.6, M'Kaibi et al., 2015; Bellon et al., 2016; Jones, 2017b; Schulte et al., 2017; Jarecki et al., 2018; Jones et al., 2018; Luna-Gonzalez and Sorensen, 2018; Sibhatu and Qaim, 2018; Renard and Tilman, 2019; Rosa-Schleich et al., 2019; Bozzola and Smale, 2020; Mulwa and Visser, 2020). Crop diversification alongside livestock, fish and other species can be applied at various scales in a range of systems, from rainfed or irrigated to urban and home gardens in multiple spatial and temporal arrangements such as mixed planting, intercrops, crop rotation, diversified management of field margins, agroforestry (Section 5.10.1.3) and integrated crop livestock systems (Section 5.10.1.1, Isbell et al., 2017; Kremen and Merenlender, 2018; Dainese et al., 2019; Rosa-Schleich et al., 2019; Hussain et al., 2020; Renwick et al., 2020; Tamburini et al., 2020; Snapp et al., 2021; see Section 5.14 and Cross-Chapter Box NATURAL in Chapter 2).

Diversification improves regulating and supporting ecosystem services such as pest control, soil fertility and health, pollination, nutrient cycling, water regulation and buffering of temperature extremes (*high confidence*) (Barral et al., 2015; Prieto et al., 2015; Tiemann et al., 2015; Schulte et al., 2017; Beillouin et al., 2019a; Dainese et al., 2019; Kuyah et al., 2019; Tamburini et al., 2020), which can in turn mediate yield stability and reduced risk of crop loss according to socio-ecological contexts and time since adoption (*high confidence*) (Prieto et al., 2015; Roesch-McNally et al., 2018; Sida et al., 2018; Williams et al., 2018; Birthal and Hazrana, 2019; Degani et al., 2019; Amadu et al., 2020; Bowles et al., 2020; Li et al., 2020; Sanford et al., 2021).

Agroecosystem diversification often has variable impacts depending on crop combination, agro-ecological zone and soil types and rigorous assessments of adaptive gains with traditional and locally diversified systems and potential trade-offs still need to be conducted across socioecological contexts. The quantitative upstanding will assist in enhancing multiple benefits of diversification tailored for each condition (Table 5.6). Progress is also needed via breeding and/or agronomy to adapt underutilized as well as major food crops to diversified agroecosystems and optimize management of nutrients, pest and disease pressure and other socio-ecological constraints (Araújo et al., 2015; Foyer et al., 2016; Adams et al., 2018; Pang et al., 2018).

Managing for diversity and flexibility at multiple scales is central to developing adaptive capacity. Policies to support diversification include shifting subsidies towards diversified systems, public procurement for diverse foods for schools and other public institutions, investment in shorter value chains, lower insurance premiums and payments for ecosystem services that include diversification (Sorensen et al., 2015; Guerra et al., 2017; Nehring et al., 2017; Valencia et al., 2019). Integrated landscape approaches involving multiple stakeholders (Reed et al., 2016) including urban governments can support diversification at a regional scale through public and private sector investment in extension services, regional supply chains, agritourism and other incentives for diversified landscapes (Milder et al., 2014; Münke et al., 2015; Sorensen et al., 2015; Pérez-Marin et al., 2017; Caron et al., 2018; 5.14.1.5).

Table 5.6: Agroecosystem diversification practices, climate change adaptation mechanisms, tradeoffs, co-benefits and constraints to implementation.

Agroecosystem diversification practice and	Benefits, tradeoffs and constraints to implementation with	
Mechanism for climate change adaptation	examples.	
 Crop diversification Diversifying revenue streams and food supply (portfolio effect). Can impact multiple plant and soil biological and physicochemical properties 	• Crop diversification reduces cereal crop sensitivity to precipitation variability , yield losses and crop insurance payouts under drought (<i>high confidence</i>) (McDaniel et al., 2014; Williams et al., 2016; Iizumi and Wagai, 2019; Renwick et al., 2020; Huang et al., 2021; Kane et al., 2021)	

associated with building soil organic matter, improving soil structure and water conservation

- For example, a study in Canada comparing diversified rotations to monoculture corn found significant positive yield impacts, yield stability and increased soil organic carbon under both RCP4.5 and RCP8.5 by 2100 (Jarecki et al., 2018).
- Diverse agroecosystems with a range of native, neglected and introduced species, often maintained through Indigenous knowledge and farmer seed systems, offer adaptation opportunities in some regions (*medium evidence, high agreement*) (Bezner Kerr, 2014; Westengen and Brysting, 2014; Camacho-Henriquez et al., 2015; Ghosh-Jerath et al., 2015; Adhikari et al., 2017; Li and Siddique, 2018; Scurrah et al., 2019).
- Diversified landscapes can also enhance cultural ecosystem services, by supporting cultural heritage crops, recreational and aesthetic experiences (*medium confidence*) (Novikova et al., 2017; Martínez-Paz et al., 2019; Alcon et al., 2020).
- Diversified cropping systems often require new knowledge, equipment access to inputs and viable markets for new products (van Zonneveld et al., 2020). Barriers to diversification, or those which support agroecosystem simplification include environmental constraints such as elevation or soil type, along with institutional constraints such as low research investment, limited policy support, subsidies that encourage monocrops, poor market access, market instability and limited access to seeds (Kaushal and Muchomba, 2015; DeLonge et al., 2016; Burchfield and de la Poterie, 2018).

Legume diversification can be effective for both mitigation and adaptation, by reducing use of nitrogen derived from fossil fuels, and meat consumption, and providing ecosystem services through nutrient cycling, increasing soil biological activity and erosion control (Snapp et al., 2019).

• Can increase food security and nutrition by increasing cereal productivity and stability in intercropped systems, diversify diets, and increase income in crop sales (high agreement, medium evidence) (Snapp et al., 2019; Steward et al., 2019; Renwick et al., 2020), but legume production may be constrained by pest, disease, limited access to genetic material, market access and food preferences (Anders et al., 2020).

Organic amendments, no/low tillage or crop residue retention may increase diversity in soil biological organisms, which might be important in building resilience to multiple stresses such as drought and pest pressure (Furze et al., 2017; Blundell et al., 2020; de Vries et al., 2020; Stefan et al., 2021; Yang et al., 2021).

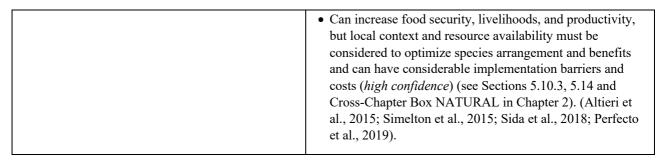
- Higher organic matter does not consistently improve soil hydraulic properties (Minasny and McBratney, 2018; Basche and DeLonge, 2019),
- Can decrease **yield variability under dry conditions** and increase rainfed annual crop yield productivity (*high agreement*) (Pittelkow et al., 2014; Williams et al., 2016; Williams et al., 2018; Degani et al., 2019; Steward et al., 2019; Bowles et al., 2020; Marini et al., 2020; Sanford et al., 2021).

Livestock integration. Inclusion of legumes and other forage into crop rotation allows mixed crop and livestock operations to **mitigate farm-level risk and ecosystem buffering**

• Benefits to productivity and stability of annual crop yields in some contexts (see Section 5.10.3, *strong agreement, medium evidence*) (Stark et al., 2018; Peterson et al., 2020; de Albuquerque Nunes et al., 2021).

Traditional and locally adapted **mixed cropping and agroforestry practices** which include leguminous trees can improve soil fertility and microclimate (Sida et al., 2018; Amadu et al., 2020).

Benefits: Resilience to extreme events such as hurricanes can be promoted by supporting ecosystem functions to mitigate impacts and accelerate recovery (*high agreement, medium evidence*) (Altieri et al., 2015; Simelton et al., 2015; Sida et al., 2018; Perfecto et al., 2019).



1 2 3

5.5 Livestock-based Systems

Livestock systems may be classified as industrial (monogastric, ruminant), grassland-based in which crop-based agriculture is absent or minimal (pastoralism, agro-pastoralism), mixed rainfed combining mostly rainfed cropping with livestock, and mixed irrigated systems with a significant proportion of irrigated cropping interspersed with livestock. Livestock systems are located widely across all regions of the world, and animal-sourced food provides humans with 39% of their protein and 18% of their calorie intake (FAO, 2019f). Some 400 million people depend on livestock for a substantial part of their livelihood (Robinson et al., 2011).

5.5.1 Observed Impacts

Climate change affects livestock productivity and production in many ways (Porter et al., 2014; Rojas-Downing et al., 2017). Evidence is accumulating that rising temperatures are increasing heat stress in domestic species and affecting productivity (*high confidence*) (Das et al., 2016b; Godde et al., 2021).

5.5.1.1 Pastoral systems

Many grassland-based livestock systems are vulnerable to climate change and increases in climate variability (high confidence) (Dasgupta et al., 2014; Sloat et al., 2018; Stanimirova et al., 2019). Decadal vegetation changes from warming and drying trends have been detected in North American grasslands, with implications for species composition, rangeland quality and economic viability of grazing livestock (Rondeau et al., 2018; Reeves et al., 2020). Feed quality in South Asian grasslands has been negatively affected, reducing food security (Rasul et al., 2019). Increased grassland degradation has been observed in parts of Inner Mongolia (Nandintsetseg et al., 2021). Changing seasonality, increasing frequency of drought and rising temperatures are affecting pastoral systems globally (high confidence). These and other drivers are reducing herd mobility, decreasing productivity, increasing incidence of vector borne diseases and parasites, and reducing access to water and feed (high agreement, medium evidence) (López-i-Gelats et al., 2016; Vidal-González and Nahhass, 2018; de Leeuw et al., 2020).

5.5.1.2 Livestock distribution and climate variability

There is *limited evidence* of observed distributional changes in livestock species because of climate changes. Asian buffalo and yak breeds in China over the past 50 years have shifted distribution due partly to increases in heat stress (Wu, 2015; Wu, 2016). Nepalese cattle numbers have declined, attributed to increases in the number of hot days (Koirala and Shrestha, 2017).

Climate variability has been identified as the primary cause of vegetation cover changes in Tibet since 2000 (Lehnert et al., 2016). Increasing inter-annual variability is a driver of farm extensification in Mediterranean dairy systems (Dono et al., 2016). In Australian rangelands (Godde et al., 2019) and dairy systems (Harrison et al., 2016; Harrison et al., 2017), increasing rainfall variability contributes more to stocking rate and profitability variability than changes in mean rainfall.

5.5.1.3 Diseases and disease vectors

Climate change is affecting the transmission of vector-borne diseases (Hutter et al., 2018; Semenza and Suk, 2018) and parasites (Rinaldi et al., 2015) in high latitudes (high confidence). Different processes link climate change and infectious diseases in domesticated livestock: some show a positive association between temperature and range expansion of arthropod vectors that spread the bluetongue virus. Others show a contraction, such as tsetse flies that transmit trypanosome parasites of several livestock species. Positive associations have been found between temperature and the spread of pathogens such as anthrax, and droughts and El Niño-Southern Oscillation (ENSO) weather patterns and Rift Valley fever outbreaks in East Africa (Bett et al., 2017). Observed range expansion of economically important tick disease vectors in North America (Sonenshine, 2018) and Africa (Nyangiwe et al., 2018) are presenting new public health threats to humans and livestock.

5.5.2 Assessing Vulnerabilities

5.5.2.1 Rising temperature and heat stress

Most domestic livestock have comfort zones in the range 10-30°C, depending on species and breed (Nardone et al., 2006). At higher temperatures, animals eat 3–5% less per additional degree of temperature, reducing their productivity and fertility. Heat stress suppresses the immune and endocrine system, enhancing susceptibility of the animal to disease (Das et al., 2016b). Recent stagnation in dairy production in West Africa and China may be associated with increased periods of high daily temperatures (*low confidence*) (Rahimi et al., 2020; Ranjitkar et al., 2020). Increases in the productive capacity of domestic animals can compromise thermal acclimation and plasticity creating further loss. Escalating demand for livestock products in LMICs may necessitate considerable adaptation in the face of new thermal environments (*medium confidence*) (Collier and Gebremedhin, 2015; Theusme et al., 2021). Heat effects on productivity have been summarised for pigs (da Fonseca de Oliveira et al., 2019), sheep and goats (Sejian et al., 2018), and cattle (Herbut et al., 2019). The direct effects of higher temperatures on the smaller ruminants (sheep and goats) are relatively muted, compared with large ruminants; goats are better able to cope with multiple stressors than sheep (Sejian et al., 2018). Under SSP5-8.5 to mid-century, land suitability for livestock production will decrease because of increased heat stress prevalence in mid and lower latitudes (*high confidence*) (Thornton et al., 2021).

5.5.2.2 Livestock water needs

Livestock production may account for 30 percent of all water (blue, green and grey) used in agriculture (Mekonnen and Hoekstra, 2010) and can negatively affect water quality. Cropland feed production accounts for 38% of crop water consumption (Weindl et al., 2017). High-input livestock systems may consume more water than grazing or mixed systems, though water used per kg beef produced, for example, depends on country, context, and system (Noya et al., 2019). In systems where feed production is rainfed, livestock and crop water productivity may be comparable (Haileslassie et al., 2009). Direct water consumption by livestock is <1-2% of global water consumption (Hejazi et al., 2014). Rising temperatures increase animal water needs, potentially affecting access of herders and livestock to drinking water sources (Flörke et al., 2018).

5.5.2.3 Rising temperatures and livestock disease

Climate change will have effects on future distribution, incidence, and severity of climate-sensitive infectious diseases of livestock (*high confidence*) (Bett et al., 2017). In an assessment of climate sensitivity of European human and domestic animal infectious pathogens, 63% were sensitive to rainfall and temperature, and zoonotic pathogens were more climate-sensitive than human- or animal-only pathogens (McIntyre et al., 2017). Over the last 75 years, >220 emerging zoonotic diseases, some associated with domesticated livestock, have been identified, several of which may be affected by climate change, particularly vector-borne diseases (Vaillancourt and Ogden, 2016; see Cross-Chapter Box ILLNESS in Chapter 2). Walsh et al. (2018) identified both temperature and rainfall as influential factors in predicting increasing anthrax outbreaks in northern latitudes. Growing infectious disease burdens in domesticated animals may have wide-ranging impacts on the vulnerability of rural livestock producers in the future, particularly related to human health and projected increases in zoonoses (*high confidence*) (Bett et al., 2017; Heffernan, 2018; Rushton et al., 2018; Meade et al., 2019).

5.5.2.4 Livestock and socio-economic vulnerability to climate change

There is *limited evidence* about the role of livestock in addressing socio-economic vulnerability. Although agriculture in parts of North America has become more sensitive to climate over the last 50 years, livestock have helped to moderate this effect, being less sensitive to increasing temperatures than some specialised crop systems (Ortiz-Bobea et al., 2018). Increasing frequency and severity of droughts will affect the future economic viability of grassland-based livestock production in the North American Great Plains (Briske et al., 2021). Purchasing more forage and selling more livestock have reduced household vulnerability in semi-arid parts of China over the last 35 years (Bai et al., 2019). A greater focus on sheep production away from cropping has increased the resilience of farming systems in Western Australia in low-rainfall years, although with mixed environmental effects (Ghahramani and Bowran, 2018). More insights are needed as to where and how livestock can affect the vulnerability of farmers and pastoralists.

5.5.2.5 Effects of climate on the health and vulnerability of livestock keepers

Vulnerability to the health impacts of climate change will be shaped by existing burdens of ill-health and is expected to be highest in poor and socio-economically marginalized populations (*high agreement, limited evidence*) (Labbé et al., 2016). As well as projected changes in infectious disease burdens, labour capacity in a warming climate is anticipated to decrease further, beyond the >5% drop estimated since 2000 (Watts et al., 2018). Loss of labour capacity may greatly increase the vulnerability of subsistence livestock keepers (*high agreement, limited evidence*).

5.5.2.6 *Gender and other social inequalities*

Vulnerability to climate change depends on demography and social roles (Mbow et al., 2019). Gender inequalities can act as a risk multiplier, with women being more vulnerable than men to climate change-induced food insecurity and related risks (high confidence) (Cross-Chapter Box GENDER in Chapter 18). Women and men often have differential and unequal control over different productive assets and the benefits they provide, such as income from livestock (Ngigi et al., 2017; Musinguzi et al., 2018). Indigenous livestock keepers can be more vulnerable to climate change, partly due to on-going processes of land fragmentation (Hobbs et al., 2008), historical land dispossession, discrimination, and colonialization, creating greater levels of poverty and marginalization (Stephen, 2018). Adaptation actions may also be affected by gender and other social inequalities (Balehey et al., 2018; Dressler et al., 2019). Men and women heads of household may access institutional support for adaptation in different ways (Assan et al., 2018). Further research is warranted to evaluate alternative gendered and equity-based approaches that can address differences in adaptive capacity within communities.

5.5.3 Projected Impacts

There is *limited evidence* on future impact of climate change on livestock production, particularly in LMICs (Rivera-Ferre et al., 2016).

5.5.3.1 Impacts on rangelands, feeds, and forages

Uncertainties persist regarding estimates of net primary productivity (NPP) in grazing lands (Fetzel et al., 2017; Chen et al., 2018b), so estimation of climate change impacts on grasslands is challenging. Mean global annual NPP is projected to decline 10 gC m⁻² yr⁻¹ in 2050 under RCP8.5, although herbaceous NPP is projected to increase slightly (Boone et al., 2018; see Figure 5.11). Similar estimates were made by (Havlik et al., 2014): large increases in projected NPP in higher northern latitudes (21% increase in the US and Canada) and large declines in western Africa (-46% in western Africa) and Australia (-17%). The cumulative effects of impacts on forage productivity globally are projected to result in 7-10% declines in livestock numbers by 2050 for warming of ~2°C, representing a loss of livestock assets ranging from USD 10 to 13 billion (Boone et al., 2018). Changes to African grassland productivity will have substantial, negative impacts on the livelihoods of >180 million people.

Increases in above-ground NPP, and woody cover at the expense of grassland, are projected in some of the 1 tropical and subtropical drylands (Doherty et al., 2010; Ravi et al., 2010; Saki et al., 2018), in Mediterranean 2 wood-pastures (Rolo and Moreno, 2019), and in the northern Great Plains of North America (Klemm et al., 3 2020). Godde et al. (2021) projected that woody encroachment would occur on 51% of global rangeland area 4 by 2050 under RCP8.5. The future makeup of grasslands under climate change is uncertain, given the 5 variation in responses of the component species; though this variation may provide a climate buffer (Jones, 6 2019) (low confidence). C4 grass species are regarded as less responsive to elevated carbon dioxide than C3 7 species, though this is not always the case (Reich et al., 2018). 8

9 10

11

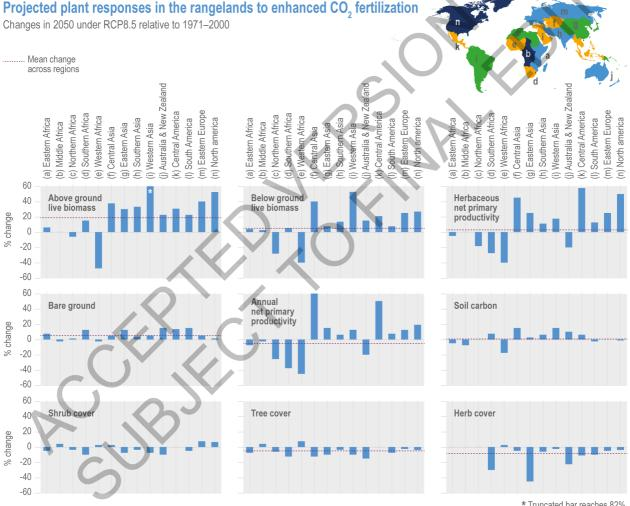
12

13

14

There are other interactions between climate change and grazing effects on grasslands. Li (2018a) reported strong negative responses of NPP and species richness to 4°C warming, a 50% precipitation decrease, and high grazing intensity. Changes in grassland composition will inevitably change their suitability for different grazing animal species, with switches from herbaceous grazers such as cattle to goats and camels to take advantage of increases in shrubland (Kagunyu and Wanjohi, 2014). Rangeland feed quality may also be reduced via invasive species of lower quality than native species (Blumenthal et al., 2016).

15 16 17



* Truncated bar reaches 82%

Figure 5.11: Regional percent changes in land cover and soil carbon from ensemble simulation results in 2050 under emissions scenario RCP8.5 compared with 1971-2000. Plant responses were enhanced by CO2 fertilization. The larger chart (lower left) shows mean changes for all rangelands, and all charts are scaled to -60 to +60 percent change. Shown are annual net primary productivity (ANPP), herbaceous net primary productivity (HNPP), bare ground, herbaceous (herb), shrub, and tree cover, soil organic carbon (soil carbon), aboveground live biomass (A. L. biomass), and belowground live biomass (B. L. biomass). Regions as defined by the United Nations Statistics Division. The bar for aboveground live biomass in Western Asia (*) is truncated and was 82%. (Boone et al., 2018).

27

18

19

20

2.1

Warming and water deficits impair the quality and digestibility of a C4 tropical forage grass, *Panicum maximum*, because of increases in leaf lignin (Habermann et al., 2019). A metanalysis Dellar (2018) of climate change impacts on European pasture yield and quality found an increase in above-ground dry weight under increased CO₂ concentrations for forbs, legumes, graminoids and shrubs with reductions in N concentrations in all plant functional groups. Temperature increases will increase yields in Alpine and northern areas (+82.6%) but reduce N concentrations for shrubs (-13.6%) and forbs (-18.5%).

Increased temperatures and CO₂ concentrations may increase herbaceous growth and favour legumes over grasses in mixed pastures (He et al., 2019). These effects may be modified by changes in rainfall patterns, plant competition, perennial growth habits, and plant–animal interactions. The cumulative effect of these factors is uncertain. Large, persistent declines in forage quality are projected, irrespective of warming, under elevated CO₂ conditions (600 ppm and +1.5°C day/3°C night temperature increases) in North American grasslands (Augustine et al., 2018). Rising CO₂ concentrations may result in losses of iron, zinc, and protein in plants by up to 8 percent by 2050 (Smith and Myers, 2018). Little information is available on possible impacts on carbon-based micronutrients, such as vitamins. About 57% of grasses globally are C3 plants and thus susceptible to CO₂ effects on their nutritional quality (Osborne et al., 2014). These impacts will result in greater nutritional stress in grazing animals as well as reduced meat and milk production (quality and quantity) (high confidence, medium evidence).

5.5.3.2 Impacts of increased temperature on livestock

Recent research confirms the seriousness of the heat stress issue (medium evidence, high agreement). Considerable increases are projected during this century in the number of "extreme stress" days per year for cattle, chicken, goat, pig and sheep populations with SSP5-8.5 but many fewer with SSP1-2.6 (Thornton et al., 2021: Figure 5.12; see Cross-Chapter Box MOVING PLATE in this Chapter). Resulting impacts on livestock production and productivity may be large, particularly for cattle throughout the tropics and subtropics and for goats in parts of Latin America and much of Africa and Asia. Pigs are projected to be particularly affected in the mid-latitudes of Europe, East Asia, and North America. (Lallo et al., 2018) estimated that global warming of 1.5°C and 2°C may exceed limits for normal thermo-regulation of livestock animals and result in persistent heat stress for animals in the Caribbean. Breed differences in heat stress resistance in dairy animals are now being quantified (Gantner et al., 2017), as are effects on sow reproductive performance in temperate climates (Wegner et al., 2016). Estimates of losses in milk production due to heat stress in parts of the USA, UK and West Africa to the end of the century range from 1-17% (Hristov et al., 2018; Fodor et al., 2018; Wreford and Topp, 2020; Rahimi et al., 2020). Much larger losses in dairy and beef production due to heat stress are projected for many parts of the tropics and subtropics: these could amount to USD 22 billion per year for dairy and USD 38 billion per for beef to end-century under SSP5-8.5, approximately 7% and 20% of the global value of production of these commodities in constant 2005 dollars.

In many LMICs, poultry contribute significantly to rural livelihoods including via modest improvements in nutritional outcomes of household children (de Bruyn et al., 2018). Rural poultry are generally assumed to be hardy and well adapted to stressful environments, but little information exists regarding their performance under warmer climates or interactions with other production challenges (Nyoni et al., 2019).

5.5.3.3 Impacts on livestock diseases

The impacts of climate change on livestock diseases remain highly uncertain (*medium evidence, high agreement*). Bett et al. (2017) showed positive associations between rising temperature and expansion of the geographical ranges of arthropod vectors such as *Culicoides imicola*, which transmits bluetongue virus. A 1-in-20-year bluetongue outbreak at present-day temperatures is projected to increase in frequency to 1-in-5- to 1-in-7 years by the 2050s, under RCP4.5 and RCP8.5, although animal movement restrictions can prevent devastating outbreaks (Jones et al., 2019).

The prevalence and occurrence of some livestock diseases are positively associated with extreme weather events (*high confidence*). There are high risks of future Rift Valley Fever (RVF) outbreaks under both RCP4.5 and RCP8.5 this century in East Africa and beyond (Taylor et al., 2016; Mweya et al., 2017).

Few studies explicitly consider the biotic and abiotic factors that interact additively, multiplicatively, or antagonistically to influence host-pathogen dynamics (Cable et al., 2017). Integrative concepts that aim to improve the health of people, animals, and the environment such as One Health may offer a framework for enhancing understanding of these complex interactions (Zinsstag et al., 2018). Much remains unknown concerning disease transmission dynamics under a warming climate (Heffernan, 2018), highlighting the need for effective monitoring of livestock disease (Brito et al., 2017; Hristov et al., 2018).

Temperature & humidity driven "extreme stress" for livestock

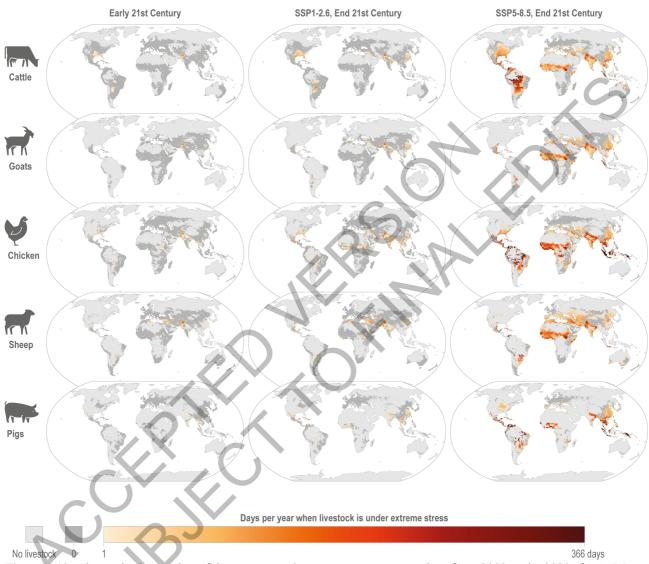


Figure 5.12: Change in the number of days per year above "extreme stress" values from 2000 to the 2090s for SSP5-8.5, estimated using the Temperature Humidity Index (THI). Mapped for species current global distribution (Gilbert et al., 2018) (grey areas, no change). (Thornton et al., 2021), Also see Annex 1: Global to Regional Atlas.

5.5.3.4 Impacts on livestock and water resources

Water resources for livestock may decrease in places because of increased runoff and reduced groundwater resources, as well as decreased groundwater availability in some environments (AR5). Increased temperatures will cause changes in river flow and the amount of water stored in basins, potentially leading to increased water stress in dry areas such as parts of the Volta River Basin (Mul et al., 2015). Toure (2017) estimated decreases in groundwater recharge rates of 49% and of stored groundwater by 24% to the 2030s in the Klela basin in Mali under both RCP4.5 and RCP8.5, with potentially serious consequences for water availability for livestock and irrigation.

Water intake by livestock is related to species, breed, animal size, age, diet, animal activity, temperature, and physiological status of animals (Henry et al., 2018). Direct water use by cattle may increase by 13% for a temperature increase of 2.7°C in a sub-tropical region (Harle et al., 2007). Changes in water availability may arise because of decreased supply or increased competition from other sectors. Availability changes may be accompanied by shifts in water quality, such as increased levels of microorganisms and algae, that can negatively affect livestock health (Naqvi et al., 2015). In arid lands, projected decreases in water availability will severely compromise reproductive performance and productivity in sheep (Naqvi et al., 2017). In higher-input livestock systems, water costs may increase substantially owing to increased competition for water (Rivera-Ferre et al., 2016).

Information on future climate variability changes on livestock system productivity does not exist yet.

5.5.3.5 Livestock and climate variability

Increases in climate variability may increase food insecurity in the future, mediated through increased crop and livestock production variability (Thornton and Herrero, 2014) in LMICs. Rainfall variability increases in pastoral lands have been linked to declining cattle numbers (Megersa et al., 2014). Changes in future climate variability may have large negative impacts on livestock system outcomes (Sloat et al., 2018; Stanimirova et al., 2019); these effects can be larger than those associated with gradual climate change (*limited evidence*, *medium agreement*) (Godde et al., 2019). In grasslands, (Chang et al., 2017) (Europe) and Godde et al. (2020) (globally) projected increases in biomass inter-annual variability, the worst effects occurring in rangeland communities that are already vulnerable. Ways in which climate variability impacts have been addressed in the past, such as via herd mobility, may become increasingly unviable in the future (Hobbs et al., 2008).

5.5.3.6 Societal impacts within the production system

Livestock play important social (Kitalyi et al., 2005) and cultural (Gandini and Villa, 2003) roles in many societies. Climate change will negatively affect the provisioning of social benefits in many of the world's grasslands (*medium confidence*). Examples include moving to semi-private land ownership models, driven in part by climate change, that are changing social networks and limiting socio-ecological resilience in pastoral systems in East Africa (Kibet et al., 2016; Bruyere et al., 2018) and Asia (Cao et al., 2018a); altering traditional food, resource and medicine sharing mechanisms in West Africa (Boafo et al., 2016); and the limited ability of current livestock systems to satisfy societies' demand for cultural ecosystem services in Northwest Europe (Bengtsson et al., 2019). The societal impacts of climate change on livestock systems may interact with drivers of change and increase herders' vulnerability via processes of sedentarization and land fragmentation, both of which may result in decreased animal access to rangelands (Adhikari et al., 2015; Cross-Chapter Box MOVING PLATE this Chapter). Stronger linkages are needed between ecosystem service and food security research and policy to address these challenges (Gentle and Thwaites, 2016; Bengtsson et al., 2019).

5.5.4 Adaptation in Livestock-based Systems

Livestock adaptation options are increasingly being studied with methods such as agent-based household models (Hailegiorgis et al., 2018), household models that disaggregate climate scenarios as well as differentiating farms of varying types and farmer attributes (Descheemaeker et al., 2018), new meso-scale grassland models (Boone et al., 2018), and modelling approaches that capture decision making at the farm level for sample populations (Henderson et al., 2018).

Many grassland-based livestock systems have been highly resilient to past climate risk, providing a sound starting point for current and future climate change adaptation (Hobbs et al., 2008). These adaptations include more effective matching of stocking rates with pasture or other feed production; adjusting herd and watering point management to altered seasonal and spatial patterns of forage production; managing diet quality, which also helps reduce enteric fermentation in ruminants and thus greenhouse gas emissions (using diet supplements, legumes, choice of introduced pasture species and pasture fertility management); more effective use of silage, rotational grazing or other forms of pasture spelling; fire management to control woody thickening; using better-adapted livestock breeds and species; restoration of degraded pastureland; migratory pastoralist activities; and a wide range of biosecurity activities to monitor and manage the spread

of pests, weeds, and diseases (Herrero et al., 2015; Godde et al., 2020). Combining adaptations can result in increases in benefits in terms of production and livelihoods over and above those attainable from single adaptations (*high confidence*) (Bonaudo et al., 2014; Thornton and Herrero, 2015; ul Haq et al., 2021).

The adaptations that livestock keepers have been undertaking in Asia (Hussain et al., 2016; Li et al., 2017) and Africa (Belay et al., 2017; Ouédraogo et al., 2017) are largely driven by their perceptions of climate change. Keeping two or more species of livestock simultaneously on the same farm can confer economic and sustainability benefits to European farmers (Martin et al., 2020). Some livestock producers are changing and diversifying management practices, improving access to water sources, increased uptake of off-farm activities, trading short-term profits for longer-term resilience benefits and migrating out of the area (Hussain et al., 2016; Berhe et al., 2017; Merrey et al., 2018; Thornton et al., 2018; Espeland et al., 2020). Others are adopting more climate-resilient livestock species such as camels (Watson et al., 2016a), using climate forecasts at differing time scales, and benefiting from innovative livestock insurance schemes, though challenges remain in their use at scale (Dayamba et al., 2018; Hansen et al., 2019a; Johnson et al., 2019).

In West Africa, cattle and small ruminant producers and traders are changing strategies in response to emerging market opportunities as well as to multiple challenges including climate change (Gautier et al., 2016; Ouédraogo et al., 2017). Niles (2017) found that reduced food insecurity in 12 countries was associated with livestock ownership, providing cash for food purchases. Livestock ownership or switching to smaller, local breeds does not automatically translate into positive nutrition outcomes for women and children, although it may if communities see such animals as suitable for husbandry by women (Chanamuto and Hall, 2015); the relationship is complex (Nyantakyi-Frimpong and Bezner-Kerr, 2015; Dumas et al., 2018).

Options for adapting domestic livestock systems to increased exposure to heat stress (Table 5.7) include breeding and crossbreeding strategies, species switching, low-cost shading alternatives and ventilation and building-design options (Chang-Fung-Martel et al., 2017; Godde et al., 2021). In utero exposure to heat stress may increase adaptive capacity in later life, though the underlying mechanisms are incompletely understood (Skibiel et al., 2018). For confined livestock systems in temperate regions, the economic consequences of adapting to heat stress are still being quantified.

New research is investigating the prospects for accelerating traditional and novel breeding processes for animal traits that may be effective in improving livestock adaptation as well as production (Stranden et al., 2019; Barbato et al., 2020). Even if the technical challenges of using new tools such as CRISPR-Cas9 for genome editing in livestock are overcome, the granting of societal approval to operate in this research space may be elusive (Herrero et al., 2020; Menchaca et al., 2020).

Table 5.7: Selected adaptations to heat stress in livestock systems.

Adaptation	Example	Reference
Breeding for heat stress tolerance	Sheep and cattle farming systems in southern Australia under SRES A2. Projected not to improve livestock productivity by 2070, even in drier locations.	Moore and Ghahramani (2014)
"Slick hair" breeding	In the Caribbean, introduction of a "slick hair" gene into Holstein cows by crossbreeding with Senepols to increase thermo-tolerance and productivity. An integrated approach to heat-stress adaptation will still be needed, including shading strategies, for example.	(Ortiz-Colón et al. (2018)
Crossbreeding	Crossbreeding with Indigenous sheep breeds as an adaptation option in Mongolia produced some benefits in productivity and improved adaptation to winter cold. Best combined with other improved management interventions. In general, effectiveness of crossbreeding as an adaptation strategy will be dependent on context.	Wilkes et al. (2017)

Species switching	Switching from large ruminants to more heat-resilient goats for dairy production in Mediterranean systems to adapt to increasing heat stress.	Silanikove and Koluman (2015)
	Switching from cattle to more heat- and drought-resilient camels in pastoral systems of southern Ethiopia as an adaptation to increasing drought.	Wako et al. (2017)
Shading, fanning, bathing	Low-capital relief strategies (shading with trees or different types of shed; bathing animals several times each day; installing electric fans in sheds) are effective at reducing heat stress impacts on household income in smallholder dairy systems in India.	York et al. (2017)
	Different tree arrangements in silvopastoral systems in Brazil were effective in reducing thermal loads by up to 22% for animals compared with full-sun pasture.	Pezzopane et al. (2019)
Ventilation & cooling systems	A wide range of different ventilation systems, cooling systems and building designs for confined and seasonally confined intensive livestock systems (pigs, poultry, beef, dairy) in temperate regions. Economic consequences and profitability of different options under different RCPs are still being assessed.	Vitt et al. (2017) Derner et al. (2018), Hempel and Menz (2019), Mikovits et al. (2019), Schauberger et al. (2019b)
In utero exposure to heat stress	Potential as an adaption option is uncertain, as there are different effects of <i>in utero</i> heat stress exposure and the mechanisms are not completely understood: Cows may be better adapted to heat stress conditions at	Ahmed et al. (2017)
	 maturity via improved regulation of core body temperature. Cow milk yield at first lactation was reduced Nutrient partitioning and carcass composition were altered in pigs 	Monteiro et al. (2016), Boddicker et al. (2014)

Contributions of Indigenous knowledge and local knowledge 5.5.4.1

Indigenous knowledge has a role to play in helping livestock keepers adapt (medium confidence), though the transferability of this knowledge is often unclear. Pastoralists' local knowledge of climate and ecological change can complement scientific research (Klein et al., 2014), and local knowledge can be mobilised to inform adaptation decision-making (Klenk et al., 2017). While Indigenous weather forecasting systems among pastoralists in Ethiopia (Balehegn et al., 2019; Iticha and Husen, 2019) and Uganda (Nkuba et al., 2020) are effective, synergies can be gained by combining traditional and modern knowledge to help pastoralists adapt. Sophisticated knowledge of feed resources among agro-pastoralists in West Africa is being used to increase system resilience (Naah and Braun, 2019). Understanding local knowledge for adaptation can present research challenges, for which new multi-disciplinary research methods may be needed (Reyes-Garcia et al., 2016; Roncoli et al., 2016). In particular, the complexities of knowledge, practice, power, local governance and politics need to be addressed (Hopping et al., 2016; Scoville-Simonds et al., 2020).

16 17 18

19

1 2

3

4

5

6

7

8

9

10

11

12

13

14

15

[START BOX 5.5 HERE]

20 21

Box 5.5: Alternative Sources of Protein for Food and Feed

22 23 24

25

Alternative protein sources for human food and livestock feed are receiving considerable attention. Laboratory or "clean meat" is one potential contributor to the human demand for protein in the future (SRCLL). Such technology may be highly disruptive to existing value chains but could lead to significant reduction in land use for pastures and crop-based animal feeds (Burton, 2019; Rosenzweig et al., 2020). The impacts on GHG emissions depend on the meat being substituted and the trade-off between industrial energy consumption and agricultural land requirements (Mattick et al., 2015; Alexander et al., 2017; Rubio et al., 2020b; Santo et al., 2020). Livestock feeds can make use of other protein sources: insects are generally rich in protein and can be a significant source of vitamins and minerals. Black soldier fly, yellow mealworm and the common housefly have been identified for potential use in feed products in the EU, for example (Henchion et al., 2017). Replacing land-based crops in livestock diets with some proportion of insect-derived protein may reduce the GHG emissions associated with livestock production, though these and other potential effects have not yet been quantified (Parodi et al., 2018; Section 5.13.2). Other sources are highprotein woody plants such as paper mulberry (Du et al., 2021) and algae, including seaweed. While microalgae and cyanobacteria are mainly sold as a dietary supplement for human consumption, they are also used as a feed additive for livestock and aquaculture, being nutritionally comparable to vegetable proteins. The potential for cultivated seaweed as a feed supplement may be even greater: some red and green seaweeds are rich in highly digestible protein. Asparagopsis taxiformis, for example, also decreases methane production in both cattle and sheep when used as a feed supplement (Machado et al., 2016; Li et al., 2018b). Novel protein sources may have considerable potential for sustainably delivering protein for food and feed alike, though their nutritional, environmental, technological, and socio-economic impacts at scale need to be researched and evaluated further.

[END BOX 5.5 HERE]

5.6 Forestry Systems

Forests play a vital role in the ecology of the planet, including climate regulation and provide a range of important ecosystem services within their local landscape. Moreover, they are essential to the well-being of millions of people around the world. Forests are sources of food contributing about 0.6% of global food consumption and provide important products, such as timber and non-timber forest products (NTFPs) (FAO, 2014). Indigenous Peoples and local communities are estimated to manage at least 17% of total carbon (or 293×10⁹ Mg) stored in forest in sixty-four assessed countries (RRI, 2018a). While small in number, numerous local communities around the world are highly or entirely dependent on forests for their food supply (Karttunen et al., 2017). An estimated 9 percent of the world's rural population is lifted above the extreme poverty line because of income from forest resources (World Bank, 2016). Additionally, forest income plays a particularly important role in diversifying the income sources of poor households, reducing their vulnerability to loss from one source of income. This section covers an assessment of the impacts of climate change on forestry production systems and the adaptation options available. Non-timber forest products will be covered in the next section.

5.6.1 Observed Impacts

The IPCC AR5 stated that there is high confidence that numerous plants and animal species have already migrated, changed their abundance, and shifted their seasonal activities as a results of climate change (Settele et al., 2014). The report highlighted the widespread deaths of trees in many forested areas of the world. Forest dieback could significantly affect wood production among other impacts.

The Special Report on Climate Change and Land (SRCCL) (Barbosa et al., 2019) concluded that climate change will have positive and negative effects on forests, with varying regional and temporal patterns. For example, the SRCCL noted the increasing productivity in high latitude forests such as those in Siberia. In contrast, negative impacts are already being observed in other regions such as increasing tree mortality due to wildfires.

In the past years, tree mortality continued to increase in many parts of the world. Large pulses of tree mortality were consistently linked to warmer and drier than average conditions for forests throughout the temperate and boreal biomes (*high confidence*) (Sommerfeld et al., 2018; Seidl et al., 2020). Long-term monitoring of tropical forests indicates that climate change as begun to increase tree mortality and alter regeneration (Hubau et al., 2020; Sullivan et al., 2020). Climate related dieback has also been observed due to novel interactions between the life cycles of trees and pest species (Kurz et al., 2008; Lesk et al., 2017;

Sambaraju et al., 2019). A recent example of the impacts of climatic extremes is the European drought of 2018 (Buras et al., 2020), which led to a significant browning of the vegetation and resulted in widespread tree mortality (high confidence) (Brun et al., 2020; Schuldt et al., 2020). This brought markets for conifer timber close to a collapse in parts of Europe, posing considerable challenges for timber-based forestry and leading to cascading impacts on society (Hlásny et al., 2021). Overall, there is robust evidence and medium agreement that provisioning services of boreal and temperate forests are affected negatively by forest disturbances, while for cultural services only limited evidence with medium agreement exists (Thom and Seidl, 2016).

Increasingly, climate impacts on the recovery of forests after disturbance are observed: Using data from the past 20 years and 33 wildfires, it has been shown that post-fire regeneration of *Pinus ponderosa* and *Pseudotsuga menziesii* in the western United States has declined because of climate change and increased severity of fires (Davis et al., 2019). However, the observed patterns of post-disturbance recovery vary with region, with reduced tree regeneration reported for the Western US (Stevens-Rumann and Morgan, 2019; Turner et al., 2019) but robust recovery observed in Canada (White et al., 2017) and Central Europe (*medium confidence*) (Senf et al., 2019).

Also, the distribution and traits of trees are increasingly influenced by climate change, with impacts for local ecosystem service supply. In the United States, a study of 86 tree species/groups over the past three decades showed that more tree species have shifted westward (73%) than poleward (62%) in their abundance (Fei et al., 2017). This was due more to changes in moisture availability than to changes in temperature. As climate has warmed, trees are growing faster with longer growing seasons. However, a study of forests in Central Europe revealed that wood density has decreased since the 1870s (Pretzsch et al., 2018). This means that increasing tree growth might not directly translate to increased total biomass and carbon sequestration.

5.6.2 Projected Impacts

AR5 stated that other stressors such as human-driven land use change and pollution will continue to be the main causes of forest cover change in the next three decades (Settele et al., 2014). In the second half of this century, it was projected that climate change will be a strong stressor of change in forest ecosystems. Many forest species may not be able to move fast enough to adjust to new climate conditions. In some cases, a warmer climate could lead to extinction of species.

The SR15 concluded that limiting warming to 1.5°C will be more favourable to terrestrial ecosystems, including forests relative to a 2°C warming (Hoegh-Guldberg et al., 2018). In general, a 2°C warming could lead to two times more area of biome shifts compared to a 1.5°C warming. As a result, keeping a cooler average global temperature will lead to lower extinction risks. The special report supports the AR5 conclusion that a warmer planet will impact wide swaths of forests adversely. For example, higher temperatures will promote fire, drought, and insect disturbances. Consistent with AR5, SRCCL projected that tree mortality will increase with climate change (Barbosa et al., 2019). In addition, forests will be more exposed to extreme events such as extreme heat, droughts, and storms. The incidence of forest fires will likewise increase.

Additional evidence since the above reports were published supports their overall conclusions. For example, at the global scale, modelling the vulnerability of 387 forest ecoregions under future climate change (to 2080 using the average of five GCMs and RCP 4.5 and 8.5) across different biomes, biogeographical realms and conservation statuses showed that 8.8% of global forest ecoregions are highly vulnerable in a low-greenhouse-gas-concentration scenario, and 32.6% of the global forest ecoregions were highly vulnerable in the high-greenhouse-gas-concentration scenario (Wang et al., 2019a). Furthermore, a recent synthesis of the literature suggests that climate change will result in younger and shorter forests globally (McDowell et al., 2020). In Asia, a systematic review of climate change impacts on tropical forests revealed that future climate may lead to changes in species distribution, forest structure and composition as well as phenology (Deb et al., 2018).

Overall, studies indicate both negative and positive climate change impacts on forest production systems. Some forests in the US could benefit slightly from CO₂ fertilisation (using IGSM-CAM and MIROC3.2 till 2100) resulting in increased productivity especially for hardwoods (Beach et al., 2015). A study across

Europe showed that both productivity gains (mostly in Northern and Central Europe, up to +33%) and losses (predominately in Southern Europe, up to -37%) are possible until the end of the 21st century (Reyer et al., 2017). The study further indicated that disturbances would reduce gains and exacerbate losses of productivity throughout Europe under climate change (Reyer et al., 2017). For Central and Eastern Canada, decreasing biomass production is projected as a result of increasing disturbance from wildfire and drought (Brecka et al., 2020). Climate-induced disturbances could also reduce the temporal stability of ecosystem service supply (Albrich et al., 2018), increasing the volatility of timber markets (medium confidence). More broadly, climate change could lead to abrupt changes and the crossing of tipping points, resulting in profoundly altered future forest development trajectories (Turner et al., 2020). Some studies suggest that such threshold could already be crossed at relatively low warming levels of +2°C (Elkin et al., 2013; Albrich et al., 2020), with substantial implications for ecosystem service supply (limited evidence, high agreement).

Regional studies on the potential future effects of climate change on forest production systems indicate diverse impacts. In Germany, drier conditions in 2070 (RCP 8.5; GCMs INM-CM4, ECHAM6 and ACCESS1.0) are expected to benefit the mean annual increment at biological rotation age of Scots pine and oak, while beech might suffer losses of up to 3 m³ha⁻¹yr⁻¹ depending on climate scenario and region (Albert et al., 2018). In India, 46% of the forest grid points were found to have high, very high, or extremely high vulnerability under future climate in the short term (2030s) under both RCP 4.5 and 8.5, increasing to 49 and 54%, respectively, in the long term (2080s) (Sharma et al., 2017). In addition, forests in the higher rainfall zones show lower vulnerability as compared to drier forests under future climate, which is in contrast to dry forests in Central and South America cited above. Warming and drying trends are projected to reduce timber production in the neotropics in some cases (Hiltner et al., 2021). Also in India, a study using CMIP (RCP4.5 and 8.5 with two time slices 2021–2050 and 2070–2099) shows how forests in five districts in Himachal Pradesh in Western Himalayan region are vulnerable to global warming (Upgupta et al., 2015). In the Guiana Shield, climate projections under RCP 2.5 and 8.5 led to decreasing the basal area, above-ground fresh biomass, quadratic diameter, tree growth and mortality rates of tropical forests (Aubry-Kientz et al., 2019). In Central Africa, projections under RCP 4.5 and 8.5 showed a general increase in growth, mortality and recruitment leading to a strong natural thinning effect, with different magnitudes across species (Claeys et al., 2019).

On a global and regional scale, there is *limited evidence* and *high agreement (medium confidence)* that climate change will increase global and regional supply of timber and other forest products. To date, there are eight studies assessing the total economic impacts of climate change on the forestry sector at the global level. Some of them have assumed only flow effects of climate change by using the projected changes in yields of forest types from integrated economic models (Perez-Garcia et al., 1997; Perez-Garcia et al., 2002; Buongiorno, 2015), while other studies have assumed both flow and stock effects by accounting for changes in forest yields, dieback effects and biomes migration (Sohngen et al., 2001; Lee and Lyon, 2004; Tian et al., 2016; Favero et al., 2018; Favero et al., 2021).

According to these studies, global timber supply will increase as the result of an increase in global forest growth under climate change scenarios (*medium confidence*). Some studies indicate that timber supply is projected to increase more in tropical and subtropical areas because of the assumed availability of short-rotation species which are likely to make adaptation easier for forest owners in these regions relative to others (Sohngen et al., 2001; Perez-Garcia et al., 2002; Tian et al., 2016) while others indicate that temperate areas will experience the largest increase in supply (Favero et al., 2018; Favero et al., 2021). The results are very sensitive to the climate change scenarios tested, the climate and vegetation models used and the climate drivers that are considered. For example, Tian et al.(2016) and Favero et al.(2018; 2021) used the same economic model (the global timber model) but different climate scenarios and vegetation models, obtaining different results.

The increasing supply induces lower global timber prices (*medium confidence*). Studies estimate that the prices are likely to decline between 1% to 38% in 2100 with respect to a no climate change scenario depending on the model and the climate change scenario assumed (climate change is represented as a change in greenhouse gas concentration, global average temperature or radiative forcing) (Favero et al., 2018; Favero et al., 2021). Clearly, further studies are needed considering a wider set of vegetation and climate models and incorporating the impacts of extreme events (such as droughts and wildfires).

There are a number of national and regional scale studies exploring the impact of climate change on yields 1 and markets of wood products, with mixed results. In Finland, it is projected that timber yield in the north 2 will increase in Scots pine and birch stands by 33–145% and 42–123%, compared to the current climate, 3 depending on the GCM and thinning regime using a 90-year rotation (10 individual GCM projections under 4 the RCP4.5 and RCP8.5 forcing scenarios) (ALRahahleh et al., 2018). However, in Norway spruce stands, 5 yield could decline by up to 35%, under GFDL-CM3 RCP8.5 and increase by up to 39%, under CNRM-6 CM5 RCP8.5, compared to the current climate. 7

8 9

10

11

12

13

In Germany, timber harvest was projected to increase slightly (< 10%) in 2045 using the process-based forestry model (4C) driven by three management strategies (nature protection, biomass production and a baseline management) and an ensemble of regional climate scenarios (RCP2.6, RCP 4.5, RCP 8.5) (Gutsch et al., 2018). Similarly, average production of pulpwood in slash pine stands in the Southeastern United States are projected to increase by 7.5 m³ ha⁻¹ for all climatic scenarios using 3-PG forest growth model by 2100 (RCP4.5 and RCP8.5; CanESM2) (Susaeta and Lal, 2018).

14 15 16

5.6.3 Adaptation

17 18 19

20

AR5 notes that natural ecosystems have built-in adaptation ability (Settele et al., 2014). However, this capacity will not be enough to prevent loss of forest ecosystem services because of projected climate change in this century under RCP 6.0 and 8.5. Management actions could reduce the risks of impacts to forest ecosystems but only up to a certain point.

21 22 23

24

25

26

27

28

29

A systematic review of literature revealed that successful adaptation in forest management can be achieved if there are partnerships between key stakeholders such as researchers, forest managers, and local actors (Keenan, 2015). Such partnerships will lead to a shared understanding of climate-related challenges and more effective decisions. Forest managers in some countries of the world seem to have high awareness of climate change (van Gameren and Zaccai, 2015; Seidl et al., 2016; Sousa-Silva et al., 2016). However, they need more information on how they can adjust their practices in response to climate change. Institutional and policy context needs to be considered to facilitate adaptation by forest managers (Sousa-Silva et al., 2016; Andersson et al., 2017).

30 31 32

33

Adaptation measures in sustainable forest management

50

51

52

53

54

55

56

57

A wide range of measures exist to adapt sustainably managed forests of the boreal and temperate zone to climate change (Kolström et al., 2011; Gauthier et al., 2014; Keenan, 2015). Evidence emerging since the last assessment report further bolstered the notion that adapting the tree species composition to more warmtolerant and less disturbance-prone species can significantly mitigate climate change impacts (high confidence) (Duveneck and Scheller, 2015; Seidl et al., 2018). Assisting the establishment of species in suitable habitats is one option to achieve climate-adapted tree species compositions (Benito-Garzón and Fernández-Manjarrés, 2015; Iverson et al., 2019). Furthermore, increasing the diversity of tree species within stands can have positive effects on tree growth and reduce disturbance impacts (high confidence) (Neuner et al., 2015; Jactel et al., 2018; Ammer, 2019). Some studies also suggest a positive effect of increased structural diversity, e.g., on forest resilience (moderate confidence) (Lafond et al., 2013; Koontz et al., 2020). Managing for continuous forest cover can also help to maintain the forest microclimate and buffer tree regeneration and the forest floor community against climate change (high confidence) (De Frenne et al., 2013; Zellweger et al., 2020). Reducing stocking levels e.g., through thinning has been found to effectively mitigate drought stress (Gebhardt et al., 2014; Elkin et al., 2015; Bottero et al., 2017), yet effects vary with species and ecological context (robust evidence, medium agreement) (Sohn et al., 2016; Castagneri et al., 2021). Also shortened rotation periods have been suggested in response to climate-induced increases in growth and disturbance (Jönsson et al., 2015; Schelhaas et al., 2015). However, recent evidence suggests that these measures diminish in efficiency under climate change and can have corollary effects on other important forest functions such as carbon storage and habitat quality (medium confidence) (Zimová et al., 2020). Also, measures targeting landscape structure and composition have proven effective for increasing the climate resilience of forest systems (medium confidence) (Aquilue et al., 2020; Honkaniemi et al., 2020). While an increasing number of adaptation measures exist for sustainably managed forests, many studies highlight that the lead times for adaptation in forestry are long and that some vulnerabilities might remain also after adaptation measures have been implemented. Furthermore, the costs and benefits of adaptation measures

relative to other goals of sustainable forest management, such as the conservation of biological diversity, have to be considered (Felton et al., 2016; Zimová et al., 2020; see CCP7 5.3.1 Adaptation Response Options).

[START BOX5.6 HERE]

Box 5.6: Contributions of Indigenous and local knowledge: an example

Indigenous and local people have long histories of adaptation to climate hazards in forests (see Eriksen and Hankins, 2014; Neale et al., 2019; Bourke et al., 2020; Long et al., 2020; Williamson, 2021 for notable examples in Australia and North America). In this section we present a North American example of an indigenous adaptation practice developed by the Karuk Tribe in northern California. The Karuk Climate Adaptation Plan focuses on the use of cultural fire as climate adaptation, places a central importance on restoring human ecological caretaking responsibilities, and emphasizes the need for collaboration, public education, and policy advocacy to achieve these outcomes.

The Karuk Climate Adaptation Plan utilizes a combination of western science and Karuk traditional ecological knowledge. The plan centres on 22 focal species as **cultural indicators** as cues for human responsibilities and the particular techniques of fire application across seven habitat management zones (e.g., multiple forest types as well as riverine, riparian and montane systems). These adaptations range from specific prescriptions for the use of fire to lower river temperatures in acute scenarios (David et al., 2018), to protocols for treatment of grasslands and the use of high elevation meadows as fuel breaks. The plan also includes chapters on adaptations for tribal sovereignty, the mental and physical health effects of the changing climate and the protection of critical tribal infrastructure.

One aspect of Indigenous fire knowledge featured in the Karuk Climate Adaptation Plan is the culture-centric perspective on vegetation zones which are organized in relation to the elevation band in which smoke inversions occur (Figure Box 5.6.1). Within this system, burn timing follows a gradient that tracks the reproductive life cycles of season and elevational migrant species, the calving of elk as well as the nesting of birds. Within this system, elevational migrants are indicators of when to stop burning at one location and move upslope, following receding snows.

The plan also calls for the restoration of Indigenous fire science in emergency scenarios such as when rivers become too hot for salmon. With such fires localized, smoke inversions cool water temperatures through a variety of mechanisms including shading river systems and reducing evapo-transpiration thereby increasing stream flow (David et al., 2018).

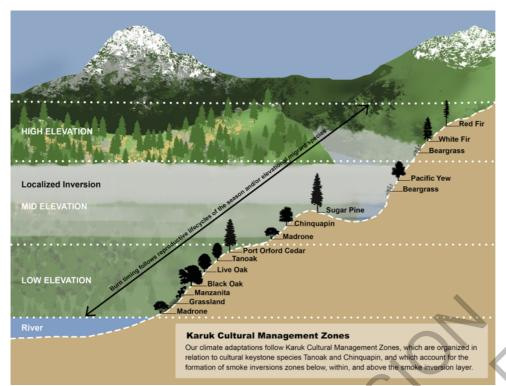


Figure Box 5.6.1: Seasonality and elevation dynamics of cultural indicators in Karuk Cultural Management Zones based in Karuk traditional ecological knowledge.

[END BOX 5.6 HERE]

5.6.3.2 Linking adaptation and mitigation through REDD+

Reducing Deforestation and Forest Degradation plus (REDD+) is a climate mitigation strategy which could also provide important climate change adaptation co-benefits, e.g., sustainable forest management could provide long term livelihoods to local communities and enhance resilience to climate risks (Turnhout et al., 2017), but with major challenges related to REDD+ implementation and forest use remain such that it has not been implemented successfully at scale (Table 5.8).

Table 5.8: Challenges and solutions for Reducing Deforestation and Forest Degradation (REDD+)

Challenges with REDD+ implementation	Solutions for successful forest management
Legal: lack of carbon rights in national legislations	There is <i>high confidence</i> that implementing social
(Sunderlin et al., 2018; RRI, 2018b); unclear forestland	safeguards such as a Free Prior and Informed Consent
tenure systems (Resosudarmo et al., 2014);.	(FPIC) is vital to adequately involving Indigenous
	Peoples and local communities in REDD+ (White,
' ~ '	2014; Raftopoulos and Short, 2019). Indigenous
	Peoples, consisting of at least 370 million people,
	manage or have tenure rights over a quarter of the
	world's land surface (around 38 million km ²)
	encompassing about 40% of the world's protected
	areas (Garnett et al., 2018; RRI, 2018a).
Food security and livelihoods: Negative impacts of	There is <i>high agreement</i> that REDD+ and other green
REDD+ on food security, agroforestry and swidden	adaptation and mitigation efforts need to cooperate
agriculture (Fox et al., 2014; Holmes et al., 2017).	with Indigenous Peoples and other local communities
	who depend on forest resources for their livelihoods
	and food security (Wallbott, 2014; Mccall, 2016;
	Brugnach et al., 2017; Vanclay, 2017; Garnett et al.,
	2018; Paneque-Galvez et al., 2018; Sunderlin et al.,
	2018; Schroeder and Gonzalez, 2019).

Political and socio-culural: land acquisition or 'green grabbing' (Asiyanbi, 2016; Corbera et al., 2017); (mis)communicating the concept of carbon (Kent and Hannay, 2020); and lack of influence of Indigenous and local communities' representation in global and national REDD+ negotiations (Wallbott, 2014; Dehm, 2016). In the absence of social and environmental safeguards, REDD+ could drive large-scale land acquisitions by states and corporations resulting in global land grabs (or green grabbing), negatively affecting the food security, livelihoods and tenure rights of Indigenous and local communities (limited evidence, high agreement) (Carter et al., 2017; Lund et al., 2017; Borras et al., 2020).

There is *low confidence* as to whether community forestry is compatible with REDD+ (Hajjar et al., 2021). This is mainly due to lack of carbon payments and the variety of approaches to REDD+. There is *high confidence* that restoring land access and rights via transfer of formal land titles to Indigenous and local communities improves biodiversity conservation and carbon sequestration.

1 2 3

5.7 Other Natural Products

Natural products such as medicinal plants, wild food (plants, animals, mushrooms) and resins (e.g., gum arabic and frankincense) have high commercial value and contribute an important source of livelihood in some regions. One in six persons globally live in or pear forests and many depend on forest resources for some of

regions. One in six persons globally live in or near forests and many depend on forest resources for some of their livelihood and needs, particularly in low- and middle-income countries (Vira et al., 2016; Newton et al., 2020). The FAO has estimated that in 2011 non-wood forest products, including medicinal plants, contributed over 88 billion USD to the global economy (FAO, 2014). Greater diversity in local knowledge and Indigenous knowledge of natural resources supports resilience in the face of hazards, especially in environments with high levels of uncertainty (Berkes et al., 2003; Blanco and Carriere, 2016).

5.7.1 Medicinal Plants

The World Health Organization lists traditional medicine as an essential component of culturally appropriate healthcare (WHO, 2013). Medicinal plants make up the primary source of medicine for 70 to 95% of people in low- and middle-income countries and are used widely in wealthier countries (Applequist et al., 2020). Continued use of medicinal plants ensures millions of rural people have access to effective treatments for day-to-day illness and infection and thus improves their health and resilience to climate change.

Indigenous Peoples largely depend on medicinal plants for their healthcare need in different parts of the world (de Boer and Cotingting, 2014; Silva et al., 2020). Medicinal and aromatic plants can support the economy and generate livelihood options for rural people through preparing and selling traditional medicine; collecting from wild; and trade for income generation (Fajinmi et al., 2017; Zahra et al., 2020). Income from medicinal plant collection increases livelihood diversification, which is widely accepted to improve resilience.

5.7.2 Resin and Gum

Resin and gum are economically important natural products: contributing 14-23% total household income in parts of Ethiopia and Sudan (Abtew et al., 2014; Fikir et al., 2016), Cambodia (Sakkhamduang et al.) and India (Tewari et al., 2017). They are an important source of raw material for many industries. For instance, in Africa, the genus *Boswellia* and *Commiphora*, which provide frankincense and myrrh resins, provide significant income generation and export value (Tilahun et al., 2015). Populations of many species that provide gums and resins are declining under pressure from unsustainable harvesting and deforestation and climate change may further threaten them.

In Sri Lanka, *Boswellia serrata* Roxb. is critically endangered or possibly extinct (Weerakoon and Wijesundara 2012). In India, *B. serrata* populations are 'vulnerable' (Chaubey et al., 2015; Brendler et al., 2018), and declining in the Western Ghats (Soumya et al., 2019). Invasion of *Lantana camara* and *Prosopis juliflora* has resulted in poor regeneration of *Commiphorawightii* in central India (Jain and Nadgauda, 2013). Other resin-producing species under threat include: *Daemonoropsdraco* (Dragon's blood resin) in Indonesia (Yetty et al., 2013; Widianingsih et al., 2019), *Pinus merkusii* (tusam) in Sumatra (Indonesia) (Hartiningtias et al., 2020), *Pinus pinaster* in Spain, *Pinus massoniana* China, (Génova et al., 2014; Chen et al., 2015b), *Pistacia atlantica* in Iran (Yousefi et al., 2020).

Wild foods can include both native and introduced species that are not cultivated or reared but may be under

1 2

5.7.3 Wild Foods

various degrees of management by humans and may include escapees of species that are cultivated in some contexts (Powell et al., 2015). Information on the use and importance of wild foods for nutrition is growing but remains limited (FAO, 2019e). The AR4 covered wild food briefly in the Polar Regions and noted the interrelated nature of climate change and Indigenous knowledge loss in reducing access to wild food (Anisimov et al., 2001). AR5 did not address wild foods and other natural products. There is large variation in the importance of wild foods (Powell et al., 2015; Rowland et al., 2017; Dop et al., 2020). A recent survey of 91 countries found that 15 reported regular use of wild foods by most of the population, and 26 reported regular use of wild foods by a subsection of the population (FAO, 2019e). While they contribute little to food energy intake, their contribution to nutrition can be significant because most wild and forest foods (vegetables, fruits, mushrooms, insects, and meat) are rich in proteins and micronutrients (Powell et al., 2015). The impacts of climate change on wild foods will vary in time, space, and among species.

5.7.4 Observed and Projected Impacts

5.7.4.1 Medicinal lants

Research is limited on the effects of climate change on the distribution, productivity, or availability of medicinal plants (Applequist et al., 2020), but some are facing threats due to climate change (Phanxay et al., 2015; Chirwa et al., 2017; Chitale et al., 2018). Climate change is projected to impact some medicinal plant species through changing temperature and precipitation, changes in pests and pathogens: unsustainable harvest of high value species will significantly exacerbate these impacts (*medium evidence; high agreement*) (Applequist et al., 2020). Table 5.9 highlights that climate change impacts on medicinal plant species will vary greatly by species. Medicinal plants that grow in arid environments are also highly susceptible to climate-induced change (Applequist et al., 2020). Arctic medicinal species may also be particularly at risk due to climate change (Cavaliere, 2009).

Changes in range distribution will interact with detailed local knowledge and Indigenous knowledge needed to harvest and use medicinal plants. Northward range shifts, for example, may mean certain plants still exist, but not where they have traditionally been important as medicine, and with protected areas, possibly moving suitable ranges outside of areas where plants species have sufficient protection (Kaky and Gilbert, 2017). Climate-induced phenological changes are already observed as a threat to some species (Gaira et al., 2014; Maikhuri et al., 2018). Other major climate-induced impacts on medicinal plants will be via the phytochemical content and pharmacological properties of medical plants (Gairola et al., 2010; Das et al., 2016a). Experimental trials have shown that drought stresses increase phytochemical content, either by decreasing biomass or increasing metabolites production (high confidence) (Selmar and Kleinwachter, 2013; Al-Gabbiesh et al., 2015).

Table 5.9: Observed and Predicted impacts of climate change on selected medicinal plant species.

Region	Species	Observed and Projected Impacts of Climate	Assessment of Evidence and
		Change	level of agreement
Egypt, Sub-	General	Habitat suitability and/or range distribution	medium confidence.
Saharan Africa,	assessment of	will shift or may be lost (Munt et al., 2016;	
Spain, Central	medicinal plants	Yan et al., 2017; Brunette et al., 2018;	
Himalaya,		Chitale et al., 2018; Zhao et al., 2018;	
China, Nepal		Applequist et al., 2020) including in high	
		elevation meadows which are home to some	
		of the most threatened plant populations and	
		contain a high number of and higher	
		proportion of species used as medicine	
		compared to lower elevation habitats (Salick	
		et al., 2009; Brandt et al., 2013).	
Hindukush	Gynostemmapenta	The elevated CO ₂ and temperature can	medium confidence
Himalaya	phyllum	increase biomass, but the health-promoting	

	1	properties such as total antioxidants,	
		phenols, and flavonoids are expected to	
		decrease (Chang et al., 2016).	
Arctic	Golden Root	Population decline has been associated with	medium confidence
	(Rhodiola rosea)	drying of stream beds and alpine meadows,	The state of the s
		which are predicted to become more severe	
		under climate change	
		(Cavaliere, 2009; Brinkman et al., 2016)	
North America	American ginseng	Modelling of the combined impact of	medium confidence
	(Panax	climate change (warming) and harvesting	
	quinquefolius)	pressure indicates a non-linear increase in	
Asia	Gentiana	extinction risk (Souther and McGraw, 2014)	medium confidence
Asia	rigescens	A model evaluating future climate impacts shows a westward range shift and major loss	meatum confidence
	rigescens	of highly suitable habitats. Modelling also	
		shows a potential decline in quality	
		(chemical concentration of iridoid glycoside,	
		which is highest in highly suitable habitats)	
		due to climate change (Shen et al., 2021)	
Africa	Alstoniaboonei	Modelling indicates that the range for this	medium confidence
		species remains relatively stable with a	
		possible modest expansion at the northern	
		and southern margins of the range (Asase	
A	11	and Peterson, 2019).	La Characteristics
Asia	Homonoia riparia	Modelling of future climate scenarios in Yanan province, China projects that habitat	medium confidence
		suitability improves (Yi et al., 2016).	
		Modelling of future climate scenarios across	
		the whole species range in China shows that	
		both the suitable area and suitability of the	
		habitat increase (Yi et al., 2018).	
Asia	Notopterygiuminc	Modelling for future climate change shows	medium confidence
	isum	areas of suitable habitat will significantly	
		decrease, however, the area of marginally	
		suitable habitat will remain relatively stable	
TT' 1	TT' 1	(Zhao et al., 2020).	1. 61
Himalayas	Himalayan yew Taxus wallichiana	Modelling shows projected shrink in climatic niche of the species by 28% (RCP	medium confidence
	Taxus wanteniana	4.5) and 31% (RCP 8.5) highlights the	
		vulnerability to climate change impacts	
		(Rathore et al., 2019).	
Iran	Daphne	Modelling of future climate change projects	medium confidence
	mucronata	disappearance of the species below 2000 m,	, and the second
		significant change in distribution between	
		2000-3000m and no change above 3000 m	
G (1)	D 1 ((Abolmaali et al., 2018).	1. 0.1
Central	Pericón or	Models predict range to contract somewhat	medium confidence
America	Mexican Mint Marigold	and shift northward (Kurpis et al., 2019)	
	Tagetes lucida		
Africa	Rooibos tea	Modelling of future climate scenarios shows	medium confidence
	Aspalathus	substantial range contraction of both wild	···· · · · · · · · · · · · · · · · · ·
	linearis	and cultivated tea with range shifts south-	
		eastwards and upslope (Lotter and Maitre,	
		2014)	
Himalayas	Lilium	Habitats of this species will shrink by 38–	medium confidence
	polyphyllum	81% under future climate scenarios and shift	
		towards the south-east region in western	
Iran	Fritillaria	Himalaya, India (Dhyani et al., 2021). Modeling shows 18% and 16.5% of the	medium confidence
11 all	imperialis	habitats may be lost due to climate change	тешит сопушенсе
	imperaus	by 2070 under RCP4.5 and RCP8.5, Further,	
	i e		1

-	1		T
		it is observed that under the current climatic conditions, the suitable habitat may become	
		unsuitable in the future resulting in local extinction (Naghipour Borj et al., 2019)	
Himalayas/ China	Snow lotus (Saussurea spp.)	Climate change is a significant threat to this species (Law and Salick, 2005). Laboratory and field trials show considerable plasticity and a wide thermal range for germination, which may help compensate for range reductions under climate change (Peng et al., 2019)	medium confidence
North Africa	Atlas cedar Cedrusatlantica	Modelling shows a significant and rapid contraction of distribution range, upward elevational range shift, increased fragmentation, and possible disappearance in many North African localities (Bouahmed et al., 2019)	medium confidence
Asia / South Korea	Paeonia obovata	Modelling of climate change scenarios shows significant loss of suitable habitat and possible disappearance of <i>P. obovatain</i> in South Korea after 2080 (Jeon et al., 2020).	medium confidence
Iran	Salvia hydrangea	A projected loss of habitat in the south-east of the range will not be compensated by the northward or upward elevational range migration (Ardestani and Ghahfarrokhi, 2021)	medium confidence
Patagonian, Argentina	Valerianacarnosa	Modelling for future climate scenarios projects a 22% loss of the suitable habitat (Nagahama and Bonino, 2020)	medium confidence
Western Ghats, India	Kokum Garcinia indica	Predictions of Climate change impact on habitat suitability indicate drastic reduction in the suitability by over 10% under RCP 8.5 for the year 2050 and 2070 (Pramanik et al., 2018)	medium confidence
Himalaya	Ophiocordyceps sinensis	A decline of the species is largely due to over harvesting but ecological modelling indicates that climate warming is also contributing to this decline (Hopping et al., 2018)	high confidence
Pacific islands	noni (Morindacitrifoli), naupaka (Scaevola spp.), kukui (Aleurites moluccana), and milo (Thespesia populnea)	May be less susceptible to climate change as they are fast growing, have high reproduction rates, grow at sea-level (and are often salt-tolerant) and have significant room for range shifts (Cavaliere, 2009).	Low confidence.

5.7.4.2 *Wild food*

5.7.4.2.1 Wild Food in the Arctic, North America, and Europe

Changes to the availability, abundance, access, and storage of wild foods associated with changing climate are exacerbating high rates of food insecurity (*high confidence*) (Ford, 2009; Beaumier and Ford, 2010; Herman-Mercer et al., 2019). Wild foods are central to the food systems of communities throughout the Arctic and sub-Arctic (Kuhnlein et al., 1996; Ballew et al., 2006; Kuhnlein and Receveur, 2007; Johnson et al., 2009) and play an essential role in people's physical and emotional health (CCP 6.2.5; 2.8) (*high confidence*) (Loring and Gerlach, 2009; Cunsolo Willox et al., 2012). Wild foods consumed in the Arctic and Northern regions include animals and a wide variety of plant foods (Wein et al., 1996; Ballew et al., 2006; Kuhnlein and Receveur, 2007). Wild foods contribute most of important nutrients in the diets of Northern and Arctic people (Johnson et al., 2009; Wesche and Chan, 2010; Kenny et al., 2018). However, the use of

traditional wild foods is declining across the region, lowering diet quality (Rosol et al., 2016). Indigenous 1 communities in the Arctic perceive climate change related impacts on traditional wild foods, and availability 2 and access to wild foods are forecast to continue to decline (Brinkman et al., 2016). Some communities hold 3 positive views of the new opportunities a warmer climate will bring, seeing them as a favourable trade-off 4 relative to the loss of some forms of subsistence hunting (Nuttall, 2009). Climate change is causing 5 ecological changes that impact Arctic wild food availability and abundance in many different ways, 6 including changes to breeding success, migration patterns, and food webs (Table 5.10, Markon et al., 2018). 7

8 9

10

11

12

13

14

15

Climate-change induced impacts of access to wild foods are also of concern in Arctic regions (high confidence). Coastal and inland communities of Alaska found that 60% of climate impacts on food security listed by hunters were related to access (Brinkman et al., 2016). Reduced duration, thickness and quality of sea ice are some of the most cited impacts of climate change on wild food consumption (Ford, 2009; Laidler et al., 2009; Downing and Cuerrier, 2011; Huntington et al., 2017; Nuttall, 2017; Fawcett et al., 2018; Ford et al., 2018; Markon et al., 2018). Lack of snowfall reduces and delays the ability to travel on the land using snowmobiles (Downing and Cuerrier, 2011), impacting safety of travel, time needed and costs of accessing wild foods (Cold et al., 2020).

16 17 18

19

20

21

22

23

Rising temperatures and humidity are also impacting wild food storage and increasing the risk of food-borne diseases (Cozzetto et al., 2013; Nuttall, 2017; Markon et al., 2018). Changes in air temperature and humidity can mean that whale and fish meat no longer dry properly, or meat may spoil before hunters can get it home (Downing and Cuerrier, 2011; Nuttall, 2017). Traditional permafrost ice cellars are no longer reliable (Downing and Cuerrier, 2011; Nyland et al., 2017; Herman-Mercer et al., 2019). Climate-related environmental change compounded with social, economic, cultural, and political change have had complex but overall negative impacts on wild foods (CCP 6.4, Lujan et al., 2018).

24 25 26

27

28

29

Communities across other (non-Arctic) parts of North America and Europe also report declining availability of wild foods with climate change among the perceived drivers for decline (medium confidence) (Table 5.10, Serrasolses et al., 2016; Smith et al., 2019a). Even when climate change may not always be the primary driver of loss of these wild food resources, climate may interact with other stressors to exacerbate loss of wild foods (Lynn et al., 2013; Reo and Parker, 2013).

30 31 32

33

34

35

36

37

38

5.7.4.2.2 Wild food in the arid and semi-arid environments

Wild foods are also impacted by climate change in arid and semi-arid landscapes around the world (medium evidence, high agreement) (Table 5.10). A number of wild species are important traditional foods of Indigenous Peoples or local communities across arid regions of North America (Messer, 1972; Kuhnlein and Calloway, 1977; Santos-Fita et al., 2012; Vinyeta et al., 2016), South America (e.g. Argentina, Ladio and Lozada, 2004; Altrichter, 2006; Eyssartier et al., 2011), Australia (Scelza et al., 2014), the Mediterranean basin (Hadjichambis et al., 2008; Powell et al., 2014), India and the Himalayas (Pingle, 1975; Gupta and Sen, 1980; Delang, 2006; Bhatt et al., 2017).

39 40 41

42

43

44

45

Wild foods such as baobab, shea and nere from plants and animal make an important contribution to diets and nutrition in arid and semi-arid regions of African (Boedecker et al., 2014; Leßmeister et al., 2015; Bélanger and Pilling, 2019) and are being impacted by climate change (Moseley et al., 2015; Sango and Godwell, 2015; Hitchcock, 2016) (see Chapter 9). There has been little published research on the impacts on climate change on wild food in arid regions of Australia, although Aboriginal elders in one report suggested that climate related changes are impacting wild food (Memmott et al., 2013).

46 47

5.7.4.2.3 Wild Food in tropical humid environments

48 49 Wild foods are important to many communities that live in and adjacent to humid tropical forests, but climate change impacts are mixed (Table 5.10, Dounias et al., 2007; Colfer, 2008; Powell et al., 2015; 50 Rowland et al., 2017; Reves-García et al., 2019).. In some humid tropical forest regions, bushmeat is 51 particularly important (Golden et al., 2011; Nasi et al., 2011; Fa et al., 2015; Powell et al., 2015; Rowland et 52 al., 2017). In humid tropical regions the impact of climate change on wild food availability, access and 53 consumption is currently unclear and research is limited. There are, however, important interrelationships 54 between climate change and wild food use in humid forests. For example, the loss of large mammals to 55 bushmeat consumption and global trade will likely slow the regeneration of tropical forests in which a large 56 number of tree species are dependent on large mammals for seed dispersal (Brodie and Gibbs, 2009). 57

Conversely, others argue that bushmeat provides local communities with an important incentive to support local maintenance of forest cover and thus carbon sequestration (Bennett et al., 2007).

Table 5.10: Observed and Predicted impacts of climate change on selected wild food species.

		inpacts of climate change on selected who rood species.	. 2
Region	Species	Observed and Projected Impacts of Climate Change	Assessment of Evidence and level of agreement
Arctic region	Ringed Seals (Pusahispida)	Drastic declines in population size and major changes in population structure (Hammill, 2009; Reimer et al., 2019); habitat (dependent on snow cover or ice breathing holes for lairs) will decline by approximately 70%, and significantly reduce survival rates of pups (Freitas et al., 2008).	high confidence
Arctic region	Bearded seal (Erignathus barbatus)	Climate change affect the availability and stability of at least 11 ice-associated species including Bearded seal. Potential impacts due to climate change will reduce available habitat for birthing (Moore and Huntington, 2008; Fink, 2017).	medium evidence, high agreement
Arctic region	Walrus (Odobenus rosmarus)	Declines in the climate-vulnerable Pacific walrus populations, induced by overharvesting (Taylor et al., 2018); however, the species is considered highly vulnerable to loss of sea ice (Lydersen, 2018). Possible diet changes (related to climate-induced changes in food-web) raise concernsabout the health of the population (Clark et al., 2019).	high confidence
Arctic region	Narwhal (Monodon monoceros)	The impacts of climate change on other sea ice-associated marine mammals are somewhat less clear (Moor et al., 2017). Climate change may threaten narwhal given their vulnerability to ice entrapment (Laidre and Heide-Jorgensen, 2005) and the narrow range of prey in their diet (Heide-Jørgensen, 2018). In Greenland hunters report that narwhal now frequent fjords and other areas where manoeuvring a boat is difficult (Nuttall, 2017)	low evidence, medium agreement
Arctic region	Beluga (Delphinapterus leucas)	Belugas are thought to be less sensitive to climate change than some other sea mammals but can perish in large groups from ice entrapment. Climate impacts likely increased human activity (noise) (O'Corry-Crowe, 2009). Changes in migrating timing have been documented (Hsiang et al., 2017).	low evidence, low agreement
Arctic region	Bowhead (Balaena mysticetus)	The movements of some whale species are linked to sea surface temperatures (Moore and Huntington, 2008; Chambault et al., 2018). Some whale hunting communities are now reporting that whales pass by at a time of year when launching boats is impaired by rough weather and poor sea ice conditions (Noongwook et al., 2007; Huntington et al., 2017).	medium confidence
Artic region	Other sea ice associated marine mammals (harp seal, hooded seal)	The impacts of climate change on other sea ice associated marine mammals are somewhat less clear (Moor et al., 2017).	low confidence
Arctic and Northern regions	Reindeer and caribou (Rangifer tarandus)	Large herbivores are highly dependent on their food sources such as mosses, lichens and grasses which are sensitive to climate change (Istomin and Habeck, 2016). Combined impacts of climate change and other interrelated factors suggest significant declines in caribou and reindeer populations, although to varying extents from one population to another (Kenny et al., 2018; Mallory and Boyce, 2018).	medium confidence

		Warming has led to increased plant productivity and associated increases in body mass of some reindeer populations (Albon et al., 2017; Mallory and Boyce, 2018).	
		Increasing primary production, warming will also change the plant composition, leading to increases in woody / shrubby vegetation which will have negative nutritional consequences for caribou and reindeer (Elmendorf et al., 2012; Mallory and Boyce, 2018). The loss of lichens, a key winter food source, due to increased wildfire or replacement by grasses and herbs that die back in the winter, may also be detrimental to caribou and reindeer, although there is not currently consensus on this among experts (Mallory and Boyce, 2018).	
		Rain on snow and icing events during winter, which are predicted to become more frequent, have been documented to lead to large increases in arctic herbivore mortality because they create an ice barrier making access to food more difficult (Putkonen and Roe, 2003; Tyler, 2010; Stien	5
		et al., 2012; Hansen et al., 2013; Forbes et al., 2016). Rain on snow events may also impact reproductive success, although recent research suggests this relationship in not straight forward (Douhard et al., 2016).	
		Increased summer insect harassment is also predicted to increase and further stress large herbivores both by the additional parasitic load and by decreasing the amount of time spent grazing as animals seek to outrun pests (Mallory	
		and Boyce, 2018).	
		Finally, many caribou and reindeer populations rely on sea and freshwater ice to facilitate their movement and migration: loss of ice may make some populations no longer viable (Mallory and Boyce, 2018).	
Arctic and Northern regions	Moose (Alces) alces)	The distributional changes of Rangifer populations might be affected by the range expansions and the northward expansion of moose (Mallory and Boyce, 2018). This is due	medium confidence
		to increases in productivity on the tundra and more frequent wildfire activity resulted to improve habitat quality for moose in the northward.	
North America	Geese (Branta canadensis, Answer spp., Branta spp.)	Phenological mismatch develops between the berries and migration timing may mean that Canadian geese no longer stop near some communities (Downing and Cuerrier, 2011).	medium confidence
Arctic and Northern regions	Berries (Vaccinium spp., Rubus spp. and others)	Berries are among the most important and widely consumed wild foods of plant origins in Arctic and northern regions (Vaara et al., 2013; Hupp et al., 2015; Boulanger-Lapointe et al., 2019).	high confidence
		Berry production will be impacted by climate change, including snow cover, rainfall, soil moisture, air temperature, and availability of insect pollinators (Herman-Mercer et al., 2020) and possible risk from sea-level-rise associated soil salinization (Cozzetto et al., 2013).	
		Increased growth of woody shrub vegetation, driven by increased temperatures, can also make moving across the land move difficult, impairing access to berry patches (Boulanger-Lapointe et al., 2019). Conversely, a recent modelling experiment suggested that the >2 °C warming experienced by Arctic communities over the past three	

		decodes has had minimal impact on account to 11	
		decades has had minimal impact on overall trail access (Ford	
		et al., 2019).	
		To A11	
		In Alaska, communities perceive berry abundance as	
		declining and/ or becoming more variable (Kellogg et al.,	
		2010; Hupp et al., 2015). In a Gwich'in community in	
		Canada, Parlee and Berkes (2005) recorded that local women	
		perceived climate change, especially extreme weather events	
		as the greatest risk to traditional berry patches (cranberry,	
		blueberry, and cloudberry).	
		The expansion of trees and shrubs may cause shading and	
		negatively impact the productivity of berry plants (Downing	
		and Cuerrier, 2011; Lévesque et al., 2012).	
		D	
		Berries are predicted to be increasingly susceptible to	
		negative impacts of invasive species (which compete for	,60
		pollinators) as climate change progresses (Spellman and	
		Swenson, 2012) and infections (Turner and Clifton, 2009).	
		Suitable area of Huckleberry (<i>Vaccinium membranaceum</i>)	
		would shrink by 5–40% by the end of the 21st century	
		(Prevéy et al., 2020).	7
		Dhanalagical shifts are also important Many communities	
		Phenological shifts are also important. Many communities report changes in phenology including failed ripening or "all	
		of the berries are ripening at the same time." (Turner and	
		Clifton, 2009; Herman-Mercer et al., 2020). Competition	
		with growing populations of geese is viewed by many	
		communities to be an important threat to berry harvesting.	
		(Boulanger-Lapointe et al., 2019). In Labrador, Canada	
		report that changes in permafrost, vegetation, water, and	
		weather have had an impact on cloudberry (bakeapple)	
		productivity, phenology, and patch fragmentation. Moreover,	
		changes in summer settlement patterns (which are now	
		farther from berry patches) are making it more difficult for	
		people to respond to variations in growth and timing	
		(Anderson et al., 2018).	
		In Montana, USA, Crow Nation elders have noted that many	
		of their important berry resources have been impacted by	
		climate change, either because they bud earlier and are then	
		vulnerable to cold snaps, or the timing of fruit production	
	1 \	has changed (with many now ripening at the same time)	
		(Doyle et al., 2013). Similarly, the Wabanaki Nations in	
()		Maine and Eastern Canada worry that climate change will	
	くと	impact berry resources already under pressure from	
		dwindling territory and pollution (Lynn et al., 2013).	10.1
North America	Salmon	Indigenous communities in Washington State, USA report	Medium
(Washington	(Salmonidae)	devastation of their salmon fishery due to loss of glacial run	confidence
State, USA)		off and associated warming river and stream temperatures;	
-		potential damage to shellfish resources due to sea level rise	
		and ocean acidification (Lynn et al., 2013). The Karuk	
		people in California have also experienced losses in salmon	
Nonth A	A	(Lynn et al., 2013; Vinyeta et al., 2016).	
North America	Acorns form	In the arid south-west of the USA, wild foods are less widely	
(California)	oak trees	consumed today, but their revitalization is important to	
	(Querus)	identity and well-being of many Indigenous people. The	
		Karuk people of the Klamath River in California have	
		experienced an almost complete loss of two key traditional	
		wild foods: salmon and acorns, foods which once made up	
		50 % of a traditional Karuk diet (Lynn et al., 2013; Vinyeta	
		et al., 2016), as well as huckleberry (Vinyeta et al., 2016).	
		Using regional climate models, Kueppers (2005) showed a	

	1		
		major reduction in the range of two species of oak in	
		California that are used in traditional diets. Increasing	
		frequency of severe fires in the western United States	
		threaten a number of traditional wild food resources,	
		especially acorns (Vinyeta et al., 2016).	
North America	Wild rice	Significant reductions in wild rice area in Great lakes	high confidence
	(Zizania spp.)	havebeen associated with mining, dams, and other activities	
	(Zizimu spp.)	but climate change may lead to further reductions (Cozzetto	
		et al., 2013; Lynn et al., 2013)	
North America	Camas tuber	Historic changes in fire regimes, linked to changes in	medium
North America	(Camassiaquam	climate, are believed to have altered availability of the	confidence
			conjiuence
	ash)	important Camas tuber (<i>Camassiaquamash</i>) (Lepofsky et al., 2005).	
N	Wanata tulan		J:
North America	Wapato tuber	The aquatic Sagittaria latifolia (the roots of which are	medium
	(Sagittaria	consumed by Indigenous groups across North America) is	confidence
	latifolia)	vulnerable to both water salinity and temperature (Delesalle	
		and Blum, 1994)	
North America	Springbeauty	Claytonia lanceolata is particularly vulnerable to changes in	medium
	(Claytonia	snow melt and other climatic changes due to advancement in	confidence
	lanceolate)	the flowering (Renner and Zohner, 2018).	
North America	Seaweed	In British Columbia, Canada, Gitga'at elders note that the	low confidence
	(Porphyraabbot	ripening of an important edible seaweed)
	tiae; among	(Porphyraabbottiae) rarely coincides with weather and	
	others)	needed to process in the traditional way (drying on rocks and	
	,	then ripening and re-drying) (Turner and Clifton, 2009).	
Africa	Baobab	Baobab is thought to be vulnerable to climate change	low confidence
	(Adansonia	because it is long-lived, can take up to 23 years to start	J
	digitata)	fruiting and leaf harvesting is often so intensive that it	
	uigitata)	depresses fruit production. Modeling study using different	
		records model shows the percentage of present distribution	
		predicted to be suitable in the future ranged varied from 5%	
		to 91% (Sanchez et al., 2011).	
		10 9170 (Sanchez et al., 2011).	
Africa	Chan (Vitallania	Chan (Vitallania navadana) was aynandad thuayah human	Limited
Airica	Shea (Vitellaria	Shea (Vitellaria paradoxa), was expanded through human	
	paradoxa)	intervention and is linked to human migration; fruit traits	evidence,
		such as fruit size and shape, pulp sweetness, and kernel fat	medium
		content are determined both by temperature and rainfall, as	agreement
		well as human selection for preferred traits (Maranz and	
		Wiesman, 2003). There is limited and conflicting evidence	
		of the impacts of climatic conditions and future projected	
	V/	climate variations on <i>V. paradoxa</i> (Tom-Dery et al., 2018).	
		Mixed evidence of the impact of climate and rainfall on fruit	
		production and timing is reported (Tom-Dery et al., 2018).	
		Fruit production was negatively correlated with mean annual	
		temperature and positively correlated with annual rainfall	
		(Bondé et al., 2019).	
North Africa	Argan (Argania	Climate change projections suggest a 32% decrease in	medium
(Morocco)	spinosa)	habitat suitable for <i>Argania spinosa</i> under some scenarios	confidence
		(Alba-Sánchez et al., 2015; Moukrim et al., 2019).	<i>y</i>
Asia (Nepal)	Fruit species	In Nepal, Thapa (2015) report phenological changes in semi-	Limited
- 1212 (1 (pu 1)	and vegetables	domesticated fruit species, as well as decreased availability	evidence,
	(e.g., Asparagus	of a number of wild plants that can be consumed as	medium
	racemosus,	vegetables.	agreement
	Urticadioica).	105040100.	agreement
Worldwide,	Mushrooms	Wild mushrooms production (including truffles) is closely	high confidence
most important	IVIUSIII OOIIIS	linked to climate factors including temperature and	nigh conjidence
in Europe and		precipitation as well tree growth and carbohydrate	
Asia		production (Tahvanainen et al., 2016). Some species are	
		sensitive to high temperatures (Büntgen et al., 2012; Le	
		Tacon et al., 2014; Ágreda et al., 2015; Bradai et al., 2015;	
		Taye et al., 2016; Alday et al., 2017; Karavani et al., 2018;	
		Büntgen et al., 2019; Thomas and Buntgen, 2019). Models	

		for some varieties suggest "declines of 78–100% in European truffle production are likely for 2071–2100" (Thomas and Buntgen, 2019). For some species in norther Europe, the season is expanding (starting earlier and/or ending later), likely linked to warming (Büntgen et al., 2012; Le Tacon et al., 2014; Ágreda et al., 2015; Bradai et al., 2015; Taye et al., 2016; Alday et al., 2017; Karavani et al., 2018; Büntgen et al., 2019; Thomas and Buntgen, 2019). Matsutake mushroom (<i>Tricholoma matsutake</i>), highly prized in China, is sensitive to timing and amount of precipitation	
		and temperature (Yang et al., 2012), and suitable habitat for this species is predicted to significantly decrease and highly suitable habitat would nearly disappear under various climate change scenarios (Guo et al., 2017).	
North America (California)	Acorns, nuts and berries and other fire- dependant wild foods	Low intensity traditional burning practices increased pyrodiversity (Vinyeta et al., 2016). Climate change will exacerbate the risks posed by exotic pathogens that attack oak species and further reduce access to acorns, as well as other foods founds in oak ecosystems (Voggesser et al., 2013).	high confidence
South America (Amazon region)	Aguaje, (Mauritia felxuosa), Brazilian nut (Bertholletiaexc elsa) fishing and hunting in general	Local communities perceived a lower yield of aguaje Hofmeijer et al. (2013) due to drought. Another study from the Colombian Amazon wild food use was reported to be vulnerable to extreme climate events which impact species migration patterns or restrict access to fishing and hunting rounds (Torres-Vitolas et al., 2019). In some humid regions the range of some wild food species may be extended by climate change, such as the Brazilian nut (Bertholletiaexcelsa) (Thomas et al., 2014).	
Small Islands (Papua New Guinea)	Sweet potato	Increases in the El Niño Southern Oscillation was associated with drought which increased sweet potato losses (Jacka, 2016) in highlands humid forest.	Limited evidence, medium agreement
Australasia (Australia)	General wild foods	Aboriginal communities in North Queensland, a humid tropical region of northern Australia reported some climate impacts on wild foods, however primarily for marine resources and those found in dry forest ecosystems (McIntyre-Tamwoy et al., 2013).	Limited evidence, medium agreement
Asia (Indonesia)	Sago (Metroxylon sagu)	People in a sago-dependent community in Papua Indonesia viewed climate variation as less important than other factors (logging, mining, infrastructure), but still expressed concerns about salinity of water supplies, floods, and reduced hunting success (Boissière et al., 2013).	Limited evidence, medium agreement

5.8 Ocean-based and Inland Fisheries Systems

The livelihoods of 10 to 12 percent of the world's population depend on fisheries and aquaculture (FAO, 2020c). Globally, fish provide more than 3.3 billion people with 20 % of their average per capita intake of animal proteins, reaching 50 % or more in countries such as Bangladesh, Cambodia, The Gambia, Ghana, Indonesia, Sierra Leone, Sri Lanka, and several Small Island Developing States (FAO, 2020c). Between 1961 and 2017, the average annual apparent global food fish consumption increased (3.1% per year; from 9.0 kg per person in 1961 to 20.5 kg in 2018), exceeding the rate of increase in consumption of meat from all terrestrial animals combined (2.1% annually, currently around 40 kg per person) (FAO, 2020d). Fish are a rich source of protein and specific vitamins and minerals (Khalili Tilami and Sampels, 2018), and are an essential food source in regions in need of nutritious, affordable food (Thilsted et al., 2016; FAO et al., 2018; Hicks et al., 2019; Cross-Chapter Box MOVING PLATE this Chapter).

Overall capture fishery production has remained relatively static since the 1990s, reaching 96.4 million tons 1 in 2018, with over 87% of the production coming from marine environments and the rest from inland 2 fisheries (FAO, 2020c). Finfish represent 85% of global marine seafood production, with small pelagic fishes 3 (anchovies, sardines, and herrings) as the major contributor. Almost 60% of the total global marine catches 4 come from China, Peru, Indonesia, the Russian Federation, the United States of America, India, Viet Nam, 5 Japan, Norway, and Chile (FAO, 2020c). Inland fisheries are found on every continent other than Antarctica 6 and provide 158 million people the equivalent of all dietary animal protein (McIntyre et al., 2016). Inland 7 production accounted for 12 million tons in 2018, with nearly 70% of capture from low-income Asian and 8 African countries (Harrod et al., 2018a). 9

10 11

12

13

14

The aquaculture and fisheries' share of GDP varies mostly from 0.01 to 10 percent (Cai et al., 2019), but the relative importance in countries' economies and welfare is greater in several low-income countries, especially in many African and Pacific Island states. Approximately 60 million people are directly employed along in fisheries value chains, from harvesting to distribution (Vannuccini et al., 2018), around 95% of those are in small-scale fisheries of low and middle-income countries, and almost half of them are women.

15 16 17

5.8.1 Observed Impacts

18 19

20

21

22

23

24

25

26

27

28

29

30

31

32

33

34

35

36

37

Ocean systems are already facing significant impacts of climate change. At the ocean surface, temperature has on average increased by 0.88 [0.68-1.01] °C from 1850-1900 to 2011-2020 (Fox-Kemper et al., 2021; Gulev et al., 2021). Marine heatwaves have increased in frequency over the 20th century, with an approximate doubling since the 1980s (high confidence), and their intensity and duration have also increased (medium confidence) (IPCC, 2021, Box 9.2). In the Northeast Pacific, for example, an intense and longlasting marine heatwave during 2013 to 2015 bridged to the strong 2015-2016 El Niño (Tseng et al., 2017) resulted in over five years of warmer-than-normal temperatures affecting the migration, distribution and abundance of several marine species, including fisheries resources (Cornwall, 2019; Jiménez-Quiroz et al., 2019). The surface open ocean pH has declined globally over the last 40 years by 0.003–0.026 pH per decade (virtually certain), and a decline in the ocean interior pH has been observed in all ocean basins over the past 2–3 decades (high confidence) (Gulev et al., 2021). The ocean is losing dissolved oxygen (very likely) in the range of 0.5-3.3% between 1970 and 2010 for the 0-1000 m depth stratum (Bindoff et al., 2019; Canadell et al., 2021), salt content is being redistributed (very likely) (Liu et al., 2019a; Gulev et al., 2021), and vertical stratification is increasing (virtually certain) (HLPE, 2017a; Fox-Kemper et al., 2021; Ranasinghe et al., 2021). There is high confidence that all these new physical, chemical, and biological conditions affect marine organisms' physiology, distribution, and ecology, with an overall shift in biomass and species composition affecting ecosystem structure and function (Chapter 3). Under climate change, freshwater ecosystems are highly exposed to eutrophication, species invasion, and rising temperatures (Lynch et al., 2016; Hassan et al., 2020). Major threats to wetland fisheries include water stress, sedimentation, weed proliferation, sea-level rise, and loss of wetland connectivity (Naskar et al., 2018).

38 39 40

41

42

43

44

45

46

47

48

49

50

51

52

53

54

55

56

Changes in aquatic ecosystems directly affect humans by altering livelihood, cultural identity and sense of self, and seafood provision, quality, and safety. The state of marine fishery resources has continued to decline, with the proportion of fish stocks at biologically unsustainable levels of exploitation increasing from 10 percent in 1974 to 34.2 percent in 2017 (FAO, 2020d). There is medium confidence that fisheries production declines in different world regions can be partly attributed to climate change, along with overfishing and other socio-economic factors. It has been estimated that, from 1930 to 2010, the amount of fish that can be sustainably harvested from several marine fish populations has decreased by 4.1% globally due to ocean warming, with some regions (East Asian Marginal Seas, the North Sea, the Iberian Coast, and the Celtic-Biscay Shelf), experiencing losses of 15-35% (Free et al., 2019). There is regional variation such as redistribution of fishing grounds, due to climate-induced fish species migrations (Cross-Chapter Box MOVING PLATE this Chapter). In Tanzania, for example, most small-scale fishers (75 %) have reported shifting fishing grounds from nearshore to offshore areas during the last decade, due to perceived combined effects of overfishing and environmental impacts (Silas et al., 2020). Observed impacts in some inland aquatic systems indicate substantial productivity reductions (medium confidence). For example, sustained warming in Lake Tanganyika during the last ~150 years has affected the biological productivity by strengthening and shallowing stratification of the water column (Cohen et al., 2016). Still, over 60% of the published reports on directly observed impacts of climate change on freshwater biota are on salmonids in

North America and Europe, highlighting significant literature gaps for other fish species and regions (Myers et al., 2017a).

There is *low confidence* in climate change affecting the nutritious value of seafood. Contrasting evidence suggests that ocean warming and acidification could be altering the nutritional quality of commercial mollusks, primarily by reducing healthy fatty acids content (Tate et al., 2017; Ab Lah et al., 2018; Lemasson et al., 2019); but Coleman (2019) found no significant changes in a widely distributed coastal fish species.

In terms of food safety, there is *high confidence* that climate change increases the trends in seafood consumption related illnesses due to biological agents such as algae-produced toxins, Ciguatera, and *Vibrio* (Cross-Chapter Box ILLNESS in Chapter 2, Sections 5.11 and 5.12). Increased surface water warming changes the occurrence, intensity, species composition, and toxicity of marine and freshwater algae and bacteria, and expansion to areas where they had not been reported before (Botana, 2016; McCabe et al., 2016; Griffith et al., 2019). There is *limited evidence* suggesting that risks linked to the bioaccumulation of chemicals are also of concern, such as neurotoxic methilmercury (MeHg) and heavy metals, due to water quality and trophic changes induced by climate change (Shi et al., 2016; Schartup et al., 2019).

5.8.2 Assessing Vulnerabilities

In the absence of adaptive measures, climate-induced changes in the abundances and distributions of fish will impact the provision, nutrition, livelihood security of many people (*high confidence*) as well as regional and global trade patterns (*medium confidence*).

5.8.2.1 Food security: provision and nutrition

The importance of seafood in food security and nutrition is increasing, largely due to its contribution as high-quality food (*high confidence*) (Hicks et al., 2019), as seafood contains unique long-chain polyunsaturated fatty acids (LC-PUFAs) and highly bioavailable essential micronutrients—vitamins (A, B and D) and minerals (calcium, phosphorus, iodine, zinc, iron, and selenium). These compounds, often not readily available elsewhere in diets, have beneficial effects for adult health and child cognitive development (HLPE, 2014). Changes in marine and freshwater fish production can have significant consequences for human nutrition (Colombo et al., 2020). These changes are of particular concern in regions with few nutrition alternatives, such as low-income countries in Africa, Asia, Australasia, and Central and South America (*high confidence*) (Ding et al., 2017; Kibria et al., 2017).

Freshwater ecosystems that support most inland fisheries are under continuing threat from changes in land use, water availability and pollution and other pressures that will be exacerbated by climate change (*high confidence*) (Section 4.3.5). Declines in dissolved oxygen in freshwater are 2.75 to 9.3 times greater than observed in the world's oceans (Jane et al., 2021). These systems have a relatively low buffering capacity and are therefore more sensitive to climate-related shocks and variability (Harrod et al., 2018b). Freshwater faunae are projected to be highly vulnerable; in the tropics because organisms are closer to approaching their thermal physiological limits and in the northern hemisphere (30-50°N) because the rate of temperature change is faster (Comte and Olden, 2017). The worldwide spatial confluence of productive freshwater fisheries and low food security highlights the critical role of rivers and lakes in providing locally sourced, low-cost, nutritious food sources (McIntyre et al., 2016).

Deltas and other wetland fisheries are extremely vulnerable to climate change and home to a large and growing proportion of the world's population. In India, Ghana, and Bangladesh, where three of the most populated Deltaic systems are located, subsistence fisheries provide 12 to 60% of the animal protein in people's diets (Lauria et al., 2018).

The concern over aquatic food products' safety due to climate change is increasing (*high confidence*). A strong positive relationship exists between specific bacterial growth rates and temperature, including pathogenic species of the genus *Vibrio*, *Listeria*, *Clostridium*, *Aeromonas*, *Salmonella*, *Escherichia*, and others, whose distributional area is expanding with changing climate conditions (Cross-Chapter Box ILLNESS in Chapter 2, Section 5.12.1).

5.8.2.2 Social vulnerabilities, including gender and marginalized groups and cultural services

There is *high confidence* that climate change is and will continue to be a threat to the livelihood of millions of fishers, with the most vulnerable being those with fewer opportunities and less income (Barange and Cochrane, 2018); Section 3.4.3. The social vulnerability can differ largely between locations, even between relatively close coastal or inland communities (Bennett et al., 2014; Maina et al., 2016; Ndhlovu et al., 2017; Martins et al., 2019) and among inhabitants within a location, depending on factors such as access to other economic activities, education, health, adults in the household, and political connections (*high confidence*) (Senapati and Gupta, 2017; Abu Samah et al., 2019; Lowe et al., 2019).

Indigenous coastal communities consume 1.5 million to 2.8 million metric tonnes of fish per year (about 2% of global yearly commercial marine catch), and reach a per capita consumption estimated to be 15 times greater than that of non-Indigenous country populations (Cisneros-Montemayor et al., 2016). There is *high confidence* that some Indigenous fishing communities are particularly vulnerable to climate change through a reduced capacity to conduct traditional harvests because of limited access to, or availability of, fish resources (Weatherdon et al., 2016), with consequences that include dietary shifts with significant nutritional and health implications (Marushka et al., 2019), displacement and loss of cultural identity (Sullivan and Rosenberg, 2018) and loss of social, economic, and cultural rights (Finkbeiner et al., 2018). Areas of high risk for Indigenous Peoples include the Arctic, coastal communities with a high dependency on marine and freshwater fisheries, and small island states and territories (Finkbeiner et al., 2018; Hanich et al., 2018, CCP6.2.5.1).

Women play a crucial role along the entire fisheries value chain, providing labour force in industrialized and small-scale fisheries all around the world (FAO, 2020d). For small-scale fisheries alone, women represent about 11% of the labour force, and their activity is generally in subsistence fisheries, highlighting their role in household food security (Harper et al., 2020). In general, gendered division of labour tend to cause lower salaries for women and different perception and experience of risk to climate change impacts (*high confidence*) (Lokuge and Hilhorst, 2017).

5.8.2.3 Management, economic and geopolitical vulnerabilities

Local, national, regional, and international fisheries are mostly underprepared for geographic shifts in marine animals driven by climate change over the coming decades (*high confidence*) (Pinsky et al., 2018; Oremus et al., 2020; Pinsky et al., 2020). With fisheries distribution changes, sometimes into areas dedicated to different historical uses or new ventures, the current management regimes will face constraining legal frameworks (Farady and Bigford, 2019; Pinsky et al., 2020), which will demand interventions in the form of policies, programs, and actions, at multiple scales.(Cross-Chapter Box MOVING PLATE this Chapter). Coordinated fisheries management can substantially expand capacity to respond to a changing climate (Pinsky et al., 2020), but a great deal of political will, capacity building, and collective action will be necessary (*high confidence*) (Teslic' et al., 2017; Burden and Fujita, 2019; Section 5.8.4).

Today, approximately half the world's population (~4 billion out of 7.8 billion people) are assessed as being currently subject to severe water scarcity for at least one month per year (*medium confidence*) (Box 4.1), and freshwater inland fisheries are particularly vulnerable as they are given lower priority for water resources than other sectors (*high confidence*). In some cases, this situation results in the total loss of freshwater fisheries. Examples include diversion of water for agriculture, shifts from food provision to recreational fisheries, conserving biodiversity, and the requirement for high-quality water for drinking water supply (Section 5.13, Harrod et al., 2018a).

There is *high confidence* that climate change increases the risk of conflicts due to the redistribution of stocks and their abundance fluctuations, with subsequent impacts on resource sharing (Spijkers and Boonstra, 2017; Pinsky et al., 2018; Spijkers et al., 2018; Mendenhall et al., 2020; Pinsky et al., 2020). High vulnerability and lack of adaptive capacity to climate change impacts (including fisheries-dependent livelihoods, attachment to place, and pre-existing tensions) increase the risk of conflicts, including among fishery area users and authorities (Ndhlovu et al., 2017; Shaffril et al., 2017; Spijkers and Boonstra, 2017; Mendenhall et al., 2020). Similarly, shifts in the distribution of transboundary fish stocks under climate change alter the current

sharing of resources between countries and create conflicts as well as new opportunities (Cross-Chapter Box MOVING PLATE this Chapter, Spijkers and Boonstra, 2017; Pinsky et al., 2018).

2 3 4

1

5.8.3 Projected Impacts

5

7

8

9

10

11

12

13

14

15

16

17

18

19

20

21

22

23

24

25

26

27

28

29

30

31

32

33

34

35

36

There is *medium confidence* that climate change will reduce global fisheries' productivity (Section 3.4.4.2.3), with more significant reductions in tropical and sub-tropical regions and gains in the poleward areas (Bindoff et al., 2019; Oremus et al., 2020). Through an ensemble of marine ecosystem models and earth system models, mean global animal biomass in the ocean has been estimated to decrease by 5% under the Representative Concentration Pathway (RCP)2.6 emissions scenario and 17% under RCP8.5 by 2100, with an average decline of 5% for every 1°C of warming (Lotze et al., 2019), affecting food provision, revenue distribution, and potentially hindering the rebuilding of depleted fish stocks (Britten et al., 2017). The projected declining rates result in a 5.3-7% estimated global decrease in marine fish catch potential by 2050 (Cheung et al., 2019), particularly accentuated in tropical marine ecosystems and affecting many low-income countries (Barange and Cochrane, 2018; Bindoff et al., 2019; Cross-Chapter Box MOVING PLATE this Chapter). Projections indicate that by 2060 the number of exclusive economic zones (EEZ) with new transboundary stocks will increase to 46 under strong mitigation RCP2.6, and up to 60 EEZs under the RCP8.5 greenhouse gas emissions scenario (Pinsky et al., 2018). Similarly, by combining six intercompared marine ecosystem models, (Bryndum-Buchholz et al., 2019) projected that under the RCP8.5 scenario a total marine animal biomass decline of 15%-30% would occur in the North and South Atlantic and Pacific, and the Indian Ocean by 2100. In contrast, polar ocean basins would experience a 20%-80% increase. In the eastern Bering Sea, simulations based on RCP8.5 predict declines of pollock (>70%) and cod (>35%) stocks by the end of the century (Holsman et al., 2020). Temperate tunas (albacore, Atlantic bluefin, and southern bluefin) and the tropical bigeye tuna are expected to decline in the tropics and shift poleward by the end of the century under RCP8.5, while skipjack and yellowfin tunas are projected to increase abundance in tropical areas of the eastern Pacific but decrease in the equatorial western Pacific (medium confidence) (Erauskin-Extramiana et al., 2019). In the western and central Pacific, redistribution of tropical tuna due to climate change is projected to affect license revenues from purse seine fishing and shift more fishing into high seas areas (Bell et al., 2018a; Table 15.5). For the east Atlantic, observational evidence indicates that not only will tuna distribution change with temperature anomalies, but also fishing effort distribution (Rubio et al., 2020a). There is *medium confidence* that climate change will create new fishing opportunities when exploited fish stocks shift their distribution into new fishing regions in enclosed seas, such as the Mediterranean and the Black Sea (Hidalgo et al., 2018; Pinsky et al., 2018). However, in general, where land barriers constrain the latitudinal shifts, the expected impacts of climate change are population declines and reduced productivity (high confidence) (Oxenford and Monnereau, 2018). Besides direct impacts on the abundance of fisheries-targeted species, climate-change-induced proliferation of invasive species could also affect fishery's productivity (low confidence) (Mellin et al., 2016; Goldsmith et al., 2019).

373839

40

41

42

43

44

45

46

47

48

49

50

51

52

53

54

55

Shifting marine fisheries will affect national economies (high confidence) (Bindoff et al., 2019). It has been suggested that without government subsides, fishing is already non-profitable in 54% of the international waters (Sala et al., 2018). Projections are that Fishing Maximum revenue potential from landed catches will decrease further by 10.4% (±4.2%) by 2050 relative to 2000 under RCP8.5, close to 35% greater than the decrease projected for the global maximum catch potential (7.7% ±4.4%); (Lam et al., 2016). The global revenue potential loss for that period ranges from USD 6-15 billion (depending on the model), but impacts may be amplified at the regional scale for fisheries-dependent and low-income countries. The maximum revenue potential percentage decrease in the EEZ under RCP8.5 is estimated to be over 2.3 times larger than that of the high seas (Lam et al., 2016). Ocean acidification is also expected to drive large global economic impacts (medium confidence) (Cooley et al., 2015; Fernandes et al., 2017; Macko et al., 2017; Hansel et al., 2020), and there is high confidence that the integrated economic consequences of all interacting climate change-related factors would result in even larger losses. Changes in the frequency and intensity of extreme events will also alter marine ecosystems and productivity. Marine heatwaves can lead to severe and persistent impacts, from mass mortality of benthic communities to decline in fisheries catch (IPCC, 2021, Box 9.2). These events have very likely doubled in frequency between 1982 and 2016 and have also become more intense and longer (Smale et al., 2019; Laufkotter et al., 2020); for all future scenarios Earth System Models project even more frequent, intense, and longer-lasting marine heatwaves (Eyring et al., 2021; IPCC, 2021, Box9.2).

In addition to temperature and water availability stress, climate change will bring new water quality challenges in freshwater systems, including increased dissolved organic carbon and toxic metal loads (high confidence) (Chen et al., 2016). Harrod et al. (2018a) found that the two major inland fishery producers (China and India) will face significant stress in the future, a large group of countries that produce around 60 percent of total yield is projected to face medium stress, and a small group of 17 countries has the least severe repercussions (medium confidence). Climate warming may enhance northward colonization of water bodies of commercial freshwater species in the Arctic, where there are few ecological competitors (medium confidence) (Campana et al., 2020), but at the same time may also accentuate the age-truncation effect of harvesting, elevating the population's vulnerability to environmental perturbations (Smalås et al., 2019). Detailed information on many of the most important inland fisheries is limited.

In terms of food safety, major concerns linked to climate change include the continued trend of increasing Harmful Algal Blooms (HABs), and the quantity of pollutants reaching aquatic systems (Box 3.3; section 5.11).

5.8.4 Adaptation

Adaptation options in land and aquatic-based culturing food production systems include both governance actions and changes in the factors of production (Section 5.4.4, 5.5.4, Reverter et al., 2020). In contrast, adaptation options in fisheries are primarily concentrated in the socio-economic dimension, especially governance and management (Brander et al., 2018; Holsman et al., 2019), and given the scale of the problem, there are relatively few intentional, well-documented examples of implemented tactical responses (Bell et al., 2020).

The proportion of fisheries operating at levels that are considered biologically unsustainable by the FAO has increased from 10% in 1974 to 34.2% in 2017 (FAO, 2020d). There is *high confidence* that reducing stresses on marine ecosystems reduces vulnerability to climate change and augments resilience (Barange, 2019; Woodworth-Jefcoats et al., 2019; Ogier et al., 2020). Specifically, overfishing is the most critical non-climatic driver affecting the sustainability of fisheries, and therefore improving management could help rebuild fish stocks, reduce ecosystem impacts, and increase the adaptive capacity of fishing (*high confidence*); (Barange, 2019; Das et al., 2020). Pursuing sustainable fisheries practices under a low emissions scenario would decrease risk by 63%; in contrast, under the most extreme RCP 8.5, both profit and harvest decline relative to today even under the most optimistic assumptions about global fisheries management reforms (Gaines et al., 2018; Sumaila et al., 2019; Free et al., 2020).

One adaptation strategy in the fishing sector is developing the capacity to recognize and respond to new opportunities that might arise from climate change by establishing a policy and planning setting that augments the fishers' flexibility to change target species of fisheries or even engage in different productive activities. A key element would be the design and implementation of management schemes that consider flexible permits, sharing quotas, rethinking boundaries, and reference points in response to system changes (Brander et al., 2018; Cross-Chapter Box MOVING PLATE this Chapter). Large-scale distribution and productivity changes of commercial fish species will demand the ability to implement cooperative fishing strategies (Cisneros-Montemayor et al., 2020; Østhagen et al., 2020), and adjust multi-lateral treaties and other legal instruments used for managing shared transboundary ecosystems (Butler et al., 2019; Cross-Chapter Box MOVING PLATE this Chapter).

There is *high confidence* that making climate change and adaptive capacity a mainstream consideration in global, regional, environmental, and fisheries governance structures can improve the response capacity to ocean change (Gaines et al., 2018; Bindoff et al., 2019; Holsman et al., 2020; Ojea et al., 2020). For example, spatial management that includes strategies such as Territorial Use Rights for Fishing (TURFs), Locally Managed Marine Areas (LMMAs) and customary tenure is an approach that has climate change adaptation potential in small-scale fisheries but will require adjustments in governing and managing institutions that allow them to be more dynamic and flexible (Le Cornu et al., 2018). In regions where some of these measures have already been tested, institutional, legal, financial, and logistical barriers to successful adaptation have been encountered, such as market failures stemming from uncertainty around new or emerging species, or policy barriers derived from the fact that the creation of scientific information needed to change regulations is likely slower than the pace of changes in stocks (Peck and Pinnegar, 2018).

Adaptation capacity is limited by the financial capacity of some countries (Bindoff et al., 2019). For example, in West African fisheries, adaptation costs associated with replacing the loss of coastal ecosystems and productivity is estimated to require 5–10% of countries' Gross Domestic Product (Zougmoré et al., 2016). For Pacific Islands and Coastal Territories, fisheries adaptation will require significant investment from local governments and the private sector (Rosegrant et al., 2016), and reducing dependence on or finding alternatives to vulnerable marine resources (Johnson et al., 2020; Mabe and Asase, 2020).

Adaptive capacity is strongly associated with social capital (i.e., the networks, shared norms, values, and understandings that facilitate co-operation within or among groups) (high confidence) (Stoeckl et al., 2017; D'agata et al., 2020) and depends on to what extent are stakeholders aware of climate change and their perception of risk (Ankrah, 2018; Martins and Gasalla, 2018; Chen, 2020). Improving information flows allows for a more efficient co-management implementation (medium confidence) (Vasconcelos et al., 2020). Utilization of local and Indigenous knowledge has the potential to facilitate adaptation (Bindoff et al., 2019), not only because it represents actual experiences and autonomous adaptations, but also because it facilitates reaching shared understanding among stakeholders and adoption of solutions. Challenges to hybridizing local ecological knowledge and scientific knowledge include differences in stakeholder or governance perceptions about the validity of each knowledge set and issues of expertise and trust (Harrison et al., 2018). Engaging Indigenous Peoples and local communities as partners across climate research ensures this knowledge is utilized, enhancing the usefulness of assessments (Bindoff et al., 2019) and facilitating the coconstruction and implementation of sustainable solutions (medium confidence); (Braga et al., 2020; Bulengela et al., 2020). Building climate resilience in the fishing sector also involves recognizing gender and other social inequities (Call and Sellers, 2019), and ensure that all stakeholders are equally involved in the adaptation plans, including their design and the capacity-building training programs.

There is *high confidence* that for the freshwater fisheries systems, the most immediate adaptation option is the effective linkage of fisheries management to the adaptation plans of other sectors, especially water management (hydropower, irrigation, and the commitment to maintaining environmental flows) (Harrod et al., 2018a; Kao et al., 2020). In some regions, organizations are already addressing this issue, for example The Office of Water (OW) in the USA is aimed at ensuring that drinking water is safe while ecosystem is conserved to provide healthy habitat for fish, plants and wildlife; however, success strongly depends on the possibility of integrating the jurisdictional framework of different agencies (Poesch et al., 2016), the implementation of effective monitoring programs (Paukert et al., 2016), and finding ways to incentivize the early restoration of degraded systems (Ranjan, 2020).

[START CROSS-CHAPTER BOX MOVING PLATE HERE]

Authors: H. Gurney-Smith (Canada/United Kingdom), W. Cheung (Canada), S. Lluch Cota (Mexico), E. Ojea (Spain), C. Parmesan (France/United Kingdom/USA), J. Pinnegar (United Kingdom) P. Thornton (Kenya/United Kingdom), M-F. Racault (United Kingdom/France), G. Pecl (Australia), E.A. Nyboer (Canada), K. Holsman (USA), K. Miller (USA), J. Birkmann (Germany), G. Nelson (USA) and C. Möllmann (Germany)

Cross-Chapter Box: MOVING PLATE: Sourcing food when species distributions change

This Cross-Chapter Box the 'moving plate' addresses climate-induced shifts and domesticated production suitability of food species consumed by people. Marine, freshwater, and terrestrial systems are already experiencing species shifts in response to climate change (*very high confidence*) (see also Sections 2.4.2.1.and 3.4.3., Figure Cross-Chapter Box MOVING PLATE.1), with subsequent impacts on food provisioning services, pests, and diseases (*high confidence*) (see Box 5.8 and Cross-Chapter Box ILLNESS in Chapter 2). This Box highlights food insecurity and malnutrition of vulnerable peoples under climate change for both wild and domesticated aquatic and terrestrial species, discusses challenges for adaptation, and the roles that management (transboundary and ecosystem-based) can play to enable food security, reduce conflicts, and prevent resource over-extraction.

Range contractions, shifts or extirpations are projected for terrestrial and aquatic species under warming with 1 greater warming leading to larger shifts and losses, where mitigation would therefore benefit climate refugia 2 and reduce projected biodiversity declines (Smith et al., 2018; Warren et al., 2018). Marine species are 3 moving poleward faster than terrestrial and freshwater species, despite faster warming on land (Pecl et al., 4 2017; Lenoir et al., 2019; Woolway and Maberly, 2020), leading to new or exacerbated socio-economic 5 conflicts within and between countries (see Figure Cross-Chapter Box MOVING PLATE.1, see Sections 6 13.5.2.2., 15.3.4.4., FAO 15.3., Mendenhall et al., 2020). There is large variation in the magnitude and 7 pattern of species shifts, even among similar species within a region, leading to changes in communities in a 8 given region (Brown et al., 2016; Pecl et al., 2017). The number of extreme heat stress days are projected to 9 increase for domesticated species like cattle (see Figure Cross-Chapter Box MOVING PLATE.1), leading to 10 shifts in suitable habitat for raising livestock in the open with associated impacts in animal productivity and 11 the costs of adapting in Africa, Asia, Central and South America (Thornton et al., 2021). 12

13 14

15

16

17

18

19

20

21

22

23

24

25

26

27

28

29

30

31

32

33

Nutritional dependency, cultural importance, livelihood, or economic reliance on shifting species will increase impacts of climate change, especially for small scale fishers (marine and freshwater), farmers, women, and communities highly dependent on local sources of food and nutrition (high confidence) (see Figures Cross-Chapter Box MOVING PLATE.1 and 3, Sections 3.5.3., 8.2.1.2. and 15.3.4.4, McIntyre et al., 2016; Blasiak et al., 2017; Kifani et al., 2018; Bindoff et al., 2019; Atindana et al., 2020; Hasselberg et al., 2020; Farmery et al., 2021). Micronutrient concentrations from marine fisheries vary with species, providing higher concentrations of calcium, iron and zinc in tropical regions and higher concentrations of omega-3 fatty acids in polar regions (Hicks et al., 2019). While consumption of smaller species rich in micronutrients may provide significant benefits against deficiencies in Asia and Africa, local dietary changes in fish consumption may be linked to food preferences, fish availability due to international trade or illegal fishing and competing usage of fish (see Figure Cross-Chapter Box MOVING PLATE.3, Hicks et al., 2019; Sumaila et al., 2020; Vianna et al., 2020). Industrial fleets are likely to switch target species (Belhabib et al., 2016) and inhibit small-scale fishers via illegal, unreported, or unregulated fishing in Exclusive Economic Zones (Belhabib et al., 2019; Belhabib et al., 2020). Extreme events can exacerbate issues, as fisheries are frequently increasingly exploited as a coping mechanism under times of crisis, increasing illegal fishing activities and conflict amongst maritime users (Pomeroy et al., 2016; Mazaris and Germond, 2018). Spatial conflicts between artisanal and commercial foreign fishing fleets are already occurring in Ghana (Penney et al., 2017), and from climate-induced tropical tuna shifts in the Western and Central Pacific Ocean Islands (see Section 15.3.4.4., (Bell et al., 2018a)). Properly managed small-scale fisheries can reduce poverty and improve localized food security and nutrition in low-incom countries but will likely require restriction in the number of fishers, boat size or fishing days (Purcell and Pomeroy, 2015; Hicks et al., 2019).

343536

37

38

39

40

41

42

43

44

45

46

47

48

Shifting species have negative implications for the equitable distribution of food provisioning services, increasing the complexity of resolving sovereignty claims and climate justice (*high confidence*) (Allison and Bassett, 2015; Ayers et al., 2018; Baudron et al.; Ojea et al., 2020; Palacios-Abrantes et al., 2020). Higher latitude countries generally have higher GHG emissions and will benefit from poleward migrating resources from tropical poorer and lower-emitting GHG countries (Free et al., 2020). In this context, climate justice supporting fishing arrangements could offset socio-economic impacts from exiting species (Mills, 2018; Lam et al., 2020) and have negative implications particularly for small-scale operators (Farmery et al., 2021), However, considerations of climate justice have not been used by Regional Fisheries Management Organizations (RFMOs) allocation shares to date (Engler, 2020). Species shifting from one historical jurisdiction to another may result in an incentivized depletion of the resource by the country the stock is shifting away from; reforming management to allocate resource sharing of quotas and permits, or stock-unrelated side payments in bilateral or multilateral cooperative agreements may compensate or prevent loss (Diekert and Nieminen, 2017; Free et al., 2020; Ojea et al., 2020; Østhagen et al., 2020; Cross-Chapter Paper Polar 6.2.).

49 50 51

52

53

54

55

56

57

Strong governance, ecosystem-based and transboundary management are considered fundamental to ameliorate the impacts of climate change (*high confidence*) but may be limited in effectiveness by the magnitude of change projected under low or no mitigation scenarios (see Sections 2.6.2., 14.4.2.2. and 15.3.4.4., Harrod et al., 2018c; Pinsky et al., 2018; Holsman et al., 2020; Ojea et al., 2020). Flexible and rapid policy reform and management adaptation will help to meet sustainability targets (Nguyen et al., 2016; Pentz and Klenk, 2020), and may only be available for countries with the scientific, technical, and institutional capacity to implement these (*high confidence*) (Peck and Pinnegar, 2018; Figures Cross-Chapter

Box MOVING PLATE.2 and 3). Other adaptation options include 'follow the food' thereby migrating 1 further (Belhabib et al., 2016), provision of alternative livelihoods (Thiault et al., 2019; Cross-Chapter Box 2 MIGRATE in Chapter 7, Free et al., 2020), increasing ecosystem resilience by rebuilding coastal mangroves 3 (Tanner et al., 2014; and Box 1.3) and riparian areas of freshwater ecosystems (Mantyka-Pringle et al., 2016) 4 and autonomous adaptations, such as harvesting gear modifications to access new target species (Harrod et 5 al., 2018c; Kifani et al., 2018), practice change, and early-warning systems (see Section 11.3.2.3; Pecl et al., 6 2019; Melbourne-Thomas et al., 2021). Adaptive capacity will change with country, region, scale (commercial, recreational, Indigenous) of fishery, jurisdiction and resource dependence (see Figure Cross-8 Chapter Box MOVING PLATE.2 for adaptation options for marine, freshwater, and terrestrial systems). 9 Whilst shifting fishing fleets or herding may be an adaptation option to follow resources, limits to feasibility 10 include institutional, legal, financial, and logistical barriers such as costs of sourcing food and operational 11 economic viability (Belhabib et al., 2016); this could potentially lead to maladaptation through increased 12 greenhouse gas emissions from fuel usage and cultural displacement from traditional fishing and herding 13 lands. Overall, decreases in greenhouse gas emissions under future scenarios would reduce increases in 14 global temperatures and limit species shifts, thereby lowering the likelihood of conflicts and food insecurity 15 (high confidence). 16

Coastal regions of the Gulf of Guinea: Ghanian fisheries

Marine fisheries in Ghana are dominated by artisanal fishers with overfished stocks, high nutritional fish dependency, high illegal fishing, low governance capacity (-0.21 2018, (World Bank, 2019)) and low climate awareness in regional fisheries management (Figure Cross-Chapter Box MOVING PLATE.3, see Chapter 9; Nunoo et al., 2014; Belhabib et al., 2015; Belhabib et al., 2016; Kifani et al., 2018; Belhabib et al., 2019). Artisanal fishing plays a pivotal role in reducing poverty and food insecurity, and the impacts of climate change will risk developing poverty traps (see Section 8.4.5.6., (Kifani et al., 2018)). Climate change induced species redistribution is a large risk to Ghanian fisheries, with projections of over 20 commercial fish species exiting the region with no new species entering under RCP4.5 by 2100 (Oremus et al., 2020), and has already seen increases in warmer-water species with declining stocks. Adaptation options being applied are extending fishing ranges increasing fishing effort (and cost) to access declining fish (with government fuel incentives) (Kifani et al., 2018; Muringai et al., 2021), developing aquaculture for alternative livelihoods, implementation of fleet monitoring to reduce illegal fishing and developing a robust Fisheries Information and Management System that accounts for environmental and climate drivers (Johnson et al., 2014; FAO, 2016; Kassi et al., 2018). However, fisheries remain insufficiently regulated, there is a lack of a skilled workforce, and there is low access to credit; collectively these factors limit options for artisanal fishers to find alternative sustainable employment (FAO, 2016).

Shifting distributions of freshwater fishery resources: knowledge gaps

Freshwater fisheries provide the primary source of animal protein and essential micronutrients for an estimated 200 million people globally and are especially important in tropical developing nations (see Section 9.8, Lynch et al., 2017; Funge-Smith and Bennett, 2019.). There is evidence that freshwater fishes have undergone climate-induced distribution shifts (Comte and Grenouillet, 2015; see Section 9.8.5.1.), and further shifts are projected as water temperatures rise and hydrological regimes change, with the largest effects predicted for equatorial, subtropical, and semi-arid regions (Barbarossa et al., 2021). Currently, the effects of distribution shifts on local fishery catch potential, food security, and/or nutrition have not been quantified for any major inland fishery, representing a key knowledge gap for anticipating future adaptation needs for freshwater fishing societies. However, studies on fishers' perceptions of climate-induced changes in fishery catch rates have revealed that using local knowledge to adjust management practices (see Chapter 12 Central and South America this volume; Oviedo et al., 2016) and shifting gears, fishing grounds and target species (see Section 9.8.5.3.; Musinguzi et al., 2016) can be effective adaptation options.

17

18 19

20

21

22

23

24

25

26

27

28

29

30

31

32

33

34

3536

3738

39

40

41

42

43

44

45

46

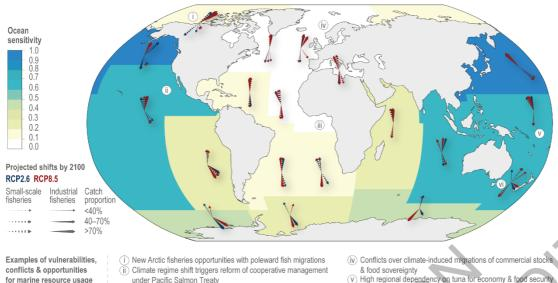
47

48

49

Global vulnerabilities to current & projected climate change for living marine resources & cattle

(a) Ocean sensitivity within FAO regions & projected average fishing resource shifts in location



- for marine resource usage
- Species exits & increased competition between small-scale & large scale fisheries
- New opportunities for migrat ng species of co

(b) Projected changes in the number of annual heat stress years for cattle from 2000 to 2090s, with projected movement of suitable cattle habitat

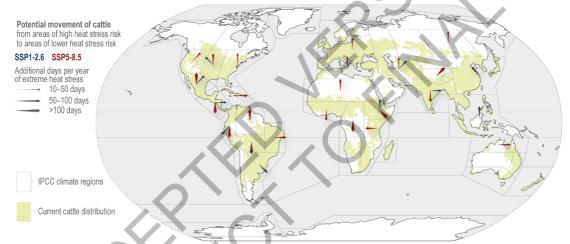


Figure Cross-Chapter Box MOVING PLATE.1: Global vulnerabilities to current and projected climate change for living marine resources and cattle. a - Ocean areas are delineated into FAO (Food and Agricultural Organization of the United Nations) regions. Ocean sensitivity is calculated from aggregated sensitivities from Blasiak et al. (2017) S1 country data based on number of fishers, fisheries exports, proportions of economically active population working as fishers, total fisheries landings and nutritional dependence, which was subsequently reanalyzed for each FAO region depicted here. Arrows denote projected average commercial (light blue) and artisanal (orange arrows) fishing resource shifts in location under RCP2.6 and under RCP8.5 (dark blue and red arrows respectively) scenarios by 2100. Text boxes highlight examples of vulnerabilities (Bell et al., 2018a), conflicts (Miller et al., 2013; Blasiak et al., 2017; Østhagen et al., 2020), or opportunities for marine resource usage (Robinson et al., 2015; Stuart-Smith et al., 2018; Meredith et al., 2019). **b** – Projected changes in the number of extreme heat stress days per year for cattle (*Bos taurus*, temperate sub-regions, grey background; Bos indicus, tropical sub-regions, orange background) from 2000 to the 2090s, shown as arrows rooted in the most affected area in each IPCC sub-region pointing to the nearest area of reduced or no extreme heat stress.. Arrows are shown only for sub-regions where > 1 million additional animals affected. Areas in green are those with >5000 animals per 0.5 degree grid cell (Thornton et al., 2021).

Terrestrial species shifts

There is robust evidence of shifts that terrestrial species have shifted poleward in high latitudes, with general declines of sea-ice dependent as well as some extreme-polar-adapted species (high confidence) (Arctic and Siberian Tundra, see Section 2.4.2.2., Cross-Chapter Paper 6), with often deleterious effects on the food

22

18

2

3

4

5

6

8

10

11

12

13

14

2

3

4

5

6

7

8

9

10

11

12

13

14

15

16

17 18 19 security and traditional knowledge systems of Indigenous societies (Horstkotte et al., 2017; Pecl et al., 2017; Mallory and Boyce, 2018; Forbes et al., 2020). Recent decades have seen declines in Arctic reindeer and caribou (see Section 2.5.1., Cross-Chapter Paper 6) and adaptation responses include utilization of Indigenous knowledge with scientific sampling to maintain traditional management practices (Pecl et al., 2017; Barber et al.; Forbes et al., 2020). Preserving herder livelihoods will necessitate novel solutions (supplementary feeding, seasonal movements), where governance, ecological and socio-economic trade-offs will be balanced at the local level (Horstkotte et al., 2017; Pecl et al., 2017; Mallory and Boyce, 2018; Forbes et al., 2020). Wild meat consumption plays a critical, though not well understood, role in the diets and food security of several hundred million people (medium evidence), for example in lower latitudes such as central Africa and the Amazon basin (Bharucha and Pretty, 2010; Godfray et al., 2010; Nasi et al., 2011; Friant et al., 2020). Although illegal in many countries, wild meat hunting occurs either in places where there is no or limited domesticated livestock production, or in places where shock events such as droughts and floods that threaten food supply, forcing increased reliance on wild foods including bush meat (Mosberg and Eriksen, 2015; Bodmer et al., 2018). Appropriate management of wild meat for reliant peoples under projected climate change will necessitate incorporating social justice elements into conservation and public health strategies (see Cross-Chapter Box ILLNESS in Chapter 2, Cross-Chapter Box COVID in Chapter 7, Friant et al., 2020; Ingram, 2020; Pelling et al., 2021).

Adapting food livelihoods to species shifts

Common adaptation options, limitations & potential for adaptation in aquatic & terrestrial species with climate-induced movement of food species & reliant peoples

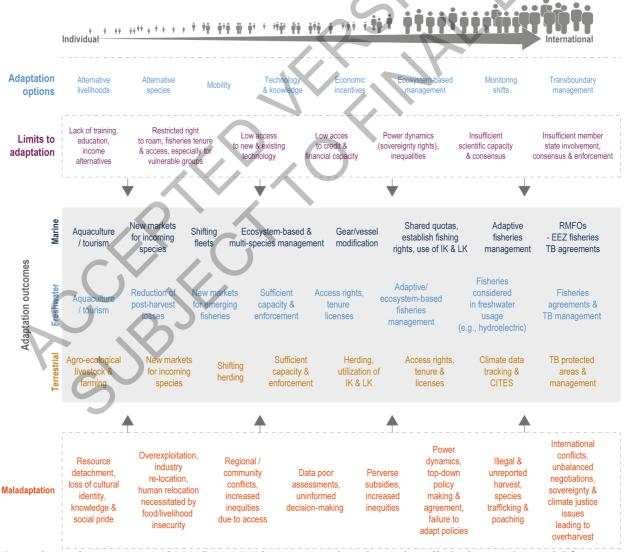


Figure Cross-Chapter Box MOVING PLATE.2: Common adaptation options, limitations, and potential for adaptation and maladaptation in aquatic and terrestrial species with climate-induced movement of food species and reliant peoples.

202122

In terrestrial, marine, and freshwater systems human populations already impacted by poverty and hunger experience greater risk under climate change. Future food security will depend on access to other sustainable sources either via transnational agreements or resource / livelihood diversification. Sudden shocks across food production systems (Cottrell et al., 2019) can lead to increases in fisheries harvest and wild meat consumptions and following food species may result in community relocations or disruption and loss of access to historical places of attachment (high confidence) (Pecl et al., 2017; Lenoir et al., 2019; Meredith et al., 2019; Melbourne-Thomas et al., 2021; see Cross-Chapter Box MIGRATE in Chapter 7). Ecosystem based management approaches exist for terrestrial, marine and freshwater systems, but have proved successful only with early engagement of local small-scale, subsistence fishers / harvesters, utilizing Indigenous knowledge and local knowledge and needs, in addition to those of larger-scale operators (high confidence) (Huntington et al., 2015; McGrath and Costello, 2015; Huq and Stubbings, 2016; Huq et al., 2017; Raymond-Yakoubian et al., 2017; Nalau et al., 2018; Raymond-Yakoubian and Daniel, 2018; Pecl et al., 2019; Planque et al., 2019). Currently there is large regional differences in climate literacy in RFMOs (Sumby et al., 2021) which, when combined with low governance and GDP per capita, will limit adaptation capacity and increase vulnerabilities, particularly for tropical and sub-tropical regions already at increased risk due to poleward species migrations (see Figure Cross-Chapter Box MOVING PLATE.3). Trade will be an alternative to compensate for the moving plate but has specific risks that can amplify inequities and maladaptation (Asche et al., 2015; Vianna et al., 2020).

Current fisheries adaptive capacity & regional micronutrient deficiency risks related to seafood-relevant micronutrients in human diets

(a) Documented fisheries adaptive capacity to climate change

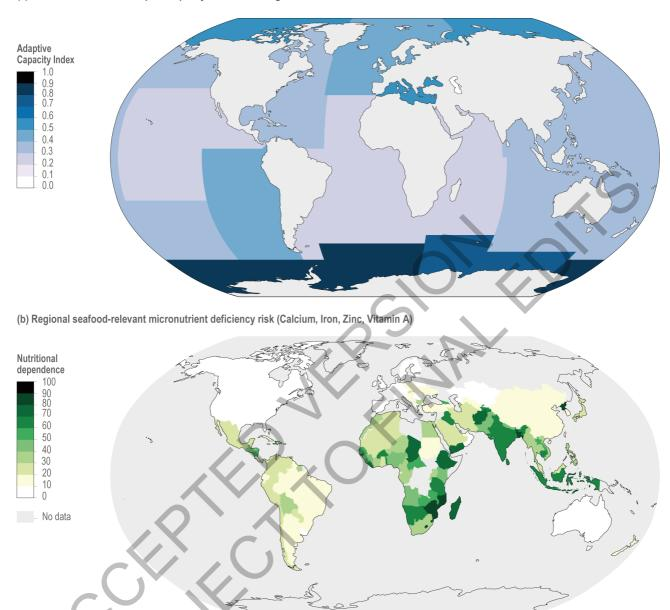


Figure Cross-Chapter Box MOVING PLATE.3: Global documented fisheries adaptive capacity to climate change and regional seafood micronutrient deficiency risk. Ocean areas are delineated into FAO (Food and Agricultural Organization of the United Nations) regions. Fisheries management adaptive capacity is a function of: averaged GDP World Development Indicators for 2018 (World Bank, 2020); climate awareness assessments of 30 of the FAO recognized most recent Regional Fisheries Management Organizations with direct fisheries linkages (see Supplementary Material SM5.5); governance effectiveness index based on six aggregate indicators (voice and accountability, political stability and absence of violence / terrorism, government effectiveness, regulatory quality, rule of law, control of corruption) from 2018 World Governance Indicator (World Bank, 2019) data, and; heterogeneity of countries within each FAO zone (highly heterogeneous regions are less likely to establish sustainable and efficient fisheries management for the entire FAO zone). Land area represents the percentage regional averaged seafood micronutrient deficiency risk of calcium, iron, zinc, and vitamin A from 2011 data (Beal et al., 2017).

[END CROSS-CHAPTER BOX MOVING PLATE HERE]

3

4

5

6

7

8

9

10

11

12

13

14

15

16

17

18

19 20 21

5.9 Ocean-based and Inland Aquaculture Systems

Global aquaculture provides more fish for human consumption than wild capture fisheries, with projected provisioning of 60% by 2030 (FAO, 2018c). Aquaculture can contribute to SDGs by reducing poverty and food insecurity, filling increasing aquatic food demand shortages from declining capture fisheries production, (medium confidence) (Figure 5.13a and c, World Bank, 2013; Béné et al., 2016; Hambrey, 2017; Beveridge et al., 2018b; Kalikoski et al., 2018; Belton et al., 2020), improving social inequities for poor rural communities (Béné et al., 2016; FAO, 2018c; Vannuccini et al., 2018; Pongthanapanic et al., 2019). Global aquaculture production reached 82 million tonnes (Mt) of food fish, crustaceans, molluses, and other aquatic animals from inland (51 Mt) and marine (31 Mt) systems, and 32 Mt of aquatic plants in 2018 (FAO, 2020d). China, India, Indonesia, Vietnam, Bangladesh, Egypt, Norway and Chile are major production regions (FAO, 2020d). The range of species, farming methods and environments makes aquaculture the most diverse, long-standing farming practice in the world with an estimated global sectoral value of USD 250 billion in 2018 (Figure 5.13b and 5.14d, Bell et al., 2019; Harland, 2019; FAO, 2020d; Houston et al., 2020; Metian et al., 2020), but is dominated by 20 finfish, 9 mollusc and 6 crustacean species (FAO, 2020). Inland aquaculture in freshwater and coastal ponds accounts for 85-90% of farmed production (Beveridge et al., 2018b; Naylor et al., 2021). Globally 20.5 million people are engaged in aquaculture (FAO, 2020d), where marine finfish farming is primarily conducted by high-income countries and inland production is dominated by small-scale producers in lower-middle-income countries (Vannuccini et al., 2018).

Global & regional aquaculture production

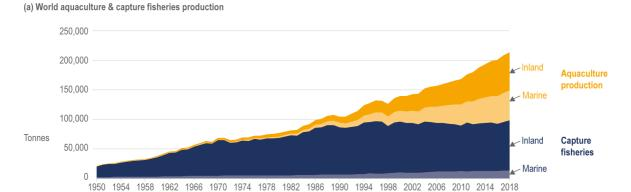




Figure 5.13: Global and regional aquaculture production a) world wild capture fisheries and aquaculture inland (freshwater and brackish) and marine production from 1950-2018, b) diversity of aquaculture groups cultured in 2016, and c) regional aquaculture share of total fisheries production, and d) global aquaculture species production in 2018 by region and type (freshwater, brackish, or marine) on a logged scale (FAO, 2018c; FAO, 2020c; FAO, 2020d).

5.9.1 Observed Impacts

Marine aquaculture food production is being impacted directly and indirectly by climate change (*high confidence*) (Bindoff et al., 2019). Ocean pH and oxygen levels are declining, whereas global warming, sea level rise and extreme events are increasing (Cross-Chapter Box SLR in Chapter 3, Canadell et al., 2021; Eyring et al., 2021; Fox-Kemper et al., 2021; Lee et al., 2021;). Marine heatwaves have been increasing in both incidence and longevity over the past century (Frolicher and Laufkotter, 2018; Oliver et al., 2018; Bricknell et al., 2021) with productivity consequences for marine aquaculture (mariculture), carbon sequestration and local species extinctions (*high confidence*) (Weatherdon et al., 2016; Smale et al., 2019). Temperature increases related to El Niño climatic oscillations have caused mass fish mortalities either through warming waters (e.g. Pacific threadfin in Hawaii (McCoy et al., 2017)), or associated harmful algal blooms (e.g. 12% loss of Atlantic salmon as well as other fish and shellfish in Chile in 2016 with estimated \$800 million in losses (*high confidence*) (Clement et al., 2016; Apablaza et al., 2017; Leon-Munoz et al., 2018; Trainer et al., 2020)). Increases in sea lice parasite infestations on salmon are related to higher salinity

and warmer waters (medium confidence) (Groner et al., 2016; Soto et al., 2019). Ocean acidification is having negative impacts on the sustainability of mariculture production (high confidence) (Bindoff et al., 2019) with observed impacts on shellfish causing significant production and economic losses for regions, estimated at losses of nearly USD \$110 million by 2015 in the Pacific Northwest (Barton et al., 2015; Ekstrom et al., 2015; Waldbusser et al., 2015; Zhang et al., 2017b; Doney et al., 2020). Ocean oxygen levels are declining due to climate change (Hoegh-Guldberg et al., 2018; IPCC, 2021) and decreased oxygen (hypoxia) has negative impacts on fish physiology (Cadiz et al., 2018; Hvas and Oppedal, 2019; Martos-Sitcha et al., 2019; Perera et al., 2021), fish growth, behaviour and sensitivity to concurrent stressors (high confidence) (Stehfest et al., 2017; Abdel-Tawwab et al., 2019).

Observed impacts on inland systems have generally been site and region specific (*high confidence*) (Hoegh-Guldberg et al., 2018; Sainz et al., 2019; Lebel et al., 2020). Salinity intrusions into freshwater aquaculture systems have changed oxygen and water quality of inland ponds, resulting in mortalities in areas such as India and Bangladesh (*medium confidence*) (Dubey et al., 2017; Dabbadie et al., 2018). Rapid changes in temperature, precipitation, droughts, floods and erosion have created significant production losses for aquatic farmers in Cambodia, Laos, Myanmar, Thailand, Viet Nam and Ghana (*medium confidence*) (Asiedu et al., 2017; Pongthanapanic et al., 2019; Lebel et al., 2020). Algal blooming and inland lake browning related to warming was found to negatively affect fish biomass (van Dorst et al., 2018). Observed indirect effects of climate change on aquaculture include extreme weather events that damage coastal aquaculture infrastructure or enable flooding, both leading to animal escapees (e.g. fish, shrimp), damaged livelihoods and interactions with wild species (*high agreement, medium evidence*) (Beveridge et al., 2018b; Dabbadie et al., 2018; Kais and Islam, 2018; Pongthanapanic et al., 2019; Ju et al., 2020).

5.9.2 Assessing Vulnerabilities

Aquaculture vulnerability assessments have shown that countries from both high and low latitudes are highly vulnerable to climate change, where vulnerability is driven by particular exposures, economic reliance, type of production sector (freshwater, brackish, marine) and adaptive capacity (*high confidence*) (Handisyde et al., 2017; Soto et al., 2018). Regional aquaculture vulnerabilities and risk mitigation potentials for the major FAO reporting regions are shown in Figure 5.14. Best practice guidelines for assessments exist (Brugère et al., 2019; FAO, 2020d), but in practice most only cover some climatic drivers (*medium agreement, limited evidence*) (Soto et al., 2018). Holistic vulnerability assessments include ecosystem services (Custódio et al., 2020; Gentry et al., 2020) and farming practices which can exacerbate production pressures (stocking densities, eutrophication, fish stress) (Soto et al., 2018; Sainz et al., 2019). Common vulnerabilities to inland and marine aquaculture include increasing incidence and toxicity of harmful algal blooms related to warming waters, causing fish kills and product consumption risks, negatively impacting the productivity and stability of production sectors and reliant communities (*high confidence*) (Soto et al., 2018; Aoki et al., 2019) (Bannister et al., 2019).

There is *high confidence* that inland aquaculture in Southeast Asia is highly vulnerable to climate change, due to fluctuations in water resources either through climatic variability in precipitation, flooding or salinity inundation or through competition (Handisyde et al., 2017; Nguyen et al., 2018; Soto et al., 2018; Islam et al., 2019; Nguyen et al., 2019b; Prakoso et al., 2020). Studies in Bangladesh and Indonesia highlighted regional and species-specific vulnerabilities (Prakoso et al., 2020) and roles of governance in vulnerability reduction (Islam et al., 2019).

Northern

America

Latin

America and

Asia-Pacific

Europe

Africa (Near

East and

Africa (Sub-

Saharan)

Figure 5.14: Assessment of a) inland freshwater and brackish aquaculture (salinities of <10ppm and / or no connection to the marine environment) b) marine aquaculture vulnerabilities and mitigation potential per major FAO production zones. See SM5.6 (Tables SM5.4, 5.5, 5.8,5.9) for assessment methodologies.

In the marine sector, vulnerability models (Brugère and De Young, 2015; Handisyde et al., 2017) have been adapted and applied to semi-quantitative spatial risk assessments for Chilean Atlantic salmon, where analysis of exposure threat coupled with mortality and temperature farm data could enhance salmon production (Soto et al., 2019). Vulnerability assessments in Korea (RCP8.5 temperature increase of 4-5°C by 2100) (Kim et

8

9

al., 2019a) and the U.S. (ocean acidification, Barton et al., 2015; Ekstrom et al., 2015) found major exposure-related vulnerabilities for seaweeds and shellfish, with reduced vulnerabilities under higher production control and adaptive capacity. Global bivalve vulnerability assessments (RCP8.5 by 2100) show high vulnerabilities for major producing countries related to cyclones (China, Japan, South Korea, Thailand, Viet Nam, and North Korea), regional risk of high sensitivity and low adaptive capacity (Chile, Peru, Spain, Italy), with few major producers (France, the Netherland and U.S.) anticipated to remain moderately vulnerable by 2100 (Stewart-Sinclair et al., 2020).

8

10

11

12

13

14

Climate uncertainty and data limitations hinder vulnerability assessments (*high confidence*), so broader vulnerabilities and qualitative assessments can be used (Brugère and De Young, 2015; Soto et al., 2018; Brugère et al., 2019; Cochrane et al., 2019). Filling data gaps with monitoring (*high confidence*), increasing governmental support to assist particularly vulnerable small- and medium-scale farmers with increased costs associated with risk management and uncertainty (*medium confidence*) and the early inclusion of community stakeholders (*high agreement, medium evidence*) can reduce vulnerabilities (Handisyde et al., 2017; Dabbadie et al., 2018; Soto et al., 2018; Bindoff et al., 2019; Cochrane et al., 2019).

15 16 17

5.9.2.1 Gender and other social vulnerability and roles in aquaculture

18 19

20

21

22

23

24

25

26

27

28

29

30

31

32

33

34

35

36

37

There are regional differences in women's roles, responsibilities and involvement in adaptation strategies in the aquaculture sector. Women comprise 14% of the 2018 global aquaculture workforce of 20.5 million (FAO, 2020c), representing up to 42% of the salmon workforce in Chile (Chávez et al., 2019), predominantly in processing roles (Gopal et al., 2020). In the majority of lower-middle-income countries seaweed culture is dominated by women in family-owned businesses as in Zanzibar and the Philippines (Brugere et al., 2020; Ramirez et al., 2020), where women are not always paid directly but contribute to family incomes (high confidence) (Msuya and Hurtado, 2017; Brugere et al., 2020; Ramirez et al., 2020). In India women collect stocking juveniles and assist in pond construction, in Bangladesh women do the same tasks as men and in Ghana women undertake post-harvest fishing activities (Lauria et al., 2018). Women employed in aquaculture cooperatives gained adaptive capacity, which reduced gender inequities (medium confidence) (Farquhar et al., 2018; Gonzal et al., 2019), but lack of financial access for women can create gender inequality at larger commercial scales (Gurung et al., 2016; Call and Sellers, 2019). Women in aquaculture experience competing roles between employment, childcare and home duties (high confidence) (Morgan et al., 2015; Lauria et al., 2018; Chávez et al., 2019; see Cross-Chapter Box GENDER in Chapter 18), and differ from men in terms of perceptions of environmental risk, climate change, adaptation behaviour, with limited contributions to decision-making (medium confidence) (Barange and Cochrane, 2018). Therefore, effective climate aquaculture adaptation options need to address gender inequality e.g. suitable technology designs that fit with social norms and access to credit to facilitate independent uptake (medium evidence, high agreement) (Morgan et al., 2015; Oppenheimer et al., 2019). Generalized best practices for gender-sensitive approaches to adaptation are relevant for aquaculture (UNFCCC, 2013).

38 39 40

41

42 43

5.9.3 Projected Impacts

Projected impacts on regional inland and marine aquaculture production are summarized in Figure 5.15.

5.9.3.1 Inland freshwater and brackish aquaculture

444546

47

48 49

50

51

52

53

54

55

56

57

Predicted sea level and temperature rise will result in coastal inundation into brackish and inland aquaculture systems (high confidence) (Mehvar et al., 2019; Nhung et al., 2019; Oppenheimer et al., 2019; IPCC AR6), with negative impacts on aquaculture production in Viet Nam, East Africa and Jamaica (medium confidence) (Lebel et al., 2018; Nguyen et al., 2018; Bornemann et al., 2019). Precipitation and temperature changes will cause drought and flooding, negatively affecting near-shore fishpond productivity (limited evidence) (Canevari-Luzardo et al., 2019), but provide competitive advantages to non-native shrimp in Australia (limited evidence) (Cerato et al., 2019). Warming and acidification will increase harmful algal bloom toxicity in freshwater systems, but responses may be strain-specific (Griffith and Gobler, 2020; Hennon and Dyhrman, 2020). As for molluscs in marine systems, projected climate change in freshwater and brackish systems may limit the availability of wild-sourced juveniles from fisheries (Beveridge et al., 2018). Projected impact studies for the inland and small-scale aquatic sectors are very limited (Halpern et al., 2019; Galappaththi et al., 2020b), therefore this is a noted knowledge gap.

4

5

6 7 8

9 10

11

12

13

14

15

16

17

18

19

20

21

22

23

24

25

26

27

28

29

	Africa (Sub- Saharan)	Africa (Near East and Northern)	Asia-Pacific	Europe	Latin America and Caribbean	Northern America	
	Seaweed	Mullet	Molluses	Salmon	Shrimp	Oysters	
	Prawn	Shrimp	Shrimp	Seabream	Salmon	Salmon	
B. Marine	Mussels	Sea bream	Seaweed	Seabass	Mussels	Clams	
			Milkfish	Mussels	Seaweed		
			Crabs	Oysters			
			Grouper	Oysteis			
			Sea bream				
llobal warming	•	•	•	••		••	
Deoxygenation	••	•	••	••	***	••	
recipitation changes (including	••	••	•	•	••	••	
Acidification	••	••	•	••	•	•••	
Eutrophication	•	•••	•	•	•		
Harmful algal blooms	•••					••	
Food safety						••	
Sea level rise						••	
Extreme wave heights							
Ovelones / hurricanes / severe s	•••					••	
Circulation patterns and strength							
Pathogens and parasites							
fuvenile availability	••	•	•	••	••		
Aquaculture feed	***	••		•	•	••	
Primary productivity	l		•	•	•		
		(Sub- aran) Africa East	and Asia-Pa	acific Euro		Northern America	
	TO	North		: C.	Caribbean Tilapia	Catfish	Legend
A. Inland		apia Tila tfish Tro				Crawfish	Impacts
A. Illianu		arp Ca			Salmonids	Trout	very positive
			Cray		Carp	11011	positive Confidence
			Car		1		
			Cra	b			neutral ••• high
Global warming				•	•		negative •• medium
Deoxygenation				••			very negative • low no asses
reshwater availablility							
Precipitation changes (including droughtrophication							
Harmful algal blooms							
ood safety							
Sea level rise							
loods							
Cyclones / hurricanes / extreme even	ts				7	•	
athogens and parasites					••		
uvenile availability							
Aquaculture feed							

Figure 5.15: Assessment of projected impacts of climate change on a) inland freshwater and brackish aquaculture (salinities of <10ppm and / or no connection to the marine environment) b) marine aquaculture per major FAO production zones. See SM5.6 (Tables SM5.6, 5.10) for assessment methodologies.

5.9.3.2 Marine aquaculture

5.9.3.2.1 Finfish culture

Global projections of ocean warming, primary productivity and ocean acidification predict suitable habitat expansions and short-term growth benefits for finfish aquaculture for some regions (medium confidence) (see Figure 5.15) until thermal tolerances or productivity constraints are exceeded by 2090 (Beveridge et al., 2018b; Dabbadie et al., 2018; Froehlich et al., 2018a; Catalán et al., 2019; Thiault et al., 2019; Falconer et al., 2020a). Sensitivities for marine finfish may be high even under +1.5-2.0°C (medium confidence) (Gattuso et al., 2018), resulting in finfish farms moving northward to maintain productivity (e.g., Arctic (Troell et al., 2017). Downscaled projections of regionally specific tolerances (Klinger et al., 2017) may be particularly useful for management and planning; a 0.5°C rise is predicted for Chilean salmon aquaculture (Soto et al., 2019) and potential projected negative impacts on productivity in Norway by 2029 (limited evidence) (Falconer et al., 2020a). Marine heatwaves are predicted to increase in occurrence, intensity, and persistence under RCP4.5 or RCP8.5 by 2100 (Oliver et al., 2019; Bricknell et al., 2021) with risk partly mitigated by husbandry (medium confidence) (McCoy et al., 2017). Generally, negative impacts are predicted for marine species with residual risk increasing with level of exposure (Sara et al., 2018; Smale et al., 2019), where warming will affect oxygen solubility and reduce salmon culture capacity (limited evidence) (Aksnes et al., 2019, Chapter 3) and combine with increasing incidence of harmful algal blooms (high confidence) resulting in negative impacts for food security and nutrition and health (Oppenheimer et al., 2019; Colombo et al., 2020; Glibert, 2020; Raven et al., 2020). Climate change is predicted to affect the incidence, magnitude and virulence of finfish disease, e.g., Vibriosis (Barber et al., 2016; Mohamad et al.,

2019a; Mohamad et al., 2019b), but specific host-pathogen-climate relationships are not yet established (*high confidence*) (Slenning, 2010; Marcogliese, 2016; Montanchez et al., 2019; Bandin and Souto, 2020;

Behringer et al., 2020; Filipe et al., 2020; Montanchez and Kaberdin, 2020). Projected climate change will

also increase competition for feed ingredients between aquatic and terrestrial animal production systems (see Section 5.13.2.).

5 Secti

4

7

8

9

10

11

12

13

14

15

16

17

18

19

20

21

22

23

5.9.3.2.2 Shellfish culture

Globally, there is overall high confidence that suitable shellfish aquaculture habitat will decline by 2100 under projected warming, ocean acidification and primary productivity changes, with significant negative impacts for some regions and species before 2100 (Table 5.9, Froehlich et al., 2018a; Ghezzo et al., 2018). Shellfish growth will increase with warming waters until tolerances are reached, e.g., through extreme El Niño events (high confidence) (Beveridge et al., 2018b; Dabbadie et al., 2018; Liu et al., 2018b; Liu et al., 2020). Rising temperatures and ocean acidification will result in losses of primary productivity and farmed species from tropical and subtropical regions, and gains in higher latitudes (high confidence) (Froehlich et al., 2018a; Aveytua-Alcazar et al., 2020; Chapman et al., 2020; Des et al., 2020; Oyinlola et al., 2020), but net marine production gains could be achieved under strong mitigation (Thiault et al., 2019). Shellfish Vibrio infections will increase with warming waters and extreme events, increasing shellfish mortalities (medium confidence) (Green et al., 2019; Montanchez et al., 2019) with ocean acidification impairing immune responses (limited evidence) (Cao et al., 2018b). Bivalve larvae are known to be highly vulnerable to ocean acidification (high confidence) (see Section 3.3, Bindoff et al., 2019), with projected regional and speciesspecific levels of impact (high confidence) (Ekstrom et al., 2015; Zhang et al., 2017b; Mangi et al., 2018) (Greenhill et al., 2020). Ocean acidification is also projected to weaken shells, affecting productivity and processing (high confidence) (Martinez et al., 2018; Cummings et al., 2019) and dependent livelihoods (Doney et al., 2020).

242526

27

28

5.9.3.2.3 Aquatic plant culture

There is *medium confidence* that cultivated seaweeds are predicted to suffer habitat loss resulting in population declines and northward shifts (Table 5.11).

Table 5.11: Projected impacts of climate on specific inland, brackish, and marine culture systems and species.

Table 5.11: Projected impacts of climate on specific inland, brackish, and marine culture systems and species.						
Exposure	Scenario	Region	Production system	Species	Impact	Reference
Temperature increase	RCP4.5 and RCP8.5 by 2050	Northern Thailand	Inland	Nile tilapia	Reduced productivity	Lebel et al. (2018)
Precipitation change (drought, hurricane, heavy rainfall)		Jamaica	Inland	Tilapia	Reduced productivity, infrastructure damage	Canevari- Luzardo et al. (2019)
Temperature increase	4°C increase, B2, A1B by 2100	Australia	Inland	Freshwater shrimp	Increased production in non-native zones	Cerato et al. (2019)
Temperature increase, ocean acidification, primary productivity declines	CMIP5 RCP 8.5 in 20- year increments to 2090	Global	Marine	Finfish species	Increased suitable habitat expansion for regions (Russia, Norway, U.S. Alaska, Denmark, Canada). By 2100 reduction in productivity for major producers (Norway, China)	Froehlich et al. (2018a), Thiault et al. (2019)
Temperature increase	2-5°C increase under RCP8.5	Europe	Marine	Atlantic salmon	Increased growth	Catalán et al. (2019)

Temperature	RCP4.5 to	Norway	Marine	Atlantic	Growth threshold	Falconer et al.
increase	2029 Downscaled	Global	Marine	salmon Atlantic	reached by 2029 Increased or decreased	(2020a)
Temperature increase	CM2.6 by 2050	Global	Marine	salmon, cobia and	growth rates depending on region	Klinger et al. (2017)
				sea bream		
Temperature increase, ocean acidification, primary productivity declines	CMIP5 RCP 8.5 in 20- year increments to 2090	Global	Marine	Shellfish	Overall declines in suitable habitat globally, up to 50-100% reductions regions in China, Thailand, and Canada	Froehlich et al. (2018a)
Temperature increase	CMIP5 RCP8.5 by 2050, 2100	Italy	Marine	Clams	Negative impacts for juvenile timing, spatial distribution, and quality	Ghezzo et al. (2018)
Temperature increase	CMIP5 RCP2.6 and RCP8.5 by 2035, 2070	France	Marine	Oysters	Increase incidence of oyster mortality; increase by 2035 to annual occurrence by 2070	Thomas et al. (2018)
Temperature increase	RCP2.6 and RCP8.5 by 2050	Global	Marine	Shellfish	Species reduction (10-40%) in tropical and subtropical regions with increase (40%) in higher latitudes	Oyinlola et al. (2020)
Temperature increase, ocean acidification	Ecopath with RCP 8.5 by 2100 (2.8°C warming and pH 7.89)	U.S.	Marine	Shellfish	Reduction primary productivity and subsequent bivalve carrying capacity	Chapman et al. (2020)
Temperature increase, stratification change	RCP8.5 by 2088-2099	Spain	Marine	Mussels	Decline in mussel optimal culture conditions of 60% in upper and 30% in deeper waters by 2099	Des et al. (2020)
Temperature increase, ocean acidification	RCP2.6 and 8.5 by 2070- 2090	Global	Marine	Shellfish	Under RCP8.5 a decline in shellfish production due to primary productivity reduction in tropical regions and gains in high latitudes. Under RCP2.6 marine production will have net gain	Thiault et al. (2019)
Temperature increase	4°C increase	Global	Marine	Vibrio spp. (mortality causative agent)	Increased virulence	Montanchez et al. (2019)
Temperature increase (marine heat wave)	5°C increase	Global	Marine	Oysters	Increased oyster mortality	Green et al. (2019)
Ocean acidification	~2000ppm CO ₂	Global	Marine	Oysters	Impaired immune function	Cao et al. (2018b)
Ocean acidification	RCP8.5 in 20-year	U.S.	Marine	Shellfish	Regional projected vulnerabilities – Southern Alaska and	Ekstrom et al. (2015)

	increments to after 2099				Pacific Northwest at more immediate risk	
Ocean acidification	A1B and RCP8.5 by 2100	U.K.	Marine	Shellfish	Regional projected vulnerabilities - Wales and England at more immediate risk	Mangi et al. (2018)
Ocean acidification	RCP2.6 and RCP8.5 by 2300	East China	Marine	Shellfish	Carbonate saturation projected to decrease by 13% and 72% under RCP2.6 and RCP8.5 respectively, projecting decreased shellfish productivity	RCP2.6 and RCP8.5 by 2300 (Zhang et al., 2017b)
Increased temperature	RCP2.6 and RCP8.5 by 2100	North Sea	Marine	Seaweed	Northward population shift by 110-163km and 450-635km under RCP2.6 and RCP8.5 respectively	Westmeijer et al. (2019),
Increased temperature	RCP4.5 and RCP8.5 by 2090	Japan	Marine	Kelp	Habitat decline to 30- 51% and 0-25% under RCP4.5 and RCP8.5 respectively	Sudo et al. (2020).

1 2 3

4

5

6

7

8

9

10

11

12

13

14

15

16

17

18

19

20

21

22

23

24

25

5.9.3.2.4 Societal impacts within the production system

Marine aquaculture provides distinct ecosystem services through provisioning (augmenting wild fishery catches), regulating (coastal protection, carbon sequestration, nutrient removal, improved water clarity), habitat and supporting (artificial habitat) and cultural (livelihoods and tourism) services (Gentry et al., 2020), which vary with species, location, and husbandry (Alleway et al., 2019). Projected thermal increases of 1.5°C will reduce ecosystem services, further reduced under 2°C warming, with associated increases in acidification, hypoxia, dead zones, flooding, and water restrictions (medium confidence) (Hoegh-Guldberg et al., 2018). Sudden production loses from extreme climate events can exacerbate food security challenges across production sectors, including aquaculture, increasing global hunger (high confidence) (Cottrell et al., 2019; Food Security Information Network, 2020). While aquaculture provides positive influences such as food security and livelihoods, there are negative concerns over environmental impacts (including high nutrient loads from sites) and socio-economic conflicts (Alleway et al., 2019; Soto et al., 2019) and adoption of ecosystem approaches are dependent on particular user groups and regions (Gentry et al., 2017; Brugère et al., 2019; Gentry et al., 2020). In coastal Bangladesh projected saline inundation to wetland ecosystem services will result in ecosystem services losses of raw materials and food provisioning, ranging from USD 0-20.0 million under RCP2.6 to RCP8.5 scenarios (Mehvar et al., 2019). Mangrove deforestation for shrimp farming in Asia negatively impacts ecosystem services and reduces climate resilience (medium confidence) (Mehvar et al., 2019; Nguyen and Parnell, 2019; Reid et al., 2019; Custódio et al., 2020), while mangrove reforestation efforts may have some effectiveness in recreating important nursery grounds for aquatic species (low confidence) (Gentry et al., 2017; Chiayarak et al., 2019; Hai et al., 2020). Families are highly vulnerable to climate change where nutritional needs are being met by self-production, e.g., Mozambique, Namibia (Villasante et al., 2015), Zambia (Kaminski et al., 2018) and Bangladesh (high confidence) (Pant et al., 2014). Climate change will therefore affect multiple ecosystem services where ultimately decisions on balance or trade-offs will vary with regional perceptions of service value (high confidence).

2627

5.9.4 Aquaculture Adaptation

28 29 30

31

32

33

5.9.4.1 Adaptation planning

Aquaculture is often viewed as an adaptation option for fisheries declines, thereby alleviating food security from losses of other climate change impacts (Sowman and Raemaekers, 2018; Johnson et al., 2020) e.g., Pacific Islands freshwater aquaculture, Bangladesh crop-aquaculture systems, or Viet Nam rice-fish

2

3

4

5

6

7

8

9

10

11

12

13

14

15

16

17

18

19

20

21

22

cultivations (Soto et al., 2018). Many adaptations are specific to regions, countries, or sector, implemented on a regional to national scale (FAO, 2018c; Galappaththi et al., 2020b). Adaptation likelihood (potential), effectiveness and risk of maladaptation was assessed per major FAO production region for inland, brackish, and marine aquaculture (Figure 5.16) production systems. Potential adaptation measures to reduce production loss can be built upon existing adaptation planning and guidelines, to reduce the risk of maladaptation including feedback loops (e. g. FAO, 2015; Bueno and Soto, 2017; Dabbadie et al., 2018; FAO, 2018c; Poulain et al., 2018; Brugère et al., 2019; Pham et al., 2021; Soto et al., 2021). Large climate change adaptation strategies for the aquaculture sector exist e.g. U.S. (Link et al., 2015), Australia (Hobday et al., 2017) and South Africa (Department of Environmental Affairs, 2016). Lower income countries often lack financial, technical, or institutional capacity for adaptation planning (Galappaththi et al., 2020b), but examples include Bangladesh and Myanmar (FAO, 2018c), with programs offering adaptation funding (Dabbadie et al., 2018). Early participation of stakeholders in adaptive planning has promoted action and ownership of results (high confidence) e.g. India and U.S. (Link et al., 2015; FAO, 2018c; Soto et al., 2018) Early outreach, education, and knowledge gap assessments raises awareness, where utilization of local knowledge and Indigenous knowledge and scientific involvement support informed adaptive planning and uptake for all stakeholders (high confidence) (Cooley et al., 2016; FAO, 2018c; Rybråten et al., 2018; Soto et al., 2018; McDonald et al., 2019; Galappaththi et al., 2020b), as perceptions of climate risk and capacity will vary (Tiller and Richards, 2018). Supporting the active involvement of women helps address gender inequity and perceived risk, particularly for smallholder farmers (high confidence) (Morgan et al., 2015; Barange and Cochrane, 2018; FAO, 2018c; Avila-Forcada et al., 2020). However, regional, and national political influences, financial and technical capacity, governance planning and policy development will ultimately support or hinder adaptation for aquaculture (high confidence) (Cooley et al., 2016; FAO, 2018c; Galappaththi et al., 2020b; Greenhill et al., 2020).

23	
24	
25	

	Africa (Sub- Saharan)	Africa (Sub- Saharan)	Africa (Near East and Northern)	Africa (Near East and Northern)	Asia-Pacific	Asia-Pacific	Europe	Europe	Latin America and Caribbean	Latin America and Caribbean	Northern America	Northern America
	Tilapia	Tilapia	Tilapia	Tilapia	Tilapia	Tilapia	Carp	Carp	Tilapia	Tilapia	Catfish	Catfish
A. Inland	Catfish	Catfish	Trout	Trout	Catfish	Catfish	Salmonids	Salmonids	Pacu	Pacu	Crawfish	Crawfish
	Carp	Carp	Carp	Carp	Prawn	Prawn			Salmonids	Salmonids	Trout	Trout
					Crayfish	Crayfish			Carp	Carp		
					Carp	Carp						
					Crab	Crab						
	adaptation	maladaptation	adaptation	maladaptation	adaptation	maladaptation	adaptation	maladaptation	adaptation	maladaptation	adaptation	maladaptation
Combined food production	••	••		•			·	•	•••	•	••	••
Biotechnology	•••				•			••		••	••	•
Tolerant species / strain selections	•••		•	•			•••	••	•••	••	••	•
Gender	••		•••	• •	<u> </u>			•		•	••	•••
Governance - national	•		•••				•••	••	••	••	••	•••
Governance - local	••		•			••		••	••	••	••	•••
nsurance and financial support						••		•••		•••	•••	•••
Early warning systems						••						
Aquaculture feeds	ACCUPATION AND ADDRESS OF THE PARTY AND ADDRES		•				••	•		••	•	•
Spatial planning		· ·				•	••	••	••	••		:
Optimizing fisheries - aquaculture interactions		<u>.</u>				•			•	•		
Best practice implementation On-farm adaptation approaches		-:-										- :-
on-iann adaptation approaches												•
aC	Africa (Sub- Saharan)	Africa (Sub- Saharan)	Africa (Near East and Northern)	Africa (Near East and Northern)	Asia-Pacific	Asia-Pacific	Europe	Europe	Latin America and Caribbean	Latin America and Caribbean	Northern America	Northern America
	Seaweed	Seaweed	Mullet	Mullet	Molluscs	Molluscs	Salmon	Salmon	Shrimp	Shrimp	Oysters	Oysters
B. Marine	Prawn	Prawn	Shrimp	Shrimp	Shrimp	Shrimp	Seabream	Seabream	Salmon	Salmon	Salmon	Salmon
	Mussels	Mussels	Sea bream	Sea bream	Seaweed		Seabass	Seabass	Mussels	Mussels	Clams	Clams
		1.1.1.1.1.1	Dea orean	Bea bream		Seaweed					Cans	Cans
			Dea orean	Sea oream	Milkfish	Milkfish	Mussels	Mussels	Seaweed	Seaweed	Cans	Cans
			Sea oream	Sea bream	Milkfish Crabs	Milkfish Crabs					Cans	Cans
			Sea Gream	Sca orcani	Milkfish Crabs Grouper	Milkfish Crabs Grouper	Mussels	Mussels			Cans	Cans
					Milkfish Crabs Grouper Seabream	Milkfish Crabs Grouper Seabream	Mussels Oysters	Mussels Oysters	Seaweed	Seaweed		
	adaptation	maladaptation	adaptation	maladaptation	Milkfish Crabs Grouper Seabream adaptation	Milkfish Crabs Grouper Seabream maladaptation	Mussels Oysters adaptation	Mussels Oysters maladaptation	Seaweed adaptation	Seaweed maladaptation	adaptation	maladaptation
		maladaptation	adaptation	maladaptation	Milkfish Crabs Grouper Seabream adaptation	Milkfish Crabs Grouper Seabream maladaptation	Mussels Oysters adaptation	Mussels Oysters maladaptation	Seaweed adaptation	Seaweed maladaptation	adaptation •	maladaptation
Biotechnology		maladaptation	adaptation	maladaptation	Milkfish Crabs Grouper Seabream adaptation	Milkfish Crabs Grouper Seabream maladaptation	Mussels Oysters adaptation	Mussels Oysters maladaptation	Seaweed adaptation	Seaweed maladaptation	adaptation •	maladaptation
Biotechnology Tolerant species / strain selections		maladaptation	adaptation	maladaptation	Milkfish Crabs Grouper Seabream adaptation	Milkfish Crabs Grouper Seabream maladaptation	Mussels Oysters adaptation	Mussels Oysters maladaptation	adaptation	Seaweed maladaptation	adaptation	maladaptation
Biotechnology Colerant species / strain selections Gender		maladaptation	adaptation	maladaptation	Milkfish Crabs Grouper Seabream adaptation	Milkfish Crabs Grouper Seabream maladaptation	Mussels Oysters adaptation	Mussels Oysters maladaptation	adaptation	Seaweed maladaptation	adaptation	maladaptation
Biotechnology Folerant species / strain selections Gender Governance - national		maladaptation	adaptation	maladaptation	Milkfish Crabs Grouper Seabream adaptation	Milkfish Crabs Grouper Seabream maladaptation	Mussels Oysters adaptation	Mussels Oysters maladaptation	Seaweed adaptation	Seaweed maladaptation	adaptation	maladaptation
Biotechnology Oberant species / strain selections Gender Jovernance - national Governance - local	<u></u>	maladaptation	adaptation	maladaptation	Milkfish Crabs Grouper Seabream adaptation	Milkfish Crabs Grouper Seabream maladaptation	Mussels Oysters adaptation	Mussels Oysters maladaptation	adaptation	maladaptation	adaptation	maladaptation
Sotechnology Foliating species / strain selections Gender Governance - national Governance - local Insurance and financial support		maladaptation	adaptation	maladaptation	Milkfish Crabs Grouper Seabream adaptation	Milkfish Crabs Grouper Seabream maladaptation	Mussels Oysters adaptation	Mussels Oysters maladaptation	adaptation	maladaptation	adaptation	maladaptation
iotechnology Oberant species / strain selections Fiender Governance - national Fovernance - local Insurance and financial support Farfy warning systems		maladaptation	adaptation	maladaptation	Milkfish Crabs Grouper Seabream adaptation	Milk fish Crabs Grouper Seabream maladaptation	Mussels Oysters adaptation	Mussels Oysters maladaptation	adaptation	maladaptation	adaptation	maladaptation
Sistechnology Folerant species / strain selections Folerant Folera		maladaptation	adaptation	maladaptation	Milkfish Crabs Grouper Seabream adaptation	Milkfish Crabs Grouper Seabream maladaptation	Mussels Oysters adaptation	Mussels Oysters maladaptation	adaptation	maladaptation	adaptation	maladaptation
Sotechnology Folerant species / strain selections Founder Sovernance - national Sovernance - local Insurance and financial support Sarly warning systems Aquaculture feeds Spatial planning		maladaptation	adaptation	maladaptation	Milkfish Crabs Grouper Seabream adaptation	Milk fish Crabs Grouper Seabream maladaptation	Mussels Oysters adaptation	Mussels Oysters maladaptation	adaptation	maladaptation	adaptation	maladaptation
Sistechnology Colerant species / strain selections Sender Jovernance - national Jovernance - local Insurance and financial support Zarty warning systems Aquaculture feeds patial planning phinizing fisheries - aquaculture interactions		maladaptation	adaptation	maladaptation	Milkfish Crabs Grouper Seabream adaptation	Milk fish Crabs Grouper Seabream maladaptation	Mussels Oysters adaptation	Mussels Oysters maladaptation	adaptation	maladaptation	adaptation	maladaptation
Siotechnology Tolerant species / strain selections Tolerant species / strain selections Tolerant species / strain selections Tolerant occur Tolerant occu		maladaptation	adaptation	maladaptation	Milkfish Crabs Grouper Seabream adaptation	Milk fish Crabs Grouper Seabream maladaptation	Mussels Oysters adaptation	Mussels Oysters maladaptation	adaptation	maladaptation	adaptation	maladaptation
isitectnology Oberant species / strain selections Forder Sovernance - national Sovernance - local Insurance and financial support Early warning systems Aquaculture feeds patial planning phinnizing fisheries - aquaculture interactions Sest practice implementation Dn-farm adaptation approaches		maladaptation	adaptation	maladaptation	Milkfish Crabs Grouper Seabream adaptation	Milk fish Crabs Grouper Seabream maladaptation	Mussels Oysters adaptation	Mussels Oysters maladaptation	adaptation	maladaptation	adaptation	maladaptation
isitechnology (olerant species / strain selections lender lowernance - rational lowernance - rational lowernance - local lowernance - local lowernance and financial support larity warning systems Aquaculture feeds patial planning plinizing fisheries - aquaculture interactions less practice implementation n-farm adaptation approaches Legend		maladaptation	adaptation	maladaptation	Milkfish Crabs Grouper Seabream adaptation	Milk fish Crabs Grouper Seabream maladaptation	Mussels Oysters adaptation	Mussels Oysters maladaptation	adaptation	maladaptation	adaptation	maladaptation
iotechnology Colerant species / strain selections iender Jovernance - rational Jovernance - local Insurance and financial support arrly warning systems Aquaculture feeds pantial planning polimizing fisheries - aquaculture interactions seat practice implementation n-farm adaptation approaches Legend		maladaptation	adaptation	maladaptation	Milkfish Crabs Grouper Seabream adaptation	Milk fish Crabs Grouper Seabream maladaptation	Mussels Oysters adaptation	Mussels Oysters maladaptation	adaptation	maladaptation	adaptation	maladaptation
Combined food production Biotechnology Tolerant species / strain selections Gender Governance - national Governance - local Insurance and financial support Early warning systems Aquaculture feeds Sparial planning Optimizing fisheries - aquaculture interactions Best practice implementation On-farm adaptation approaches Legend Adaptation		maladaptation	adaptation	nuladaptation	Milkfish Crabs Grouper Scabream adaptation	Mikfish Crabs Grouper Grouper Seabream maladaptation	Mussels Oysters adaptation	Mussels Oysters maladaptation	adaptation	maladaptation	adaptation	maladaptation
iotechnology Colerant species / strain selections iender Jovernance - rational Jovernance - local Insurance and financial support arrly warning systems Aquaculture feeds pantial planning polimizing fisheries - aquaculture interactions seat practice implementation n-farm adaptation approaches Legend		maladaptation	adaptation	nuladaptation	Milkfish Crabs Grouper Seabream adaptation	Mikfish Crabs Grouper Grouper Seabream maladaptation	Mussels Oysters adaptation	Mussels Oysters maladaptation	adaptation	maladaptation	adaptation	maladaptation
iotechnology Colerant species / strain selections Jovernance - rational Jovernance - rational Jovernance - local Insurance and financial support Jarrily warning systems Aquaculture feeds Spatial planning Jopinizing fisheries - aquaculture interactions Seat practice implementation Draftm adaptation approaches Legend Adaptation Low likelihood of in	nplementati	maladaptation	adaptation	nuladaptation	Milkfish Crabs Grouper Scabream adaptation	Mikfish Crabs Grouper Scabream maladaptation	Mussels Oysters adaptation	Mussels Oysters maladaptation	adaptation	maladaptation	adaptation	maladaptation
isistechnology Colerant specks / strain selections Sender Jovernance - national Jovernance - national Jovernance - local Insurance and financial support Zarly warning systems Lequaculture feeds Jopatial planning Jopinizing fisheries - aquaculture interactions Sest practice implementation Jon-farm adaptation approaches Legend Adaptation Low likelihood of in medium likelihood medium likelihood	inplementation	maladaptation	adaptation	nuladaptation	Milkfish Crabs Grouper Scabream adaptation	Mikfish Crabs Grouper Scabream maladaptation	Mussels Oysters adaptation	Mussels Oysters maladaptation	adaptation	maladaptation	adaptation	maladaptation
isitechnology Colerant species / strain selections lender Jovernance - rational Jovernance - rational Jovernance - local Jovernance - local Jovernance - local Jovernance and financial support Jarrily warning systems Aquaculture feeds Jopatial planning Jopinnizing fisheries - aquaculture interactions Josest practice implementation Josefarm adaptation approaches Legend Adaptation Low likelihood of in	inplementation	maladaptation	adaptation	nuladaptation	Milkfish Crabs Grouper Scabream adaptation	Mikfish Crabs Grouper Scabream maladaptation	Mussels Oysters adaptation	Mussels Oysters maladaptation	adaptation	maladaptation	adaptation	maladaptation
isotechnology olerant species / strain selections iender iovernance - national iovernance - local iosurance and financial support arry warning systems quaculture feeds patial planning potinizing fisheries - aquaculture interactions sest practice implementation non-farm adaptation low likelihood of in medium likelihood of in high likelihood of in	inplementation	maladaptation	adaptation	nuladaptation	Milkfish Crabs Grouper Scabream adaptation	Mikfish Crabs Grouper Scabream maladaptation	Mussels Oysters adaptation	Mussels Oysters maladaptation	adaptation	maladaptation	adaptation	maladaptation
isotechnology folerant species / strain selections iender lovernance - national lovernance - local nourance on local nourance on local nourance and financial support larity warning systems quaculture feeds spatial planning politizing fisheries - aquaculture interactions less practic implementation non-farm adaptation approaches Legend Adaptation low likelihood of in medium likelihood of in medium likelihood of in Confidence	inplementation	maladaptation	adaptation	nuladaptation	Milkfish Crabs Grouper Scabream adaptation	Mikfish Crabs Grouper Scabream maladaptation	Mussels Oysters adaptation	Mussels Oysters maladaptation	adaptation	maladaptation	adaptation	maladaptation
isistechnology (folerant species / strain selections isender iovernance - rational iovernance - rational iovernance - local insurance and financial support arrity warning systems vanculture feeds ispatial planning plinting fisheries - aquaculture interactions least practice implementation n-farm adaptation approaches Legend Adaptation low likelihood of in medium likelihood of in Confidence high	inplementation	maladaptation	adaptation	nuladaptation	Milkfish Crabs Grouper Scabream adaptation	Mikfish Crabs Grouper Scabream maladaptation	Mussels Oysters adaptation	Mussels Oysters maladaptation	adaptation	maladaptation	adaptation	maladaptation
isistechnology olerant species / strain selections iender iovernance - national overnance - local nsurance and financial support arry warning systems quaculture feeds patial planning optimizing fisheries - aquaculture interactions lest practice implementation non-farm adaptation approaches Legend Adaptation low likelihood of in medium likelihood of in Confidence	inplementation	maladaptation	adaptation	nuladaptation	Milkfish Crabs Grouper Scabream adaptation	Mikfish Crabs Grouper Scabream maladaptation	Mussels Oysters adaptation	Mussels Oysters maladaptation	adaptation	maladaptation	adaptation	maladaptation
isistechnology (folerant species / strain selections isender iovernance - rational iovernance - rational iovernance - local insurance and financial support arrity warning systems vanculture feeds ispatial planning plinting fisheries - aquaculture interactions least practice implementation n-farm adaptation approaches Legend Adaptation low likelihood of in medium likelihood of in Confidence high	inplementation of implementation	maladaptation	adaptation	nuladaptation	Milkfish Crabs Grouper Scabream adaptation	Mikfish Crabs Grouper Scabream maladaptation	Mussels Oysters adaptation	Mussels Oysters maladaptation	adaptation	maladaptation	adaptation	maladaptation

Figure 5.16: Assessment of the likelihood and effectiveness of a range of adaptation options for potential implementation in the near-term (next decade) for a) inland freshwater and brackish aquaculture (salinities of <10ppm and / or no connection to the marine environment) and b) marine aquaculture systems per major FAO production zone. See SM5.6 (Tables SM5.7, 5.11) for assessment methodologies.

5.9.4.2 Species selections and selective breeding

Adaptation options at the operational level include species selections, e.g., cultivation of brackish species (shrimp, crabs) during dry seasons, and rice-finfish in wetter seasons in Thailand (Chiayarak et al., 2019), use of salt-tolerant plants in Viet Nam (Nhung et al., 2019; Paik et al., 2020), converting inundated rice paddies into aquaculture, rotating shrimp, and rice culture (high confidence) (Chiayarak et al., 2019). Species diversification through co-culture, integrated aquaculture-agriculture (e.g. rice-fish) or integrated multi-trophic culture (e.g. shrimp-tilapia-seaweed or finfish-bivalve-seaweed) may maintain farm long-term performance and viability by: creating new aquaculture opportunities; promoting societal and environmental stability; reducing GHG emissions through reduced feed usage and waste, and; carbon sequestration (medium confidence) (see Section 5.10, Li et al., 2019; Galappaththi et al., 2020b; Prakoso et al., 2020; Tran et al., 2020) (Ahmed et al., 2017; Bunting et al., 2017; Gasco et al., 2018; Soto et al., 2018; Ahmed et al., 2019; Dubois et al., 2019; FAO, 2019c; Freed et al., 2020). In practice, most aquaculture operations concentrate on single-species systems (Metian et al., 2020) and barriers such as land availability, freshwater resources and lack of credit access may limit the uptake and success of integrated adaptation approaches to climate change (Ahmed et al., 2019; Tran et al., 2020; Kais and Islam, 2021).

Selective breeding can promote climate resilience (medium confidence) (Klinger et al., 2017; Fitzer et al., 2019) and operations have already intentionally, or unintentionally, selected for production traits for changing conditions (de Melo et al., 2016; Tan and Zheng, 2020). Exposure of broodstock to future climate conditions may or may not confer advantages to offspring (moderate evidence, low agreement) (Parker et al., 2015; Griffith and Gobler, 2017; Thomsen et al., 2017; Durland et al., 2019). Traditional pedigree developments require extensive phenotypic data, but genomic selections can rapidly select for robust climate-associated traits (Sae-Lim et al., 2017; Gutierrez et al., 2018; Zenger et al., 2018; Houston et al., 2020; Tan and Zheng, 2020). Genomic resources are available for salmon, rainbow trout, coho, carp, tilapia, seabass, bream, turbot, flounder, catfish, yellow drum, scallops, oysters and shrimp, but have been developed for disease and growth selections rather than climate resistance (Guo et al., 2018; Houston et al., 2020) (Dégremont et al., 2015a; Dégremont et al., 2015b; Abdelrahman et al., 2017; Gjedrem and Rye, 2018; Gutierrez et al., 2018; Liu et al., 2018a; FAO, 2019d), although bivalve selections for ocean acidification and warming resiliency are underway (Tan and Zheng, 2020). Targeted genome editing could modify phenotypes of major aquaculture species (Li et al., 2014a; Elaswad et al., 2018; Yu et al., 2019; Houston et al., 2020), but uptake is dependent upon national regulatory and public approvals. Local adaptations within species with higher climate resiliencies may assist in selections (Thomsen et al., 2017; Falkenberg et al., 2019; Scanes et al., 2020; Toomey et al., 2020), but highlights the need to consider specific farming environments for selective processes (Houston et al., 2020). Projections of climate on aquaculture production traits are not well understood (Lhorente et al., 2019), therefore genetic diversity needs to be maintained to ensure population fitness (high confidence) (Bitter et al., 2019; Lhorente et al., 2019; Visch et al., 2019; Houston et al., 2020; Mantri et al., 2020).

5.9.4.3 Farm site selection, infrastructure, and husbandry

Land-based aquaculture systems including hatcheries may reduce exposure to climatic extremes (due to better control of the culture environment), limit water usage, reduce juvenile reliance and buffer climate effects using optimal diets (*high confidence*) (Barton et al., 2015; Reid et al., 2019; Cominassi et al., 2020). However, land-based aquaculture requires large capital and operational costs, use of land increasing conflicts between land and water use, increased energy demands increasing GHG if fossil fuels are primary energy source, require necessary expertise and will not reduce outgrowing exposures (*high confidence*) (see Section 5.13, Beveridge et al., 2018b; Soto et al., 2018; Tillotson et al., 2019; Costello et al., 2020; Prakoso et al., 2020).

Geographical selection of marine farm sites may prevent climate productivity declines (*medium confidence*) (Froehlich et al., 2018a; Sainz et al., 2019; Oyinlola et al., 2020), particularly for temperature—related

mortality hotspots (Garrabou et al., 2019), harmful algal bloom occurrences (Dabbadie et al., 2018) or 1 extreme events (Liu et al., 2020; Wu et al., 2020). However, while downscaled climate forecasts facilitate 2 localized adaptation planning (Falconer et al., 2020a), such projections are rare (Whitney et al., 2020). GIS 3 can be used for climate adaptive planning along with routine site assessments (Falconer et al., 2020b; 4 Galappaththi et al., 2020b; Jayanthi et al., 2020). Building coastal protection, stronger cages and mooring 5 systems, deeper ponds and using sheltered bays can reduce escapees and mortalities related to flooding, 6 increased storms and extreme events (medium confidence) (Dabbadie et al., 2018; Bricknell et al., 2021; Kais 7 and Islam, 2021). Inshore aquaculture in low-lying areas prone to sea-level salinity intrusion (e.g. Mekong 8 delta and Viet Nam) have already implemented adaptation measures, such as conversion of land to mixed 9 plant-animal systems (Nguyen et al., 2019a), converting freshwater ponds to brackish or saline aquaculture 10 (Galappaththi et al., 2020b), building of dams and dykes (Renaud et al., 2015) and intensification of shrimp 11 or fish pond culture to reduce water and land usage (Nguyen et al., 2019b; Johnson et al., 2020). Other 12 adaptation options for limited water supply are government equitable water allocations and water storage 13 (high confidence) (Bunting et al., 2017; Galappaththi et al., 2020b). 14

15 16

17

18

19

20

21

22

23

24

25

26

27

28

29

30

31

Feed formulations and improved feed conversion can reduce climate-associated stress for freshwater species, significantly reducing waste and increase sustainability (medium confidence) (Chen and Villoria, 2019) (FAO, 2018c; Gasco et al., 2018). Projected decreases in fish meal and global targets of limiting warming to under 2°C may increase the ratio of plant-based diets, but reduce fish nutritional content (see Sections 5.10 and 5.13, Hasan and Soto, 2017; Johnson et al., 2020) (). Companies provide insurance in major production areas, but aquaculture is considered high risk with large levels of small claims (Secretan et al., 2007). Insurance covers natural disasters and disease, helping to reduce and cope with climate-induced risk, enabling faster livelihood recoveries and preventing poverty (high agreement, limited evidence) (Xinhua et al., 2017; Kalikoski et al., 2018; Soto et al., 2018). For example, small-scale shrimp farmers were willing to pay higher premiums to manage risk, after participation in government pilot insurance schemes, ensuring greater pay-outs if a mortality event occurred (Nyguyen and Pongthanapanic, 2016; Pongthanapanic et al., 2019). Technological innovations are more widely implemented in larger operations, with internet access promoting adoption at the farm site (Joffre et al., 2017; Salazar et al., 2018). Improved farm management is a key opportunity (high confidence) to reduce climate risks on aquaculture, where Best Management Practices can increase resiliency (Soto et al., 2018), lower additional risk from non-climatic stressors (Gattuso et al., 2018; Smith and Bernard, 2020), and decision-tree frameworks can provide adaptation choices when events occur (Nguyen et al., 2016).

323334

5.9.4.4 Early warning and monitoring systems

3536

37

38

39

40

41

42

43

44

45

46

47

48 49

50

51

Globally monitoring is increasing to fill scientific uncertainties (Goldsmith et al., 2019), but is not often at spatial scales which facilitate farm or regional adaptation management (Whitney et al., 2020) or data complexities prevent direct uptake by operators, resource managers and policymakers (medium confidence) (Soto et al., 2018; Gallo et al., 2019). Specialized industry portals (Pacific shellfish) and governmentestablished monitoring programs (Chilean salmon) and other observational networks (e.g., GOA-ON) can provide real-time monitoring, early-warning event alerts and facilitate aquaculture decision-making (medium confidence) (Cross et al., 2019; Farcy et al., 2019; Soto et al., 2019; Bresnahan et al., 2020; Peck et al., 2020) (Tilbrook et al., 2019). Seasonal forecasting, downscaled models and early-warning systems provide valuable regional or farm site risk information (Hobday et al., 2018; Galappaththi et al., 2020b; Whitney et al., 2020), but monitoring will need to be useful for farmers, involve farmers, accurate, timely, cost-effective, reviewed and maintained in order to ensure uptake (high confidence) (Soto et al., 2018). Early warning systems for harmful algal blooms enable rapid decision-making and risk mitigation (medium confidence), e.g., ocean colour monitoring in South Africa (Smith and Bernard, 2020), where early harvesting and additional husbandry were used to minimize production and economic losses (Pitcher et al., 2019). New tools, strategies and observations are needed to predict harmful algal bloom occurrences and range shifts with changing climate (high confidence) (Schaefer et al., 2019; Tester et al., 2020), as there is uncertainty on drivers of incidence and toxicity (Wells et al., 2020).

525354

5.9.5 Contributions of Indigenous, Traditional, and Local Knowledge

55 56

57

Indigenous mariculture practices, e.g., intertidal clam gardens, have been occurring for thousands of years, providing knowledge of traditional practices still applicable to mariculture (Deur et al., 2015; Jackley et al.,

2016; Poulain et al., 2018; Bell et al., 2019; Toniello et al., 2019). Indigenous groups differ in opinions on aquaculture acceptability, implications for coastal management and territorial rights (high confidence) (Young et al., 2019). Such perceptions may determine culturally appropriate types and benefits of aquaculture (employment, food diversification, income, building autonomy and skillsets), e.g., Australia (Petheram et al., 2013) and Canada (Young and Liston, 2010). Marginalized people, like small-scale aquaculture farmers in lower-income and lower-middle-income countries, are often overlooked and are not represented at a governance level (Barange et al., 2014; Kalikoski et al., 2018). Therefore policy, economic, knowledge and other support needs to ensure representation with traditional and other stakeholder ecological knowledge at national, regional, and local levels to facilitate climate change adaptation and safeguard human rights for poor and vulnerable groups (high confidence) (Kalikoski et al., 2018; Poulain et al., 2018).

5.10 Mixed Systems

The food and livelihoods of many rural people depend on combinations of crops, livestock, forestry, and fisheries, and still information on these mixed systems is scarce. Rural households in low and middle-income countries earn almost 70% of their income through mixed production systems (Angelsen et al., 2014). These systems produce about half of the world's cereals, most of the fruits, vegetables, pulses, roots, and tubers, and most of the staple crops and livestock products consumed by poor people in lower-income countries (Herrero et al., 2017). They can help in adapting to climatic risks and reducing GHG emissions by improving nutrient flows and improving the recycling of nutrients within the production system and by increasing food production and diet quality per unit of land and diversifying income sources (Smith et al., 2019c). Indigenous groups often practice mixed production, integrating crops, animals, fisheries, forestry, and agroforestry through traditional ecological knowledge.

Some evidence exists of the buffering capacity that integrated systems can provide in the face of climate change (Gil et al., 2017). This buffering, often affecting the farming system as a whole rather than the individual agricultural enterprises involved, applies to some aquaculture-agriculture systems as well as to crop-livestock systems (Bunting et al., 2017; Stewart-Koster et al., 2017). In some situations, there may be tradeoffs and constraints at the household level that affect this resilience-conferring ability: for instance, mixed systems often need relatively high levels of management skill, and extra labour may be required (van Keulen and Schiere, 2004; Thornton and Herrero, 2015). The diversification of food production systems offers promise for enhanced resilience at the global level (Kremen and Merenlender, 2018; Dainese et al., 2019; section 5.4.4.4), though policies need to provide adequate incentives for resource efficiency, equity, and environmental protection (Havet et al., 2014; Thornton and Herrero, 2014; Troell et al., 2014).

5.10.1 Observed Impacts

5.10.1.1 Mixed crop-livestock systems

Overall, there is *high confidence* that farm strategies that integrate mixed crop-livestock systems can improve farm productivity and have positive sustainability outcomes (Havet et al., 2014; Thornton and Herrero, 2014; Herrero et al., 2015; Thornton and Herrero, 2015; HLPE, 2019). The scale of the improvement varies between regions and systems and is moderated by overall demand in specific food products and the policy context. Integrated crop-livestock systems present opportunities for the control of weeds, pests, and diseases. They can also provide a range of environmental benefits, such as increased soil carbon and soil water retention, increased biodiversity, and reduced need for inorganic fertilizers (Havet et al., 2014; Thornton and Herrero, 2014; Herrero et al., 2015; Thornton and Herrero, 2015; HLPE, 2019).

Research indicates that mixed crop-livestock systems are often more resilient to climate change *(medium confidence)*. In the southern Afar region of Ethiopia, crop-livestock households were more resilient than livestock-only households to climate-induced shock (Mekuyie et al., 2018). However, the benefits of managing crop-livestock interactions in response to climate change depend on local context. For example, in higher-rainfall zones in Australia, Nie et al. (2016) found some yield reductions and difficulty in maintaining groundcover. The systematic review of Gil et al. (2017) concluded that the integration of crop and livestock enterprises as an adaptation measure can enhance resilience (FAQ 5.1).

Reconfiguring mixed farming systems is occurring. In semiarid eastern Senegal, Brottem and Brooks (2018) found increasing reliance on livestock production mostly because of changing climate conditions. Many poorer households are having to rely on migration to compensate for shortfalls in crop production arising from a changing climate. Some farmers have successfully shifted to crop-livestock systems in Australia, where they have allocated land and forage resources in response to climate and price trends (Bell et al.,

6 2014).

Mixed livestock-crop systems may increase burdens on women, require managing competing uses of crop residues, and have higher requirements of capital and management skills. These factors can be challenging in many lower-income countries (Rufino et al., 2013; Thornton and Herrero, 2015; Jost et al., 2016; Thornton, 2018). The policy actions needed for the successful operation of mixed crop-livestock systems may be similar across widely different situations: good access to credit inputs and capacity-building needed to facilitate uptake (Hassen et al., 2017; Marcos-Martinez et al., 2017), and good levels of market infrastructure (Ouédraogo et al., 2017; Iiyama et al., 2018).

5.10.1.2 Mixed crop-aquatic systems

Households may have a mix of aquatic and land-based food production, contributing to food security and nutrition and income generation (Freed et al., 2020; see also discussion of aquaponics and hydroponics in Section 5.10.4.3. and combined rice-aquatic species production in Section 5.9.4). Failures in agricultural outputs due to climate-associated factors may result in diversification to fisheries as a way of alleviating food production shortfalls; for example, fisheries landings may dramatically increase after agricultural failures following hurricanes, which can subsequently create overfishing collapses (Cottrell et al., 2019). Where climatic impact drivers affect multiple sectors, adaptation may become more difficult because of the interacting challenges (Cottrell et al., 2019). One study of 12 countries with high food insecurity levels found that fish-reliant households utilized as much land as those not reliant on fish (Fisher et al., 2017). To meet food security requirements, most of these households needed to both farm and fish, illustrating the interdependence of aquatic-terrestrial food systems.

5.10.1.3 Agroforestry systems

Agroforestry is frequently mentioned as a strategy to adapt to and mitigate climate change and address food security ((de Coninck et al., 2018; Smith et al., 2019c). There is strong evidence of net positive biophysical and socioeconomic effects of agroforestry systems under both smallholder and large-scale mechanized production systems (Quandt et al., 2017; Hoegh-Guldberg et al., 2018; Sida et al., 2018; Wood and Baudron, 2018; Table 5.10; Cross-Chapter Box NATURAL in Chapter 2; Quandt et al., 2019). Many of these effects also reduce climate risk. At the same time, agroforestry systems are subject to impacts from climate change, potentially reducing the benefits they provide. Still, there is limited evidence of observed climate impacts on agroforestry systems, and modeling climate impacts is more complex for agroforestry than for single cropping systems (Luedeling et al., 2014).

5.10.2 Assessing Vulnerabilities

5.10.2.1 Assessing vulnerability in mixed systems

 Important information gaps exist concerning the costs and benefits of many adaptation options in mixed systems, where the interactions between farming enterprises may be complex. Among communal crop-livestock farmers in Eastern Cape province of South Africa, Bahta (2016) reported high levels of vulnerability to drought and highlighted the need for more coordination between monitoring agencies in terms of reliable early warning information that can be communicated appropriately, between farmers' organizations and the private sector to facilitate adaptation options that can overcome feed shortages such as fodder purchases in times of drought, and between government departments at the national and provincial level that address the concerns and needs of affected communities. Nyamushamba (2017) reviewed the use of indigenous beef cattle breeds in smallholder mixed production systems in southern Africa. Some of these breeds exhibit adaptive traits such as drought and heat tolerance and resistance to tick-borne diseases. However, their adaptation potential in crossbreeding programs is essentially unknown, as most African cattle populations are still largely uncharacterized.

5.10.2.2 Social vulnerabilities

3

5

6

8

9

10

11

12

13

14

15

16

17

18

19

20

21

22

As in other production systems, Indigenous groups, gender, race, and other social categories can result in heightened vulnerability to climate change in mixed production systems due to historical and current marginalization and discrimination (high confidence) (Parraguez-Vergara et al., 2016; Baptiste and Devonish, 2019; Moulton and Machado, 2019; Popke and Rhiney, 2019; Fagundes et al., 2020). A study of the Mapuche Indigenous group in Chile found that marginalization and discrimination worsened their vulnerability and observed impacts of climate change because they had less access to services, lower incomes and were not as high a priority as other groups (Parraguez-Vergara et al., 2016). Among fisherfolk on Lake Wamala, Uganda, Musinguzi (2018) found evidence of considerable diversification to crop and livestock production as a means of increasing households' food security and income, but women had greater workloads and had less control over new income sources than men. Ngigi (2017) evaluated adaptation actions within households in rural Kenya and found that women tended to adopt adaptation strategies related to crops, men to livestock and agroforestry activities. Chingala (2017) found substantial gender- and agerelated differences in control of access to animal feed, animal health, and water resources in beef producers in mixed crop-livestock systems in Malawi. In a review of agriculture-aquaculture systems in coastal Bangladesh, Hossain et al. (2018) showed that existing policies and adaptation mechanisms are not adequately addressing gender power imbalances, and women continue to be marginalized, leading to increasing feminization of food insecurity. Such studies highlight the need to consider gender and other social inequities when examining adaptation in mixed production systems, particularly in situations in which men and women have different levels of control over productive assets (Cross-Chapter Box GENDER in Chapter 18).

232425

5.10.3 Projected Impacts

262728

29

30

31

32

33

34

35

36

37

38

39

40

41

42

43

The impacts of climate change on risk in mixed farming systems are projected to be dependent on market, ecosystem, and policy context (medium evidence, low agreement). In mixed crop-livestock farms in a semiarid region of Zimbabwe, Descheemaeker (2018) found that feeding forages and grain could alleviate dry-season feed gaps to the 2050s, but their effectiveness depended on the household's livestock stocking density. In comparing different commercial production systems, Tibesigwa (2017) found that under South African conditions, climate change to the 2050s will reduce productivity across the agricultural sector, with the largest impacts occurring in specialized commercial crop farms owing to their relative lack of diversity. Mixed farming systems were the least vulnerable in terms of relative effects on farm output; this applied to commercial and subsistence sectors (Tibesigwa et al., 2017). Other studies suggest increased risk in mixed systems in semiarid conditions. In northern Burkina Faso, Rigolot (2017) examined different crop fertilization and animal supplementation levels under RCP8.5 to the 2050s. They found that although aggregate profits could be increased via moderate levels of inputs, the use of external inputs may increase risk because of marginal costs exceeding marginal benefits in lower rainfall years. In the Western Australian wheat belt, Thamo (2017) assessed climate-change-induced shifts in farm profitability to the 2050s. For most options, the adverse effects on profitability were greater than the advantageous effects, profit margins being much more sensitive to climate change than production levels. However, in the same system Ghahramani (2018) evaluated adaptation options to 2030 and found that a shift to a greater reliance on livestock could be profitable, even in years with low rainfall.

444546

47

48

49

Risk management in integrated production systems may constitute a barrier to uptake of adaptation options (Rigolot et al., 2017). Watson (2018) highlighted the current lack of financial risk management tools that could be used in smallholder coastal communities. Alongside other risk management tools such as weather-based index insurance, risk pooling may find wide application in different farming systems as an effective adaptation measure (*medium agreement, limited evidence*) (Hansen et al., 2019a).

505152

53

54

55

56

57

Climate change impacts on productivity of agroforestry systems are similar to individual perennial crops, although there is limited research on tree crops (see section 5.4.1.2). Impacts include increased temperature or water stress, an increase in pathogens affecting crops, changes to pollinator abundance, and changes in the nutrient content of one or more of the agroforestry components. Many tree products such as fruits and nuts are grown in agroforestry settings. The quality and nutrition of these products and other specialty crops are often negatively affected by rising temperatures, ambient CO₂ concentrations, and tropospheric ozone

(Ahmed and Stepp, 2016). There is also evidence that the fungus coffee rust will be positively affected by climate change (Avelino et al., 2015; Bebber et al., 2016), with adverse effects on coffee agroforestry systems.

While shade trees can ameliorate increasing stand temperatures that will significantly impact arabica coffee (Ovalle-Rivera et al., 2015; Schroth et al., 2015), the opposite can also be true. Comparing shade and full-sun coffee systems in Ghana, Abdulai (2018) concluded that the leguminous tree species providing shade and additional nitrogen led to soil water competition with the coffee trees during severe drought, resulting in enhanced coffee mortality. On the other hand, experimentally induced drought in a soybean-intercropping agroforestry system in eastern Canada led to crop losses in the monocropping system only, whereas N-fixation declined in both systems (Nasielski et al., 2015). Thus, balancing the synergies and tradeoffs of multiple component systems is necessary based on local context. While species diversification can enhance resilience to climate shocks, lack of water can constrain the implementation of agroforestry practices in arid locations (Apuri et al., 2018).

For people reliant on both agriculture and fisheries for food production, regional differences in productivity effects of climate change are expected; populations in LMICs that are already vulnerable will be most affected by simultaneous reductions in fisheries and agricultural productivity (Blanchard et al., 2017). Twelve out of 17 high-income countries in Europe showed projected increases in agricultural production where adaptive capacity is higher, and agricultural and food fisheries' dependence were lower. Some LMIC countries (Nigeria, Cameroon, Ghana, and Gabon) showed relative reductions in both fisheries and agricultural production, where food insecurity, human population growth, and fisheries overexploitation rates are high (Blanchard et al., 2017). Model projections under the RCP6.0 scenario show decrease in marine and terrestrial production to 2050 in 87 out of the 119 coastal countries studied, even though there is a wide variance in adaptive capacity and relative and combined dependencies on fisheries and agriculture (Blanchard et al., 2017). A projected 2050 move towards greater consumption of cultured seafood and less meat showed that aquaculture requires less feed crops and land, but was regionally dependent upon differing patterns of production, trade, and feed composition (Froehlich et al., 2018b).

[START BOX 5.7 HERE]

Box 5.7: Perspectives of crop and livestock farmers on observed changes in climate in the Sahel

The Sahel region of West Africa has experienced some of the most severe multi-decadal rainfall variations in the world: excessive rainfall in the 1950s–1960s followed by two decades of deficient rainfall, leading to a large negative trend until the mid-to-late 1980s with a decrease in annual rainfall of between 20 and 30%. Recently, there has been a partial recovery of annual rainfall amounts, more significant over the central than the western Sahel. This recovery is characterized by new rainfall features including false starts and early cessation of rainy seasons, increased frequency of rainy days, increased precipitation intensity, and more frequent and longer dry spells (Salack et al., 2015; Sanogo et al., 2015; Salack et al., 2016; Biasutti, 2019). The Sahel is experiencing a new era of rainfall extremes (Bichet and Diedhiou, 2018; Panthou et al., 2018), suggesting an intensification of the hydrological cycle (Doblas-Reyes et al., 2021).

The ways in which crop and livestock farmers in the Sahel have responded to climatic variability have been studied widely (Sissoko, 2011; Gonzalez et al., 2012; Jalloh et al., 2013; Gautier et al., 2016; Sultan and Gaetani, 2016; Zougmoré et al., 2016; Segnon, 2019). Local communities have developed an extensive Indigenous ecological knowledge system, enabling them to make use of ecosystem services to support their livelihoods and to survive environmental change (Nyong et al., 2007; Mertz et al., 2009; Lahmar et al., 2012; Segnon et al., 2015). These knowledge systems have been crucial in people's resilience to and recovery from major environmental change, such as the severe drought period experienced in the region in the 1970s and 1980s (Nyong et al., 2007; Lahmar et al., 2012; Segnon et al., 2015; Gautier et al., 2016; Zouré et al., 2019). As climate change became evident and a primary concern on the global agenda, interest in local people's knowledge and understanding of climate change has also increased (Mertz et al., 2009; Tambo and Abdoulaye, 2013; Traore et al., 2015; Kosmowski et al., 2016; Sanogo et al., 2017; Segnon, 2019).

- There is no simple understanding of crop and livestock farmers' response in the Sahel to rainfall variability.

 Nielsen and Reenberg (2010) developed human-environment timelines for the period 1950-2008 for a small
- 3 village in northern Burkina Faso, relating livelihood diversification and crop-livestock management changes
- 4 that map closely to local rainfall variability, such as fields abandoned in dry years and intense animal manure
- 5 use in wet years. Although they found a significant correlation between crop-livestock management practice
- 6 changes and major climatic events, the climate is only one of many interacting factors that influence local
- adaptation strategies (Mortimore, 2010; Nielsen and Reenberg, 2010; Sendzimir et al., 2011). Robust
- attribution of observed changes to specific change drivers remains a challenge.

Crop and livestock farmers' knowledge and perceptions of increases in temperature and temperature-related stressors (heat waves, number of extreme hot or cold days) are consistent with the observed meteorological data (Mertz et al., 2009; Mertz, 2012; Tambo and Abdoulaye, 2013; Traore et al., 2015; Sanogo et al., 2017; Segnon, 2019). Their perceptions of changes in rainfall amounts have not always been consistent with the observational record (Mertz, 2012; Segnon, 2019). Nevertheless, their perception of increases in dry spell occurrence during the rainy season and changes in rainfall pattern (onset, cessation, rainfall intensity, and distribution) were consistent with the recent observations (Barbier et al., 2009; Ouédraogo et al., 2010; Tambo and Abdoulaye, 2013; Salack et al., 2015; Traore et al., 2015; Kosmowski et al., 2016; Salack et al., 2016; Segnon, 2019). Rainfall patterns within the season, rather than the total amounts of rainfall, matter more for crop and livestock farmers in the Sahel (Segnon, 2019).

Crop and livestock farmers in the Sahel have a sophisticated understanding of the local climate. There is considerable potential to harness this knowledge, coupled with an enabling institutional environment, in developing policies and adaptation plans (Rasmussen et al., 2018); the Sahel is a region where meteorological stations and observed data are scarce (Buytaert et al., 2012; Nkiaka et al., 2017). A deeper understanding of the resilience of local ecological knowledge systems, in light of the hydro-climatic intensification currently experienced in the region and future changes, may well provide further insights into their long-term effectiveness.

[END BOX 5.7 HERE]

5.10.4 Adaptation Strategies

There is *medium confidence* in the effectiveness of changing the nature of the integration between crops and livestock as an adaptation: moving from crops to livestock, moving from livestock to crops, and moving

5.10.4.1 Increasing integration and diversity within mixed systems

from one species of livestock to others, for example (Roy et al., 2018). Such transitions that increase integration between farm enterprises may contribute to risk reduction and increased food security. In areas with adequate rainfall and relatively limited rainfall variability under climate change, where agricultural diversity is the greatest, transitions towards more diverse and integrated systems may bring substantial

adaptation benefits (Waha et al., 2018).

Barriers to increasing integration and diversification include policies which support cereals and crop specialization, lack of markets, limited post-harvest processing, limited technical or biophysical research on implementation and poor market infrastructure (Keatinge et al., 2015; Bodin et al., 2016; Garibaldi et al., 2016; Bassett and Koné, 2017; Kongsager, 2017; Rhiney et al., 2018; Roesch-McNally et al., 2018; Clay and King, 2019; Ickowitz et al., 2019). Proactive policy and market development are needed to reduce these barriers (Clay and King, 2019; Ickowitz et al., 2019; See 5.14.3.8 for Insurance).

5.10.4.2 Agroforestry as an adaptation–mitigation strategy for mixed systems

Agroforestry, the purposeful integration of trees or shrubs with crop or livestock systems, increases resilience against climate risks through a range of biophysical and economic effects (*high confidence*). Traditional agroforestry has been practiced for millennia and provides prime examples of sustainable agroecological production systems meeting the production, income, and socio-cultural needs of farming

agroecological production systems meeting the production, income, and socio-cultural needs of farming communities within their ecological niches, but market forces have often led to their demise (McNeely and

Schroth, 2006; Plieninger and Schaar, 2008; García-Martínez et al., 2016; Krčmářová and Jeleček, 2016; Coq-Huelva et al., 2017; Paudel et al., 2017; Doddabasawa et al., 2018; Maezumi et al., 2018; Lincoln, 2020). The wide range of options to associate different trees with crops, livestock and aquaculture allow agroforestry to be practiced in most regions, including those with precipitation regimes ranging from semiarid to humid. While most agroforestry systems occur in smallholder settings, there are examples of successful industrial-scale mechanized agroforestry systems (Feliciano et al., 2018; Lovell et al., 2018). Agroforestry delivers medium to large benefits to all five land challenges described in the SRCCL - climate change mitigation, adaptation, desertification, land degradation, and food security - and is considered to have broad adaptation and moderate mitigation potential compared with other land challenges (Smith et al., 2019c). Agroforestry is also able to deliver multiple biophysical and socioeconomic benefits (Table 5.12).

Table 5.12: Some of the biophysical and socioeconomic benefits of agroforestry.

Contribution	Pathway	References
Increased food security	Diversification of production, avoiding	Nath et al. (2016), Coulibaly et
and household income	tradeoffs between crop and tree products	al. (2017), Montagnini and
	•	Metzel (2017), Waldron et al.
		(2017), Blaser et al. (2018),
		Sida et al. (2018), Quandt et al.
		(2019), Amadou et al. (2020)
Increased productivity	Introduction of multiple species leading to	van Noordwijk et al. (2018),
per unit of land	higher land equivalency ratios	Reppin et al. (2019)
Improved biophysical	Via limiting soil erosion, facilitating water	Nguyen et al. (2013); Carsan et
site properties	infiltration, increasing nutrient use efficiency,	al. (2014), Rosenstock et al.
	improving soil physical properties, improving	(2014), Quandt et al. (2017),
	crop nutritional quality, modifying the site	Hoegh-Guldberg et al. (2018),
	micro-climate, and helping to buffer against	Sida et al. (2018), Wood and
	extreme events	Baudron (2018), de Leeuw et
		al. (2020), Muchane et al.
		(2020), Nyberg et al. (2020)
Enhanced biodiversity	Via integrating different perennial and annual	McNeely and Schroth (2006),
and supporting	species in different spatial or temporal	Imbach et al. (2017), Isbell et
ecosystem services	associations, thereby providing greater habitat	al. (2017), Sonwa et al.
	diversity for other species, including	(2017b),
	pollinators and predators	Tran and Brown (2019)
Enhanced cultural	Enhanced recreational, cultural and spiritual	Nyberg et al. (2020)
ecosystem services	uses	
Carbon dioxide removal	Via enhanced above-ground carbon	Ramachandran Nair et al.
	sequestration compared with most cropping or	(2009), Zomer et al. (2016),
	livestock systems, ranging from 2.6 -10 Mg C	Rochedo et al. (2018), Wolz et
	ha ⁻¹ yr ⁻¹ depending on regional and climatic	al. (2018), Crous-Duran et al.
	conditions (> 0.7 Gt CO ₂ e yr ⁻¹ globally	(2019), Platis et al. (2019)
	between 2000 and 2010)	
Enhanced gender balance	Via providing women with more diversified	Kiptot et al. (2014), Ngigi et al.
	income sources	(2017), Benjamin et al. (2018)
Strengthened urban &	Via provision of regulating and provisioning	Borelli et al. (2017)
peri-urban agricultural	ecosystem services such as shade, water	See Section 5.12
systems	infiltration, new food and livelihood	
	opportunities	

The adoption and maintenance of agroforestry practices require appropriate incentives or the removal of barriers (*high confidence*). Agroforestry adoption has been limited to date in both higher-income and lower-income countries. Several constraints need to be carefully addressed for successful scaling up of agroforestry systems, including costs of establishment, limited short-term benefits, lack of reliable financial support to incentivize longer-term returns on investments, land tenure, knowledge of and experience with trees and the management of multiple component systems, and inadequate market access, (Coulibaly et al., 2017; Iiyama et al., 2017; Jacobi et al., 2017; Kongsager, 2017; Hernández-Morcillo et al., 2018; Iiyama et al., 2018; Lincoln, 2019). Kongsager (2017) Roupsard et al. (2020) also highlight the need for vertical integration of measures from local to national scales to successfully address local barriers to adoption. Although there are

few studies evaluating the long-term performance of agroforestry systems (Coe et al., 2014; Meijer et al., 1 2015; Brockington et al., 2016; Kongsager, 2017; Toth et al., 2017), the available results suggest that 2 successful adoption of agroforestry practices depends strongly on the local enabling environment, including 3 appropriate markets, technologies, and delivery systems (medium evidence, high agreement). 4

5 6

7

5.10.4.3 Links between crops and aquaponics-hydroponics as adaptation

Hydroponic systems produce plants in a soilless environment requiring mineral fertilizers to meet plant 8 nutritional needs, whereas aquaponics combines an aquaculture production system with hydroponics, where 9 fish waste provides nitrogen, phosphorous, and potassium for plant growth and nitrifying and mineralizing 10 bacteria act as filters (Goddek et al., 2015; Pérez-Urrestarazu et al., 2019; Ghamkhar et al., 2020). The 11 relative environmental impact of hydroponic systems is lower compared with conventional systems owing to 12 the significant reductions in land use and fertilizer usage (high confidence) (Goddek et al., 2015; Datta et al., 13 2018; Pantanella, 2018; Suhl et al., 2018; El-Essawy et al., 2019; Jaeger et al., 2019; Monsees et al., 2019; 14 Mupambwa et al., 2019; Pérez-Urrestarazu et al., 2019; Ghamkhar et al., 2020). While studies indicate that 15 aquaponics and hydroponics have higher yields and a lower environmental footprint than conventional 16 agriculture (medium confidence), aquaculture and heated greenhouse production (Pantanella, 2018; Romeo et 17 al., 2018), aquaponic production may need to be coupled, decoupled, or have double-recirculation systems to 18 meet the different requirements of farmed fish and crop species (Pantanella, 2018; Suhl et al., 2018; 19 Mupambwa et al., 2019). Aquaponics and hydroponics are a promising adaptation option for urban 20 agriculture, benefits including a protected growing environment from climate extremes, reduced GHG 21 emissions related to food transportation, reduced food waste, rainwater harvesting and use of food waste 22 (medium agreement, limited evidence) (Goddek et al., 2015; Al-Kodmany, 2018; Clinton et al., 2018; 23 Weidner and Yang, 2020). Such systems show promise for reducing food production environmental 24 footprints and increasing food security, particularly in arid or water-stressed environments (Doyle et al., 25 2018; Mupambwa et al., 2019). Barriers to aquaponics and hydroponics adoption include market acceptance 26 of cultured fish species and desirability of plant crops, lack of expertise, legal constraints or high investment 27 costs and financial feasibility (Bosma et al., 2017; Al-Kodmany, 2018; Datta et al., 2018; Pantanella, 2018; 28 El-Essawy et al., 2019; Martin and Molin, 2019; Pérez-Urrestarazu et al., 2019; Specht et al., 2019). There is 29 high confidence (high agreement, medium evidence) that a major barrier to hydroponic and aquaponics 30 adoption is the requirement for skilled operators (Goddek et al., 2015; Bosma et al., 2017; Datta et al., 2018; 31 McHunu et al., 2018; Pantanella, 2018), which could be mitigated by decoupling systems and disciplines 32 (Pantanella, 2018). As yet, these systems are not widely implemented and information on their climate

34 35 36

37

38

33

5.10.4.4 Transitions in and between mixed systems as adaptation strategy

Transitions in and between the different elements of integrated agricultural systems can be an effective adaptation option (medium confidence). Havlik et al. (2014) projected that by 2030 market-driven autonomous transitions toward more efficient production systems would increase ruminant meat and milk productivity by up to 20% and decrease emissions by 736 MtCO₂e·y⁻¹, most of this arising through avoided emissions from the conversion of 162 Mha of natural land. Weindl et al. (2015) assessed the implications of several climate projections on land use change to 2045 and found that shifts in livestock production towards mixed crop-livestock systems would represent a resource- and cost-efficient adaptation option, reducing global agricultural adaptation costs and abating deforestation by about 76 million ha globally. Both studies suggest that public policy support for transitioning livestock production systems to increase their efficiency could be an important lever for reducing adaptation costs and contributing to emissions reductions. This policy support could include modified regulatory and certification frameworks that incentivise livestock producers to adapt and mitigate (Weindl et al., 2015).

49 50 51

52

53

54

55

56

57

46

47

48

Recent reviews have summarised literature on production system transitions, driven at least partly by a changing climate or changing climate variability, that sometimes involves substantial shifts in enterprises and land configurations. These reviews found several cases of transitions affecting pastoral and mixed systems, with a range of responses including intensification, diversification, sedentarisation, as well as the abandonment of agriculture (see section 5.14.3.1, Vermeulen et al., 2018; Thornton et al., 2019). The consequences of these system transitions have been mixed; in some cases, the household level outcomes have been beneficial, while in others not. Policy environments, defined in terms of multi-level governance

change impacts is limited.

structures and institutions, are critical enablers of change. The vulnerability of many crop-livestock keepers to climate change is particularly affected by property and grazing rights (*high confidence*). Identifying the winners and losers from changes in land ownership and the use of communal lands in the coming decades is a key challenge for the research agenda, particularly as climate change impacts in the marginal lands intensify (Reid et al., 2014).

[START BOX 5.8 HERE]

Box 5.8: Climate Adaptation and Maladaptation in Cocoa and Coffee Production

Coffee and cocoa are important crops in low latitude regions where agriculture is projected to be heavily impacted by climate change. Both crops are at risk from climate change impacts by 2050 (Baca et al., 2014; Ovalle-Rivera et al., 2015; Chemura et al., 2016; Schroth et al., 2016; Bacon et al., 2017; Schreyer et al., 2018; de Sousa et al., 2019; Lahive et al., 2019; Pham et al., 2019; Cilas and Bastide, 2020). Chocolate and coffee are notable among foods in that their carbon footprint ranges from negative to high, as these industries include both low-input agroforestry systems that have many co-benefits, and high-input monoculture systems where crops are grown without shade, in some cases on sites that have been deforested (Poore and Nemecek, 2019). While the coffee industry in many countries has already transitioned from agroforestry to a full-sun production (Jha et al., 2014), the cocoa industry is at a turning point with many growers deciding whether to move to the potentially more productive 'full-sun system', despite a general view that the agroforestry system is more resilient to climate change impacts (Rajab et al., 2016; Schroth et al., 2016; Farrell et al., 2018; Niether et al., 2020).

Shade-grown cocoa and coffee agroforestry systems provide an array of ecosystem services, including regulating pests and diseases, maintaining soil fertility, maintaining biodiversity and carbon sequestration (*high confidence*) (Jha et al., 2014; Rajab et al., 2016; Cerda et al., 2017; Pham et al., 2019). For example, a comparison of Indonesian cocoa stands found that total carbon stocks above and below ground were five times higher in multi-shade agroforestry stands compared to monoculture stands (57 compared to 11 Mg C ha⁻¹) and total net primary production was twice as high (18 compared to 9 Mg C ha⁻¹ yr⁻¹). The extra carbon sequestration was achieved without any notable difference in cocoa yield (Rajab et al., 2016). At higher levels of shade there can be negative impacts on the yield of the understory crop, but careful management of shade trees allows for both crops to thrive (Andreotti et al., 2018; Blaser et al., 2018; Niether et al., 2020).

Cocoa grown under shade in some situations may be more resilient to climate change (Schwendenmann et al., 2010; Schroth et al., 2016). Schwendenmann et al. (2010) implemented drought experimentally in the field and found shade trees increased drought resilience. Shade trees insulate the understory crop from the warming and drying sun (Schroth et al., 2016). On the other hand, full-sun cocoa systems may be more climate resilient in some cases (Abdulai et al., 2018), as interactions between understory trees and shade trees are complex; in addition to shade effects, evapotranspiration and root interactions must be considered (Niether et al., 2017; Wartenberg et al., 2020). Moving to a full-sun system may also involve additional inputs in irrigation, fertiliser, and labour. Neither (2020) reviewed the literature comparing the two cocoa production systems and concluded that the agroforestry system was superior in terms of climate adaptation.

The choice of cropping-system will have wide-reaching consequences for climate vulnerability and climate justice. Coffee and cocoa are often a main source of income for small-scale producers who are among the most vulnerable to climate hazards (Bacon et al., 2014; Schroth et al., 2016). Most of their produce is exported by large corporations and sold to relatively better-off consumers. In the context of climate justice, underlying structural inequalities (socioeconomic, ethnicity, gender, caste), marginality, and poverty help to shape the vulnerabilities of small-scale farmers to climate hazards (Beckford and Rhiney, 2016; Schreyer et al., 2018). Climate change may compound their vulnerability, if for example the loss of pollination services leads to a reduction in productivity (Avelino et al., 2015). Adaptation needs to consider the inequalities associated with the commodity chain, and the adaptative capacity of producers as they seek to move into the more advanced processing stages of the commodity chain to realize higher returns from their exports (Ovalle-Rivera et al., 2015). Blue Mountain Coffee is a 'specialty' coffee associated with a Protected Area forest ecosystem that attracts a high price premium owing to its distinct flavour and aroma. The livelihoods of coffee farmers in this region are characterized by multiple socioeconomic, environmental, and institutional

stressors related to climate change, pests, plant diseases and production costs. Some coping strategies employed by these coffee farmers have increased their susceptibility to future climate impacts (Guido et al., 2019). Davis (2017) showed that these coffee farmers' food security challenges could be alleviated by improved marketing of fruit tree products under shade coffee farming systems. Adaptation measures in such systems need to consider co-benefits and negative trade-offs, especially in vulnerable communities, to avoid widening further the inequalities, rural livelihood loss, migration, and marginalisation, and ensure progress towards the SDGs (*high confidence*).

[END BOX 5.8 HERE]

5.11 The Supply Chain from Postharvest to Food

The food system is more than just the production of food. It includes domestic and international transportation, storage, processing, market infrastructure and institutions that make up value chains, as well as the food environment in which consumers make food purchasing decisions (HLPE, 2017a). Climate change impacts along the value chain alter availability, access, and stability of food security. Nutrition-dense foods tend to be more perishable and are thus more vulnerable to limitations of food storage and transportation infrastructure (Ickowitz et al., 2019). Climate-change-related damage to food in storage (e.g., electricity failures and loss of cold storage) and transportation infrastructure (e.g., extreme weather events damaging roads and other infrastructure) could significantly decrease availability and increase the cost of highly perishable, nutritious foods such as fruits, vegetables, fish, meat, and dairy.

This discussion of the post–harvest food system (i.e., after production or catch) focuses on three key elements – food safety, storage, and domestic and international transactions – that could see significant climate change impacts, either directly or indirectly. Higher temperatures and humidity can increase post–harvest loss from pests and diseases, increase occurrence of food borne diseases and contamination, and raise the cost of refrigeration and other forms of preservation. Extreme weather events can cause disruptions to food transport networks and storage infrastructure. Changes in regional weather can cause production centres to shift locations, potentially requiring changes in storage and processing locations. Prices to producers and consumers will change although directions and magnitudes are determined by local conditions and policies.

Food *loss* is the harvest not used by industry or for food. Food *waste* is the subset of food loss that is potentially recoverable for food use. As a product moves in the postharvest chain to end users, post-harvest food loss from climate change can occur from improper handling to damage from microorganisms, insects, rodents, or birds. Post-harvest losses in quality can be the result of stresses and damage to a plant or animal before harvest, including from climate change (Hodges et al., 2011; Medina et al., 2015a). Food *waste* caused by climate change may occur at both retail units and homes because fresh ingredients and freshly prepared foods are vulnerable to quality reduction and spoilage from exposure to higher temperatures and humidity. Food waste also contributes to climate change by utilizing resources that emit GHGs (Galford et al., 2020).

5.11.1 Current and Future Climate Change Impacts on Food Safety

Emerging food safety risks from climate change include those posed by toxigenic fungi, plant and marine based bacterial pathogens, harmful algal blooms (HABs), increased use of chemicals (plant protection products, veterinary drugs) potentially leaving residues in food (European Food Safety Authority Panel on Plant Protection Products and their Residues et al., 2017; Deeb et al., 2018; Mbow et al., 2019; FAO et al., 2020).

Mycotoxins, produced by toxigenic fungi found on many crops, contaminate food and feed and cause a wide range of adverse impacts to human and animal health. Climate change can affect the growth and geographical expansion of these fungi (*high confidence*) (Wild et al., 2015; Battilani, 2016; FAO and WHO, 2016; Watson et al., 2016b; Alshannaq and Yu, 2017; Chen et al., 2018a; Avery et al., 2019; Milicevic et al., 2019; Van der Fels-Klerx et al., 2019; FAO, 2020a; FAO et al., 2020).

Aspergillus flavus is a fungus that infects a range of crops and can reduce grain quality. Several strains also produce aflatoxin, a particularly problematic mycotoxin. Increasing CO₂ and drought stress has little effect on growth of Aspergillus but significantly increases the production of aflatoxin (Medina et al., 2015b). In Europe one estimate is that the risk of aflatoxin contamination will increase in maize in a $+ 2^{\circ}$ C temperature scenario in Europe with nearly 40% of Europe exceeding the current legal limits (Battilani and Toscano, 2016). In Malawi, maize aflatoxin levels above EU legal thresholds are possible for most of the country by mid-21st century (Warnatzsch and Reay, 2020). The occurrence of toxin-producing fungi will increase and expand from tropical and subtropical areas into new regions and where appropriate capacity for surveillance and risk management is lacking (medium confidence) (Miller, 2016). The increase in toxigenic fungi in crops, and consequent contamination of staple foods with mycotoxins, will increase the risks of human and animal exposure (high confidence) (Botana and Sainz, 2015; Rose and Wu, 2015; Battilani, 2016; Avery et al., 2019; Bosch et al., 2019; Milicevic et al., 2019; Moretti et al., 2019; Van der Fels-Klerx et al., 2019; FAO, 2020a).

In aquatic systems, mycotoxins produced by *Vibrio* during HABs also cause food safety problems (*high confidence*) (Botana, 2016; Estevez et al., 2019; section 5.8). Increased poleward expansion of Vibrios in coastal mid- to high-latitude areas has been observed (Baker-Austin et al., 2017). Vibrio-related mortalities from finfish consumption are expected to rise with climate change (water temperature, salinity, oxygen and pH) (*medium confidence*) (Mohamad et al., 2019a; Mohamad et al., 2019b). For shellfish species oxygen deficits (Mohamad et al., 2019b), sea-level rise (Deeb et al., 2018) and temperature (Green et al., 2019) will be most important for food safety.

Food safety is also anticipated to worsen from increased contaminant bioaccumulation under climate-induced warming (*high confidence*) (Sections 3.5.8, 3.5.9, 5.8, 5.9, Bindoff et al., 2019;), with changes in pathogen, parasite, fungi and virus abundance and virulence (Bondad-Reantaso et al., 2018). Coastal communities who depend on fisheries for livelihoods and nutrition are especially vulnerable (Hilmi et al., 2014; Golden et al., 2016; Bindoff et al., 2019).

Occurrence of bacterial pathogens such as Salmonella and Campylobacter will increase with rising temperatures (*high confidence*). Foodborne pathogen risks will increase through multiple mechanisms, though in general the impacts of climate change on different pathogens are uncertain (Akil et al., 2014; Hellberg and Chu, 2016; Lake and Barker, 2018). Even species within a genus can be affected differently. For example, higher CO₂ levels depress the growth rate of *F. graminearum*, an economically important pathogen on barley but have little effect on *F. verticillioides*, which is the most reported fungal species infecting maize.

Increases in rainfall intensity will have some effect on the transport of heavy metals by enhancing run-off from soil and increasing the leaching of heavy metals into water systems with magnitudes dependent on local conditions (*high confidence*) (Joris et al., 2014; Wijngaard et al., 2017). Methyl mercury (MeHg) is highly neurotoxic and nephrotoxic and bioaccumulates and biomagnifies through the food web via dietary uptake (fish, seafood, mammals) (Fort et al., 2016). Ocean warming facilitates methylation of mercury, and the subsequent uptake of methyl mercury in fish and mammals has been found to increase by 3–5% for each 1°C rise in water temperature (Booth and Zeller, 2005; FAO, 2020a). A changing climate will release mercury from snow and ice, raising the amount of mercury in aquatic ecosystems although its importance relative to industrial sources is unknown (Morrissey et al., 2005).

Increased frequency of inland floods has been associated with contamination of food with toxic and fatsoluble persistent organic pollutants (POPS), polychlorinated biphenyls (PCBs) and dioxins (Lake et al., 2014; Tirado, 2015; Alava et al., 2017). Exposure to POPs can lead to serious health effects including certain cancers, birth defects, and impairments to the immune, reproductive, and neurological systems.

Climate change—contaminant interactions may alter the bioaccumulation and biomagnification of POPs and PCBs as well as (MeHg) (Alava et al., 2017). Of particular concern is the pollution risk influenced by climate change in Arctic ecosystems and because of the bioamplification of POPs and MeHg in seafoods resulting in long-term contamination of traditional foods in Indigenous communities (Tirado, 2015; Alava et al., 2017).

The high risk associated with emerging zoonoses (animal diseases that can infect humans) and alterations in the distribution, survival and transmission of vectors and associated pathogens and parasites, could lead to an increased use of veterinary drugs and more rapid development of microbial resistance (European Food Safety Authority et al., 2020; FAO, 2020a) and higher veterinary drug residues in food of animal origin, potentially posing health issues for humans (Beyene et al., 2015; FAO et al., 2018; European Food Safety Authority et al., 2020). These outcomes will depend, at least in part, on the extent of changes in current regulatory systems for veterinary drugs. Preharvest stress on animals can increase the contamination of meat products with zoonoses. Climate change may also increase rodent populations and rodent-born zoonoses (Naicker, 2011). Extreme weather events that cause flooding, such as hurricanes or extreme rain events, increase the chance of inundating areas that contain waste from animal farms where antibiotics are used for production, increasing the spread of antibiotic-resistant bacteria into the surrounding environment (FAO, 2020a).

5.11.2 Current and Future Climate Change Impacts on Food Loss in Storage, Distribution and Processing

The potential for climate-change-based food losses exists in all parts of the food system – post-harvest storage, distribution, and processing – with the potential for impacts in one part of the system to be passed on to other elements (Davis et al., 2021). Storing a product destined for food use makes it available in times other than immediately after harvest, especially important for products with a pronounced seasonal availability or are not available from other regions with different seasons. Storage of fresh products (meat, fish, fruits, and vegetables) even with the best cold storage technology results in some quality loss relatively quickly. Higher temperatures increase the cost of maintaining quality. One estimate is that an increase in outdoor temperature from 17°C to 25°C increases cold storage power consumption by about 11% (James and James, 2010). Post–harvest storage of roots and cereals is subject to physical and quality losses from damage by mice, rats, and birds and by microorganisms such as the toxigenic fungi discussed above, all of which are expected to increase in warmer and more humid conditions.

The higher temperatures and humidity will generally raise storage costs and lower the quantity and quality of stored product, reducing producer incomes and raising consumer prices (*high agreement, medium evidence*) (Mbow et al., 2019). For example, in the US state of Michigan, climate change will shorten the period of reliably cold local storage of potato by 11-17 days and 14–20 days further south by mid-century and by 15–29 days and 31–35 days, respectively by late century. These changes would increase future demand for ventilation and/or refrigeration immediately after harvest and again in spring and early summer (Winkler et al., 2018).

Insects are a main source of food loss. Climate change can alter insect damage in at least two ways – increases in reproductive rate from temperature increases and changes in pheromone effectiveness (*high confidence*). Increasing temperature up to about 40°C raises the rates of insect food digestion and reproduction (Deutsch et al., 2018), but temperatures above that level are fatal for many insects (Neven, 2000). Most insects rely on pheromones to facilitate reproduction. Higher temperatures, but also increases in atmospheric CO₂ and O₃ levels, can affect this process. Insect species that rely on long-range chemical signals (such as ladybirds, aphids, bark beetles and fruit flies) will be most impacted, because these signals suffer from longer exposure to processes that reduce pheromone effectiveness (Medina et al., 2015b; Moses et al., 2015; Boullis et al., 2016; Verheecke-Vaessen et al., 2019).

There are several potential pathways for climate change impacts on processing that would negatively affect quality and appearance, but with limited research to date. For example, some studies have indicated that recent increases in temperature have decreased the appearance and milling quality of rice in the US and East Asia, owing to increased occurrence of chalky grains (Lyman et al., 2013; Morita et al., 2016; Masutomi et al., 2019; Ishigooka et al., 2021). Impacts on quality of perennial crops and annual fruits and vegetables are discussed above (Section 5.4.3 and Box 5.2).

5.11.3 Current and Projected Impacts on Transportation and Distribution: Domestic and International Trade

Regional differences in resource availability are a key underlying driver of domestic and international trade. Climate change can change resource availability, both in quantity and quality terms, altering trade flows, 2 prices, and incomes of producers. Climate change can also affect food access and its stability can be affected through climate change driven disruption of infrastructure (FAO et al., 2018; Mbow et al., 2019). Extreme events are expected to become more common as climate change progresses. Recent examples illustrate the 5 potential for trade disruptions. In March 2019, Cyclone Idai affected 1.7 million people in Mozambique and 6 920,000 in neighbouring Malawi, according to UN officials. The World Food Program reported that satellite imagery of flooding in central Mozambique showed an 'inland ocean' the size of Luxembourg with 8 potentially large impacts on distribution of existing supplies, and uncertain effects on future food production 9 and availability. The extreme rainfall events in the US state of Iowa in spring 2019 destroyed large numbers 10

of well-built grain silos. In addition, major road and bridge damage required rebuilding.

11 12 13

14

15

16

17

18

19

20

21

22

23

1

3

4

Trade plays a sizeable role in global food supplies. More than 1 billion people relied on international food trade in the early 21st century (Fader et al., 2013; Pradhan, 2014). Domestic and international trade flows can be dramatically affected by climate change impacts (medium evidence, high confidence) (Nelson et al., 2014; Pradhan, 2014; Wiebe et al., 2015). Since the impacts of climate change will not be uniform, profitable locations for exports production will change. In addition, the effects of increasing local weather variability caused by climate change means increasing variability of food availability for domestic use and international trade. Finally, extreme events driven by climate change can disrupt transportation along the food value chain. Countries more at risk of natural hazards that disrupt transportation and distribution, and with less extensive routes, are more vulnerable to climate change impacts. A global multi-hazard risk assessment (Koks et al., 2019) suggests surface and river flooding, which are projected to increase in a warmer climate, are the main hazards for road and railway infrastructure, increasingly disrupting international and domestic transportation of agricultural commodities.

24 25 26

27

28

29

30

31

Climate change impacts will increase most global prices relative to early 21st levels with varying effects on the cost of food imports (high confidence) (Nelson et al., 2014; Wiebe et al., 2015; Fujimori et al., 2018; Lee et al., 2018). For example, analysis using results from one study (using CMIP5 data for RCP8.5 and SSP2) found that net food importing countries in the early 21st century would see expenditures on food imports decrease by USD 36 billion in mid-century in real terms with climate change over a no climate change scenario. (Table 5.13).

32 33 34

35

Table 5.13: Net exports of agricultural products, by net exporting and net importing countries, 2010 and 2050 (billion constant parity US dollars), based on analysis in Beach et al. (2019)

	2010	2050
Net importers in 2010		
No climate change	-301	-838
Climate change	-301	-802

36 37 38

39

40

41

42

43

44

45

Global economic models with a focus on agriculture provide a perspective on the range of potential changes in market outcomes because of climate change. In one study comparing several SSPs to a future with no climate change to one with impacts from RCP8.5, 2050 yields with climate changes impacts are 17% smaller on average than those without climate change. Adaptation by farmers reduce that to an 11% decline. The change in 2050 prices of all crops and regions after climate change impacts and farm level adaptation is a mean 20% increase (Nelson et al., 2014). Substantial differences arise from both the heterogeneous impacts of climate change over crops and geography and the diversity of modelling approaches in the GCM and crop models. A later study with more socio-economic scenarios and fewer models got roughly similar results (Wiebe et al., 2015) as did a modelling study focused on food security in South Asian countries (Cai et al., 2016).

46 47 48

49

50

51

52

Most climate scenario modelling to date does not incorporate increasing variability nor the use of storage, a critical tool to manage variability. Two recent studies are exceptions. In one, climate change generally reduces mean yields and increases their variability in the Midwestern U.S. and causes modest increases in price volatility (Thompson et al., 2018). A second study (Chen and Villoria, 2019) focuses on maize net

importers across Africa, Asia, and Latin America during 2000–2015. A 1% increase in the ratio of imports to total consumption reduces domestic price variability by 0.29%. A 1% increase in stocks at the beginning of the season is correlated with a 0.22% reduction in the coefficient of variation.

5.11.4 Adaptation in the Post-harvest Supply Chain

The SRCCL (Mbow et al., 2019) findings on adaptation support targeting food value chains and intervention types to the needs of specific locations. Furthermore, adaptation choices will need to be dynamic as climate change impacts are expected to worsen over time.

As discussed above and in section 6.2.5, climate change is expected to cause increasingly severe effects on infrastructure needed for food security: roads and harbours for transport, water storage facilities for irrigation and storage facilities able to withstand climate-related damage. Three categories of adaptation could be considered – adoption of technologies already in use elsewhere, including indigenous and local knowledge, or available or near ready that become profitable as impacts become more severe, development of new technologies, and taking advantage of changing comparative advantage across regions. Specific examples of post-harvest technical adaptation options that are already available but could be more widely adopted include solar driers, cold storage facilities and transport and use of ultrasonic humidification of selected fruits and vegetables, a technology that has been shown in Europe to reduce losses in each post–harvest stage by 20% or more (Fabbri et al., 2018). Hermetic storage containers using community-based farmer research networks to scale out (Singano et al., 2020; Wenndt et al., 2021) also show promise. Another innovation is to introduce Aspergillus fungi that do not produce aflatoxins in biocontrol formulations, such as being undertaken in the Aflasafe project in Kenya (Bandyopadhyay et al., 2016).

International trade changes are a potentially important adaptation mechanism for both the short-term effects of climate variability and long-term changes in comparative advantage with globally substantial benefits but that are distributed unevenly (Mosnier et al., 2014; Baldos and Hertel, 2015; Fuss et al., 2015; Costinot et al., 2016; Hertel and Baldos, 2016; Gouel and Laborde, 2021). One estimate is that with a reduction in tariffs as well as institutional and infra-structural barriers, the negative impacts of climate change globally would be reduced by 64%, with hunger-affected import-dependent regions seeing the greatest benefit. However, in hunger-affected export-oriented regions, partial trade integration might lead to increased exports at the expense of domestic food availability (Janssens et al., 2020). It is possible for policy changes that result in increased trade flows to also increase the potential for maladaptation, for example by encouraging conversion of environmentally sensitive areas to agriculture (Fuchs et al., 2020; 5.13.3).

As discussed in section 5.4, climate change is expected to increase variability in yields. As long as the variability is not correlated across regions, trade flows within a year can partially compensate, with in-period exports from countries less affected to those that are. Alterations in trade flow patterns to accommodate these impacts will reduce the negative effects so long as this variability is not correlated across regions (UK, 2015; Janetos et al., 2017).

In terms of food safety impacts, (Lake and Barker, 2018) highlight a range of approaches to enhance preparedness for more serious foodborne disease effects from climate change: adoption of novel surveillance methods to speed up detection and improve intervention in foodborne outbreaks; genotype—based approaches to surveillance of food pathogens to enhance spatiotemporal resolution in tracing and tracking of illness; improving integration of plant, animal and human surveillance systems under the rubric of One Health, increased commitment to cross—border and global information initiatives; improved clarity regarding the governance of complex societal issues such as the conflict between food safety and food waste and strong user—centric (social) communications strategies to engage diverse stakeholder groups.

The range of potential adaptation approaches from production to transportation to reduce food loss and waste is captured in Figure 5.17 (Galford et al., 2020).

FLW interventions by value chain stage

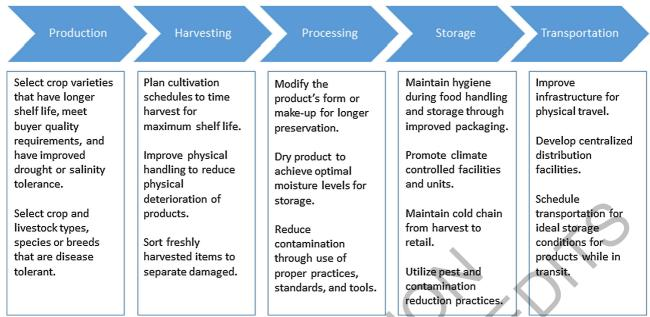


Figure 5.17: Examples of food loss and waste (FLW) interventions at five stages in the food value change (Galford et al., 2020).

The importance of reducing food loss and waste due to climate change is widely recognized, but literature on cost-effective reductions is sparse, particularly in low-income countries (Parfitt et al., 2010). A list of farm and post-harvest methods to reduce food loss (Sheahan and Barrett, 2017) includes potential farm interventions such as varietal choice, education in harvest and post-harvest handling, hermetic storage technologies (see above), chemical sprays and integrated pest management techniques in storage. The evidence on their effectiveness, especially in the face of increased climate change impacts, is limited.

5.12 Food Security, Consumption and Nutrition

5.12.1 Introduction

Food security and nutrition are key desired outcomes of food systems. Climate change is already contributing to reduced food security and nutrition and will continue to do so (*high confidence*) (Sections 5.4, 5.5, 5.8, 5.9, 5.10). Climate change impacts affect all four dimensions of food security: availability, access, utilization, and stability (Table 5.14) through both direct and indirect pathways.

Global food security improved dramatically in the 20th century even as global population increased from 2 to 6 billion. While some may assume that global food security is primarily provided by large-scale producers, research since AR5 has shown the sizeable role of small and mid-sized food producers in Asia, Africa and Latin America contributing to global food security and nutrition, while being highly vulnerable to climate change impacts on food security (Samberg et al., 2016; Herrero et al., 2017; FAO et al., 2018; Ricciardi et al., 2018).

In 2019 more than 750 million people in the world, almost 1 in 10 people, suffered from severe food insecurity, a figure which has risen since 2014 in every region except North America and Europe (FAO et al., 2020). Overnutrition, a result of high-calorie unbalanced diets, is also rising, with over 2 billion adults overweight or obese (FAO et al., 2018; Swinburn et al., 2019; FAO et al., 2020; Venkatesh Mannar et al., 2020; WHO, 2021). Many low and middle-income countries now have both high under- and overnutrition rates (FAO et al., 2018).

Q

There are multiple drivers of food security including changing dietary patterns, urbanization and population growth (HLPE, 2017b; FAO et al., 2018; Swinburn et al., 2019). Vulnerability to climate change impacts on food insecurity and malnutrition is worsened by other underlying causes, including poverty, multiple forms of inequality (e.g., gender, racial, income), low access to water and sanitation, macroeconomic shocks, and conflict (Smith and Haddad, 2015; Clay et al., 2018; FAO et al., 2018; Cook et al., 2019). Climate change frequently acts to compound these drivers of food insecurity (Table 5.14).

The covid-19 pandemic has increased vulnerability to food insecurity and malnutrition of particular groups and sectors in the food system, including low-income households, farmworkers, food service workers, informal food market sellers, and low-income countries dependent on food imports (Cross-Chapter Box COVID in Chapter 7). Climate change will compound pandemic vulnerabilities in the food system (*high agreement, low evidence*) (HLPE, 2020; UNDRR (United Nations Office for Disaster Risk Reduction - Regional Office for Asia and Pacific), 2020; WFP-FSIN, 2020). The pandemic may also increase coordination among sectors and a willingness to address food system weaknesses made visible by the impacts of COVID-19 (Blay-Palmer et al., 2020; Cohen, 2020; Ramos et al., 2020).

Ecosystem services, the provisioning, supporting, and regulating mechanisms we all depend on for food security and nutrition, are also undermined by climate change impacts (Section 5.4.3). Even in the absence of climate change, our current food system threatens to exceed planetary, regional, or local boundaries of long-term sustainable development (Campbell et al., 2017). Climate change will make efforts to reduce this threat more difficult to achieve (*medium confidence*) though many solutions to enhancing food security are also potential climate change adaptation responses (Sections 5.4, 5.6, 5.8, 5.10, 5.14).

5.12.2 Mechanisms for Climate Change Impacts on Food Security

Climate change is increasing the number of people experiencing food insecurity through greater incidence and severity of climatic impact drivers (CIDs), (Seneviratne et al., 2021) such as extreme heat, drought, and floods. Increasing CO₂ concentrations have positive effects on food and forage crops by enhancing photosynthesis and alleviating drought stresses (5.4.3.1, 5.5.3.1), but have negative effects on nutrient concentrations in food crops. Ocean acidification is also caused by increasing CO₂, causing negative impacts on aquatic systems. Tropospheric ozone concentrations already hinder crop production (Section 5.4.1.4). Several CIDs increase the number of people experiencing food insecurity (*high confidence*) (SROCC 2019, FAO et al., 2018; Mbow et al., 2019; Baker and Anttila-Hughes, 2020; Table 5.12).

Vulnerability to climate impacts on food security and nutrition vary by region and group. Countries that experience CIDs such as extreme heat, severe drought or floods and have a large proportion of the population dependent on rainfed agriculture or livestock for their livelihoods and food supply have experienced rising food insecurity due to climate change impacts (FAO et al., 2018; Cooper et al., 2019; Mbow et al., 2019). Children in Sub-Saharan Africa are particularly at risk of undernutrition and mortality from increasing temperatures (Belesova et al., 2019; Baker and Anttila-Hughes, 2020). An additional estimated 5.9 million children became underweight due to rising temperatures in 51 countries affected by El Niño Southern Oscillation intensity in 2015-2016 (Anttila-Hughes et al., 2021). Low-income urban households and marginalized groups such as landless and ethnic minorities are at risk of increased food insecurity due in part to climate change extreme events such as extended drought, floods or cyclones that interrupt supply chains and impact livelihoods (Rodriguez-Llanes et al., 2016; FAO et al., 2018; Algur et al., 2021). A systematic review in India found that women often experience greater workloads and stress during drought events (Algur et al., 2021).

In the subsequent sections, the four dimensions of food security will be discussed in relation to observed and projected impacts and vulnerabilities (Table 5.14).

Table 5.14: Impacts from climate change drivers on the four dimensions of food security. Adapted from Table 5.1 in SRCCL

Climatic impact drivers and mechanism	Examples of regions and groups most	References
for food security impacts	affected	
Food security dimension: Availability		

Increased heat and drought reduce crop and animal productivity and soil fertility and increase land degradation for some regions and crops.	Countries in which a large proportion relies on agriculture for livelihoods. Food production systems that rely on rainfed agriculture and pastoral rangeland. Urban populations and the poor.	FAO et al. (2018), Dury et al. (2019), Mbow et al. (2019), Section 5.4 and 5.5).
Extreme heat affects crop productivity. Combined with high humidity reduces agricultural labour capacity and animal productivity.	Countries and sectors that rely extensively on outdoor manual agricultural labor and experience high temperatures and humidity	Zander et al. (2015), Kjellstrom et al. (2016), Ioannou et al. (2017), Mitchell et al. (2017), FAO et al. (2018), Flouris et al. (2018), Kjellstrom et al. (2018), Levi et al. (2018).
Increasing temperatures and precipitation changes increase and shift crop and livestock pests and diseases	East African pastoral groups who experienced increased livestock morbidity and mortality from Rift Valley Fever in El Niño years.	Bebber (2015), FAO et al. (2018), Mbow et al. (2019), Sections 5.4.1.3 and 5.5.1.3
Increasing temperatures and drought stress has led to higher post-harvest losses due to mycotoxins.	Tropical and sub-tropic regions with limited food safety surveillance	Miller (2016), FAO et al. (2018), Section 5.11
Rising ocean temperatures, marine heatwaves and ocean acidity has reduced availability of fish in coastal communities.	Coastal people and coastal areas of tropical countries with high dependence on fisheries e.g., West African coastal communities	Hilmi et al. (2014), Golden et al. (2016), Bindoff et al. (2019), Section 5.8 and 5.9
Increased number and intensity of extreme events such as cyclones lead to reduced food production and distribution from crop damage, increased pest incidence and transportation disruption.	Delta regions where there are high populations and are often important food production regions. E.g., Cyclone Nargis in Myanmar estimated to reduce crop production by 19%, production declined for subsequent 3 years.	Omori et al. (2020)
Increased atmospheric CO ₂ concentrations increase total plant biomass and plant sugar content, which can increase crops as well as pests and weeds. High CO ² also reduces transpiration during drought which can increase plant drought resistance.	All regions are anticipated to have increased atmospheric CO ² concentrations, but due to impacts of other CIDs (e.g., drought, heat stress, pests), the impacts on crop growth, forage, and subsequent food availability are mixed.	Iizumi et al. (2018); Canadell et al. (2021), Ranasinghe et al. (2021), Cross-Chapter Box MOVING PLATE this Chapter)
Food security dimension: Access		
Increased drought and flood events and increased pests and disease from rising temperatures lead to loss of agricultural income due to reduced yields, and higher costs of production inputs such as water. Reduced ability to purchase food leads to lower dietary diversity and consumption levels.	Low-income smallholder farmers and pastoralists in Ethiopia, Mali, Niger, Malawi, Zambia, and Tanzania.	Saronga et al. (2016), Giannini et al. (2017), FAO et al. (2018) Mbow et al. (2019) Omori et al. (2020)
Increase in number and intensity of extreme weather events (e.g droughts, floods) lead to increased food prices, which often leads to lower dietary diversity as well as lower consumption levels.	Low-income consumers. Women and girls.	FAO et al. (2018), Mbow et al. (2019), Ilboudo Nébié et al. (2021)
Extreme events (e.g. floods) disrupt food storage and transport networks, reducing access and availability of food supplies.	Countries dependent on food imports e.g Small Island Developing States. Poor households living in flash flood and saline zones in Bangladesh who rely on monocropped rice. Women and children may experience greater impacts from extreme events.	Toufique and Belton (2014), FAO et al. (2018), Hickey and Unwin (2020), Algur et al. (2021)
Food security dimension: Utilization (food		
Increased temperatures reduce food safety caused by microorganisms, including increased mycotoxins in food and feed.	Countries with limited food safety surveillance systems.	FAO et al. (2018), Mbow et al. (2019), Section 5.11

Climate change extreme events make fruits and vegetables relatively unaffordable compared to less nutrient dense foods.	Urban low-income households and rural households who purchase the majority of their food. Children in regions such as West Africa, with lower access to diverse food types as a result of climate impact drivers e.g. drought.	An et al. (2018), Algur et al. (2021), Baker and Anttila-Hughes (2020), Niles et al. (2021)
Rising air temperatures, ocean warming, and high CO ₂ conditions increase risk of food poisoning and pollutant contamination of food through increased prevalence of pathogens (e.g., mycotoxins), harmful algal bloom, and increased contaminant bioaccumulation and threaten human health.	Low-income tropical countries where current ability to reduce and monitor mycotoxin contamination is limited. Coastal Indigenous Peoples and other poor populations in coastal areas of tropical countries with high dependence on fisheries e.g., west African coastal communities	Golden et al. (2016), Bindoff et al. (2019), Sections 5.7, 5.8, 5.9, 5.11
Increased atmospheric CO ₂ concentrations reduce nutritional quality of grains, some fruits, and vegetables.	Low-income households who have limited access to range of diverse foods.	Mbow et al. (2019), Section 5.4
Rising ocean temperatures, marine heatwaves and ocean acidity reduce fish populations, which reduce consumption of fish high in iron, zinc, omega-3 fatty acids and vitamins in areas where fish populations decline.	Coastal areas of tropical countries; coastal Indigenous Peoples and other groups who rely on fisheries.	Golden et al. (2016); Bindoff et al., 2019; Section 5.7, 5.8, 5.9
Food security dimension: Stability		
Increased frequency and severity of	Landlocked countries; low-income countries	Toufique and Belton
extreme events (e.g., droughts and heatwaves) lead to greater instability of supply through production losses and disruption to food transport.	reliant on imports; lo- income households in areas prone to floods.	(2014), FAO et al. (2018), Algur et al. (2021), Section 5.11
Increased drought and flood events and increased pests and disease from rising temperatures lead to unstable incomes from agriculture and fisheries.	Small-scale producers (crops and livestock) and fishers	Ruiz Meza, (2015), FAO et al. (2018), Sections 5.8, 5.9
Climate change extreme events increase food prices due to climate shocks.	Low-income countries reliant on imports; Urban low-income households and rural households who purchase the majority of their food.	Bene et al. (2015), Peri (2017), Mbow et al. (2019), Section 5.11
Increased drought and flood events and increased pests and disease from rising temperatures cause widespread crop failure. Rising ocean temperatures, marine heatwaves, and ocean acidity lead to dramatic decline in fisheries contributing to migration and conflict.	Coastal communities in West Africa, SE Asia, and other tropical countries highly dependent on fisheries.	Golden et al. (2016), Bindoff et al. (2019) Mbow et al. (2019)
Reduced frost days and snow days will increase stability of food security in some temperate regions since there will be less loss of food crops to frost damage and a longer growing season. However, they also raise pest and disease risks due to increased range and overwintering.	Australia, most Asian regions, Europe, Central and South America, North America The benefits of yield gains at high latitudes may be tempered by greater risks of pests and pathogen damages.	Jones and Barbetti (2012), IPPC Secretariat (2021), Ranasinghe et al. (2021)

5.12.3 Observed Impacts

5.12.3.1 Impacts on food availability

All food production systems (crops, livestock, marine, fish, mixed, aquaculture) have been undermined by climate change and are expected to experience larger impacts in the future as described in earlier sections (see Sections 5.4.1, 5.5, 5.8, 5.9, 5.10). In addition, sudden production losses from extreme climate events can reduce food security (FAO et al., 2018; Cottrell et al., 2019; FAO et al., 2020; Anttila-Hughes et al., 2021). For example, a 2007 drought-induced crop failure in southern Africa led to severe food insecurity in

4

5 6

7

8

9

10

Lesotho because of the land-locked country's dependence on imports from South Africa that aggravated food availability and access under conditions of declining food production and land degradation (Verschuur et al., 2021). Pest and disease outbreaks in both crops and livestock due to climate change (Sections 5.4.1, 5.5.1) have also impacted food availability and access (see Box 5.8 Desert Locust case study). Loss in labour productivity from climate change-related heat stress is a growing problem.

[START BOX 5.9 HERE]

Box 5.9: Desert Locust Case Study: Climate as Compounding Effect on Food Security

At the end of 2019, desert locust swarms infested Eastern Africa and caused widespread damage to crops and pastures, threatening food security and livelihoods (Kimathi et al., 2020; Salih et al., 2020). The FAO estimates that over 200,000 ha of crop and pastureland were damaged, rendering 2 million people in the region acutely food insecure (IGAD, 2020). The desert locust infestation was facilitated by two tropical cyclones that created desert lakes in a usually dry region of Saudi Arabia. Moist soils, warm temperatures and ample vegetation provided a suitable environment for desert locust breeding and migration to Yemen and Somalia, where the pest remained uncontrolled due to conflict and spread to neighbouring countries. A series of political and socioeconomic weaknesses such as armed conflict, limited financial resources, and lack of early actions compounded the impact of the current invasion and made it the most damaging in 70 years (Meynard et al., 2020; Salih et al., 2020).

Although desert locusts have been here for centuries, this recent outbreak can be linked to a unique feature of the positive Indian Ocean Dipole event (IOD), in part caused by long-term trends in sea surface temperatures (Wang et al., 2020a). The warming of the western Indian Ocean has increased frequency and intensity of severe weather, including tropical cyclones (Roxy et al., 2014; Murakami H, 2017; Roxy et al., 2017). Under a 1.5° C warmer climate, extreme positive IODs are anticipated to occur twice as often, which could also increase the occurrence of pest outbreaks (Cai et al., 2018).

Climate change increases the need for robust adaptation measures, such as transnational early warning systems, biological control mechanisms, crop diversification, and further technological innovations in areas of sound and light stimulants, remote sensing, and modeling for tracking and forecasting of movement (Maeno and Ould Babah Ebbe, 2018; Peng et al., 2020). The desert locust outbreak and the role of the Indian Ocean warming show that the impacts of climate change extend can increase unpredictable events. Extreme weather events act as a compounding effect, exacerbated further by weak governance systems, political instability, limited financial resources, and poor early warning systems (Meynard et al., 2020).

[END BOX 5.9 HERE]

Climate change affects agricultural labour productivity through increased intensity and frequency of heat stress events, with those performing physical labour in high humidity and ambient temperatures most vulnerable to heat stress (*high confidence*) (Hsiang et al.; FAO et al., 2018; Kjellström et al., 2019; Antonelli et al., 2020; Shayegh et al., 2020). Labour capacity, supply, and productivity loss in moderate outdoor work due to heat stress is estimated between 2% and 14% depending on the location and indicator (Ioannou et al., 2017; Kjellstrom et al., 2018), with an overall estimate of 5.3% loss in productivity for outdoor work between 2000 and 2015 (*medium confidence*) (Watts et al., 2018) but as high as 14% in low-income tropical countries (Antonelli et al., 2020; Shayegh et al., 2020). Highly vulnerable occupation groups affected by heat stress include farmers, farmworkers and livestock keepers working outdoors in low-income tropical countries (*high confidence*) (Zander et al., 2015; Kjellstrom et al., 2016; Flouris et al., 2018; Kjellstrom et al., 2018; Levi et al., 2018). Farmworkers and small-scale food producers in high- and middle-income countries involved in outdoor labour are also affected by heat stress (Zander et al., 2015; Gosling et al., 2018; Szewczyk et al., 2018; Watts et al., 2021). There is also evidence that heat stress is affecting labour supply through variation in nutrition intake (Antonelli et al., 2020).

5.12.3.2 Impacts on food access (physical, economic, and socio-cultural) and vulnerabilities

- Increased extreme events (e.g., droughts, floods, and tropical storms, (Seneviratne et al., 2021) due to climate change are key drivers of recent rises in food insecurity rates and severe food crises in some regions (*high*
- confidence) (Section 5.4.1, Yeni and Alpas, 2017; FAO et al., 2018; Cooper et al., 2019; Baker and Anttila-
- Hughes, 2020; Bogdanova et al., 2021; Ilboudo Nébié et al., 2021). Extreme weather events reduce physical
- 5 and economic access to food, increase food prices, and compound underlying conditions of food insecurity
- and malnutrition such as low access to diverse healthy foods, and safe water (FAO et al., 2018; Niles et al.,
- 2021). Increased incidence of severe drought conditions since 2005 are contributing to food insecurity in
- affected regions, including Africa, Asia, and the Pacific (Chapter 7, Phalkey et al., 2015; FAO et al., 2018;
- 9 Cooper et al., 2019; Ilboudo Nébié et al., 2021; Verschuur et al., 2021;). In Arctic western Siberia, high
- temperatures, melting ice and forest and tundra fires have degraded reindeer pastures; Indigenous Peoples
- have reduced traditional diets and increased purchased food with increases in hypertension and related health
 - impacts (Bogdanova et al., 2021).

There is growing evidence that anthropogenic climate warming has already intensified climate extreme events induced by large-scale sea surface temperature oscillations such as ENSO (Herring et al., 2018; Seneviratne et al., 2021). For example, the 2015-2016 El Niño, the strongest for the past 145 years, induced severe droughts in southeast Asia, eastern and southern Africa, some intensified by anthropogenic warming (Funk et al., 2018). As a result, 20.5 million people faced acute food insecurity in 2016 (FSIN, 2017) and an estimated additional 5.9 million children became underweight (Anttila-Hughes et al., 2021).

Weather extreme events increased food prices and food price volatility (Peri, 2017), thereby worsening food insecurity (Shiferaw et al., 2014; Bene et al., 2015; Miyan, 2015; FAO et al., 2018; Ilboudo Nébié et al., 2021). Rising food prices can affect conflict, political instability, and migration (Bush and Martiniello, 2017) but the relationship between climate change, political instability and conflict is often mediated by other underlying factors such as poor governance (Chapter 7.2.7, Mach et al., 2019; Selby, 2019).

Low-income urban and rural households who are net food buyers are particularly affected by food price increases, with reduction of consumption of diverse food groups (*high confidence*) (Green et al., 2013; Villasante et al., 2015; FAO et al., 2018). Depending on the context, particular groups, including women, ethnic and religious minorities will be more vulnerable to worsening food insecurity from climate change impacts (Clay et al., 2018; Jantarasami et al., 2018; Nature climate change Editorials, 2019; Algur et al., 2021 and see Cross-Chapter Box GENDER in Chapter 18). Indigenous Peoples are often more vulnerable to climate change, due to conditions of poverty, limited resources, discrimination, and marginalization (*high confidence*) (Smith and Rhiney, 2016; Vinyeta et al., 2016; Jantarasami et al., 2018). Indigenous Peoples may experience loss of culturally significant foods and declining traditional ecological knowledge (Dounias and Ichikawa, 2017; Ross and Mason, 2020; 5.7).

5.12.3.3 Impacts on food utilization and vulnerabilities

Food utilization refers to the way the body most effectively uses food, and includes food preparation, food quality, and intra-household distribution. Food utilization is affected by climate change in several ways: food safety, dietary diversity, and food quality (Aberman and Tirado, 2014).

Climate change hazards have increased food safety risks (*high confidence*) including animal diseases (5.5), harmful algal blooms and marine toxins (Section 5.8, 5.9) and mycotoxins (Section 5.11). Other foodborne and waterborne infectious diseases such as cholera are further covered in Chapter 7.

Weather variability and extreme events (Seneviratne et al., 2021) have reduced availability and access to diverse foods to sell and to purchase in rural markets, thereby reducing access to affordable, diverse foods for both rural small-scale producers and net consumers, particularly for landlocked and low-income countries (high confidence) (Pant et al., 2014; Villasante et al., 2015; Alston and Akhter, 2016; FAO et al., 2018; Park et al., 2019; Niles et al., 2021) and otherwise marginalised communities (Algur et al., 2021). One study of 87 countries and 150 extreme events estimated that low-income food deficit and landlocked countries had reduced nutrient supply ranging from -1.6 to -7.6% of average supply, a significant portion of a healthy child's average dietary intake (Park et al., 2019).

Rural children in low-income countries are at particular risk of undernutrition from climate change impacts, due to a combination of factors: potential reduction in food quantity and quality from heat impacts; greater exposure from outdoor play and agricultural activities, and increased likelihood of heat exhaustion, vector borne and diarrheal diseases (Oppenheimer and Anttila-Hughes, 2016). A study of child growth data in 30 countries in Africa between 1993-2012 found that increased temperature was significantly related to children's wasting (Baker and Anttila-Hughes, 2020). Another study examined 30 years of climate data and child dietary diversity outcomes in 19 countries, and found that higher-than-average annual temperatures correlated with declines in child diet diversity at levels equal to or greater than other factors which often are the focus of policy, such as market access or education (Niles et al., 2021).

5.12.3.4 Impacts on food stability

Climate change has already changed the start and duration of the growing season and increased variability of rainfall in some places with impacts on food intake and nutritional status and income for low-income and small-scale producers (*medium evidence, high agreement*, (FAO et al., 2018; Cooper et al., 2019). Evidence to date suggests that climate change has negative impacts on the stability of food supply over the medium to long term, thereby affecting food stability (Myers et al., 2017b). Increasing number and intensity of adverse weather events, driven by climate change (Seneviratne et al., 2021), are important factors decreasing food stability, through reduced availability, increased local price volatility, reduced livelihoods for food producers and disruption to food transport (Toufique and Belton, 2014; Verma et al., 2014; Ruiz Meza, 2015; Clay et al., 2018; FAO et al., 2018; Mbow et al., 2019).

5.12.4 Projected Impacts on Food Security

5.12.4.1 Food availability and access

Climate change will have negative effects on food security and nutrition in 2050 (high agreement, medium evidence) (Amjath-Babu et al., 2016; Springmann et al., 2016; Lloyd et al., 2018; Richardson et al., 2018; see Chapter 7; Hasegawa et al., 2021a). How many people are affected will depend considerably on nonclimatic drivers of food security (van Dijk et al., 2021), but modelling studies agreed that climate change would increase the risk of food insecurity. For example, one study comparing an RCP8.5 scenario with one that has zero climate impacts estimates 65 million additional people (10% increase) will experience food insecurity due to climate change impacts in 2050 (modelling results in Nelson et al. (2018)). Another study accounting for climate extreme events estimates that by 2050, the number of people at risk of hunger will increase by 20% and 11% under high and low emission scenarios, respectively, owing to a once-per-100year extreme climate event (Hasegawa et al., 2021a). Sub-Saharan Africa and South Asia in this study were projected to be at the greatest risk, with triple the amount of South Asia's current food reserves needed to offset such an extreme event. Models suggest that food security and malnutrition impacts will be much more severe from 2050 onwards relative to pre-2050, but the scale and extent of the impacts will strongly depend on the greenhouse gas emission scenario (FAO, 2018a; Richardson et al., 2018). Due to climatic impact drivers and non-climate drivers of food insecurity, Sub Saharan Africa is projected to be the hardest hit, followed by south Asia and Central and South America, but contingent on adaptation level (Richardson et al., 2018; Hasegawa et al., 2021a).

Without adaptive measures, heat stress impacts on agricultural labour will increase with climate change (*high confidence*) (Im et al., 2017; Levy and Roelofs, 2019; Hertel and de Lima, 2020). Climate-change-related heat stress will reduce outdoor physical work capacity on a global scale. Depending on greenhouse gas concentrations, some regions will experience losses of 200 to 250 outdoor workdays per year at century's end. Using results from one study reporting experimental procedures to assess loss of work capacity (Foster et al., 2021) regions hardest hit in an SSP5-8.5 scenario include much of South Asia, tropical Sub-Saharan Africa and parts of Central and South America (Figure 5.18) de Lima et al. (2021) projected that negative impacts of warming on crop yields and labour capacity would affect crop production and cost for workers and labour-saving mechanisation, raising food price by 5 % at +3° from the baseline period (1986-2005) globally, with significant implications for vulnerable regions (sub-Saharan Africa and Southeast Asia). Large uncertainties, however, exist around population diversity and adaptive capacity (Vanos et al., 2019). Agricultural labour productivity impacts of heat attributed to climate change are expected to be worse in low- and middle-income countries (Kjellstrom et al., 2016). Adaptation options needed to protect agricultural

worker productivity outdoors and reduce occupational heat illnesses and deaths include cooled working environments, improved surveillance systems and education about the need to monitor (*high confidence*) (Xiang et al., 2016; Quiller et al., 2017; Flouris et al., 2018; Day et al., 2019; Vanos et al., 2019). Currently available options, however, are more difficult to achieve in lower-income economies (Kjellstrom et al., 2016; Im et al., 2017).

Temperature & humidity-driven reduction in first-hour physical capacity for outdoor work

Upper insets and arrows point to the only locations across the globe where the first hour loss of physical work capacity is 40% for the early century and end century SSP1-2.6 scenario. Other locations will have large capacity losses over the course of a work day. End century impacts will be much greater and more widespread under SSP5-8.5.

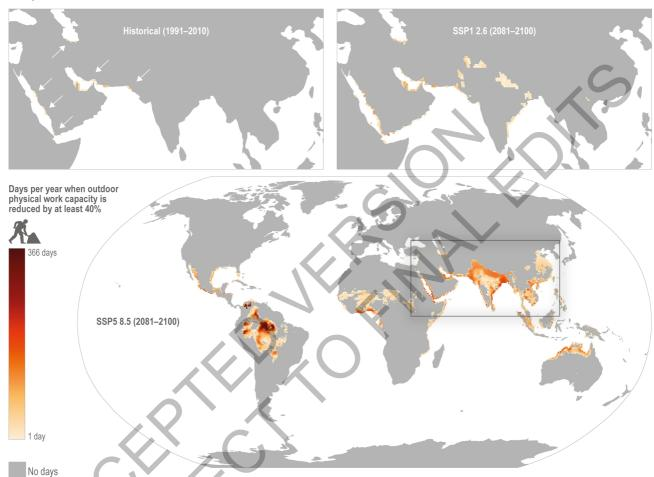


Figure 5.18: The number of days per year where physical work capacity (PWC) is less than 50% based on average daily air temperature and relative humidity (Foster et al., 2021). PWC is defined as the maximum physical work output that can be reasonably expected from an individual performing moderate to heavy work in a 'cool' reference environment of 15oC. Values plotted are from the early (A) and end of century (B) for SSP 585 using ensemble means from the ISIMIP CMIP6 data set. See SM5.4 for detail.

Under higher emission scenarios, food availability will be further reduced after 2050, due to the potential for widespread crop failure, and decline in livestock and fisheries stocks (Mbow et al., 2014; Kelley et al., 2017; Challinor et al., 2018; Hendrix, 2018; Bindoff et al., 2019). At +3° from the preindustrial era, all food production sectors will experience greater, and pronounced, losses due to climate change compared to +1.5° or +2° (see Sections 5.2, 5.4.3, 5.8.3 and 5.9.3).

Food insecurity from food price spikes due to reduced agricultural production associated with climate impact drivers such as drought can lead to both domestic and international conflict, including political instability (Abbott et al., 2017; Bush and Martiniello, 2017; WEF, 2017; D'Odorico et al., 2018; de Amorim et al., 2018; Chapter 7.2.7). While climate change impacts, including drought impacts on food security are important risk factors for conflict, other key drivers are often more influential, including low socioeconomic development, limited state capacity, weak governance, intergroup inequities, and recent histories of conflict

(medium confidence) (Mach et al., 2019; Selby, 2019; Chapter 7.2.7). The interaction between extreme weather events, conflict and human migration may increase vulnerability of particular communities of low-income countries (WEF, 2017; D'Odorico et al., 2018; de Amorim et al., 2018; Chapter 7). Further research is needed to better understand how increased drought-risk under future climate change might affect food prices and water availability (Abbott et al., 2017).

5.12.4.2 Projected impacts on food safety and quality

Increasing levels of CO₂ directly contribute to reduced food quality by reducing levels of protein, iron, zinc and some vitamins, varying by crop species and cultivars (*high confidence*) (Section 5.4.3, Myers et al., 2014; Smith and Haddad, 2015; Bisbis et al., 2018; Scheelbeek et al., 2018; Weyant et al., 2018; Zhu et al., 2018a). Higher levels of CO₂ are predicted to lead to 5-10% reductions in a wide range of minerals and nutrients (Loladze, 2014). Climate warming will also reduce food quality of seafood, by changing the long-chain polyunsaturated fatty acid content in phytoplankton (Section 5.8; Hixson and Arts, 2016).

[START BOX 5.10 HERE]

Box 5.10: Food Safety Interactions with Food Security and Malnutrition

Climate change significantly increases the future food safety risks (*high confidence*) (Sections 5.8.2, 5.8.3, 5.11.1, Box 5.9). Increasing temperatures and drought stress are expected to lead to greater aflatoxin contamination of food crops. Aflatoxins, a major foodborne hazard, contaminate staple crops and are associated with various health risks including stunting in children and cancer (Koshiol et al., 2017). In LICs, children with high exposure to aflatoxins were found to be more likely to suffer from micronutrient (zinc and vitamin A) deficiencies (Watson et al., 2016b). Climate change is expected to cause decreases in micro- and macronutrient content of foods, leading to an increased burden of infectious diseases, diarrhea and anaemia, with an estimated 10 % increase in disability-adjusted life years (DALYs) by 2050 associated with undernutrition and micronutrient deficiencies (Aberman and Tirado, 2014; Smith and Myers, 2018; Weyant et al., 2018; Zhu et al., 2018a; Ebi and Loladze, 2019; FAO, 2020a; Sulser et al., 2021b).

Children in low-income countries will be at greater risk of undernutrition from these multiple climate change impacts, including lower food availability, lower food quality, food safety and risk of diarrheal disease (*high confidence*) (Aberman and Tirado, 2014). One study of 30 countries in Africa estimated that by 2100, increased temperatures under RCP8.5 could increase children's wasting in western Africa by 37% and 25% in southern Africa (Baker and Anttila-Hughes, 2020).

The combination of climate change and the presence of arsenic in paddy rice fields is expected to increase the toxic heavy metal content of rice and reduce production by 2100, threatening food security and food safety mainly in low-income countries where rice is the main staple (Neumann et al., 2017; Muehe et al., 2019; Farhat et al., 2021).

[END BOX 5.10 HERE]

5.12.4.3 Reaching SDG2

Current projections indicate that it is *highly likely* that the UN SDG 2 ('Zero Hunger') by 2030 will not be achieved, with climate impacts one of several drivers on food security and nutrition preventing this goal including in Africa, Small Island States and South Asia (*high confidence*) (FAO et al., 2018; Otekunrin et al., 2019; Singh et al., 2019; Atukunda et al., 2021; Kumar et al., 2021; Vogliano et al., 2021). Integrated policy strategies that consider synergies and tradeoffs between different food system components would strengthen the likelihood of meeting SDG2 goals (Dyngeland et al., 2020; Lipper et al., 2020; Vogliano et al., 2021) (Grosso et al., 2020). Adaptation options which address climate risks for food security and nutrition are discussed below.

Since AR5 there has been increased research on adaptation options that address climate risks for food security and nutrition. In this section cultivar improvements, urban and peri-urban agriculture, changing

dietary patterns, integrated multisectoral approaches and rights-based approaches are assessed for their

potential as an adaptation option that addresses food security and nutrition. Feasibility and effectiveness

5.12.5.1 Potential, barriers, and challenges for genetically modified crops to address food security and

While biotechnology can be used as an adaptation strategy (Section 5.4.4.3), there is low confidence that

genetically modified (GM) crops can increase food security and nutrition in smallholder farming systems

relative to alternative agronomic strategies (National Academies of Sciences Engineering and Medicine,

empirical evidence supporting GM crops as a climate-resilience strategy remains thin (Leonelli, 2018).

Technical and social barriers and potential solutions are summarized in Table 5.15.

2016; Qaim, 2016). Some underline their potential in building resilience to changing climatic conditions, in

the form of enhanced drought/heat tolerance, pest/disease protection and/or reduced land usage, thus serving

to bolster food security and nutrition (Sainger et al., 2015; Muzhinji and Ntuli, 2021). Others suggest that the

4 5 6

8 9 10

16 17 18

11 12 13 14 15

19 20 21

22

Table 5.15: Barriers, challenges and potential solutions for GM crops

Barriers and challenges

nutrition

Major challenges as a food security and nutrition adaptation include the introgression of GM traits into host varieties (Dowd-Uribe, 2014), and confusion around proper growing practices that can accelerate resistance (Iversen et al., 2014; Fischer et al., 2015). The combination of the kinds of traits and restrictions that come from the predominant intellectual property rights instruments used in their commercialization, and concentration of plant and animal breeding industry (Bonny, 2017) mean that benefits from released GM crops tend to be captured disproportionately by farmers with more land, wealth and education (Afidchao et al., 2014; Ali and Rahut, 2018; Azadi et al., 2018) but also increase debt levels for growers (Dowd-Uribe, 2014; Leguizamón, 2014).

5.12.5 Adaptation Options for Food Security and Nutrition

assessment of several options is in section 5.14.

Underlying gender inequities also play a critical role in shaping food security and nutrition outcomes associated with the introduction of GM crops in part due to unequal control over income and agricultural decision-making; in some cases women reported decreased workload and enhanced decision-making power (Gouse et al., 2016), while in others the introduction of GM crops could increase workload and devalue womens' role as seed savers.(Carro-Ripalda and Astier, 2014; Addison and Schnurr, 2016).

Major hurdles for genetically modified crops include translating promising research results into real-world farming systems and consumer trust in the food product. Experimental programs have been dogged by issues including complications with the introgression of genetically modified traits into high-performing varieties (Dowd-Uribe and Schnurr, 2016; Stone and Glover, 2017), strict management regimes that clash with the realities of smallholder agricultural systems (Iversen et al., 2014; Whitfield et al., 2015), and a lack of attention to farmer decision-making (Schnurr, 2019).

Examples and potential solutions to barriers

One case study is the Water Efficient Maize for Africa program (WEMA), a Public Private Partnership that transplants a cold shock protein B, known as Droughtgard, into maize in order to mitigate yield losses from drought. Proponents suggest that this GM venture, which will be distributed free to smallholder farmers, represents the best strategy for ensuring stable yields in the face of climatic change across Africa (Kyetere et al., 2019). Critics argue that WEMA maize is not a good fit with the smallholder farming systems it is designed to benefit, with particular concerns around how farmers will access the extra inputs, credit, and labour that WEMA maize requires in order to be successful (Schnurr, 2019).

Emergent genome edited crops are considered a more precise, accessible and accelerated means of targeting stressors that matter to poor farmers, but evidence is limited (Kole et al., 2015; Haque et al., 2018; Zaidi et al., 2019). A more iterative and flexible adaptation approach beyond just genomic improvement to tackle the multiplicity of factors limiting smallholder production is anticipated to increase the likelihood that these promising technologies can enhance food security and nutrition (medium confidence) (Giller et al., 2017; Stone, 2017; Montenegro de Wit, 2019).

To address food security and nutrition, future breeding needs to move from just enhancing agronomic traits of a single crop to improving multiple traits of multiple crops suited to local conditions that will increase climate resilience of farming systems. To make breeding technologies scale-neutral, the policy structure is needed to support and protect smallholders (medium confidence).

5.12.5.2 Urban and peri-urban agriculture, vertical and horizontal

Urban areas have more than half of the global population and consume about 70 % of the total food supply (FAO, 2019b). The urban population is projected to grow further to about 70 % of the global population by 2050 (UN, 2018). Direct evidence supporting climate resilience of UPA is limited and contextual, but there is *medium confidence* of multifunctional benefits from UPA, depending on regions and types of UPA (Artmann and Sartison, 2018; Kareem et al., 2020). UPA takes different forms of production, and can be broadly classified into four categories, depending on operating characteristics and capital inputs (Table 5.16) (Goldstein et al., 2016). Controlled environments can protect crops, livestock, and fish from extreme weather events or pest and disease outbreak (Mohareb et al., 2017). Innovative indoor farming such as vertical farming can be highly productive with minimal water and nutrient supply but can be capital intensive with high energy demand (O'Sullivan et al., 2019) and those with aquaponics can be water demanding (Love et al., 2015). Currently, commodities are often limited to crops with short growing seasons such as leafy vegetables. Vertically grown crops are more expensive than field-grown produce, and thus not accessible for low-income urban dwellers (Al-Kodmany, 2018). Community and institutional unconditioned (outdoor) farms and gardens are better positioned to provide increased access to healthy food to those who need it (Eigenbrod and Gruda, 2015; Goodman and Minner, 2019).

Many UPA farmers are migrant workers or other socially marginalized racial and ethnic groups and often limited by access to land (Lawanson et al., 2014; Horst et al., 2017). There is *high agreement* that proactive policies for urban design accounting for food-energy-nexus and social inclusion including addressing questions of governance and rights to green urban spaces are necessary to enhance food provisioning and to gain multiple functions of UPA (Lwasa et al., 2014; Horst et al., 2017; Mohareb et al., 2017; Siegner et al., 2018; O'Sullivan et al., 2019; Titz and Chiotha, 2019; Halvey et al., 2020).

Table 5.16: Urban agriculture classifications based on operating characteristics and capital inputs (Goldstein et al., 2016; O'Sullivan et al., 2019), and a summary of literature search on positive and negative aspects.

Summary of adaptation option and evidence for improved food security and nutrition

Urban agriculture has two components – vertical (e.g., grown on or in buildings) and horizontal (grown on land within urban boundaries, in backyards and marginal spaces). The horizontal component of urban and peri-urban agriculture (UPA) has gained attention because of multiple functions that could improve food systems and ecosystem services under climate change (Revi et al., 2014; Artmann and Sartison, 2018; FAO, 2019b; Mbow et al., 2019; Chapter 6).

UPA cannot fully feed urban dwellers within its boundaries but can make an important contribution to local food security and nutrition (*medium confidence*) (Martellozzo et al., 2014; Badami and Ramankutty, 2015; Algert et al., 2016; Mohareb et al., 2017; Clinton et al., 2018; Kriewald et al., 2019). UPA is also expected to play important roles in ecosystem functions in addition to alleviating food shocks caused by natural disasters and reducing food mileage.

functions in addition to	functions in addition to alleviating food shocks caused by natural disasters and reducing food mileage.				
Categories and	Synergies	Tradeoffs			
Description					
Ground-based	- Multi-species cropping can increase access to	- Can increase the value of land and			
Unconditioned	diverse healthy foods and reduce food costs for	thereby push out lower income households			
Traditional, peri-	low-income households (Algert et al., 2016; Horst	via gentrification (Horst et al., 2017).			
urban field farms,	et al., 2017).	-unconditioned UPA is under strong			
market gardens,		pressure from other lucrative land-use			
community farms,	-Green cover helps to attenuate heat island effects,	demands and can be difficult to maintain			
community gardens,	reduce run-off and flood risks (Lwasa et al., 2015;	without addressing urban social inequities,			
home gardens.	Di Leo et al., 2016; Gondhalekar and Ramsauer,	(Martellozzo et al., 2014; Horst et al.,			
Building-integrated	2017; Artmann and Sartison, 2018; Small et al.,	2017; White and Bunn, 2017).			
Unconditioned	2019).				
		-Yields are lower than conventional, rural			
Rooftop gardens,	-Green garden spaces can reduce vulnerability to	production and water demand is high			
balcony agriculture,	heat stress and food insecurity for low-income	(Goldstein et al., 2016; Bisaga et al.,			
and green wall, but	neighborhoods and address racial inequities in	2019).			
production quantity is	access to green spaces if UA governance addresses				
small.	equity concerns (Horst et al., 2017; Titz and	- Air, soil and water quality in urban areas,			
	Chiotha, 2019; Halvey et al., 2020; Hoffman et al.,	can disturb crop production and reduce			
	2020)	food safety (Eigenbrod and Gruda, 2015;			
		Titz and Chiotha, 2019), and create health			

risks from contamination (Mok et al.,

2014) which causes mixed or even negative public perceptions against the

-Multi-species cropping helps to conserve

biodiversity (Lovell, 2010; Goldstein et al., 2016).

-Skill building and job opportunities (Lovell, produce (Specht et al., 2019; Menyuka et 2010; Mok et al., 2014; Horst et al., 2017), al., 2020). Trace metal contamination in sometimes in regions and for groups that have soils and plants is an increased risk in been socially and economically disadvantaged outdoor UPA (Eigenbrod and Gruda, 2015; (Horst et al., 2017). Titz and Chiotha, 2019). - cultural ecosystem service benefits through -May provide limited job and income opportunities in low income urban areas cultivation of specific crops, cultural learning, sharing culinary and garden knowledge and (Daftary-Steel et al., 2015; Biewener, strengthening social networks for socially 2016) marginalized ethnic, racial groups (Horst et al., 2017; Nadeau et al., 2019). - outdoor fields are exposed to rising temperatures and urban heat islands (Chapman et al., 2017). Low water -UPA provides social and health co-benefits such availability may be another limit for UPA as increased social interaction, physical and as a form of adaptation (Kareem et al., mental health benefits (Horst et al., 2017; White 2020; Tankari, 2020). In coastal cities, sea and Bunn, 2017). level rise and flooding from climate change impacts may make significant -can divert organic waste produced in cities as portions of cities unuseable for UPA compost, to reduce water contamination and input (Algert et al., 2016; Kareem et al., 2020). costs (Menyuka et al., 2020) Ground-based -Controlled environments can protect crops, -Power outages and/or system failure can livestock, and fish from extreme weather events or easily destroy the production system Conditioned pest and disease outbreak (Mohareb et al., 2017). (Small et al., 2019). Horticultural farms -Some building integrated conditioned farms can -Initial costs and energy requirements, using glasshouses or utilise wastewater and waste heat from buildings particularly are substantially higher than polyhouses. Often or other urban source (De Zeeuw et al., 2011; unconditioned farms (Goodman and exist on the city Thomaier et al., 2015; Mohareb et al., 2017). Minner, 2019; O'Sullivan et al., 2019). fringes. -Greenhouse gas emissions may be higher Aquaponics that grow - Innovative indoor farming such as vertical than conventional rural agriculture (Santo fish in aquaculture farming (VF) is highly productive with minimal et al., 2016) and full mitigation potential systems and reuse water and nutrient supply, but highly energyonly realized with low energy systems nutrient-rich demanding (O'Sullivan et al., 2019). (WGIII, 12.4) wastewater. One of Some initiatives combine with social justice the few options that goals and use abandoned buildings in low income -Commodities are often limited to shortprovide proteins in neighbourhoods to grow diverse food types for cycled crops such as leafy vegetables and urban farms. addressing food security of low income groups herbs and the produce is more expensive, Building integrated (Thomaier et al., 2015; Horst et al., 2017). which are difficult for the urban poor to Conditioned access (O'Sullivan et al., 2019). Rooftop glasshouses, fully indoor, artificially lit plant factories. Recent advancements include production using vertical stacks to produce more food per land area. Indoor aquaculture is also included.

5.12.6 Changing Dietary Patterns

Dietary change in regions with excess consumption of calories and animal-sourced foods to a higher share of plant-based foods with greater dietary diversity and reduced consumption of animal-sourced foods and unhealthy foods (as defined by scientific panels such as EAT-Lancet), has both mitigation and adaptation

benefits along with reduced mortality from diet related non-communicable diseases, health, biodiversity and other environmental co-benefits (*high confidence*) (Springmann et al., 2016; Springmann et al., 2018; Branca et al., 2019; Henry et al., 2019; Searchinger et al., 2019; Swinburn et al., 2019; Willett et al., 2019; Rosenzweig et al., 2020; Chapter 7.4.2.1.3 and WGIII Chapter 12). Reducing food waste, especially of environment- and climate- costly foods would further extend these benefits (Rosenzweig et al., 2020 and see section 5.11).

Dietary behaviour is complex: shaped by the broader food system (HLPE, 2017a), the food environment (Herforth and Ahmed, 2015; Turner et al., 2018) and socio-cultural factors (Fischler, 1988). Since most food-related decisions are made at a subconscious level (Marteau et al., 2012), achieving dietary change for personal health reasons has proven difficult: it seems unlikely that dietary change for climate will be achieved without careful attention to the factors that shape dietary choice and behaviour. Food environments, defined as "the physical, economic, political and socio-cultural context in which consumers engage with the food system to make their decisions about acquiring, preparing and consuming food" (HLPE, 2017a): 28), include food availability, accessibility, price/affordability, food characteristics, desirability, convenience, and marketing.

16 17 18

19

20

21

22

23

24

25

26

27

28

29

30

31

32

33

34

35

36

37

38

7

8

9

10

11

12

13

14

15

There are a range of options to change dietary patterns, but more research is needed in this area, adjusted to the regional, socio-economic, and cultural context. Studies of policy instruments to change diets include changes in subsidies, taxes, marketing regulation and efforts to change the retail physical environment. Subsidies directed at staple foods and animal sourced foods could be shifted towards diversified production of plant-based foods in order to change the relative price of foods and thus dietary choice (Franck et al., 2013; Harris et al., 2021). Taxes on animal-sourced foods that are climate-costly and unhealthy, as defined by scientific panels such as the EAT-Lancet report, could similarly impact relative price (Mbow et al., 2019; Willett et al., 2019). Regulation of marketing could change desirability of climate-unfriendly and unhealthy foods (Willett et al., 2019). Many of the same strategies used to increase sales by conventional food marketing efforts hold potential to change the desirability and people's preferences for plant foods which are strongly shaped by social-cultural norms. Studies have shown that changes to the number, placing, or prevalence vegetarian options on a menu (Bacon and Krpan, 2018; Kurz, 2018; Garnett et al., 2019; Gravert and Kurz, 2019), the relative price of vegetarian options (Garnett et al., 2021) and the "access" (order and distance) to vegetarian options in the retail physical environment (Garnett et al., 2020) can all increase consumption of plant-based foods and decrease meat consumption (Bianchi et al., 2018). Studies on food environment 'nudging' methods found that making the vegetarian meal option the default during conference registration or on a meal plan significantly reduced meat consumption (Campbell-Arvai et al., 2012; Hansen et al., 2019b). Studies simply educating people about the negative health and environmental/climate outcomes of meat consumption have been found to have very little impact (Byerly et al., 2018). More research is needed to understand the potential for motivational crowding in shaping pro-climate dietary choice, as has been demonstrated in development (Agrawal et al., 2015) and conservation interventions (Rode et al., 2015).

394041

5.12.7 Integrated Multisectoral Food Security and Nutrition Adaptation Options

42 43 44

45

46

47

48

49

50

51

52

53

54

Integrated multisectoral strategies that incorporate social protection are effective adaptation responses (*high confidence*) (Gros et al., 2019; Ulrichs et al., 2019; Medina Hidalgo et al., 2020; Daron et al., 2021; Ilboudo Nébié et al., 2021; Verschuur et al., 2021; 7.4.2, Cross-Chapter Box-GENDER in Chapter 18). Social protection programmes, such as cash transfers, weather index insurance and asset-building activities such as well construction, can support short-term responses to acute food insecurity in response to extreme events, but can also build adaptive capacity longer-term (Table 5.16, Costella et al., 2017; Ulrichs et al., 2019). An assessment of an adaptive social protection programme in the Sahel found that tailored seasonal forecasting can improve responsiveness to climate-related extreme events, but investment in capacity building and dialogue between forecasters, community groups and humanitarian organizations is needed (Daron et al., 2021). Forecast-based financing, which automatically disperses funds when threshold forecasts are reached for an extreme event (Coughlan de Perez et al., 2016), used in Bangladesh prior to a 2017 flood event allowed low-income, flood-prone communities to access better quality food in the short term without accruing debt (Gros et al., 2019).

Differentiated responses based on food security level and climate risk can be effective. A study of drought impacts on food security in Senegal between 1997-2016 recommended different adaptation strategies based on whether the region was a higher risk of acute short-term food insecurity and/or faced higher risk of drought (Table 5.16; Ilboudo Nébié et al., 2021). Given identified linkages between higher temperatures and extreme events with declines in child dietary diversity, safeguarding diverse diets is one important adaptation priority (Niles et al., 2021). Humanitarian responses are appropriate for short-term acute hunger, while in the medium term, home-grown school feeding programmes with diverse foods can support child nutrition and learning, and with local procurement can also increase income and food security of smallholder farmers (Ilboudo Nébié et al., 2021). Farmer associations can manage regional staple food storehouses, in which farmers store their harvest and receive credit, and can sell their harvest later in the season and pay back the credit with interest, strengthening local supplies and farmer income (Ilboudo Nébié et al., 2021).

A study in Lesotho examined the extent to which climate change increased the likelihood of an acute drought in 2007, and a related food crisis (Verschuur et al., 2021). Given land degradation, reliance on rainfed agriculture and food imports from neighbouring South Africa, the study recommended crop diversification, increased use of drought tolerant crop varieties and expanded trade partners in the medium to long term, to both strengthen regional food production, reduce risk of crop failure, and the likelihood of climate-induced drought from trade partners reducing food imports (Verschuur et al., 2021). A longitudinal study of smallholder coffee farmers in Nicaragua found that crop diversification, alongside crop management and varietal improvement, would help farmers strengthen food security long term in the face of climate hazards such as drought and coffee leaf rust (Bacon et al., 2021). Another medium to long-term adaptation response is to address systemic gender, land tenure and other social inequalities as part of an inclusive approach (Bezner Kerr et al., 2019; Khatri-Chhetri et al., 2020; Bacon et al., 2021). This long-term strategy could be part of a human-rights-based approach (HRBA, 5.12.8)

Table 5.17: Examples of adaptation responses to drought and floods by food security level and time frame. Adapted from Ilboudo Nébié et al. (2021) Table 4, with information from (Bahadur et al., 2015; Costella et al., 2017; Gros et al., 2019; Ulrichs et al., 2019; Medina Hidalgo et al., 2020; Bacon et al., 2021; Verschuur et al., 2021).

	Food insecurity level and time frame of adaptation				
Adaptation response to drought or floods	Acute, short- term	Moderate, medium term	Chronic, long-term	Resilience type	
Forecast-based financing (provides unconditional cash in advance of extreme event)	X			Anticipatory: people and systems are better prepared for	
Early warning systems / climate services and education for disaster preparation	X	X	X	climate shock by reduced exposure or	
Social protection programmes with regular provisions which allow for asset building e.g., savings, build informal networks, purchase of livestock	X	X		vulnerability.	
Humanitarian food aid and malnutrition treatment	X	X		Absorptive capacity: people or systems	
Home grown nutrition-sensitive school feeding programmes		X	X	cope with climate-	
Social protection programmes with short-term targeted response e.g., short-term cash transfers, food assistance for asset building e.g., wells	X			systems while and immediately after they occur.	
Weather index insurance program	X	X	X		
Regional grain banks run by farmer associations		X	X	Adaptive capacity: can adjust to long-	
Savings, credit and local food procurement support for smallholder farmers		X	X	term climate risks and disasters reduce	
Agroecosystem diversification, other agroecological practices to strengthen ecosystem services in long-term (see Box 5.10)		X	X	vulnerability to future shocks.	

Rainwater evacuation infrastructure combined	X	X	
with flood management and waste collection			
and urban gardening			
Drought or flood resistant crop varieties	X	X	
Expand trade partners beyond climactically	X	X	
connected partners			
Gender transformative or responsive	X	X	
agriculture programs			

1 2 3

5.12.8 Incorporating Human Rights-based Approaches into Food Systems

4 5 6

7

8

9

10

11

12

13

14

15

16

17

18

19

20

21

22

23

24

A human rights-based approach (HRBA), endorsed by the United Nations, is one strategy for addressing core inequities that are key drivers for food insecurity and malnutrition of particular groups such as low-income consumers, children, women, small-scale producers and different regions of the world (FAO, 2013; Claeys and Delgado Pugley, 2017; Caron et al., 2018; Le Mouël et al., 2018; Springmann et al., 2018; Tramel, 2018; HLPE, 2019; Willett et al., 2019). Climate change impacts, mitigation and adaptation approaches can also worsen inequities (Eastin, 2018; Borras et al., 2020). HRBA includes core principles of participation, accountability, non-discrimination, transparency, human rights, empowerment, and rule of law, which can be integrated into policymaking and implementation as part of transforming the food system (FAO, 2013; Caron et al., 2018; Toussaint and Martínez Blanco, 2020). The right to wellbeing can serve as the overarching umbrella of HRBA to addressing climate change within food systems and includes a right to health, right to food, cultural rights, the rights of the child and the right to healthy environment (Swinburn et al., 2019). A HRBA has a specific focus on those groups who are vulnerable due to poverty, discrimination and historical inequities and involves meaningful participation of vulnerable groups in governance, design and implementation of adaptation and mitigation strategies, including gender-responsiveness and integration of Indigenous Peoples' knowledge (UNHRC 2017; Caron et al., 2018; Mills, 2018). There can be conflicts and trade-offs, such as between addressing land rights or traditional fishing grounds, the right to food, and addressing climate justice concerns (Mills, 2018; Borras et al., 2020; section 5.13). Adaptation strategies that incorporate HRBA include legislation, programmes that address gender inequities in agriculture, agroecology, recognition of rights to land, fishing areas and other natural resources, protection of culturally significant seeds, and community-based adaptation that explicitly involves marginalized groups in governance (Mills, 2018; Tramel, 2018; Huyer et al., 2019; Borras et al., 2020; section 5.14).

25262728

29

30

5.13 Climate Change Triggered Competition, Trade-offs and Nexus Interactions in Land and Ocean

313233

This section presents information about the impacts generated by competition and trade-offs in food systems and discusses opportunities and challenges associated with the use of the Nexus framework.

343536

37

38

39

40

41

42

43

44

5.13.1 Impacts of Global Land Deals on Land Use, Vulnerable Groups, and Adaptation to Climate Change

Land deals, also known as large-scale land acquisitions (LSLAs), describe recent changes in access to land globally (Borras et al., 2011). Since 2000, at least 160 million hectares have been under negotiation (Land Matrix, 2021). Land deals surged after the 2007-2008 food price crisis and farmland investment boom (Fairbairn, 2014), with a diverse range of drivers (Arezki et al., 2015; Zoomers and Otsuki, 2017; Conigliani et al., 2018) including land-based climate change interventions (Dunlap and Fairhead, 2014; Davis et al., 2015a; Hunsberger et al., 2017; Franco and Borras, 2019). Examples are the expansion of biofuel crops (e.g. Yengoh and Armah, 2016; Aha and Ayitey, 2017), Afforestation and Reforestation (A/R) projects (Olwig et al., 2016; Richards and Lyons, 2016; Scheidel and Work, 2018), REDD+ (Bayrak and Marafa, 2016; Ingalls et al., 2018), conservation areas (Lunstrum, 2016; Schleicher et al., 2019), renewable energy installations (e.g. Sovacool, 2021), or natural disaster management (e.g. Uson, 2017).

45 46 47

48

49

50

Land deals raise important social justice questions (Franco et al., 2017; Hunsberger et al., 2017; Borras and Franco, 2018b; Borras et al., 2020; Sekine, 2021) (*high confidence*). Specific impacts of land deals vary according to their purpose, location, actors, land use history, and procedural aspects. However, multi-case analyses identify severe adverse impacts (Table 5.18). LSLAs are a significant driver of tropical forest loss

(Davis et al., 2020) increasing emissions through deforestation (Liao et al., 2021) and industrialization of agriculture (Rosa et al., 2021). LSLAs entail large water appropriations (Breu et al., 2016; Chiarelli et al., 2016; Adams et al., 2019) affecting local populations' access to water and food security (Dell'Angelo et al., 2018; Veldwisch et al., 2018). By increasing exported crops, and limiting local populations' access to land, LSLAs produce food security risks (Marselis et al., 2017; Müller et al., 2021b). Negative livelihoods impacts arise through enclosure of assets, elite capture (Oberlack et al., 2016), crowding out of small farmers (Nolte and Ostermeier, 2017) and reducing local populations' access to commons (Dell'Angelo et al., 2016; Giger et al., 2019). Indigenous People are affected facing high levels of violence in land acquisition conflicts (Dell'Angelo et al., 2021). The social burdens of land deals tend to be gendered (e.g. Fonjong et al., 2016; Nyantakyi-Frimpong and Bezner Kerr, 2017; Atuoye et al., 2021).

Local populations can experience declining access to livelihood resources and deteriorating food security, increasing gendered vulnerabilities (Yengoh et al., 2015; Faye and Ribot, 2017; Atuoye et al., 2021). Vulnerable groups displaced by land deals may face higher exposure to climate change (Dell'Angelo et al., 2017). LSLAs affecting common-pool resources governed by Indigenous institutions jeopardize the resilience and adaptive capacity of local socio-ecological systems (Dell'Angelo et al., 2016; D'Odorico et al., 2017; Hak et al., 2018; Haller, 2019; Haller et al., 2020). Growing land tenure insecurity may force farmers to engage in unsustainable farming and forestry practices (Aha and Ayitey, 2017; Gabay and Alam, 2017) and hinder agroecological innovations to manage climate risks (Nyantakyi-Frimpong, 2020b). Social justice concerns and vulnerability of local populations can be addressed by promoting land redistribution and recognition, particularly for customary lands of Indigenous and ethnic minorities; and land restitution to those who were forcibly displaced (Franco et al., 2015; Borras and Franco, 2018a).

Table 5.18: Adverse social and ecological risks and impacts of agricultural land deals on land use and vulnerable groups.

Land use	Impacts and implications	References (2014- present)
dimensions		
Forestry	Direct and indirect land use change provoked	Multi-case analyses
-	by LSLAs accelerate deforestation of tropical	Davis et al. (2020)
	forests globally.	
		Case study examples
		Davis et al. (2015b)
		Scheidel and Work (2018), Magliocca et
		al. (2020)
Energy use and	Expected land use changes provoked by	Multi-case analyses
access	agricultural LSLAs have high fossil-energy	Rosa et al. (2021)
	footprints. LSLAs may adversely affect local	
	population' access to energy resources.	
	, , , ,	
Carbon	LSLAs have high carbon footprints resulting	Multi-case analyses
emissions	from deforestation and industrialization of	Liao et al. (2021)
	agriculture.	Rosa et al. (2021)
		Case study examples
		Johansson et al. (2020)
		Liao et al. (2020)
Water use and	LSLAs frequently involve water	Multi-case analyses
access	appropriations, which may affect access to	Breu et al. (2016)
	water, traditional agriculture, and the human	Chiarelli et al. (2016)
	right to food of local populations.	Dell'Angelo et al. (2018)
		Constallation
		Case study examples
		Adams et al. (2019)
E1	ICIA for description of the first	Tejada and Rist (2018)
Food security	LSLAs pose food security risks by re-	Multi-case analyses
and nutrition	orienting crop production to nutrient-poor	Cristina Rulli and D'Odorico (2014)
	crops predominantly destined for export,	Mechiche-Alami et al. (2021)
		Marselis et al. (2017)

	and/or excluding local populations from	Müller et al. (2021b)
	agricultural land.	
		Conceptual studies Häberli and Smith (2014)
		11aociii and Siintii (2014)
		Case study examples
		Shete and Rutten (2015)
		Mabe et al. (2019)
		Bruna (2019)
		Hules and Singh (2017) Moreda (2018)
		Atuoye et al. (2021)
Livelihoods	LSLAs frequently provoke adverse livelihood	Multi-case analyses
	impacts and increased livelihood	Davis et al. (2014)
	vulnerability of local populations.	Oberlack et al. (2016)
		Nolte and Ostermeier, 2017)
		Vandergeten et al. (2016)
		Schoneveld (2017)
		Conceptual studies
		Zoomers and Otsuki (2017)
		Case study examples
		Richards and Lyons (2016)
		Shete and Rutten (2015)
		Yengoh and Armah (2016) Mabe et al. (2019)
		Gyapong (2020)
Indigenous	LSLAs have adverse impacts on Indigenous	Multi-case analyses
People and	peoples and lands, including land	Dell'Angelo et al. (2016)
commons	encroachment, dispossession, and	Giger et al. (2019)
	displacement.	Dell'Angelo et al. (2021)
	Land deals frequently target common land	Consentialistadios
	and may increase the vulnerability of customary, traditional, and Indigenous	Conceptual studies Haller et al. (2020)
	systems common property, while reducing	Haller et al. (2020)
	their adaptive capacity.	Case study examples
		Olwig et al. (2016)
		Moreda (2017)
		Montefrio (2017)
		Scheidel and Work (2018)
		Konforti (2018) Pietilainen and Otero (2019)
		Mingorría (2018)
()		Bukari and Kuusaana (2018)
		Haller (2019)
		Hak et al. (2018)
		Gabay and Alam (2017)
Gender	Impacts and implications of land deals are	Imbong (2021) Case study examples
Gender	frequently suffered in different ways among	Tsikata and Yaro (2014)
	genders.	Yengoh et al. (2015)
		Fonjong et al. (2016)
		Nyantakyi-Frimpong and Bezner Kerr
		(2017)
		Elmhirst et al. (2017)
		Bottazzi et al. (2018) Ndi (2019)
		Osabuohien et al. (2019)
		Porsani et al. (2019)
		Atuoye et al. (2021)
Impacts on	LSLAs may undermine mitigation and	Multi-case analyses
other climate	adaptation initiatives and other land uses	Carter et al. (2017)

change	relevant for climate change mitigation and	
mitigation and	adaptation	Case study examples
adaptation		Borras et al. (2020)
initiatives		Gabay and Alam (2017)
		Nyantakyi-Frimpong (2020b)
		Scheidel and Work (2018)
		Rodríguez-de-Francisco et al. (2021)
Other	LSLAs expected to provoke lasting global	
environmental	environmental change (Lazarus, 2014);	
impacts	LSLAs are a potential driver of slope	
	instability (Chiarelli et al., 2021); LSLAs	
	affect natural habitats such as tiger	
	landscapes (Debonne et al., 2019); LSLAs	
	jeopardize biodiversity (Balehegn, 2015).	

5.13.2 Trade-offs Generated by Agricultural Intensification and Expansion

Agricultural intensification seeks to increase agricultural productivity per input unit, reducing the pressure on land use, generating positive impacts in greenhouse gas emissions (Mbow et al., 2019), but valuing the final effect requires common metrics in terms of carbon capture or emission reductions (Searchinger et al., 2018). It has been suggested to address multiple Sustainable Development Goals (SDG2, SDG13, SDG15), but only occasionally leads to simultaneous positive ecosystem service and well-being outcomes (Rasmussen et al., 2018). When the process relies only on increasing input use there is a risk of generating adverse outcomes that may override positive effects, such as CO₂ emissions, (McGill et al., 2018); NOx emissions (Hickman et al., 2017), soil salinization and groundwater depletion (Doody et al., 2015; Daliakopoulos et al., 2016; Fragaszy and Closas, 2016; Foster et al., 2018; Flörke et al., 2019). Agricultural intensification could meet short-term food security and livelihood goals, but reduces biological and landscape diversity, and ecosystem services (*high confidence*) (Campbell et al., 2017; Balmford et al., 2018; Springmann et al., 2018; Ickowitz et al., 2019; Mbow et al., 2019). Agricultural intensification can also affect livelihoods of small-scale producers, compromising food security. It can increase low-waged casual farm work, increasing gender and income inequality (Bigler et al., 2017; Clay and King, 2019; Table 5.18).

Table 5.19: Case studies of trade-offs and negative outcomes associated with Agricultural Intensification on biodiversity and ecosystem services.

Ecosystem service	Trade-offs / Negative Outcomes	References
Provisioning: Water quality	Negative impacts on ephemeral wetlands	Dalu et al. (2017)
Provisioning: Water availability	Contribution to water scarcity	Satgé et al. (2019)
Supporting: Soil	Increasing erosion risk	Govers et al. (2017)
Regulating: Climate	Reduced soil organic carbon sequestration	Olsen et al. (2019)
Regulating: Pest control	Reduced level of biological control of pests: Reduced number of insectivorous birds	Emmerson et al. (2016)
Cultural: Recreational	Reduction on river wildlife	DeBano et al. (2016)
Biodiversity	Reduced global biodiversity	Newbold et al. (2015), Egli et al. (2018), Beckmann et al. (2019)
Biodiversity	Reduction of taxonomic diversity	Jeliazkov et al., (2016), Kehoe et al. (2017), Banerjee et al. (2019)
Biodiversity	Negative impacts on mean population stability	Olivier et al. (2020)

Land available for provisioning ecosystem services is declining in many places because of agricultural expansion, bioenergy crops and reforestation for mitigation (Kongsager, 2018), with adverse climate impacts

(Froese and Schilling, 2019). Cropland expansion can deteriorate biodiversity (Delzeit et al., 2017), water quality (Ayala et al., 2016) and carbon storage (Goldstein et al., 2012) and increase water demands (Yokohata et al., 2020).

4

A systems-based perspective on land use is needed to address climate change impacts on nutrition security, 5 and ecosystem services (Springmann et al., 2018; IPCC, 2019b; Willett et al., 2019). Land sparing sets aside 6 some land for conservation purposes and intensifies production on farmland (Balmford et al., 2018; Benton 7 et al., 2018; IPCC, 2019b) with potential to offset greenhouse gas emissions (Lamb et al., 2016). 8 Alternatively 'land sharing' approach, through principles such as minimizing fossil-fuel based inputs, 9 maximizing synergies, addressing both climate change mitigation and adaptation and biodiversity (Kremen 10 and Miles, 2012; Kremen, 2015; Kremen and Merenlender, 2018; HLPE, 2019; section 5.14, Box on 11 Agroecology). Community-managed initiatives can address biodiversity and ecosystem conservation, 12 livelihoods, food provisioning and other ecosystem services (Kremen and Merenlender, 2018; HLPE, 2019). 13

14 15

16

17

The concept of sustainable intensification has emerged, looking for enhancements in environmental outcomes, while maintaining or increasing agricultural systems performance. There is a potential to find synergies between agricultural production and landscape systems if systems are design to operate within planetary boundaries (Rockström et al., 2017; Liao and Brown, 2018; Pretty, 2018; Pretty et al., 2018).

18 19 20

5.13.3 Competition Between Food Systems in Land and Ocean

21 22

23

24

25

26

27

28

29

30

31

32

Livestock and aquaculture feeds utilize crops such as soyabean and maize, with food conversion efficiencies similar in chicken and Atlantic salmon, and higher in pigs and cattle (Troell et al., 2014; Fry et al., 2018b; Fry et al., 2018a). Use of wild fish meal and oil has been decreasing, partly due to concerns regarding vulnerable small pelagic fish stocks (Bindoff et al., 2019). The instability of wild fish stocks has increased terrestrial crop feed components (Troell et al., 2014; Blanchard et al., 2017; FAO, 2017; Cottrell et al., 2018). The use of wild fish in fish feeds that may have been directly consumed may put low-income households at risk of food insecurity (Troell et al., 2014). An increasing demand for aquaculture products intensifies competition for feed supplies (*medium confidence*) (Troell et al., 2014; Blanchard et al., 2017). Increases in demands for animal protein and shifts to pescatarian diets will increase the existing competition for land resources, particularly in low and medium income countries, with negative impacts on food security (Makkar, 2018), but may be mitigated by dietary changes, novel feeds and food waste usage for aquatic systems (Berners-Lee et al., 2018; Hua et al., 2019; Cottrell et al., 2020).

333435

36

37

38

39

40

41

42

43

44

45

46

47

48

49

50

Competition over use of major aquaculture feed crops (Fry et al., 2016) with terrestrial livestock (Troell et al., 2014), and fish use by terrestrial livestock, will also place pressure on fish and crop resources (medium confidence) (Cottrell et al., 2018). Increases in feed prices will affect fish and meat prices (Troell et al., 2014), and changes in agriculture will be needed to satisfy aquaculture demands (Blanchard et al., 2017). Aquaculture and livestock dietary components may also compromise crops and forage fish that provide essential nutrients for low-income households increasing nutritional insecurity, in regions of sub-Saharan Africa, Asia and Latin America (Troell et al., 2014). Waste fish products can supplement fish meal and oil to reduce competition for feed, as well as reducing use of fish that could go to human consumption (medium confidence) (Little et al., 2016; Shepherd et al., 2017; Dave and Routray, 2018; Naylor et al., 2021). Use of algae, bacteria, yeast and insect diets could replace fishmeal for aquaculture (Cohen et al., 2018; Hua et al., 2019; Cottrell et al., 2020), not affecting nutritional profiles (Campanaro et al., 2019) and fish could be reared on waste by-products of other food production systems (Bava et al., 2019). Complete fish oil substitutions with microalgae may be possible without compromising omega-3 contents, but energy usage in diet production should be considered Cottrell et al. (2020). Substitutions of plant-based and alternative feeds may decrease food conversion efficiencies (Cottrell et al., 2020), affect omega-3 content of farmed seafood (Fry et al., 2016; Shepherd et al., 2017), be problematic for the fish themselves (Little et al., 2016; Naylor et al., 2021) and lead to reduced productivity (Shepherd et al., 2017).

515253

54

55

56 57 Competition will be heightened by other climate impacts, such as changes in water availability. Water usage is relatively high in animal production (Abraham et al., 2014; Sultana et al., 2014; de Miguel et al., 2015; Palhares and Pezzopane, 2015; Weindl et al., 2017). In some areas, increased demand for plant-based animal feeds will be affected by sea level rise and competing usage of available freshwater with other users, and ecosystem needs (Karttunen et al., 2017).

5.13.3.1 Agricultural and river run-off

Flooding on agricultural land will enhance nutrient run-off, creating eutrophication and increasing hamr phytoplankton blooms, affecting fisheries and aquaculture, human health and ecosystem biodiversity. Changes in precipitation, monsoons, run-off and flood potential combine with deforestation and poor sewage treatment, resulting in larger volumes of nutrients and freshwater reaching coastal ecosystems (Jin et al., 2018; Nasonova et al., 2018; Tamm et al., 2018). Rising surface temperatures, ocean acidification and eutrophication will increase pathogenic *Vibrio* bacterial loads in marine organisms with potential transfer to humans (Hernroth and Baden, 2018). Shallow and microtidal estuaries will be more vulnerable to changing river runoffs and saltwater intrusions, eutrophication, and hypoxia (*high confidence*) (IPCC, 2019c).

5.13.4 Maladaptation Responses and sustainable solutions

Maladaptation can result in three types of outcomes (Juhola et al., 2016) 1) *Rebounding vulnerability*: short term adaptations that decrease adaptive capacity and hinder future choices; 2) *Shifting vulnerability*: larger-scale adaptation actions that produce spill-over effects in other locations; 3) *Eroding sustainable development*: adaptation strategies which increase emissions, deteriorate environmental conditions and/or social and economic values (Tables 5.20 and 5.21).

Existing climate policies do not adequately consider tradeoffs, adaptive limits, cumulative costs and potential risks of maladaptation (*robust evidence and medium agreement*) (Dovie, 2017; Holsman et al., 2019; IPCC, 2019b; Work et al., 2019; Thomas, 2020: Table 5.19). Government policies are seldom coordinated across scales and often focused on regional short-term risks (*medium evidence, medium agreement*) (Dovie, 2017; Holsman et al., 2019; Rahman and Hickey, 2019; Butler et al., 2020). Past development trajectories and dominant political economic structures may narrow adaptation pathways, be restrictive and increase the vulnerability of particular groups (Paprocki, 2018; Quan et al., 2019; Rahman and Hickey, 2019; Work et al., 2019).

Case Studies of Maladaptation

Large-scale irrigation project in Navarre, Spain

Many small-scale producers could not afford the irrigation investment and had to sell or rent their land to those who joined the irrigation project. Many large-scale farmers using irrigation switched to corn and forage and dropped crops with high labour costs. Water costs are now paid to a private company, and small-scale farmers lost access to communal water rights. The project increased inequity, land concentration and lowered crop diversity, with small scale producers more vulnerable to climate change. Large-scale intensive farmers are more exposed to crop price volatility than to climate vulnerability but have greater access to subsidies and water rights (Albizua et al., 2019).

Constraining adaptation: previous agricultural development pathways in India

Government policies in colonial and postcolonial India, invested in infrastructure, export production and synthetic input use (Gupta, 1998; Davis, 2001), setting the stage for current development trajectories, closing out other adaptive options. Although such policies increased national food production, they failed to address high levels of malnutrition, worsening regional inequalities, degraded natural resources, and an agrarian debt crisis (Singh, 2000; Gupta et al., 2016; Gajjar et al., 2019). Agricultural livelihoods are increasingly considered unviable, with lower adaptive capacity of farmers, high debt levels (Gupta et al., 2016), Indigenous and local knowledge loss and denigration (Kumar, 2016) alongside lower crop diversification (Srivastava et al., 2016). Government institutions aimed at infrastructure often lack adaptive capacity needed to address rural livelihoods (Singh et al., 2017; Gajjar et al., 2019).

Table 5.20: Summary of the emerging literature on potential risks of maladaptation.

Description of	Potential Negative impacts	Maladaptation	Regions	Groups affected	References
adaptation	, and a second s	Typology (1=	and	F	
strategy		Rebounding	countrie		
		vulnerability, 2= shifting or	s affected		
		3=eroding	anecteu		
		SDGs)			
Agricultural	Increases GHG emissions, water	1,2,3	United	Farmers,	Gajjar et al.
intensification to	pollution, possible insect		States,	pastoralists /	(2019),
increase productivity, in	resistance and costs to farmers, possibly increased inequities.		Africa, Asia	nearby communities who	Guodaar et al. (2019),
places with	possiory increased inequities.		(India,	rely on water;	Houser and
heavy rainfall	May constrain adaptation policy		China),	small-scale	Stuart (2019),
events or rising	options for development		Europe	farmers who	Neset et al.
pest/disease	pathways due to lock-ins and			cannot afford	(2019b), Quan
incidence	trade-offs which entrench inequities.			inputs; Policymakers.	et al. (2019), Young and
	mequities.			Toncymakers.	Ismail (2019)
Livelihood	Increases GHG emissions and	1,3	Africa	Small-scale food	Antwi-Agyei
diversification	deforestation rates		(Norther	producers;	et al. (2018),
into charcoal			n	Indigenous	Zavaleta et al.
production			Ghana), South	communities	(2018), Young and Ismail
			America		(2019)
			(Peru)		
Irrigation	Reduces long term potential for	1,2 and 3	Northern	Food producers	Doody et al.
projects or	hydropower and groundwater		China;	who rely on	(2015), Herbert et al.
programs either large-scale	availability, can increase salinization and cost of water.		India; Mediterr	irrigation; consumers who	(2015), Barik
and/or that rely	sammzation and cost of water.	Y/ .5	anean	rely on	et al. (2016),
on groundwater	Can increase cost of farming		areas;	hydropower or	Daliakopoulos
	and debt levels of farmers,	'	Europe;	groundwater;	et al. (2016)
	squeezing out small-scale producers.		United States	Small-scale diversified	Fragaszy and
	producers.		States	producers who	Closas (2016) Dalin et al.
	Can reduce water availability			cannot afford	(2017), Foster
	for aquaculture.			irrigation;	et al. (2018)
				Aquaculture.	Hanaček and
					Rodríguez- Labajos
					(2018),
					Albizua et al.
) \				(2019), Flörke
					et al. (2019)
	0-3				Gajjar et al. (2019), Xu et
					al. (2019)
Investment in	May displace local varieties,	1, 3	South	Small scale food	Mcleod et al.
improved	reduces diversity if too much		America	producers;	(2018),
cultivars or shift to different	policy/extension emphasis falls on a few varieties; may increase		(Bolivia) ; Pacific	Indigenous communities	Meldrum et al. (2018), Neset
crops	risk of crop loss from pests,		Islands;	Communics	et al. (2019b)
	disease, drought if reliant on a		Asia		Rahman and
	few varieties; may increase				Hickey (2019)
	fertilizer use; may lead to loss				
	of Indigenous or local knowledge				
Migration	Can increase the workload of	1,3	Asia,	Small-scale low-	Bettini et al.
5	people left behind (often	<i>)-</i>	Africa,	income food	(2017),
	women), worsen rural		Central	producers or rural	Paprocki
	livelihoods and food insecurity;		and	workers; women	(2018), Chen
	can lead to worsened living conditions, food security and		South America		et al. (2019), Jacobson et al.

		T	ı		
	poverty in precarious urban conditions, may increase				(2019), Michael et al.
	vulnerability to flooding in urban locations.				(2019), Young and Ismail (2019), Singh
	May affect mental health by				and Basu
	disrupting eisting social ties				(2020), Torres and Casey
					(2017)
Coastal sea walls,	Can degrade coastal mangroves, deplete open freshwater	1,2,3	Asia, South	Coastal communities	Dovie (2017), Owusu-Daaku
embankments,	fisheries, sedimentation of		Pacific	dependent on	(2018),
canals, riverbed	rivers, reduce fish diversity and		Islands,	mangroves and	Freduah et al.
draining and dikes to reduce	increase flooding risk for particular vulnerable groups;		west Africa	fisheries; low- income rural	(2019), IPCC (2019c),
flood risk	may divert funds from other		Anica	households with	Rahman and
	more sustainable measures.			seasonal	Hickey
				dependence on inland fisheries	(2019), Nunn et al. (2020)
				illiand fisheries	Seddon et al.
					(2020),
					Thomas (2020)
River regulation	May have negative impacts on inland fisheries.	2,3	Global	Small-scale inland fisheries and low-	FAO (2018c)
for hydropower	inland lisheries.			income rural	
				households with	
				seasonal	
		Y/ .5	7,	dependence on inland fisheries	
Government	Government confiscation of	1,3	West	Coastal small-	FAO (2018b),
policies to manage coastal	fishing nets to prevent rapid decline of fish population can		Africa	scale fishery communities	Freduah et al. (2019),
fisheries which	worsen livelihoods for small			communities	Holsman et al.
promote	scale fishers; Subsidies of pre-	, ()			(2019),
overcapitalizatio n of fisheries,	mixed fuel to allow fishers to stay out longer due to shifting				Sainsbury et al. (2019)
including index	fish populations may increase				ui. (2017)
insurance	total number of fishers and total				
	fish catch. Insurance payments may benefit larger-scale fishing				
	fleets and push out small-scale				
	fishers.				
Consultative stakeholder	May encourage inertia in the system due to a few powerful	2	North America;	Coastal fisheries	Holsman et al. (2019),
systems in	stakeholders participating in the		Asia		Rahman and
fisheries or	consultative process.				Hickey (2019)
flood management)				
Climate services	May reinforce existing	1,2,3	North	Coastal fisheries,	Furman et al.
_	inequalities if climate services		America	Farming	(2014),
	are attuned to powerful stakeholders in industry,				Webber (2017), Nost
	services are privatized, there are				(2017), Nost (2019)
	limited ways to get input from				,
	vulnerable groups and planning budgets that use climate				
	services are constrained.				
Nature-based	Can displace local communities'	2,3	Africa,	Indigenous	Lunstrum et
solutions mitigation and	access to land for food production and other ecosystem		Asia, and South	communities; small-scale	al. (2016), Work et al.
adaptation	services, have negative impacts		America	producers and	(2019),
	. , , , , , , , , , , , , , , , , , , ,		•	•	. //

strategies such as reforestation or afforestation	on Indigenous rights, reduce biodiversity and may not reduce GHG as much as conserving natural forests and wetlands or agroecological systems such as agroforestry or other means to increase soil C.		e.g., Indonesi a, Amazon, west- central Africa	forest dependent communities	Seddon et al. (2020), Cross- Working Group Box BIOECONO MY this Chapter)
Social safety nets provide funds which increases consumption of processed, purchased food and erodes Indigenous knowledge	Decline in Indigenous knowledge of and collective approaches to seasonal adaptation strategies in hunting, fishing, and food production; shift in dietary patterns to more processed and non-local foods; reduction in farming. Reduced capacity to respond to hazards through dispersed settlement e.g. hunting, fishing, wild food collection. Increased population density increases deforestation and vulnerability.	1,3	South America (Amazon ian region of Peru); Africa (South Africa)	Indigenous communities	Lemos et al. (2016), Zavaleta et al. (2018)
Community-based adaptation strategies	Local gender and other social inequities can lead to 'elite capture' that reinforces inequality; power dynamics between the funding agency and local participants can make local community involvement tokenistic. There may be inadequate attention to sociocultural preferences and structural factors which foster maladaptation such as inappropriate crops or animals used.	1,3	Pacific Islands; Africa; Asia	Small scale food producers; Indigenous communities, other vulnerable groups such as women and low caste groups	McNamara and Buggy (2017) Jamero et al. (2018), Singh (2018) Bezner Kerr et al. (2019) Piggott- McKellar et al. (2020), Westoby et al. (2020)
Digital agriculture for increased precision and efficient use of fertilizers, pesticides, water	Could lead to net job losses, particularly for those with lower levels of education; increased surveillance and employer scrutiny of lower-skilled workers in fields, greenhouses and processing plants and warehouses; separate workers from employees and companies who collect data. Overall increased racial, income inequities and unequal working conditions.	2,3	North America, South America, Europe, Asia, parts of Africa.	Farmworkers; small-scale food producers who cannot afford digital technologies; rural communities.	(Furman et al. (2014), Rotz et al. (2019)
Increased credit access for livelihood diversification	High interest rates, tight return policies could increase debt loads for low-income households, which could rebound vulnerability. Household may invest in livelihood strategies which are vulnerable to climate change impacts, or which increase GHG.	1,3	Asia (Banglad esh)	Low-income landless people or small-scale producers	Rahman et al. (2018)
Aquaculture	Large-scale coastal aquaculture can increase soil salinization and reduce land available for other food production and can increase migration	2,3	Asia (Banglad esh)	Small-scale mixed systems including rice production and other rural livelihoods	Paprocki (2018), Paprocki and Huq (2018)

Adaptation options that consider adverse effects for different groups reduce the risk increasing vulnerability, negatively affecting socio-economic factors to deal with climate impacts, or impeding efforts to implement sustainable development goals (*high confidence*) (Juhola et al., 2016; Antwi-Agyei et al., 2018; Paprocki and Huq, 2018; Holsman et al., 2019; IPCC, 2019b; Stringer et al., 2020). Adaptation methods considering historical roots of current vulnerabilities can identify viable solutions, which are difficult to undertake because of path dependencies (*high confidence*) (Ribot, 2014; Albizua et al., 2019; Gajjar et al., 2019; Paprocki, 2019; Thomas, 2020). Planning techniques that model outcomes for different groups from different adaptation options could be put in place to diminish maladaptation risks (Rodríguez et al., 2019).

Inclusive planning initiatives such as community-based anticipatory adaptation combined with 'two-way learning' that considers future scenarios and different adaptation pathways, can prevent maladaptation (*high confidence*) (Dovie, 2017; Bezner Kerr et al., 2019; Neset et al., 2019a; Rahman and Hickey, 2019; Work et al., 2019; Butler et al., 2020; Nunn et al., 2020; Piggott-McKellar et al., 2020; Westoby et al., 2020; Table 5.20). Promising policy management tools combine temporal scales, mitigation-adaptation interactions, consider political dynamics, socio-economic impacts and trade-offs for vulnerable groups, long-term support for policy leaders, efforts to establish livelihood 'niches' and ongoing participatory evaluation (Dovie, 2017; Holsman et al., 2019; Rahman and Hickey, 2019; Work et al., 2019; Butler et al., 2020). A focus on the most disadvantaged groups can help small-scale producers at higher risk to prevent maladaptation (FAO, 2018c). Governance mechanisms have emerged that consider food security, socio-cultural factors, land and water rights, using participatory, inclusive 'two-way learning' methods that involve vulnerable people alongside government (IPCC, 2018; Holsman et al., 2019; IPCC, 2019b; Rahman and Hickey, 2019; Butler et al., 2020).

Table 5.21: Strategies to avoid maladaptation (adapted from (Magnan, 2014; Lim-Camacho et al., 2015; Sovacool et al., 2015; FAO, 2018b; Paprocki and Huq, 2018; Sainsbury et al., 2019).

Type of maladaptation	Strategies	
Environmental	1. Prevent negative effects on ecosystem services in situ (e.g., habitat degradation, pollution)	
	that increases exposure to climate hazards.	
	2. Avoid increasing pressure on other socio-ecological systems.	
	3. Ensure ecosystems' protective role as natural buffer zones is sustained against current and	
	future climate-related hazards, such as storms, floods, and sea level rise.	
	4. Provide some duplication and ensure flexibility of adaptation strategies to reduce risk	
	because of uncertainties about climate change impacts and ecosystem response (e.g.,	
	agrobiodiversity to reduce pest outbreaks).	
Socio-cultural	Socio-cultural 1. Consider local social characteristics and cultural values that could affect risks and	
	environmental dynamics.	
	2. Support local skills and knowledge related to climate-related hazards.	
	3. Support capacity-building for new skills needed by local communities.	
Political-	1. Consider the political dynamics and power imbalances and create inclusive processes to	
Economic	involve the most vulnerable and disadvantaged groups in decisions.	
	2. Work to reduce socio-economic inequalities, poverty, and food insecurity.	
,	3. Support livelihood diversification.	
	4. Focus on the impacts of adaptation on the poorest, structurally disadvantaged, and	
	vulnerable groups, and take power imbalances into account.	
	5. Work across the full supply chain to consider linkages and possible ripple effects.	

5.13.5 Climate Change and Climate Response Impacts on Indigenous People

Indigenous people and ethnic minorities, many of them having special cultural associations to local foods, are particularly vulnerable to climate change due to changes in the availability of wild foods, crop failure and food production loses or via increased food prices (Norton-Smith et al., 2016; Otto et al., 2017).

Changes in sea level rise or coastal erosion can reduce ecosystem services to a point where either subsidies are used to enable human populations to remain in their place of attachment, or ultimately to displace coastal

residents thereby removing connections to places of intrinsic value. For example, the United Houma Nation in Louisiana is experiencing coastal land loss, sea level rise and strong Gulf hurricanes, which leads to the relocation of some tribes causing loss of Houma identity (Sullivan and Rosenberg, 2018). Another example is the relocation of Alaska Native communities due to climate change (Hamilton et al., 2016)

Expansion of agriculture can bring distress to Indigenous communities because of environmental deterioration and the stress associated with relocation or displacement (Otto et al., 2017). Afforestation and reforestation (A/R) programs can also bring inequalities to Indigenous communities (Godden and Tehan, 2016) and even violent displacement with tragic results (Celentano et al., 2017). A/R programs can negatively affect a range of substantial and procedural Indigenous Peoples' rights entrenched in international human rights law (Table 5.22) and their potential for climate change adaptation (high confidence).

A significant proportion of land targeted for A/R projects is inhabited and used by Indigenous Peoples and local communities (Cagalanan, 2016). Indigenous Peoples have rights to and/ or manage at least 37.9 million km² of land and influence land management across at least 28.1% of the land area (Garnett et al., 2018). At least a quarter of the global land area is traditionally owned, managed, used or occupied by Indigenous Peoples overlapping 35 to 40 per cent of the area that is formally protected (Garnett et al., 2018; Brondizio et al., 2019). In many cases, A/R is implemented in areas where tenure rights are insecure and Indigenous Peoples' rights are in risk of being disregarded (Naughton-Treves and Wendland, 2014; Kohler and Brondizio, 2017; Garnett et al., 2018) (medium evidence, high agreement). Many projects are also found in areas where complex socio-political contexts challenge management (Jurjonas and Seekamp, 2019). It is anticipated that A/R projects will create huge pressures on existing land uses and generate further land use conflicts (Aggarwal, 2014; Robinson et al., 2014; Paul et al., 2016; Brancalion and Chazdon, 2017; Pye et al., 2017; Bond et al., 2019). In addition, many afforestation projects are conducted in regions that are not bio-climatically suitable, leading to the degradation of ecosystems that are key to local livelihoods (Veldman et al., 2015; Robinson et al., 2016b).

Table 5.22: Indigenous rights recognized in international human rights law negatively affected by A/R projects.

Negative impacts of monoculture plantations (and other A/R projects)	Indigenous Peoples' rights affected	Degree of certainty	References
Local community not informed, not adequately consulted, not provided means for meaningful participation in project design, implementation, and monitoring (with specific attention to women and poor households); disruption or non-recognition of local or traditional institutions; elite capture; no access to third-party grievance mechanisms.	Right to self- determination; consultation and free, prior and informed consent (FPIC); participation	Medium evidence, high agreement	Aggarwal (2014), Maraseni et al. (2014), Ravikumar et al. (2015), Bayrak and Marafa (2016), Loaiza et al. (2016), Vijge et al. (2016), Pye et al. (2017), Ryngaert (2017), Wolde et al. (2016), Brancalion and Chazdon (2017), Seddon et al. (2020)
Evictions and displacement; dispossession; livelihood precarity; and criminalization of forest-dwelling people	Right not to be forcibly removed	Medium evidence, high agreement	Mingorría (2014), Richards and Lyons (2016), Witasari (2016), Corbera et al. (2017), Pye et al. (2017), Sarmiento Barletti et al. (2020), Brancalion and Chazdon (2017)
Loss, transfer or acquisition of land. A/R projects involve changes in land use for medium to long term and often lack consideration for local dynamics including land tenure and competition with agriculture or conservation.	Rights to land and territory	Limited evidence, high agreement	Aggarwal (2014), Robinson et al. (2014), Bayrak and Marafa (2016), Pye et al. (2017), Bond et al. (2019)
A/R projects exacerbate conflicts, accentuate uneven power relations,	Rights to land and territory	Limited evidence,	Aggarwal (2014)

increase existing inequalities within		low	
communities, exclude the poor and deepen		agreement	
structural injustices including racism and			
stigmatization.			
Forest expansion intensifies already acute	Rights to land and	Limited	Lyons et al. (2014),
land shortages for growing food and forces	territory (with	evidence,	Wolde et al. (2016),
villagers to take their animals for grazing	implications for	high	Brancalion and Chazdon
to new areas as a result of forests being	food security)	agreement	(2017), Mousseau and
fenced off.	100d becamy)	ugi cemeni	Teare (2019)
Decreased stream flows and water yields;	Right to water	Robust	Veldman et al. (2015),
exacerbated water scarcity.	ragin to water	evidence,	Aitken and Bemmels
exacerbated water scarcity.		high	(2016), Brancalion and
		_	Chazdon (2017), Pye et al.
		agreement	(2017), Bond et al. (2019),
Delletien of lelectrists and leave in le	D: -1-4 4 1141	Medium	Seddon et al. (2020)
Pollution of lakes with agrochemicals;	Right to a healthy		Richards and Lyons
heavy chemical use including the spread of	environment	evidence,	(2016), Johansson and
pesticides, herbicides and fertilizers by		high	Isgren (20179, Pye et al.
aircraft and other means causing runoff		agreement	(2017)
into rivers			
Encroachment on other ecosystems with	Right to a healthy	Medium	Richards and Lyons
devastating impacts on biodiversity;	environment,	evidence,	(2016), Holmes et al.
pressures on ecologically sensitive	right to food	high	(2017), Seddon et al.
ecosystems such as wetlands; reduction in		agreement	(2020), Ennos et al.
seed-dispersing animals; planted tree			(2019)
species becoming invasive, introducing			
pests and diseases			
Loss of habitat, degradation of savannas,	Right to a healthy	Robust	Veldman et al: (2015),
native grasslands (grassy biomes) or	environment,	evidence,	Cormier-Salem and
mangroves wrongly characterized as	right to food	high	Panfili (2016), Brancalion
degraded land suitable for afforestation		agreement	and Chazdon (2017),
			Bond et al. (2019),
			Seddon et al. (2020)
Direct negative health impacts; loss of	Right to health	Limited	Dotchamou et al. (2016),
traditional medicine	Y ,()	evidence,	Johansson and Isgren
		medium	(2017)
		agreement	
A/R projects affect burial sites as for many	Right to cultural	Limited	Lyons et al. (2014),
communities, the forest is also the resting	identity and to	evidence,	Gabriel and Mangahas
place for deceased ancestors	main and control	high	(2017), Mousseau and
	their traditional	agreement	Teare (2019)
	knowledge		
Loss of traditional or Indigenous	Right to cultural	Limited	Bayrak and Marafa (2016)
ecological knowledge and forest	identity and	evidence,	- ` ` ′
management practices	traditional	medium	
	knowledge	agreement	
Increased labor burden. Benefit sharing by	Right to an	Medium	Boyd et al. (2007),
direct cash transfer or in-kind modalities	adequate standard	evidence,	Aggarwal (2014),
tends to not compensate lost income	of living; right to	medium	Cagalanan (2016),
opportunities. Some projects bring	decent work; right	agreement	Witasari (2016), Corbera
employment opportunities, but these are	to benefit-sharing	<i>G</i>	et al. (2017), Pye et al.
short term and limited and rarely viable if			(2017)
the opportunity cost of land and labour is			(,)
considered. Poor farmers may drop out in			
order to regain access to their land for uses			
that provide cash returns in the shorter			
term.			
*******		l .	

4

5

Until 2010, most A/F projects had technical, carbon-related goals and did not consider issues of livelihoods, community involvement or broader ecosystem impacts (Wolde et al., 2016). New strategies such as Nature-based Solutions (Seddon et al., 2020) and Forest and Landscape Restoration (Brancalion and Chazdon, 2017)

integrate a larger set of social and environmental objectives. Indigenous Peoples enjoy a range of co-benefits of A/F initiatives such as improved habitat, fire management or protection from climatic shocks such as drought (Robinson et al., 2016b; Seddon et al., 2020) provided they are able to manage carbon funds collectively, meet the monitoring and reporting requirements, and protect forests from illicit uses and natural disasters (Wolde et al., 2016).

Policies and safeguards attached to specific A/R initiatives determine their impact (*high confidence*) (Talor, 2015; West, 2016; Brancalion and Chazdon, 2017). In countries where there is a great level of devolution of rights to Indigenous Peoples there is a risk that the A/R agenda will lead to recentralization (*limited evidence, medium agreement*) (Bayrak and Marafa, 2016). Some A/R initiatives specify the need to respect the rights of Indigenous Peoples and local communities and protect biodiversity (*medium evidence, high agreement*) (Seddon et al., 2020).

Local communities' ability to participate in project design, implementation and monitoring is directly linked to the autonomy and independence of local institutions (Pye et al., 2017), their ability to formulate by-laws (Wolde et al., 2016) and handle funds in a transparent way (*medium evidence*, *high agreement*) (Witasari, 2016). It is further dependent on cohesion in the community (Cagalanan, 2016), the existence of clear rules delineating community membership and the presence of elders and community members with relevant local knowledge (Robinson et al., 2016b) as well as gender and out-migration dynamics affecting participation structures (*robust evidence*, *medium agreement*) (Cormier-Salem and Panfili, 2016; Witasari, 2016; Wolde et al., 2016; Jurjonas and Seekamp, 2019).

5.13.6 Increased Presence of Financial Actors in the Agrifood System

Financial actors, markets, institutions, and incentives have gained importance in agricultural commodities and farmland markets in the past two decades (Clapp and Isakson, 2018; Fairbairn, 2020). New types of investment vehicles such as commodity index funds that track prices of commodities and farmland have emerged and the use of older vehicles such as forward and futures markets has increased (Schmidt and Pearson, 2016; Clapp and Isakson, 2018). These trends are connected to climate change as financial investments are influenced by the likelihood that climate change will increase commodity and farmland price variability (medium confidence) (Cotula, 2012; Isakson, 2014; Tadesse et al.).

Financial investors pool their investments through intermediaries, alongside other dynamic forces in the global economy, making unambiguous assessments of their effect difficult (Clapp, 2014; Clapp, 2017). However, assessment of the broader trends at the interface of financial investment, food system dynamics, and climate change shows potential connections.

Climate-induced variability in food production has the potential to introduce a new level of uncertainty into food and farmland markets, encouraging financial investment into products to capitalize on price volatility and to hedge risks. The new financial instruments enable investors to speculate more easily on the direction of food and land prices, especially when they are volatile (Ouma, 2014; Baines, 2017).

5.13.7 Climate Change Interactions with other Drivers – Food-Water-Health-Energy-Security Nexus

Linkages between food security and nutrition with water and energy as well as other important socioenvironmental issues are increasingly being described within a nexus framework (see also Chapters 3, 4, 6, and 7) with food systems frequently located at the centre of nexus concepts (Caron et al., 2018).

Climate change will affect the food-energy-water (FEW) nexus, commonly in the form of risk multiplier (high confidence) (e.g. Conway et al., 2015; Barik et al., 2016; Keairns et al., 2016; Abbott et al., 2017; Ebhuoma and Simatele, 2017; Caron et al., 2018; D'Odorico et al., 2018; de Amorim et al., 2018; Mpandeli et al., 2018; Nhamo et al., 2018; Soto Golcher and Visseren-Hamakers, 2018; Yang et al., 2018; Amjath-Babu et al., 2019; Froese and Schilling, 2019; Mercure et al., 2019; Momblanch et al., 2019; Pastor et al., 2019; Xu et al., 2019). Xu et al. (2019) assessed the need for an increase in irrigation water to sustain maize production in Northeast China. As droughts will become more frequent, this could lead to groundwater depletion and other environmental knock-on effects. Barik et al. (2016) described how the growing demand for food in India has led to more irrigation with a reduction in groundwater levels in some regions.

Increasing demands for food, energy and water can lead to domestic and international conflict, including political instability and migration, often in the context of drought (*high confidence*) (Abbott et al., 2017; Bush and Martiniello, 2017; WEF, 2017; D'Odorico et al., 2018; de Amorim et al., 2018). de Amorim et al. (2018) conclude that the WEF nexus is susceptible to many global risks, including extreme weather events and human migrations and predominantly endanger vulnerable communities of less developed countries. There is emerging evidence that food and water insecurity enhance social conflicts, including protests and violent riots, at least partially, by accelerating existing grievances (Heslin, 2021; Koren et al., 2021). Closer coordination at global, regional, and national levels could be recommended to manage these risks.

Meeting growing demands for food, water, and energy under a changing climate require technical solutions and behavioural change as well as greater coordination across multilateral institutions and governance. Supply-side solutions focus on enhancing production, reducing food waste and loss or lowering water demand through both technological approaches (e.g., breeding, improved irrigation) and agroecological approaches, such as agroforestry, underutilized and more adapted crops, and transition toward a circular economy (Alexander et al., 2015; Obersteiner et al., 2016; D'Odorico et al., 2018; Nhamo et al., 2018; Soto Golcher and Visseren-Hamakers, 2018). Demand-side solutions focus primarily on changes in consumer behaviour toward healthier diets with lower carbon footprints, particularly reduction of meat consumption (Alexander et al., 2015; Obersteiner et al., 2016). Improving the coordination of multilateral organizations could result in improved cross-boundary management of natural resources, particularly related to water (Conway et al., 2015; Nhamo et al., 2018; Soto Golcher and Visseren-Hamakers, 2018).

As relationships between individual subsystems are systemic, integrated solutions would result in better outcomes across the FEW nexus (*strong agreement*). Obersteiner et al. (2016) concluded that single-sector policies can create strong trade-offs with other policy targets and SDGs, whereas strategies that reduce pressure on food production systems diminish trade-offs between FEW nexus components. This suggests that achieving multiple SDGs will require balancing societal demands in the context of finite natural resources (Jägermeyr et al., 2017; Amjath-Babu et al., 2019; Momblanch et al., 2019).

Despite concluding that integrated solutions addressing the systemic connections between the FEW nexus would improve development and environmental outcomes, there are limitations of integrating multiple frameworks, both in terms of describing the complexities and in finding solutions (Leck et al., 2015; Weitz et al., 2017; Wichelns, 2017; Shannak et al., 2018). Leck et al. (2015) and Weitz et al. (2017) indicate that evidence of successful implementation and improved outcomes based on the application of nexus concepts is rare.

5.14 Implementation Pathways to Adaptation and Co-benefits

5.14.1 State of Adaptation of Food, Feed, Fibre, and Other Ecosystem Products

 Since AR5, several adaptation reviews have been done (Ford et al., 2015; Lesnikowski et al., 2016). In a review of 1159 peer-reviewed sources, Berrang-Ford et al. (2021b) found that observed adaptations in food, fibre and other ecosystem products has consisted mainly in changes in autonomous behaviour changes, such as changing planting time, followed by technological/infrastructure and ecosystem-based adaptation approaches, the majority of which have occurred in Africa and Asia (Figures 5.20-5.21, Table 5.22). Several adaptation options addressed multiple SDGs (e.g. 2, 6 8, 12) (Figure 5.21).

State of adaptation across region & category of adaptation response



Figure 5.19: State of adaptation by region and type of response (based on 1159 peer-reviewed references that addressed adaptation in food, fibre, and other ecosystem products sector; source: Global Adaptation Mapping Initiative (GAMI) database (Berrang-Ford et al., 2021a). The bars indicate the number of evidence for the category x region.

Table 5.23: State of adaptation in food, fibre and other ecosystem products by actor and vulnerability (planned and targeted) (source: Global Adaptation Mapping Initiative (GAMI) database (Berrang-Ford et al., 2021a)).

Actors	N (%)	Equity/justice	Planned – N (%)	Targeted – N (%)
International or multinational governance institutions	72 (6%)	Women	134 (12%)	118 (10%)
National government	264 (23%)	Youth	22 (2%)	24 (2%)
Local government	267 (23%)	Elderly	31 (3%)	28 (2%)
Sub-national government	89 (8%)	Low-income	201 (17%)	258 (22%)
Private sector corporations	56 (5%)	Disabled	2 (0%)	3 (0%)
Private sector SMEs	80 (7%)	Migrants	12 (1%)	18 (2%)
Civil Society- international/multinational/national	117 (10%)	Indigenous	95 (8%)	85 (7%)
Civil Society- sub-national or local	257 (22%)	Ethnic minorities	32 (3%)	32 (3%)
Individuals or households	1087 (94%)			

2

3

4

5 6 7

8 9

State of adaptation across region & specific adaptation options

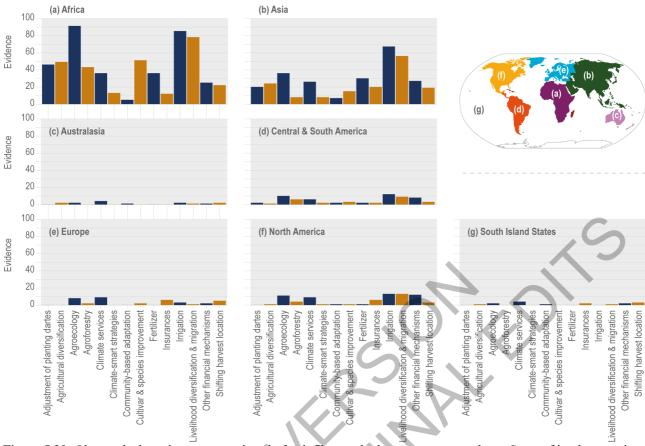


Figure 5.20: Observed adaptation across regions in food, fibre, and other ecosystem products. Stage of implementation; Type of adaptation; Inclusion of Indigenous knowledge and local knowledge (IK and LK) based on Global Adaptation Mapping Initiative (GAMI) database – (Berrang-Ford et al., 2021a). The bars indicate the number of evidence for the options x region.

Adaptation options addressing the Sustainable Development Goals



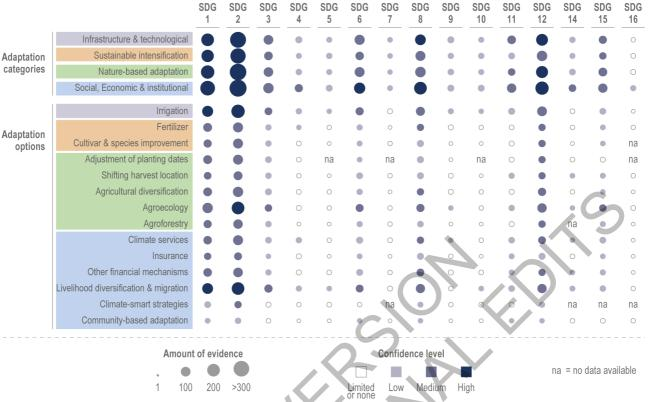


Figure 5.21: How different response types address the SDGs based on GAMI

Assessment of adaptation options was done for 15 potential options for land and ecosystem transitions (SM5.7, Figure 5.22a). Several adaptation options have high to medium feasibility, with *robust evidence*, *high agreement* about the adaptive capacity resilience building potential of options in relation to climate change impact drivers (*high confidence*). Policy and planning and production shifts have limited evidence for feasibility. Most options are technically and physically feasible, with generally high political and social acceptability and environmental feasibility, but have limited evidence for institutional feasibility. Most adaptation options have medium to high microeconomic feasibility (*high confidence*), but *limited evidence* for macroeconomic viability.

Among five effectiveness indicators (SM5.7, Figure 5.22b), most options have *robust evidence* of reduced risk vulnerability to climate change, with low scores for local governance, substitution of plant or animal type, community forest management, livelihood diversification and climate services. Higher scored options to reduce risk included increasing biodiversity (at landscape and field level), community seed banks, conventional breeding (plant and animals), mixed systems and agroecological approaches (*medium confidence*), suggesting multiple co-benefits of these options. Most options have high scores for enhancing social well-being, economic and environmental benefits (*medium confidence*) but limited evidence for strengthening institutions for most options. There were low scores for potential maladaptation (*medium confidence*).

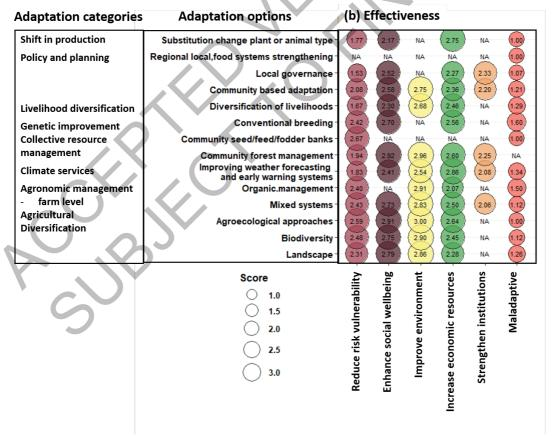


Figure 5.22: Assessment of 11 feasibility indicators (six categories) (a) and five effectiveness indicators and maladaptation (b) of adaptation options based on 287 peer-reviewed papers. See SM5.7 for methods and data. Scores ranging from 1 (low) to 3 (high) were obtained by averaging five or more papers for each option and indicator.

5.14.1.1 Nature-based solutions or ecosystem-based adaptation

There is growing evidence that nature-based solutions (NBS), which emphasise ecological approaches and biodiversity conservation (Chapter 1), have high potential to transform land and aquatic systems into climate-resilient systems (*medium evidence*, *high agreement*) (Albert et al., 2017; Brugère et al., 2019; Galappaththi et al., 2020b; Snapp et al., 2021; Cross-Working Group Box BIOECO; Cross-Chapter Box - NATURAL in Chapter 2).

[START BOX 5.11 HERE]

Box 5.11: Agroecology as a Transformative Climate Change Adaptation Approach

Agroecological approaches can increase food system resilience (*robust evidence, medium agreement*), while some agroecological practices such as agroforestry can provide mitigation measures (*medium confidence*) (Section 5.10.4.2, Table Box 5.11.1, Altieri et al., 2015; Martin and Willaume, 2016; HLPE, 2019; Bezner Kerr et al., 2021; Snapp et al., 2021). Studies testing agroecological approaches have shown *robust evidence, medium agreement* of increasing adaptation effectiveness through reducing risk, improving food security, yield stability, reducing input costs, and other supporting and provisioning ecosystem services (Section 5.4.4.4 Diacono et al., 2017; Pandey et al., 2017; Schulte et al., 2017; Calderón, 2018; Bezner Kerr et al., 2019; Côte et al., 2019; Rosa-Schleich et al., 2019; Bezner Kerr et al., 2021; Snapp et al., 2021). Effective locally relevant agroecological approaches involves participatory processes, co-creation of knowledge with farmers and attention to social inequities (Bezner Kerr et al., 2021; Santoso et al., 2021; Snapp et al., 2021). To address smallholder vulnerability to climate change impacts, however, additional policy support beyond agroecology will be needed that is context specific; for example, addressing farmer capacity, limited political power to access land, water, seeds and other key natural resources, structural gender inequalities, policy and market disincentives that support large-scale monocultures (*high confidence*) (Anderson et al., 2019a; HLPE, 2019; Holt-Giménez et al., 2021; Snapp et al., 2021).

Table Box 5.11.1: Dimensions of agroecological transitions as a transformative climate change adaptation strategy, benefits, tradeoffs and constraints to implementation

Different dimensions of agroecological			ks to climate change impacts, benefits, tradeoffs and
	transitions as a transformative climate		straints to implementation with examples.
	change adaptation strategy		
	Environmental: Agroecology can support long-term productivity and resilience of food systems by sustaining ecosystem services such as pollination, soil organic carbon, pest and weed control, soil microbial activity, crop yield stability, water quality and		Biodiversity of functional species groups and responses to climate hazards play an important role in building stability and productivity in agroecological systems (5.4.4.4). A 5-year study, for example, in Asia, Africa and Latin America found that smallholder farmers (< 2 ha) increased yields by 25% through promoting pollination (Garibaldi et al., 2016).
	biodiversity (high confidence, see Section 5.4.4.4, Cross-Working Group Box BIOECONOMY this chapter and Cross-Chapter Box NATURAL in Chapter 2). (Isbell et al., 2017; Kremen and Merenlender, 2018; LaCanne and Lundgren, 2018; Beillouin et al., 2019b; Dainese et al., 2019; Rosa-Schleich et al., 2019; Snapp et al., 2021).	•	Landscape complexity is an important feature of agroecology which can increase resilience to extreme events, such as pest and disease outbreaks or floods, and provide multipurpose benefits (Sections 5.4.4; 5.10.4.2) (Paolotti et al., 2016; Reed et al., 2016; Kremen and Merenlender, 2018; LaCanne and Lundgren, 2018; Rosa-Schleich et al., 2019; Holt-Giménez et al., 2021).
		•	Context-specific: some agroecological systems and practices have lower average crop productivity than conventional systems, while others can have higher overall crop productivity and farm profitability (LaCanne and Lundgren, 2018; Barbieri et al., 2019; Rosa-Schleich et al., 2019).
	Socio-cultural: Effective locally relevant agroecological approaches involves participatory processes, co-creation of knowledge with farmers and attention to	•	Agroecology can emphasize social justice concerns, including gender inequities, considered crucial for climate change adaptations in food production to have positive impacts on food

social inequities, in doing so building farmer capacity (HLPE, 2019; Bharucha et al., 2020; Holt-Giménez et al., 2021; Snapp et al., 2021).

- security and nutrition (Cross-Chapter Box GENDER in Chapter 18; (Smith and Haddad, 2015; HLPE, 2019; Sylvester and Little, 2020).
- In some contexts, agroecological systems can draw on and support Indigenous knowledge, farming systems, networks and socio-cultural values(Catacora-Vargas et al., 2017).

Food security and nutrition: Agroecological practices can increase household food security and nutrition for producer households, with more evidence in low- and medium-income countries (high confidence) (Darrouzet-Nardi, 2016; Demeke et al., 2017; Jones, 2017a; Kangmennaang et al., 2017; Pandey et al., 2017; Luna-Gonzalez and Sorensen, 2018; Bezner Kerr et al., 2019; Boedecker et al., 2019; Mulwa and Visser, 2020; Bezner Kerr et al., 2021; Santoso et al., 2021).

- Combinations of practices, such as intercropping, crop rotation and crop diversification, often outperform individual practices for yield and food security outcomes (Beillouin et al., 2019b; Bezner Kerr et al., 2021).
- Agroecological systems more effectively support food security and nutrition when complemented by nutrition and health education, participatory research and other public policies and programs which address access to knowledge (high confidence; (HLPE, 2019; Bezner Kerr et al., 2021; 7.4).

Economic: Agroecology can support socioeconomic resilience, through reducing reliance on purchased inputs, enhancing local and regional economies (HLPE, 2019; Bharucha et al., 2020; Holt-Giménez et al., 2021).

- Multi-level policies and programs that support urban and periurban networks with agroecological producers, including farmers' markets, public procurement (e.g. school meals, hospitals), incentives for short food value chains, and participatory guarantee certification schemes which build producer-consumer networks are all ways to support agroecological transitions by consumers (*high confidence*) (Catacora-Vargas et al., 2017; Pérez-Marin et al., 2017; Mier y Terán Giménez Cacho et al., 2018; Anderson et al., 2019a; HLPE, 2019; Borsatto et al., 2020; González de Molina, 2020).
- Transitions to agroecology at a global scale, however, may require considerable dietary shifts which vary by region, have implications for total food production and farm level revenues, especially in the short term (medium confidence, (Muller et al., 2017; Seufert and Ramakutty, 2017; Barbieri et al., 2019; Rosa-Schleich et al., 2019; Smith et al., 2019b; Smith et al., 2020a).
- To address smallholder vulnerability to climate change impacts additional policy support beyond agroecology will be needed that is context specific; for example addressing farmer capacity, limited political power to access land, water, seeds and other key natural resources, structural gender inequalities, policy and market disincentives that support large-scale monocultures (Anderson et al., 2019a; Holt-Giménez et al., 2021; Snapp et al., 2021).

Long-term investment: Timeframes are an important consideration, as an agroecological transition involves multiple overlapping stages, of reducing chemical inputs, experimenting with and applying new agroecological practices and adjusting them, redesigning the farm, strengthening short value chains and producer networks (Gliessman, 2014; Padel et al., 2020).

- In the short term, without policy support the costs of implementing agroecological practices at the farm scale can outweigh ecological and adaptation benefits, although the timeframe required is context-specific (Padel et al., 2020).
- In the long-term, implementing agroecological practices can increase yields, yield stability, farm profitability, reduce risks and build resilience alongside ecological, health and social cobenefits, but impacts are context-specific (Section 5.4.4.4, Rosa-Schleich et al., 2019; Bezner Kerr et al., 2021; Snapp et al., 2021).

Policy tools: Investment in agroecological approaches that are designed for socioecological context, farmer-led schools, colearning platforms, and networks of farmers, scientists, private sector and civil society can support agroecological transitions at a regional scale (high confidence) (Coe et al., 2014; Catacora-Vargas et al., 2017; Pérez-Marin et al., 2017; Mier y Terán Giménez Cacho et al., 2018; Anderson et al., 2019a; González de Molina, 2020; Lampkin et al., 2020; Padel et al., 2020; Snapp et al., 2021). Policies can provide incentives (e.g., price premiums, access to credit, extension service, taxes, regulation) to support agroecological transitions by producers (HLPE, 2019; Rosa-Schleich et al., 2019; Gerard et al., 2020; SAPEA, 2020).

• In Malawi, for example, studies indicate that smallholder producers using agroecological practices improved food security and nutrition, livelihoods and provisioning ecosystem services after 2 years (Kangmennaang et al., 2017; Bezner Kerr et al., 2019; Kansanga et al., 2021), while in the UK, farmers transitioning to agroecological practices took 3 or more years to realize benefits (Padel et al., 2020).

• Farm scale and landscape diversity can affect the capacity for producers to implement agroecological systems. Small to mid-sized farms can more effectively integrate agroecological methods such as increasing landscape diversity, on-farm diversity and intercrops (medium confidence) (Garibaldi et al., 2016; Herrero et al., 2017; HLPE, 2019). Barriers to adopting agroecological practices for small to mid-sized farms include limited market options, subsidy and policy disincentives, lack of extension support, knowledge and insecure land tenure (Jacobi et al., 2017; Kongsager, 2017; Hernández-Morcillo et al., 2018; Iiyama et al., 2018; Anderson et al., 2019a; Gerard et al., 2020).

- Barriers for large farms to transition to agroecological practices include knowledge gaps, cost, significant infrastructure and farm design changes, labour, psychosocial adjustments, policy disincentives and market lock-ins (Hill, 2014; Rosa-Schleich et al., 2019; Lampkin et al., 2020).
- Some policies and initiatives support large-sized farms to transition to agroecology (Zhou et al., 2014; Liebman and Schulte, 2015; Ajates Gonzalez et al., 2018; Bellon and Ollivier, 2018; Lampkin et al., 2020; Padel et al., 2020)

Other drivers of agroecological transitions can include crises (environmental, economic, or social), social movements, changing socio-cultural values, addressing social inequities, and discourse (Pérez-Marin et al., 2017; Mier y Terán Giménez Cacho et al., 2018; Anderson et al., 2019a).

Further research could provide context-specific information about economic and ecological benefits of some practices and combinations, with effective policies to support their implementation (high confidence) (HLPE, 2019; Rosa-Schleich et al., 2019; Snapp et al., 2021). Institutional support to monitor the ecosystem services climate change mitigation and adaptation impact of agroecological systems can inform policy, using systematic methods and indicators (e.g. Barrios et al., 2020; Mottet et al., 2020) including annual reporting to the UNFCCC (Snapp et al., 2021).

5.14.1.2 Climate services

Climate services, understood as the production, translation, communication and use of climate information in decision-making processes, can contribute to adaptation efforts in agricultural systems (*medium agreement, low evidence*). Climate services can support decision-makers in agriculture by providing tailored information

Dobardzic et al., 2019; Hank et al., 2019).

For some high- and medium-income countries

For some high- and medium-income countries, evidence suggests that climate services have been underutilized (Mase and Prokopy, 2014), with *limited evidence* in these countries of the impact of climate services on yields, income, and food security and nutrition. In low-income countries, use of climate services can increase yields, incomes and promote changes in farmers' practices (*low confidence*) (Roudier et al., 2014; Roudier et al., 2016; Tarchiani et al., 2017; Ouedraogo et al., 2018). There is *low confidence* that

that can inform the implementation of specific adaptation options (Vaughan, 2018; Buontempo et al., 2019;

10

11

12

13

14

15

1 2

3 4

climate services are delivering on their potential, whether they are being accessed by the vulnerable, and how these services are contributing to food security and nutrition (Ouedraogo et al., 2018; Vaughan et al., 2019).

Improved design and delivery of climate services can enhance effectiveness (*medium confidence*). Ways to enhance the impact of climate services include integrating information from multiple sources at different scales (Bouroncle et al., 2019), participatory collection and analysis of climate information (Loboguerrero AM, 2018; Tesfaye et al., 2019; Rossa, 2020), and making forecast information available in local languages and as verbal communications for farmers who cannot read (Nkiaka et al., 2019).

In countries with limited climate data, crowd sourcing (outsourcing data collection to the public) (Minet et al., 2017) and digital tools present an opportunity for addressing climate risk (*medium confidence*) (Osgood et al., 2018; Thornton, 2018; Partey et al., 2020; Sotelo et al., 2020). Bundling additional services such as market information with climate information may be effective at plugging information gaps (*low confidence*) (Chatuphale and Armstrong, 2018; Dalberg, 2019; Tesfaye et al., 2019)

There may be inequality in access to climate services; their use may tend to benefit large-scale operations and disadvantage small-and medium-scale farmers and others who face issues of access due to social and economic inequity; also some groups such as pastoralists have not yet benefitted from climate services (*high confidence*) (Furman et al., 2014; Muema et al., 2018; Awazi et al., 2019; Nyantakyi-Frimpong, 2019; Paudyal et al., 2019; Vaughan et al., 2019; Nidumolu et al., 2020; Partey et al., 2020). Other challenges include technology ignorance, data privacy and security, data access permissions, software and system compatibility, and understanding how to use and derive value from accessed data (Chatuphale and Armstrong, 2018; Drewry et al., 2019). More work is needed to understand the factors that prevent farmers and fishers from benefiting from this new information. Recent assessments suggest that access to, and value of, climate and weather information can be enhanced by the development of digital tools (including radio, text messages, etc.) appropriate to the specific needs of different vulnerable groups, as well as by including these groups in their development and building their capacity (*medium confidence*) (Camacho and Conover, 2019; Gumucio et al., 2020; Sultan et al., 2020).

5.14.1.3 Insurance as a climate impact risk management tool

Insurance is a financial adaptation strategy increasingly used in agriculture and aquaculture. A relatively new approach to agricultural insurance risk is the use of financial derivative products, such as index-based agricultural insurance (IBAI), marketed by financial institutions to farmers to help them deal with weather-related production risks (Isakson, 2015; Jensen and Barrett, 2017). The basic idea is to rely on easily observed weather indices, such as precipitation or temperature, that co-vary with farm production. Insurance payments are received when the metric trigger for a region is reached, eliminating the need to collect farm-specific information. Proponents of index insurance argue that it can resolve the information costs and incentive problems inherent in rural financial markets, such as adverse selection, and allow provision of insurance coverage at a fraction of the costs of loss-based polices (Jensen and Barrett, 2017). Buyers of index policies do not have to prove their ownership of assets with weather-related losses. This lowers transactions costs and makes it more affordable to insure small plots of land.

The creation of index insurance requires significant prior research and extensive data that may not be available or sufficient in lower income countries, including identifying the most appropriate farm and climate variables to include and financial and regulatory support from the public sector (Economic Commission for Latin America and the Caribbean and Central American Agricultural Council of the Central American Integration System, 2013; Economic Commission for Latin America and the Caribbean and System, 2014). Some insurance providers bundle it with other services, such as fertilizer use or seeds that may not be useful to particular farmers and can increase their overall capital costs (Isakson, 2015). Although proponents see IBAI as a way to mitigate farmers' risks associated with more variable weather patterns (Greatrex et al., 2015), critics argue that derivative-based insurance products tend to benefit wealthier farmers and fail in assisting the poorest and most marginalized farmers (Isakson, 2015; Taylor, 2016). Thus far, there is *low agreement and medium evidence* regarding the adaptation potential of derivatives-based insurance products, signaling a need for further research in this area.

5.14.1.4 Community-based adaptation approaches

Community-based adaptation (CbA) strategies, which involve locally-driven, place-based adaptation approaches, can help build adaptive capacity to climate change impacts, but require explicit attention to power dynamics, respect for local and Indigenous knowledge systems, adequate resources, future climatic trends and coordination at multiple levels of governance to be effective (*high confidence*) (Spires et al., 2014; Fernández-Giménez et al., 2015; Nagoda, 2015; Ashley et al., 2016; Berner et al., 2016; Ensor et al., 2016; Avtar et al., 2019; Lam et al., 2019; Silwal et al., 2019; McNamara et al., 2020; Piggott-McKellar et al., 2020; Rossa, 2020; Uchiyama et al., 2020). Since AR5, there is strong evidence that participation of local stakeholders in adaptation planning and implementation improve communities' capacity to monitor and respond to climate change impacts on food, fibre, and forestry systems, provided that adequate resources and local knowledge on climate change exist. Participatory monitoring of climate change impacts, and participatory scenario development to develop community action plans are examples, which can help strengthen community preparation for and response to climate impacts.

Community-based monitoring of forests, coral reefs, seagrass and mangroves are examples of local natural resource assessment that can support food security and livelihoods while informing regional and national climate change planning tools (Carter et al., 2014; Gevaña et al., 2018; Avtar et al., 2019). Negotiation amongst many stakeholders at multiple scales, including inclusive mechanisms to address power inequities in governance structures and communities, may be needed for CbA to be effective (Avtar et al., 2019; McNamara et al., 2020). Indigenous knowledge and community-based management of fisheries and aquaculture in the Arctic and Asia (Roux et al., 2019; Chen and Cheng, 2020; Galappaththi et al., 2020a; Schott et al., 2020; Galappaththi et al., 2021) provide adaptive strategies for sustainable use. (Iticha and Husen, 2019). Community-based climate services in the Andes (managed through a collaboration of smallholder producers and an international partnership) built capacity and knowledge of climate change dynamics as well as trust in local climate institutions, providing meaningful information for regional responses to climate change impacts (Rossa, 2020). Community-based participatory scenario planning can help identify multiple climate stressors and vulnerabilities to develop effective adaptation plans (Fernández-Giménez et al., 2015; Bennett et al., 2016; Cross-Chapter Box MOVING PLATE this Chapter).

An assessment of 32 different CbA initiatives in the Pacific Islands, including addressing risks to food security, found high performing projects had 6 key entry points: effective methods to improve adaptive capacity, appropriate to the local context, which moved beyond narrow geographical definitions of community to consider equity of impact, and ecosystem-based approaches, jointly addressing climatic and non-livelihood pressures and consideration of future climatic trends (McNamara et al., 2020). Low-performing initiatives, in contrast, were not sustained; these overlooked future climatic trends in their initiatives, such as beehive susceptibility to climate extremes, and had dependent, unequal relationships that lacked genuine local approval or ownership and did not fit local values and context (Spires et al., 2014; McNamara et al., 2020; Piggott-McKellar et al., 2020). CbA initiatives can also suffer from not having adequate local knowledge of potential strategies to address future climatic scenarios, and may lead to maladaptation, increasing socio-economic inequities in communities (Nagoda, 2015). Addressing inequity in power dynamics and building technical adaptive capacity of local people are some of the ways that CbA initiatives can support more resilient food systems (McNamara et al., 2020).

5.14.1.5 Local and regional food systems' strengthening and food sovereignty

Food sovereignty brings together adaptation options based on agroecological methods, access to resources, collective and CbA (HLPE, 2019). Addressing food security and nutrition in light of climate change impacts and vulnerabilities is considered to arise from a mixture of globalised supply chains and local production, not one or the other (Blesh et al., 2019; Stringer et al., 2020). Evidence on strengthening local and regional food systems with a food sovereignty approach, in terms of access to resources (land, seeds, water), shortened food chains and CbA strategies suggest that these strategies can positively contribute to climate change adaptation in many contexts (*medium confidence*)(SRCCL) but can also lead to conflict especially regarding management of mobile resources such as fisheries (Section 5.8, Cross-Chapter Box MOVING PLATE this Chapter). All these options can build adaptation through actions that strengthen local capacities and the power to act within food systems. Securing and recognising tenure for Indigenous Peoples (Hurlbert et al., 2019) and local communities (Oates et al., 2020) can improve their ability to adapt by increasing the

incentive to invest in resilient infrastructure and sustainable land management practices. Community seed 1 banks and networks strengthen local seed systems and realize farmers' rights favouring access to a variety of 2 local genetic resources, with landraces often more adapted to the local social, cultural, and ecological 3 environment and needs, and better adapted to harsh environments without external inputs (Mousseau, 2015; 4 Bisht et al., 2018; Maharjan and Maharjan, 2018; Otieno et al., 2018; Mbow et al., 2019). This plays a key 5 role in participatory plant breeding (section 5.4.4.5; FAO, 2019e). The integration of informal and formal 6 seed system elements is important for the adaptive capacity of smallholder farmers (Westengen and Brysting, 7 2014; Westengen and Berg, 2016; FAO, 2019e). 8

9 10

11

12

13

14

15

16

17

18

19

20

21

22

23

24

25

Strengthening both local and regional food systems is a strategy to increase resilience (Schipanski et al., 2016; Palmer et al., 2017)resource use efficiency (Mu et al., 2019) and self-reliance (medium evidence, low agreement) (Griffin et al., 2015; Chapin et al., 2016; Karg et al., 2016). Collective trademarks (Quiñones-Ruiz et al., 2015) and participatory guarantee systems (Niederle et al., 2020) are examples of innovative institutional strategies to strengthen local and regional food systems. In the urban context, the city-region food system (CRFS) approach is motivated by reducing dependence on international trade and associated instability and to facilitate local decision-making (Karg et al., 2016). CRFS includes a network within a regional landscape around one urban center and surrounding peri-urban and rural regions (Blay-Palmer et al., 2018). Urban and peri-urban agriculture are promoted as effective strategies to adapt to climate change in different contexts (see Section 5.12.5.3, Dubbeling, 2015; Lwasa et al., 2015). In order to cope with the effects of climate change, strengthening regional food systems is becoming an explicit part of urban and regional policy, being tested in many different cities worldwide (Dubbeling et al., 2017; Blay-Palmer et al., 2018; Berner et al., 2019; Sellberg et al., 2020; van der Gaast et al., 2020). Strengthening both local and regional food systems has to be balanced against limitations and tradeoffs, since modelling exercises of regionalization scenarios show urban agriculture cannot achieve food security in areas with rapid population growth (Le Mouël et al., 2018). Furthermore, international trade can compensate in cases where the regional system fails due to extreme events or other related climate shocks (Section 5.11.8).

262728

5.14.2 Enabling Conditions for Implementing Adaptation

5.14.2.1 Addressing social inequalities in food systems

293031

32

33

34

35

36

37

38

39

40

41

42

43

Addressing gender and other social inequalities (e.g., racial, ethnicity, age, income, geographic location) in

markets, governance and control over resources is a key enabling condition for climate resilient transitions in land and aquatic ecosystems (*high confidence*) (Pearse, 2017; Vermeulen et al., 2018; Blesh et al., 2019; Rao et al., 2019b; Cross-Chapter Box GENDER in Chapter 18, Section 5,13,1; Tavenner et al., 2019). Adaptation strategies can have negative impacts on marginalized social groups and worsen socio-economic inequities unless explicit efforts are made to address unequal power dynamics and differences in access to resources in agricultural, fisheries, aquaculture, livestock and forestry systems (*high confidence*) (Glemarec, 2017; Haji and Legesse, 2017; Nagoda and Nightingale, 2017; Nightingale, 2017; Rao et al., 2019b; Huyer and Partey, 2020; Mikulewicz, 2020; Taylor and Bhasme, 2020; Eriksen et al., 2021). Technical approaches to adaptation that ignore inequities can worsen them, see for example the case study on Climate Smart Agriculture (Box 5.12). Enabling environments support inclusive decision-making, capacity-building, shifts in social rules, norms and behaviours and access to resources for marginalized groups for climate change adaptation (e.g., Tschakert et al., 2016; Ziervogel, 2019; Eriksen et al., 2021; Garcia et al., 2021).

44 45 46

[START BOX 5.12 HERE]

47 48 49

Box 5.12: Is Climate-smart Agriculture Overlooking Gender and Power Relations?

505152

53

54

55

56

57

Climate-smart agriculture (CSA) is an approach that aims to increase agricultural productivity, enhance food security, adapt to climate change and, where possible, reduce GHG emissions. The effective implementation of climate-smart practices is conceptually linked to an enabling environment in which policies, institutions and finance can reorient agricultural systems, thereby supporting development and enhancing food security in a changing climate (Lipper et al., 2014; Karttunen et al., 2017). However, the concept has received criticism based on the absence of conceptual clarity of the interrelations between productivity, food security, adaptation and mitigation (Arenas-Sanchez et al., 2019) and because of limited evidence on the efficacy of

- 1 CSA for achieving adaptation and mitigation outcomes at a global scale (Arslan et al., 2015; Lamanna et al.,
- 2 2016; Chandra et al., 2018). Some argue that CSA operates within an apolitical framework that tends to
- 3 minimize issues concerning power, inequality, and access, and is overly focused on technical approaches
- 4 (Taylor, 2017; HLPE, 2019). CSA is explicitly referenced by more than 30 countries in their Intended
- 5 Nationally Determined Contributions (INDCs) (Ross et al., 2016), but measuring the degree of its
- 6 implementation still represents a challenge.
- There is *low agreement, medium evidence* on the relationship between CSA and equity (Allen, 2018;
- 9 Karlsson et al., 2018). CSA can potentially benefit women if they are able to take advantage of
- improvements in productivity, food security and adaptation decision making as a result of the
- implementation of CSA practices. Nevertheless, these advantages can be unequally realized given male
- domination in receiving information and extension services, as well as financial or resource access (Jost et
- al., 2016). Some argue that CSA may undermine gender equity (Collins, 2018), entrench and solidify power
- (Haapala, 2018), and result in the disproportional allocation of new labour-intensive activities to women
- 15 (Jost et al., 2016). Uptake of some climate-smart technologies can further marginalize the most
- disadvantaged local groups (Roncoli et al., 2009; Haapala, 2018). Unequal sharing of benefits and burdens

with respect to emission reduction costs among different agricultural groups have also been observed

18 (Budiman, 2019).

In contrast, emerging research points to the potential of CSA as a supporting condition for gender equity, provided that equity and power concerns are explicitly included in the approach (Chanana-Nag and Aggarwal, 2020). Some CSA technologies and practices, such as direct seeding, green manuring, and laser land levelling, can have a significant role in reducing the gender gap in labour burden for women in agriculture, (Khatri-Chhetri et al., 2020). The use of participatory approaches can facilitate community-based adaptation of gender-sensitive CSA practices (Rosimo, 2018). CSA may also empower both men and women: in two villages in India, CSA adoption empowered both sexes in decision making and use and control of income (Hariharan et al., 2018).

272829

30

31

32

33

17

19

20

21

22

23

24

25

26

In general CSA programs have tended to overlook questions of inequity (*medium confidence*), including limited attention to social conditions that promote business-as-usual pathways, although this is now changing. Addressing questions of rights, social injustice, unequal power relations and inequality would help make CSA-related policy responses more effective in addressing vulnerability (Chandra et al., 2017; Clapp and Isakson, 2018; Karlsson et al., 2018; Westengen et al., 2018; Ellis and Tschakert, 2019; Eriksen et al., 2019; Westengen et al., 2019).

343536

[END BOX 5.12 HERE]

3738

39

[START BOX 5.13 HERE]

40 41 42

43

57

Box 5.13: Supporting youth adaptation in food systems

44 chang 45 2021) 46 adequ 47 such a 48 impac 49 IFAD 50 land, 5

Young people are key agents in agri-food systems: both a vulnerable group, and one that can foster systemic change (*high confidence*) (Brooks et al., 2019; Figure X; IFAD, 2019; Flynn and Sumberg, 2021; HLPE,

2021). Food systems are the largest source of employment for young people, but do not always provide adequate livelihoods or decent working conditions (HLPE, 2021). Regions with more youthful populations –

such as Sub-Saharan Africa, South Asia, and Central America - are both highly vulnerable to climate change

- impacts, and reliant on agriculture, forestry, aquaculture, and fisheries for livelihoods (Brooks et al., 2019;
- IFAD, 2019; HLPE, 2021). Rural youth in these sectors are particularly vulnerable, often with less access to land, water, capital, and other resources, shaped by family and social relations, and fewer opportunities (*high*
- confidence) (Chingala et al., 2017; Ricker-Gilbert and Chamberlin, 2018; IFAD, 2019; Yeboah et al., 2020;
- Flynn and Sumberg, 2021; Nhat Lam Duyen, 2021). In these vulnerable regions, climate change compounds
- other drivers such as poverty to increase youth out-migration to urban areas or other regions (*medium*
- 54 confidence) (Zin et al., 2019; Weinreb et al., 2020; HLPE, 2021; Stoltz et al., 2021; Voss, 2021), which can
- further worsen rural economies. Young low-income rural women may be particularly marginalized and
- vulnerable due to systemic gender inequities in access to land, credit, employment, institutions, and other
 - resources (medium confidence) (Sah Akwen, 2017; IFAD, 2019; Flynn and Sumberg, 2021).

3

4

5

6

7

8

9

10

11

12

13

14

15

16

17

18

19

Youth play a critical role in all sectors of the food system (HLPE, 2021; Figure Box 5.13.1) and some are actively pursuing work and innovation in agri-food systems (medium confidence) (Sah Akwen, 2017; 2019; Yeboah et al., 2020; Flynn and Sumberg, 2021). Climate change impacts may reduce youth employment options in food systems in some regions, while they are often politically marginalized (Brooks et al., 2019; IFAD, 2019; HLPE, 2021). At the same time, due to heightened awareness about climate change, youth may be more willing to apply climate adaptation strategies (medium confidence) (Ali and Erenstein, 2017; Jiri et al., 2017; Sah Akwen, 2017; Chamberlin and Sumberg, 2021; Doherty et al., 2021). Agri-food policy implementation of adaptation strategies could increase inclusive participation of youth to meet their needs (HLPE, 2021). Inclusive investments in water management, infrastructure, agri-food science, and policies that increase youth access to land, credit, knowledge, education, skills, and other crucial resources can support dignified and rewarding agri-food employment (Ahsan and Mitra, 2016; Brooks et al., 2019; HLPE, 2021). Digital technologies can support agrifood adaptations, but digital divides must be overcome to avoid worsening inequities (HLPE, 2021). Initiatives which protect and strengthen youth engagement and employment in the all points of the food system, including recognition of youth's critical role and agency through rights-based approaches, can support sustainable food transitions (HLPE, 2021). Harnessing youth innovation and vision to address climate change alongside other SDGs such as gender inequity and rural poverty, will be a crucial strategy to ensure resilient economies in food systems (high confidence) (Laube, 2016; Brooks et al., 2019; IFAD, 2019; Abay et al., 2021; HLPE, 2021).

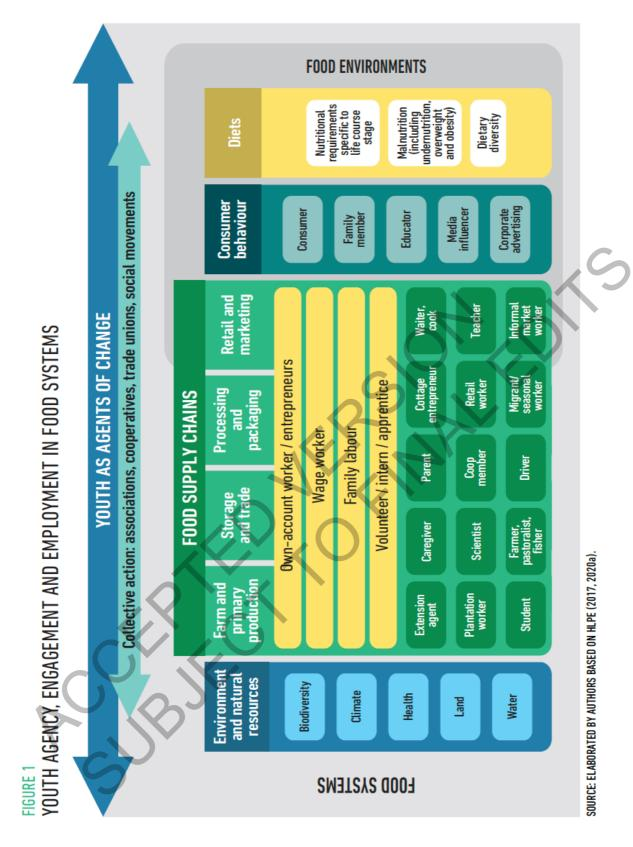


Figure Box 5.13.1: Youth agency, engagement, and employment in food system (HLPE, 2021)

[END BOX 5.13 HERE]

5.14.2.2 Incorporating Indigenous knowledge and local knowledge

Indigenous knowledge (IK) and local knowledge (LK), while an important component of many adaptation 3 strategies (Reyes-García, 2014; Roue, 2018), continues to be marginalized in food systems; greater 4 integration will increase effectiveness (high confidence) (Ford et al., 2015; Brugnach et al., 2017; Figueroa-5 Helland et al., 2018). Where Indigenous Peoples have access to and control over their lands and natural 6 resources, food systems can potentially be more sustainably managed and more resilient (high confidence) 7 (Rumbach and Foley, 2014; O'Connell-Milne, 2015; Camacho et al., 2016; Janhiainen, 2017; Kihila, 2018). 8 For example, Solomon Islands, community-based adaptation combining with IK-informed community 9 mapping helped boost agricultural yields sustainably (Leon et al., 2015), and in China people living in rich 10 plant resource regions have used their wild plants IK to complement the decrease of crop yields during 11 extreme droughts to ensure food security (Zhang et al., 2016). These cases have led scientists and local 12 communities to call for more practical actions to bridge local knowledge, Indigenous knowledge, and formal 13 science (Borquez et al., 2017; Klenk et al., 2017; Mukhopadhyay, 2017; Olorunfemi, 2017; Reyes-Garcia et 14 al., 2019). Despite this increased public and scientific recognition, Indigenous knowledge is often not 15 acknowledged or used. 16

17 18

19

20

21

1

Effective adaptation requires a more holistic approach that includes the recognition of Indigenous rights, governance systems and laws (*high confidence*) (Robinson et al., 2016a; Brugnach et al., 2017; Magni, 2017; McMillen et al., 2017; McNeeley, 2017; Pearce et al., 2018), and to couple IK with proactive and regionally coherent adaptation plans, actions, and cooperation (Shaffer, 2014; Melvin et al., 2017; Forbis Jr. and Hayhoe, 2018; Makondo and Thomas, 2018).

22 23 24

25

26

27

28

29

30

31

32

33

34

35

36

37

38

39

40

41

Supporting Indigenous groups' knowledge and other excluded social groups can help preserve and harness underutilized resources to enhance nutritional and economic security, with careful measures in protecting Indigenous intellectual rights and avoiding commodification exploitation (Nakashima et al., 2012; Nandal and Bhardwaj, 2014; Ghosh-Jerath et al., 2015; Ebert, 2017). In some regions there has been a loss of Indigenous knowledge about food systems, reducing adaptive capacity (Richards et al., 2019; Panikkar and Lemmond, 2020). Knowledge exchange between Indigenous elders and youth can support adaptive capacity (Osterhoudt, 2018; Richards et al., 2019; Zin et al., 2019). Education utilizing Indigenous knowledge and local knowledge can help prevent maladaptation options (high confidence) (Melvin et al., 2017; Taremwa, 2017; Forbis Jr. and Hayhoe, 2018; Narayan et al., 2020). There are examples of integrating IK and LK into resource management systems, school curricula and in local institutions with existing decision-making process to strengthen their capacity to address climate change (Huaman and Valdiviezo, 2014; McNamara and Prasad, 2014; Abah et al., 2015; Mistry and Berardi, 2016; Tschakert et al., 2017; McNeeley et al., 2018; McNeeley et al., 2020). However, there are limitations of IK and LK to address future climate impacts. Therefore, it is important that science-based knowledge and other knowledge coalesce to produce solutions that are sustainable and viable in the face of projected impacts of climate change. Community-based adaptation approaches can integrate IK and LK and more formal knowledge systems, provided efforts to establish relationships of respect, trust and common understanding between different stakeholders involved (Herath et al., 2015; Camacho et al., 2016; Fidelman et al., 2017; Inaotombi and Mahanta, 2019; Lam et al., 2019).

46

47

48 49

5.14.2.3 System transformation and policy enablers

50 51 52 Recent literature highlights the future challenges of producing the quantities of food needed to feed a growing world population in a way that satisfies nutritional needs, benefits everyone equally and equitably, and minimises the negative impacts of food systems on the environment and the natural resource base. There is broad agreement that current trajectories towards the SDGs and countries' commitments under the Paris Agreement are slow and that transformation of food systems is needed (*medium agreement, robust evidence*) (Campbell et al., 2018; Brondizio et al., 2019; Dury et al., 2019; EAT-LANCET, 2019; FAO, 2019f; Food and Land Use Coalition, 2019; Sachs et al., 2019; Searchinger, 2019a; Searchinger T, 2019b; Loboguerrero et al., 2020; Meridian Institute, 2020; Steiner A, 2020).

53 54 55

56

57

Recent reviews have summarised literature on production system transformations, driven at least in part by a changing climate or changing climate variability. Such transformations may involve sometimes substantial shifts in farm and livelihood enterprises and land configurations, including intensification, diversification,

2

3

4

5

6

7

8

9

10

11

12

13

14

15

16

17

18

19

20

21

sedentarisation, as well as abandonment of agriculture (Vermeulen et al., 2018; Thornton et al., 2019). Relevant literature is summarised in Table 5.24, showing reported farmers' perceptions of the drivers of change and the different outcomes of these changes. The consequences of these production system transitions have been mixed; in about 40% of cases, the outcomes at household level have been unequivocally beneficial. In the other cases, there were detrimental effects on livelihoods, or a mixture of positive and negative effects. The effects on nutritional security reported in these studies were limited. Different enablers of change appear critical if transitions are to have positive outcomes. Policy environments, defined in terms of multi-level governance structures and institutions, are a key driver of systems change, as well as being enablers of and barriers to adaptation responses (Xu et al., 2008; Namgay et al., 2014; Galvin et al., 2015; Schmidt and Pearson, 2016; Liao and Fei, 2017). Policies around property and grazing rights are directly linked to small-scale food producer vulnerability, and land ownership changes will pose a key challenge as climate change impacts in the marginal lands intensify (Reid et al., 2014). Collective action at multiple scales and effective governance structures are also a key enabler of transformational change, for helping community initiatives overcome economic, social, and technical barriers, and to strengthen social capital and farmer knowledge (Haglund et al., 2011; Reed et al., 2017; Vermeulen et al., 2018; Fedele et al., 2019). Market development has been shown to be a critical factor for successful adaptation at scale in sub-Saharan Africa (Ouédraogo et al., 2017; Iiyama et al., 2018; Totin et al., 2018). At the same time, financing mechanisms may be a crucial enabler for different food system actors: de-risking agricultural production and food system investments for producers and input suppliers, for example, that address core market failures and compensate actors for extra short-term costs that can lead to longer-term benefits, particularly for smallscale producers and businesses with comparatively low access to technologies and services (Vermeulen et al., 2018; Millan, 2019; see Section 5.14.2.5).

22232425

26

27

28

29

30

31

32

The examples in Table 5.24 highlight the uneven impact of adaptation programs and projects in general, due in part to differences in institutional support and failure of policies to take into account inequalities (Clay and King, 2019; Nightingale et al., 2020). Focusing on transformational adaptation, Vermeulen(2018) suggested the need to expand the remit of adaptation planning to consider the multi-functionality of agriculture and a system-wide view of food production and consumption. Several authors argue that transformational change must address the personal, practical, and political spheres, in view of the role of power relations and worldviews in shaping practices, food security and inequity (O'Brien, 2015; Nightingale, 2017; O'Brien, 2018; Eriksen et al., 2019; Gosnell et al., 2019). If it involves new or unfamiliar technology, transformation may also be highly disruptive, and the added vulnerabilities of food system actors at risk will need to be addressed (Herrero et al., 2020; see Box5.5).

333435

36

37

38

39

"Transformation", defined by IPCC (2019a) as 'b a change in the fundamental attributes of natural and human systems', is defined here as a redistribution of at least a third in the primary factors of production (land, labor, capital) and/or the outputs and outcomes of production (the types and amounts of production and consumption of goods and services arising from multifunctional agricultural systems) (Vermeulen et al., 2018; Thornton et al., 2019).

40 41 42

43

44

Table 5.24: Agricultural and livelihood system transformations from systematic searches of the literature, which are at least partially attributable to climatic factors and that involve increased or decreased system integration, and major consequences of the change. Information in the table is from the references cited. Sources: updated from (Vermeulen et al., 2018; Thornton et al., 2019).

Underlying Production System	Primary Drivers of Change as Stated	Major Processes of Change as Reported	Consequences of Change, if Reported	Reference
Extensive grassland-b		1	,	1
Extensive grassland- based, NW China	Government policy, climate	Sedentarisation Diversification (crops, wages)	Income decline, asset holding decline	Liao and Fei, (2017)
Extensive grassland- based, Peruvian Andes	Multiple climatic and non-climatic drivers	Diversification (wages, livestock assets, land) Extensification	Livestock accumulation in wealthy households, asset diversification in poorer households	López-i-Gelats et al., (2015)

Extensive grassland- based, Bhutan	Government policy, labour constraints, climate	Sedentarisation Diversification (crops) Exit	Increased risk, loss of cultural identity, improved market access, livelihood "lock-in" (inability to change rapidly)	Namgay et al., (2014)
Extensive grassland- based, Borana, Ethiopia	Increase in climate variability, resource degradation	Livestock herd diversification (more small stock and camels, fewer cattle)	Enhanced household resilience	Megersa et al., (2014)
Extensive grassland- based, Tibet	Government policy, climate	Sedentarisation Diversification (crops, off-farm wages, trade)	Increased food production, increased disease burden	Xu et al. (2008)
Extensive grassland- based, Afar, Ethiopia	Government policy, climate	Sedentarisation Diversification (crops)	Weakened institutions and cultural practices, deteriorating natural resources	Schmidt and Pearson (2016)
Extensive grassland- based, Kajiado, Kenya	Government policy, climate, population growth	Sedentarisation Diversification (crops, wages, remittances) Intensification	Nutritional status remains poor	Galvin et al. (2015)
Extensive grassland- based, Mongolian Altai	Government policy, climate	Sedentarisation Diversification (cashmere sales, forest products)	Fodder shortages, forest over-use, unsustainable land-use system	Lkhagvadorj et al. (2013)
Extensive grassland based, Mongolia	Increasing drought, grassland degradation	Diversification (decreases in sheep and goats, increases in cattle, decreases in grain production, increases in fruit and vegetable production) Exit from agriculture	Increased household income from off-farm employment, more diverse diets	Du et al. (2016)
Extensive grassland- based, northern Kenya	Climate change and variability	Diversification (crops, wages, migration)	Decreasing adaptive capacity, over-dependence on local knowledge for adaptation	Ogalleh et al. (2012)
Extensive systems with	h crops			
Extensive with crops, Eastern Cape, South Africa	Multiple	Intensification (richer households) Exit and abandonment (poorer households) Livelihood diversification	Wildlife conflicts, loss of cultural identity	Shackleton et al. (2013)
Extensive with crops, Peruvian highlands	Economic globalisation, climate change	Diversification (dairy production, wage migration) Conversion (away from staple crops to feed production) Intensification (feed production)	Reduced vulnerability to climate change, but potential loss of both agrobiodiversity and food self-sufficiency identified by the author	Lennox (2015)
Extensive with crops, East Africa	Climate	Diversification (crops, livestock, wages) Intensification (crops, intercrops)	Increasing household vulnerability	Rufino et al. (2013)
Extensive with crops, Ghana	Climate variability, temperature change	Diversification (off-farm activities)	Reduced vulnerability	Antwi-Agyei et al. (2018)

Extensive smallholder cropping, Nepal	Annual and seasonal warming. Increased precipitation with changes in patterns. Droughts and	Diversification and integration (from growing buckwheat and barley to vegetables and fruit trees) Large-scale regeneration	Increased household resilience owing to diversification of production Increased household	Konchar et al. (2015) Haglund et al.
smallholder mixed system, Niger	famines, and land degradation	of native trees and shrubs in the arable landscape	income, effects on household food security not yet know	(2011)
Other mixed coastal a	and forest systems			
Coastal rice-based, Bangladesh	Increased salinity due to reduced dry season flows from rivers in India, use of groundwater for irrigation	Diversification (from rice cultivation to aquaculture of shrimp and prawn)	Increased household income, increased engagement of women, increased human disease vulnerability	Faruque et al. (2017)
Smallholder cropping systems, coastal Bangladesh	Increasing frequency and severity of floods since 2008	Diversification (reallocation of land from crops to aquaculture) Exit (migration away from village)	Mixed impacts on household incomes and seasonal migration frequency	Fenton et al. (2017)
Smallholder mixed cropping in forested landscapes in Indonesia	Floods, drought, crop and livestock disease	Diversification (reallocation of land from forests to rubber plantations and rice) Intensification (agroforestry) Extensification (reforestation, forest protection)	Locally, increased household incomes in general; more widely, some trade-offs with biodiversity, water, carbon stocks	Fedele et al. (2018)

5.14.2.4 Finance needs and strategies for adaptation

Current understanding of finance flows and needs for adaptation in crop agriculture, livestock, fisheries, aquaculture, and forest products relies primarily on top-down projections, with limited data (UNFCCC, 2018; Buchner et al., 2019; Jachnik et al., 2019). By one estimate, in 2017/2018, agriculture, forestry, and land use received 24% of public adaptation finance (totaling USD 7 billion; half via multilateral development finance institutions and one-quarter from governments) and 35% of international grants (with 71% used for adaptation) (Buchner et al., 2019). According to data from OECD (2020), finance flows for agriculture, forestry and fisheries have risen fairly linearly from ca. USD 1.46 billion in 2010 (the year the Rio marker on climate change adaptation was introduced) to ca. 5.5 billion in 2018. Over the entire tracked period the three subsectors combined received a total of USD 29.82 billion for activities with principal and significant adaptation components.⁴ However, the dataset only includes climate-related development finance from bilateral, multilateral, and private philanthropic sources, whereas private sector finance flows are not captured as this is notoriously difficult to track (UNEP, 2016; OECD, 2020; cross-ref to Cross-Chapter Box FINANCE in Chapter 17). Most of the funding (85%) was directed towards agriculture with forestry (12%) and fisheries (3%) receiving significantly less, but across the subsectors, there is consistency in the sense that policy and administrative management and development receive the lion's share of support, which is predominantly given in the form of grants (72%) while debt instruments (26%) and equity and shares in collective investment vehicles (2%) contribute less. From a regional perspective, 80% were directed to Africa (47%), Asia-Pacific (27%), and Latin America and Caribbean States (7%), whereas Eastern Europe and Western Europe and Other States received (2%) each and 17% were destined for 'developing countries'

5

6

7

8

9

10

11

12

13

14

15

16

17

18

19

20

21

22

23

_

⁴ For reference, the SEI Aid-Atlas (https://aid-atlas.org) only reports flows where adaptation is the principal objective, and therefore adaptation spending on agriculture, forestry and fisheries for the same period is significantly lower with USD 16.52 billion, i.e., 21.4% of total adaptation spending.

without regional tags. Finally, it is noteworthy that 38% of adaptation finance in agriculture, forestry and fisheries is marked as also having mitigation benefits and roughly a quarter of funding is reported as having principal or significant gender objectives.

3 4 5

6

7

8

9

10

11

12

13

14

15

16

17

18

19

20

21

22

23

24

25

1

2

Whether current levels of growth in adaptation finance for agriculture, forestry and fisheries is keeping up with estimated needs cannot be assessed because of the large uncertainties that surround adaptation cost estimates (Cross-Chapter Box FINANCE in Chapter 17). There is hence high agreement that better assessment of adaptation costs of climate impacts requires considerably more research (Watkiss, 2015; Diaz and Moore, 2017). A recent study focusing on investments needed to offset the effects of climate change on the prevalence of hunger concludes that investments in agricultural R+D have to increase from USD 1.62 billion to USD 2.77 billion per year between 2015 and 2050 (Sulser et al., 2021a). In addition to agricultural R+D, significant investment increases in water and infrastructure in the range of USD 12.7 billion and USD 10.8 billion are required, respectively, a considerable portion of which is relevant to the food system. In total, Sulser et al. (2021a) estimate that annual investment between USD 21.47 billion and USD 29.8 billion are needed to avoid sliding back from climate-change related increases in the prevalence of hunger but recognize the shortcomings of their approach and acknowledge that "a full analysis of adaptation to climate change in agriculture would require including many other social, economic, and environmental dimensions". For comparison, World Bank (2010) estimated global costs of USD 70-100 billion per year for agriculture, forestry and fisheries, infrastructure, water resources, health, ecosystem services, coastal zones, and extreme weather events to adapt to an approximately 2°C warmer world between 2010 and 2050. While the World Bank includes more sectors, more recent publications consider the resulting figures to be significantly too low (Baarsch et al., 2015; UNEP, 2016; Rossi and Miola, 2017; Hallegatte et al., 2018; Markandya and González-Eguino, 2019; Chapagain et al., 2020; cross-ref to WGII Cross-Chapter Box FINANCE in Chapter 17). Therefore, despite the methodological and data challenges, further efforts are needed to better capture the economic risks of climate change and provide estimates of adaptation costs at global to national scales as well as across sectors (Watkiss, 2015; Diaz and Moore, 2017).

262728

29

30

31

32

Financial barriers limit implementation of adaptation options in agriculture, fisheries, aquaculture, and forestry (*high confidence*) (Shukla et al., 2019; FAO et al., 2020). Finance strategies can contribute to adaptation in these sectors in different ways (Table 5.25) and to different degrees. Standardized strategies have not yet been developed for specific adaptation needs and, in current practice, finance strategies are opportunistically deployed, with developing countries facing particular challenges due to under-developed financial mechanisms (Omari-Motsumi et al., 2019).

33343536

37

Table 5.25: Potential adaptation finance strategies for categories of climate-related risks in the agriculture, fisheries, aquaculture, and forestry sectors.

Finance strategies	Reduced food availability	Low food safety / dietary health	Diminished livelihoods	Declining ecosystem services
Reduce vulnerability	Avoid staple failure: Vouchers to producers for improved production inputs	Diversify production strategies: Invest in alternative crops / species / harvest methods	■ Increase producer capacity: Fund technical assistance programs	Incentivize improved management: Improved access to credit based on environmental performance
Anticipate / minimize impacts	• Minimize impact of extreme weather: Fund early warning systems	• Diversify products in supply chains: Finance processing equipment for alternative food products	 Moderate food price spikes: National food reserves 	 Minimize resource depletion: Subsidize microlending for waterefficient technologies
Steer capital toward climate resilience	Develop climate-resilient production technologies: Fund	■ Build nutrition-sensitive food systems: Finance early-stage	■ Increase resilience of supply chain infrastructure: Finance improved	Disincentivize low-resilience production: Screen investments based

11

12

Finance strategies	Reduced food availability	Low food safety / dietary health	Diminished livelihoods	Declining ecosystem services
	R&D for improved genetics (crops, fish, livestock) and management	market building for diversified food products	storage and transport facilities	on climate risk disclosures
Pool climate- related risks	Distribute climate-related risks: Securitize investments in production systems	■ De-risk diversified food supply chains: Invest in producer aggregation to improve supply chain efficiency	 Insure against supply chain risks: Subsidized index insurance programs 	Detect high- risk production systems: Invest in supply chain monitoring / traceability mechanisms
Compensate for climate- related impacts	• Compensate for production losses: Financial transfers to affected producers	 Avoid food shortages: Subsidize food importation 	 Avoid selling off productive assets: Fund social support for low- income households 	• Ecological restoration: Direct development aid to land rehabilitation projects

Many types of financial instruments are employed by diverse actors (Table 5.26) guided by their mandates (e.g., development, commerce), capacity (investor, intermediary, donor), and risk appetite. Actors within a sector or local production area can coordinate their financial strategies toward common objectives (e.g., reduced supply chain loss) or participate in joint financial action such as blended finance structures that combine commercial and concessionary finance to catalyze additional private investment, enrich the pipeline of bankable projects, and test business models (FAO, 2020b).

Table 5.26: Potential adaptation finance objectives for major actors in agriculture, fisheries, aquaculture, and forestry sectors.

Actors Potential adaptation finance objectives Private sector – Focused on capturing positive externalities (i.e., lower risks or costs) from adaptation investments (Woodard et al., 2019). Major considerations include fiduciary responsibilities; expected rates of return (i.e., risk-adjusted; benchmarked to comparable investments); investment characteristics (e.g., liquidity, structure, size) and contribution to investor portfolio; material business risks (e.g., supply chain reliability; stranded assets); cost control (e.g., product losses; insurance); legal compliance; and sectoral requirements (e.g., climate risk disclosure) (Havemann et al., 2020). Supply chain transactions (e.g., trade finance) Production companies or Sustainable agricultural infrastructure (e.g., capital investment in storage or cooperatives processing facilities to reduce exposure to climate risks) Developing or accessing advisory services (weather data; agronomic information) (Orchard, 2019) Risk management (e.g., insurance / reinsurance; budget reserves) Ownership shares in established companies (i.e., private equity) or large publicly Financial traded companies (i.e., listed equities) investors and intermediaries Debt issuance (e.g., working capital; catastrophe bonds; emergency loans) Real estate investment (e.g. banks, asset managers, venture Financial derivatives Technological research and development capital; non-bank financial (Impact investors) Bespoke non-financial sustainability objectives (e.g., fairtrade institutions) products; financial inclusion) (Havemann et al., 2020)

Public sector - Encompassing nearly-commercial (e.g., specialized commodity boards; bond issuances), partially subsidized (e.g., low-interest loans), and fully subsidized (e.g., R&D; grants) investments. Major considerations include avoiding negative impacts to citizens (e.g., food price spikes) and specific constituencies (e.g., catastrophic losses to producers) and maintaining / enhancing public revenues (i.e., taxes from economic activity in agriculture, fisheries, aquaculture, and forestry).

1

Actors	Potential adaptation finance objectives
Government agencies and multilateral institutions	 Strengthen enabling environments for sustainable production and ecosystem protection (e.g., price transparency; information exchange; international coordination) Support demonstration projects for sustainable land and resource management (e.g., grants) Disaster risk reduction (e.g., national disaster funds; social protection programs; contingent credit lines; sovereign / subsovereign insurance (Global Commission on Adaptation, 2019) Increase resilience through early warning systems, infrastructure, and capacity building (e.g., climate change adaptation funds) Increase revenues for adaptation activities (e.g., income / luxury taxes) Reduce production risks (e.g., agricultural subsidies) Promote advanced technology implementation (e.g., tax incentives) Coordinate and align donor funding with national priorities (e.g., multi-donor national climate change funds)
	■ Incentivize and de-risk commercial investments (e.g., interest rate reduction programs, structured financing, guarantee funds) (Woodard et al., 2019)

Expanding access to financial services and pooling climate risks can enable and incentivize climate change adaptation (*medium confidence*) (Shukla et al., 2019). To mobilize financial instruments (Table 5.27) toward adaptation needs, individual actors can apply an adaptation lens to existing or new activities, accounting for investment characteristics (e.g., development stage; cash flow profile), requirements (e.g., amount; risk-return), and context (e.g., regulatory landscape) (Havemann et al., 2020). Risk-layering can match financial instruments to severity and probability climate risks (Chatterjee, 2019).

Table 5.27: Major types of financial instruments suitable to adaptation finance in agriculture, fisheries, aquaculture, and forestry sectors (adapted from (Havemann et al., 2020))

Financial instrument	Description				
Equity – Ownership stake	Equity – Ownership stake in a company (e.g., agricultural technology company; processing company) or				
collective investment vehi	collective investment vehicle (e.g., agriculture fund; Timber Investment Management Organization; commodity				
index fund) providing retu	urns (via dividends and / or sale of equity shares) corresponding to business-related				
risk (e.g., higher return fo	r higher risk and / or lower liquidity)				
Listed equities	Ownership of shares in a company listed in a public market				
Private equity	Ownership of shares in a company or other assets				
Junior or risk-absorbing	Ownership of lower-tier shares in a company (e.g., Common stock) or collective				
equity	investment vehicle (e.g., first-loss tranche)				
Debt – Capital provided of	directly or indirectly (via banks or other third-party institutions) to users with defined				
repayment terms (i.e. time	eframe, interest rate); more likely to deliver adaptation benefits when coupled with				
capacity building (e.g. tec	hnical assistance, education, analytics) (Woodard et al., 2019)				
Loan, bond, note, credit					
line for agricultural trade); concessionary loans may allow for below-market interest					
	rates				
Soft loan	Direct interest-free loan (e.g., funds provided in advance of good / service				
	delivery)				
Emergency loan	Lending in response to climate risks or impacts with repayment terms (e.g., return				
	period) that consider necessary relief, recovery, and reconstruction				
Catastrophe bond	Risk transfer instrument in which insurers or reinsurers provide high interest				
	payments to investors in exchange for a payout (and repayment deferment or				
	forgiveness) activated by specific events (e.g., extreme weather)				
Impact bond	Subsidized investment providing capital upfront or based on defined outcomes				
Subordinated loan	Concessionary capital with a junior position (i.e., accepting higher risk of non-				
	repayment and / or lower rate of return on investment) relative to other investors				
Securitized investments	Aggregation of equity or debt to offer marketable securities to a wider pool of				
	investors with different risk-return appetites				
Guarantees - Commercia	al and concessionary guarantees that provide compensation for losses due to specified				

Guarantees – Commercial and concessionary guarantees that provide compensation for losses due to specified risks (e.g., political risk, performance risk); more likely to deliver adaptation benefits when linked to robust underwriting standards and verification protocols (Woodard et al., 2019)

Financial instrument	Description
Credit guarantee	Compensation for specified losses incurred by agricultural lenders
Payment, performance,	De-risking mechanism for transactions between providers and buyers of goods /
surety bonds	services; may be used in trade finance and other forms of intermediation
	other financial instruments that provide compensation for losses based on defined
terms and conditions.	C
Production insurance	Compensation for specified losses related to production (e.g., insurance indexed to specific weather events) or supply chains (e.g., shipping insurance)
Market and price	Compensation for specified market-related losses (e.g., price or currency
insurance	fluctuation)
	funding provided by public or philanthropic entities to support climate adaptation
costs or outcomes (no exp	
Direct support	Funding for provision of goods (e.g., fertilizer, seeds, nursery stock) or services
	(e.g., technical assistance; product storage) to producers, local companies, or
	intermediaries (e.g., for agronomic or business management expertise); can reduce
	credit risk when part of blended finance arrangements
Performance-based	Grants or other concessionary funding contingent on achievement of defined
grants	adaptation outcomes (with possible third-party verification requirement); may
	support development and testing of new approaches (i.e., design funding;
	challenges / prizes)
Governmental instrume	nts –
Policy incentives	Public policies designed to stimulate adaptation action among targeted groups
-	(e.g., producers; consumers; agri-businesses; financiers) including direct or
	indirect subsidies (e.g., producer payments; tax breaks; health insurance),
	procurement policies (e.g., low carbon and sustainability criteria; nutrition-
	sensitive school feeding programs) and other fiscal measures (e.g., infrastructure
	development; funding R&D in climate-resilient practices or technologies) (Shukla
	et al., 2019)
Development aid	International or domestic programs that directly or indirectly fund adaptation
-	actions including financial transfers (e.g., producer support or anti-poverty
	programs) and subsidized credit (<i>medium confidence</i>) (Shukla et al., 2019)
Planning grants	Financial support to governments for adaptation planning (e.g., via readiness
	programs)
Other instruments –	
Fintech	Data analytics and risk analysis models used to better assess borrowers' repayment
	risk (e.g., due to crop failure) and reduce transaction costs (e.g., streamlined
	lending processes); applications may include financial inclusion (e.g. micro-
	financing; lending to small- and mid-size operators), alternative repayment
	programs (e.g., for larger capital borrowing), insurance (e.g., more granular risk
	assessment), or digital strategies (e.g., crowdfunding; smallholder credit)
	(Agyekumhene et al., 2018)
Payment for Ecosystem	Funds delivered to land and resource managers in exchange for compliance with
Services (PES)	specified sustainability practices or environmental outcomes; PES depends on
	willing payers (i.e., direct and indirect beneficiaries of ecosystem services such as
	governments, companies, conservation groups, philanthropies)
	6

5.14.2.5 Constraints on adaptation finance for food, feed, fibre, and other ecosystem products

Flow of adaptation finance in the agriculture, fisheries, aquaculture, and forestry sectors is impeded by weak measurement and benchmarking of financial and resilience outcomes (Kramer et al., 2019; Negra et al., 2020), and challenges in assessing repayment capacity of investee producers and companies (*medium confidence*). Immature information systems (e.g., weak analytics; fragmented standards) (Woodard et al., 2019; Negra et al., 2020) inhibit effective due diligence and impact assessment, contributing to uncertainty and low investor confidence (Havemann et al., 2020; NGFS, 2020). Improved characterization of adaptation finance strategies (e.g., insurance, subsidies, blended finance) requires increased transaction volume (Millan et al., 2019) and analysis of financial (e.g., risk-return profile; investor demand) and resilience (e.g., reduced vulnerability) effects.

Use of climate-resilient financial strategies and instruments is limited by weak incentives, which commonly take the form of high upfront costs (Verdolini et al., 2018), high transaction and intermediation costs

(Havemann et al., 2020), and relatively long pay-off time. Tenant producers may not experience benefits from adaptation investments (Woodard et al., 2019). Investors seek low-risk, liquid investments, and credit-worthy counterparties (Havemann et al., 2020) yet small- and medium-sized producers and supply chain actors often lack access to formal credit. Given limited experience and weak information for adaptation finance, sub-optimal outcomes may include imbalanced allocation of public and private finance (e.g., to less vulnerable regions and producers; to lower-resilience investments; to short-term benefits) as well as inequitable division of risks and returns (e.g., within blended finance structures) (Clapp, 2017; World Bank, 2018; Attridge and Engen, 2019). Additionally, while risk-sharing finance strategies can deliver adaptation benefits, they do not inherently reduce overall risk and commonly cover only specified types of risks (Kellett and Peters, 2014; Watson et al., 2015).

Methods to strengthen adaptation finance include updating regulations and policies to support adaptation finance instruments (e.g., climate accounting standards), requiring climate-risk disclosure, improved information-sharing among public and private sector actors and devolving funding to local actors (*medium confidence*) (Global Commission on Adaptation, 2019; Millan et al., 2019).

5.14.3 Climate-resilient Development Pathways

Climate-resilient development pathways (CRDPs) introduced in AR5 (Denton, 2014) can briefly be described as "development trajectories that integrate adaptation and mitigation to realize the goal of sustainable development" (see IPCC (2019a)) for a more extensive definition). Several characteristics were proposed in SR1.5 by which such CRDPs could be identified: consistency with principles of sustainable development; ability to deliver poverty reduction; ability to enhance social, gender, racial, ethnic, and intergenerational equity; ability to deliver resilience to climate change and other shocks and stresses; and ability to protect species, biodiversity, and ecosystem goods and services. There is an increasing literature, assessed in SR1.5, on adaptation pathways approaches, generally for specific regions, locations, and subsectors.

Two recent examples directly related to agriculture and food are the following: sustaining agrarian livelihoods to mid-century of Nicaraguan small-scale coffee producers using analyses of suitability and coffee quality changes under a SRES A2 emissions scenario (Läderach et al., 2017); and development of participatory pathways to mid-century under RCPs 4.5 and 8.5 support regional adaptation planning in Hawke's Bay, New Zealand for agricultural producers and rural communities (Cradock-Henry et al., 2020). CRDPs mentioned in SROCC include shifting from providing coastal defences to adapting to seawater inundation in coastal regions (Renaud et al., 2015) and retreating coastal megacities (Solecki et al., 2017). Pathways frameworks continue to be used to frame the broad-scale challenges of development and climate change, thereby linking different types of food system actor with different responses through time using a variety of approaches, top down and participatory, qualitative, and quantitative (Butler et al., 2016; Antle et al., 2017; Thornton and Comberti, 2017; Collste et al., 2019; Loboguerrero et al., 2020; Stringer et al., 2020).

While there is consensus that the concept of CRDPs is useful, there are major challenges in identifying, operationalising, monitoring, and evaluating them (Lin et al., 2017; Bloemen et al., 2018). Management approaches seldom integrate across spatio-temporal scales and may be unable to address unidirectional change and extreme events (Holsman et al., 2019). The socio-economic complexities and implications of pursuing integrated outcomes make it difficult to evaluate synergies and trade-offs associated with different actions in local contexts through time (Thornton and Comberti, 2017; Ellis and Tschakert, 2019; Holsman et al., 2019; Orchard, 2019). Case studies by Lo (2019) of transformation in a fishing town in south China and by Gajjar (2019) on undesirable path dependencies in development trajectories in urban and rural India show that overall adaptive capacity of populations may be decreased though politicization and entrenchment of existing inequalities, severely limiting the possibilities for future adaptation. A further challenge of implementation is timely detection of tipping points and abrupt exposure events in both climate and environmental systems (Lenton et al., 2019; Trisos et al., 2020), which may alter the efficacy of current and planned adaptation actions, necessitating a switch to other, more transformational strategies; in such cases, re-energizing food system actors' commitment to adaptation action may well be needed (Bloemen et al., 2018).

Integrated modelling of CRDPs will increasingly be needed to throw light on key SDG synergies and tradeoffs into the future (Bleischwitz et al., 2018). In investigating possible future pressures on land under the Shared Socio-economic Pathways (SSP), Doelman (2018) projected that the largest changes take place in sub-Saharan Africa in SSP3 and SSP4, mostly because of continued high population growth coupled with (projected) sluggish increases in agricultural efficiency, among other things, leading to expansion of agricultural land for crop and livestock production and reduced food security. Lassaletta (2019) evaluated global pig production in the SSPs and concluded that the future sustainability of pig systems will depend on production efficiency improvements coupled with other factors such as use of alternative feed sources and use of slurries on cropland. Such studies will be increasingly important for quantifying the potential tradeoffs and synergies between different SDGs, to guide adaptation (and mitigation) action along CRDPs in the future. The current lack of widely accepted and simple-to-measure indicators for tracking progress in adaptation is a significant hurdle to overcome. There is a large literature on the desirable characteristics of future global food systems, but much less on robust analysis that explicitly addresses and evaluates the pathways towards these desired futures. Gerten (2020) estimate that 10.2 billion people can be supported within key planetary boundaries via spatially redistributed cropland and dietary changes, among other actions. There are few if any analyses for detailing the plausible pathways to move towards such a future in ways that are socially, economically, and environmentally acceptable through time; whether such pathways could indeed be made climate-resilient is unknown. Appropriate monitoring and rapid feedback to food system actors on what is working and why, will be critical to the successful operationalisation of adaptation actions within CRDPs (Bosomworth and Gaillard, 2019).

202122

1

2

3

4

5

6

8

9

10

11

12

13

14

15

16

17

18

19

[START CROSS-WORKING GROUP BOX BIOECONOMY HERE]

24 25

23

Cross-Working Group Box BIOECONOMY: Mitigation and Adaptation via the Bioeconomy

262728

29

30

31

Authors: Henry Neufeldt (Denmark/Germany), Göran Berndes (Sweden), Almut Arneth (Germany), Rachel Bezner Kerr (USA/Canada), Luisa F Cabeza (Spain), Donovan Campbell (Jamaica), Jofre Carnicer Cols (Spain), Annette Cowie (Australia), Vassilis Daioglou (Greece), Joanna House (UK), Adrian Leip (Italy/Germany), Francisco Meza (Chile), Michael Morecroft (UK), Gert-Jan Nabuurs (Netherlands), Camille Parmesan (UK/USA), Julio C Postigo (USA/Peru), Marta G. Rivera-Ferre (Spain), Raphael Slade (UK), Maria Cristina Tirado von der Pahlen (USA/Spain), Pramod K. Singh (India), Peter Smith (UK)

323334

Summary statement

3536

37

38

39

The growing demand for biomass offers both opportunities and challenges to mitigate and adapt to climate change and natural resource constraints (high confidence). Increased technology innovation, stakeholder integration and transparent governance structures and procedures at local to global scales are key to successful bioeconomy deployment maximizing benefits and managing trade-offs (high confidence).

40 41 42

43

44

Limited global land and biomass resources accompanied by growing demands for food, feed, fibre, and fuels, together with prospects for a paradigm shift towards phasing out fossil fuels, set the frame for potentially fierce competition for land⁵ and biomass to meet burgeoning demands even as climate change increasingly limits natural resource potentials (*high confidence*).

45 46 47

> 48 49

> 50

Sustainable agriculture and forestry, technology innovation in biobased production within a circular economy and international cooperation and governance of global trade in products to reflect and disincentivize their environmental and social externalities, can provide mitigation and adaptation via bioeconomy development that responds to the needs and perspectives of multiple stakeholders to achieve outcomes that maximize synergies while limiting trade-offs (*high confidence*).

51 52

Background

⁵ For lack of space the focus is on land only although the bioeconomy also includes sea-related bioresources.

There is *high confidence* that climate change, population growth and changes in per capita consumption will increase pressures on managed as well as natural and semi-natural ecosystems, exacerbating existing risks to livelihoods, biodiversity, human and ecosystem health, infrastructure, and food systems (Conijn et al., 2018; IPCC, 2018; IPCC, 2019b; Lade et al., 2020). At the same time, many global mitigation scenarios presented in IPCC assessment reports rely on large GHG emissions reduction in the AFOLU sector and concurrent deployment of reforestation/afforestation and biomass use in a multitude of applications (Rogelj et al., 2018; Hanssen et al., 2020; AR6 WGIII Chapter 3 and Chapter 7; Canadell et al., 2021; Lee et al., 2021)

Given the finite availability of natural resources, there are invariably trade-offs that complicate land-based mitigation unless land productivity can be enhanced without undermining ecosystem services (e.g.,Obersteiner et al., 2016; Campbell et al., 2017; Caron et al., 2018; Conijn et al., 2018; Heck et al., 2018; WRI, 2018; Smith et al., 2019c). Management intensities can often be adapted to local conditions with consideration of other functions and ecosystem services, but at a global scale the challenge remains to avoid further deforestation and degradation of intact ecosystems, in particular biodiversity-rich systems (cross-ref to Cross-Chapter Box on NBS-NATURAL in Chapter 2), while meeting the growing demands. Further, increased land-use competition can affect food prices and impact food security and livelihoods (To and Grafton, 2015; Chakravorty et al., 2017), with possible knock-on effects related to civil unrest (Abbott et al., 2017; D'Odorico et al., 2018).

Developing new biobased solutions while mitigating overall biomass demand growth

Many existing biobased products have significant mitigation potential. Increased use of wood in buildings can reduce GHG emissions from cement and steel production while providing carbon storage (Churkina et al., 2020). Substitution of fossil fuels with biomass in manufacture of cement and steel can reduce GHG emissions where these materials are difficult to replace. Dispatchable power based on biomass can provide power stability and quality as the contribution from solar and wind power increases (cross-ref WGIII-Chapter 6), and biofuels can contribute to reducing fossil fuel emissions in the transport and industry sectors (cross-ref WGIII-Chapter 10 and Chapter 11). The use of biobased plastics, chemicals and packaging could be increased, and biorefineries can achieve high resource-use efficiency in converting biomass into food, feed, fuels, and other biobased products (Aristizábal-Marulanda and Cardona Alzate, 2019; Schmidt et al., 2019). There is also scope for substituting existing biobased products with more benign products. For example, cellulose-based textiles can replace cotton, which requires large amounts of water, chemical fertilizers, and pesticides to ensure high yields.

While increasing and diversified use of biomass can reduce the need for fossil fuels and other GHG-intensive products, unfavourable GHG balances may limit the mitigation value. Growth in biomass use may in the longer term also be constrained by the need to protect biodiversity and ecosystems' capacity to support essential ecosystem services. Biomass use may also be constrained by water scarcity and other resource scarcities, and/or challenges related to public perception and acceptance due to impacts caused by biomass production and use. Energy conservation and efficiency measures and deployment of technologies and systems that do not rely on carbon, e.g., carbon-free electricity supporting, inter alia, electrification of transport as well as industry processes and residential heating (IPCC, 2018; UNEP, 2019), can constrain the growth in biomass demand when countries seek to phase out fossil fuels and other GHG-intensive products while providing an acceptable standard of living. Nevertheless, demand for biobased products may become high where full decoupling from carbon is difficult to achieve (e.g., aviation, biobased plastics, and chemicals) or where carbon storage is an associated benefit (e.g., wood buildings, BECCS, biochar for soil amendments), leading to challenging trade-offs (e.g., food security, biodiversity) that need to be managed in environmentally sustainable and socially just ways.

Changes on the demand side as well as improvements in resource-use efficiencies within the global food and other bio-based systems can also reduce pressures on the remaining land resources. For example, dietary changes toward more plant-based food (where appropriate) and reduced food waste can provide climate change mitigation along with health benefits (Cross-ref WGIII-Chapter 7.4 and 12.4, Willett et al., 2019) and other co-benefits with regard to food security, adaptation and land use (Mbow et al., 2019; Smith et al., 2019c; cross-ref WGII chapter 5). Advancements in the provision of novel food and feed sources (e.g., cultured meat, insects, grass-based protein feed and cellular agriculture) can also limit the pressures on finite natural resources (WGIII Chapter 12.4, Parodi et al., 2018; Zabaniotou, 2018).

1 2 3

[START BOX CROSS-WORKING GROUP BOX BIOECONOMY.1 HERE]

4 5

Box Cross-Working Group Box BIOECONOMY.1: Circular bioeconomy

Circular economy approaches (Cross ref WGIII-12.6) are commonly depicted by two cycles, where the biological cycle focuses on regeneration in the biosphere and the technical cycle focuses on reuse, refurbishment, and recycling to maintain value and maximize material recovery (Mayer et al., 2019a). Biogenic carbon flows and resources are part of the biological carbon cycle, but carbon-based products can be included in, and affect, both the biological and the technical carbon cycles (Kirchherr et al., 2017; Winans et al., 2017; Velenturf et al., 2019). The integration of circular economy and bioeconomy principles has been discussed in relation to organic waste management (Teigiserova et al., 2020), societal transition and policy development (Directorate-General for Research Innovation, 2018; Bugge et al., 2019) as well as COVID-19 recovery strategies (Palahi et al., 2020). To maintain the natural resource base, circular bioeconomy emphasizes sustainable land use and the return of biomass and nutrients to the biosphere when it leaves the technical cycle.

Biomass scarcity is an argument for adopting circular economy principles for the management of biomass as for non-renewable resources. This includes waste avoidance, product reuse and material recycling, which keep down resource use while maintaining product and material value. However, reuse and recycling is not always feasible, e.g., when biofuels are used for transport and biobased biodegradable chemicals are used to reduce ecological impacts where losses to the environment are unavoidable. A balanced approach to management of biomass resources could take departure in the carbon cycle from a value-preservation perspective and the possible routes that can be taken for biomass and carbon, considering a carbon budget defined by the Paris Agreement, principles for sustainable land use and natural ecosystem protection.

[END BOX CROSS-WORKING GROUP BOX BIOECONOMY.1 HERE]

Land use opportunities and challenges in the bioeconomy

Analyses of synergies and trade-offs between adaptation and mitigation in the agriculture and forestry sectors show that outcomes depend on context, design, and implementation, so actions have to be tailored to the specific conditions to minimize adverse effects (Kongsager, 2018). This is supported in literature analyzing the nexus between land, water, energy, and food in the context of climate change which consistently concludes that addressing these different domains together rather than in isolation would enhance synergies and reduce trade-offs (Obersteiner et al., 2016; D'Odorico et al., 2018; Soto Golcher and Visseren-Hamakers, 2018; Froehse and Schilling, 2019; Momblanch et al., 2019).

Nature-based solutions addressing climate change can provide opportunities for sustainable livelihoods as well as multiple ecosystem services, such as flood risk management through floodplain restoration, saltmarshes, mangroves or peat renaturation (Cross-Chapter Box NATURAL in Chapter 2; UNEP, 2021). Climate-smart agriculture can increase productivity while enhancing resilience and reducing GHG emissions inherent to production (Lipper et al., 2014; Nabuurs et al., 2018; Verkerk et al., 2020; Singh and Chudasama, 2021). Similarly, climate-smart forestry considers the whole value chain and integrates climate objectives into forest sector management through multiple measures (from strict reserves to more intensively managed forests) providing mitigation and adaptation benefits (WGIII Section 7.3).

Agroecological approaches can be integrated into a wide range of land management practices to support a sustainable bioeconomy and address equity considerations (HLPE, 2019). Relevant land-use practices, such as agroforestry, intercropping, organic amendments, cover crops and rotational grazing, can provide mitigation and support adaption to climate change via food security, livelihoods, biodiversity and health cobenefits (Ponisio et al., 2015; Garibaldi et al., 2016; D'Annolfo et al., 2017; Bezner Kerr et al., 2019; Córdova et al., 2019; HLPE, 2019; Mbow et al., 2019; Renard and Tilman, 2019; Sinclair et al., 2019; Bharucha et al., 2020; Bezner Kerr et al., 2021; WGII Cross-Chapter Box NATURAL in Chapter 2). Strategic integration of appropriate biomass production systems into agricultural landscapes can provide biomass for bioenergy and other biobased products while providing co-benefits such as enhanced landscape

diversity, habitat quality, retention of nutrients and sediment, erosion control, climate regulation, flood regulation, pollination and biological pest and disease control (WGIII Chapter12 Box on UNCCD-LDN, Christen and Dalgaard, 2013; Asbjornsen et al., 2014; Holland et al., 2015; Ssegane et al., 2015; Dauber and Miyake, 2016; Milner et al., 2016; Ssegane and Negri, 2016; Styles et al., 2016; Zumpf et al., 2017; Cacho et al., 2018; Alam and Dwivedi, 2019; Cubins et al., 2019; HLPE, 2019; Olsson et al., 2019; Zalesny et al., 2019; Englund et al., 2020). Such approaches can help limit environmental impacts from intensive agriculture while maintaining or increasing land productivity and biomass output.



Figure Cross-Working Group Box BIOECONOMY.1: Left: High-input intensive agriculture, aiming for high yields of a few crop species, with large fields and no semi-natural habitats. Right: Agroecological agriculture, supplying a range of ecosystem services, relying on biodiversity and crop and animal diversity instead of external inputs, and integrating plant and animal production, with smaller fields and presence of semi-natural habitats. Credit: Jacques Baudry (left); Valérie Viaud (right), published in van der Werf et al. (2020)

Transitions from conventional to new biomass production and conversion systems include challenges related to cross-sector integration and limited experience with new crops and land use practices, including needs for specialized equipment (WGII Chapter 5.10, Thornton and Herrero, 2015; HLPE, 2019). Introduction of agroecological approaches and integrated biomass/food crop production can result in lower food crop yields per hectare, particularly during transition phases, potentially causing indirect land use change, but can also support higher and more stable yields, reduce costs, and increase profitability under climate change (Muller et al., 2017; Seufert and Ramakutty, 2017; Barbieri et al., 2019; HLPE, 2019; Sinclair et al., 2019; Smith et al., 2019c; Smith et al., 2020a). Crop diversification, organic amendments, and biological pest control (HLPE, 2019) can reduce input costs and risks of occupational pesticide exposure and food and water contamination (Gonzalez-Alzaga et al., 2014; European Food Safety Authority Panel on Plant Protection Products and their Residues et al., 2017, Mie et al., 2017), reduce farmers' vulnerability to climate change (e.g., droughts and spread of pests and diseases affecting plant and animal health (Delcour et al., 2015; FAO, 2020a)) and enhance provisioning and sustaining ecosystem services, such as pollination (D'Annolfo et al., 2017; Sinclair et al., 2019).

Barriers toward wider implementation include absence of policies that compensate landowners for providing enhanced ecosystem services and other environmental benefits, which can help overcome short term losses during the transition from conventional practices before longer term benefits can accrue. Other barriers include limited access to markets, knowledge gaps, financial, technological, or labour constraints, lack of extension support and insecure land tenure (Jacobi et al., 2017; Kongsager, 2017; Hernández-Morcillo et al., 2018; Iiyama et al., 2018; HLPE, 2019). Regional-level agroecology transitions may be facilitated by colearning platforms, farmer networks, private sector, civil society groups, regional and local administration, and other incentive structures (e.g., price premiums, access to credit, regulation) (Coe et al., 2014; Pérez-Marin et al., 2017; Mier y Terán Giménez Cacho et al., 2018; HLPE, 2019; Valencia et al., 2019; SAPEA, 2020). With the right incentives, improvements can be made with regard to profitability, making alternatives more attractive to landowners.

Governing the solution space

Literature analyzing the synergies and trade-offs between competing demands for land suggest that solutions are highly contextualized in terms of their environmental, socioeconomic, and governance-related characteristics, making it difficult to devise generic solutions (Haasnoot et al., 2020). Aspects of spatial and temporal scale can further enhance the complexity, for instance where transboundary effects across jurisdictions or upstream-downstream characteristics need to be considered, or where climate change trajectories might alter relevant biogeophysical dynamics (Postigo and Young, 2021). Nonetheless, there is broad agreement that taking the needs and perspectives of multiple stakeholders into account in a transparent process during negotiations improves the chances of achieving outcomes that maximize synergies while limiting trade-offs (Ariti et al., 2018; Metternicht, 2018; Favretto et al., 2020; Kopáček, 2021; Muscat et al., 2021). Yet differences in agency and power between stakeholders or anticipated changes in access to or control of resources can undermine negotiation results even if there is a common understanding of the overarching benefits of more integrated environmental agreements and the need for greater coordination and cooperation to avoid longer-term losses to all (Aarts and Leeuwis, 2010; Weitz et al., 2017). There is also the risk that strong local participatory processes can become disconnected from broader national plans, and thus fail to support the achievement of national targets. Thus, connection between levels is needed to ensure that ambition for transformative change is not derailed at local level (Aarts and Leeuwis, 2010; Postigo and Young, 2021).

Decisions on land uses between biomass production for food, feed, fibre, or fuel, as well as nature conservation or restoration and other uses (e.g., mining, urban infrastructure), depend on differences in perspectives and values. Because the availability of land for diverse biomass uses is invariably limited, setting priorities for land-use allocations therefore first depends on making the perspectives underlying what is considered as 'high-value' explicit (Fischer et al., 2007; Garnett et al., 2015; de Boer and van Ittersum, 2018; Muscat et al., 2020). Decisions can then be made transparently based on societal norms, needs and the available resource base. Prioritization of land-use for the common good therefore requires societal consensus-building embedded in the socioeconomic and cultural fabric of regions, societies, and communities. Integration of local decision-making with national planning ensures local actions complement national development objectives.

International trade in the global economy today provides important opportunities to connect producers and consumers, effectively buffering price volatilities and potentially offering producers in low-income countries access to global markets, which can be seen as an effective adaptation measure (Baldos and Hertel, 2015; Costinot et al., 2016; Hertel and Baldos, 2016; Gouel and Laborde, 2021; WGII Section 5.11). But there is also clear evidence that international trade and the global economy can enhance price volatility, lead to food price spikes and affect food security due to climate and other shocks, as seen recently due to the COVID-19 pandemic (WGII Chapter 5.12, Cottrell et al., 2019; WFP-FSIN, 2020; Verschuur et al., 2021). The continued strong demand for food and other biobased products, mainly from high- and middle-income countries, therefore, requires better cooperation between nations and global governance of trade to more accurately reflect and disincentivize their environmental and social externalities. Trade in agricultural and extractive products driving land-use change in tropical forest and savanna biomes is of major concern because of the biodiversity impacts and GHG emissions incurred in their provision (CCP7, Hosonuma et al., 2012; Forest Trends, 2014; Henders et al., 2015; Curtis et al., 2018; Pendrill et al., 2019; Seymour and Harris, 2019; Kissinger et al., 2021).

In summary, there is significant scope for optimizing use of land resources to produce more biomass while reducing adverse effects (*high confidence*). Context-specific prioritization, technology innovation in biobased production, integrative policies, coordinated institutions and improved governance mechanisms to enhance synergies and minimize trade-offs can mitigate the pressure on managed as well as natural and semi-natural ecosystems (*medium confidence*). Yet, energy conservation and efficiency measures, and deployment of technologies and systems that do not rely on carbon-based energy and materials, are essential for mitigating biomass demand growth as countries pursue ambitious climate goals (*high confidence*).

[END CROSS-WG BOX BIOECONOMY HERE]

[START FAQ5.1 HERE]

FAQ5.1: How is climate change (already) affecting people's ability to have enough nutritious food?

Climate change has already made feeding the world's people more difficult. Climate related hazards have become more common, disrupting the supply of crops, meat, and fish. Rapid changes in weather patterns have put financial strain on producers, while also raising prices and limiting the choices and quality of produce available to consumers.

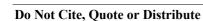
Most of our food comes from crops, livestock, aquaculture, and fisheries. Global food supply increased dramatically in the last century, but ongoing climate change has begun to slow that growth, reducing the gains that would have been expected without climate change. Regionally, negative effects are apparent in regions closer to the equator, with some positive effects further north and south.

Climate impacts are also negatively affecting the quality of produce, from changes in micronutrient content to texture, colour, and taste changes that reduce marketability. With warmer and more humid condition, many food pests thrive, food decays more quickly and food contains more toxic compounds produced by fungi and bacteria.

Warming of the oceans has reduced potential fish catch. The increased carbon dioxide in the atmosphere has led to ocean acidification, which is already impacting the production of farmed fish and shellfish. Changes in local climate have forced producers to shift to new locations, change what they grow or where they work (e.g., pole-ward shifting fishing grounds).

Climate hazards have increased over the past 50 years and are the major cause of sudden losses of production (food production shocks). Food shocks occur following droughts, heatwaves, floods, storms, and outbreaks of climate-related pests and combine to cause multiplying impacts. Climate hazards sometimes disrupt food storage and transport, which impairs the food supply.

All of these negative impacts can lead to increased food prices, and reduced income for producers and retailers as there are fewer products to sell. Together, these impacts threaten to reduce the supply of varied, nutrient-rich foods to poor populations that already suffer ill health.



15

16

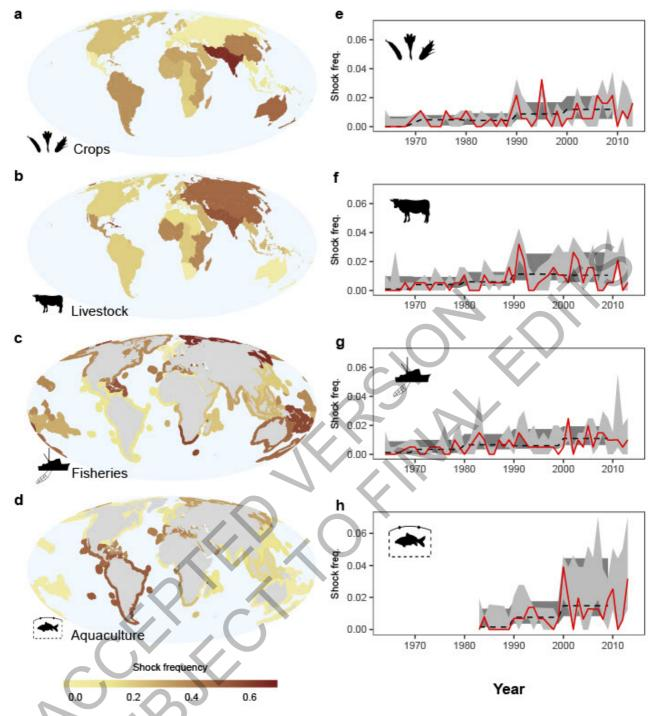


Figure FAQ 5.1.1: Trends in food production shocks in different food supply sectors from 1961-2-13 (Cottrell et al., 2019). The red lines in the time series are the annual shock frequency and the dashed line is the decadal mean.

[END FAQ5.1 HERE]

[START FAQ5.2 HERE]

FAQ5.2: How will climate change impact food availability by mid and late century and who will suffer most?

Climate change impacts will worsen over time with the period after mid-century seeing more rapid growth in negative impact than in the early part of this century. The impacts will be global but people with fewer resources, and those who live in regions where impacts will worsen more rapidly, will be hurt the most.

3

5 6

8 9 10

11

16

17

18

19 20

24 25

4

21 22 23

Climate change impacts will worsen over time, but the extent depends on how rapidly greenhouse gas emissions grow. If the current rate of emissions continues, the impacts will worsen, especially after midcentury with rapid growth in the number and severity of extreme weather events. Yields of plants, animals and aquaculture will decline in most places and marine and inland fisheries will suffer. Food production in some regions will become impossible, either because the crops or livestock there can't survive in the new climatic conditions, or it is too hot and humid for farm workers to be in the fields.

After harvest, agricultural production passes through the agricultural value chain, supplying animal feeds, industrial uses, and international markets, with some stored for use in the future. Each of these transitions will be affected by climate change. Food storage facilities will face more challenges in dealing with spoilage. Transportation of perishable fruits, vegetables, and meats will become costlier to maintain quality. Households and food services will need to spend more on food preservation.

Low-income countries and poor people are at higher risk, as they have limited social safety nets, suffer more from rising food prices, and an unstable food supply. But large famers will also be hurt. Rural communities, especially smallholder farmers, pastoralists, and fishers, are extremely vulnerable because their livelihoods mainly depend on their production. The urban poor will have to spend more on food.

A flood, for example, may force low-income families out of their homes, affect their employment and reduce their access to food supplies, with prices often rising after natural disasters. Families will have less access to safe water supplies, and this combination of lower food supplies, uncertain employment, displacement from home and rising food costs will increase the number of children who are undernourished.

Yields reduced	Pests and disease damage	Losses of perishable items to	More spoilage, reduced		
Producer income falls	reduce quality and quantity	higher temperatures/humidity	availability		
		More expense to marketing	Impacts in other sectors		
		system	reduce income available		
Production (farm, pasture, fisheries)	Post-harvest, storage	Transportation	Consumption - quality and availability		
Examples [take from individual sections of ch 5]					
Maize yields fall by 23 % in the	aflatoxin contamination will	Increase in temperature from	Uptake of methyl mercury in		
21st century with high GHG	increase in maize in a + 2°C	17 °C to 25°C increases cold	fish and mammals has been		
emissions (SSP5-8.5)	temperature scenario in	storage power consumption	found to increase by 3-5% for		
	Europe.	by about 11%	each 1°C rise in water		

Figure FAQ5.2.1: Impacts of climate change in the food system

[END FAQ5.2 HERE]

[START FAQ5.3 HERE]

34 35 36

33

26

27 28 29

30 31 32

> FAQ5.3: Land is going to be an important resource for mitigating climate change: How is the increasing competition for land threatening global food security and who will be affected the most?

38 39 40

41

37

Climate change will affect food production. To meet future food needs requires greater land shares unless we change what we eat and how we grow food. Additionally, large scale land projects that aim to mitigate climate change will increase land competition. Less land will then be available for food production, increasing food insecurity. People at greater risk from land competition are smallholder farmers, Indigenous Peoples, and low-income groups.

Why is land important?

Land is a limited resource on which humans and ecosystems depend on to grow plants, which capture carbon dioxide and release oxygen, provide food, timber, and other products. We also have cultural, recreational, and spiritual connections to land.

Why will climate change affect land use?

Climate change results in more frequent heat waves, extreme rainfall, drought, and rising sea levels, which negatively affect crop yields. More land is thus needed to grow crops, increasing land competition with other food systems that use crops to feed their animals (e.g., livestock, fish). Where land will be flooded, humans cannot grow crops, but food production could be adapted to grow seafood instead. Extensive land allocations aiming at reducing carbon emissions e.g., afforestation, reduce land availability for food. Unless carefully managed, competition for land will increase food prices and food security.

Solutions to reduce land competition and protect food security

Sustainable land management allows land to remain productive and support key functions. Other land practices include growing cover crops to improve soil quality. Governments can provide incentives to producers to grow alternative foods and use sustainable practices. Making sure that vulnerable groups (e.g. low-income communities, Indigenous people, and small-scale producers) strengthen land tenure rights will help protect food security.

Food by-products used as alternative food sources and other products reduce waste and increase sustainability. Dietary changes are another important solution. People that eat high amounts of meat or unhealthy foods could reduce consumption of these foods and have more diverse diets. These dietary changes will benefit their health and reduce pressure on land. Regulated labelling, education and other policies which encourage healthy diets can support these shifts.

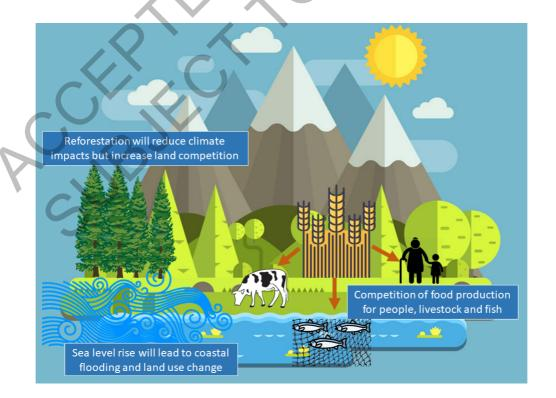


Figure FAQ5.3.1: Climate impacts will increase competition for land use reducing coastal land for crops, affecting food security for vulnerable groups. Adaptation methods like coastal aquaculture and mangrove reforestation reduce climate effects but may increase land competition.

[END FAQ5.3 HERE]

[START FAQ5.4 HERE]

FAQ5.4: What are effective adaptation strategies for improving food security in a warming world?

A variety of adaptation options exist to improve food security in a warming world. Examples of adaptation for crop production include crop management and livelihood diversification. For livestock-based systems, an example is matching number of animals with the production capacity of pastures. For fisheries, eliminating overfishing is an effective adaptation practice. For mixed cropping and nature-based systems, an appropriate adaptation is agroforestry.

Adaptation strategies to enhance food security vary from farm-level interventions to national policies and international agreements. They cover the following dimensions of food security: availability, access, utilization (food quality and safety), and stability.

For the production of crops, adaptation strategies include field and farm-level options such as crop management, livelihood diversification, and social protection such as crop insurance. The most common field management options are changes in planting schedules, crop varieties, fertilisers, and irrigation. For example, farmers can shift their planting schedules in response to the early or late onset of the rainy season. Moreover, there are new crop insurance schemes that are based on changes in weather patterns.

For livestock-based systems, adaptation options include matching the number of animals with the production capacity of pastures; adjusting water management based on seasonal and spatial patterns of forage production; managing animal diet; more effective use of fodder, rotational grazing; fire management to control woody thickening of grass; using more suitable livestock breeds or species; migratory pastoralist activities; and activities to monitor and manage the spread of pests, weeds, and diseases.

For ocean and inland fisheries, adaptation options are primarily concentrated in the socio-economic dimension and governance and management. In general, eliminating overfishing could help rebuild fish stocks, reduce ecosystem impacts, and increase fishing's adaptive capacity. Aquaculture is often viewed as an adaptation option for fisheries declines. However, there are adaptation strategies specific to aquaculture such as proper species selections at the operational level, such as the cultivation of brackish species (shrimp, crabs) in inland ponds during dry seasons and rice-freshwater finfish in wetter seasons.

For so-called mixed farming systems that produce a combination of crops, livestock, fish, and trees, these systems' inherent diversity provides a solid platform for adaptation. A good example is agroforestry, the purposeful integration of trees or shrubs with crop or livestock systems, increases resilience against climate risks.

Overall, nature-based systems or ecosystem-based strategies in food systems, such as agroecology, can be a useful adaptation method to increase wild and cultivated food sources. Agroecological practices include agroforestry, intercropping, increasing biodiversity, crop and pasture rotation, adding organic amendments, integration of livestock into mixed systems, cover crops and minimizing toxic and synthetic inputs with adverse health and environmental impacts.

[END FAQ5.4 HERE]

[START FAQ5.5 HERE]

FAQ5.5: Climate change is not the only factor threatening global food security: other than climate action, what other actions are needed to end hunger and ensure access by all people to nutritious and sufficient food all year round?

Our food systems depend on many factors other than climate change, such as food production, water, land, energy, and biodiversity. People's access to healthy food can be also be affected by factors such as poverty and physical insecurity. We are all stakeholders in food systems, whether as producers or consumers, and we can all contribute to the goal of a food-secure world by the choices we make in our everyday lives.

Today more than 820 million people are hungry, and hunger is on the rise in Africa. Two billion people experience moderate or severe food shortages and another 2 billion suffer from overnutrition, a state of obesity or being overweight from unbalanced diets, with related health impacts such as diabetes and heart disease. The changing climate is already affecting food production. These effects are worsening, affecting food production from crops, livestock, fish, and forests in many places where people already don't have enough to eat. Food prices will be affected as a result, with increasing risk that poorer people will not be able to buy enough for their families. Food quality will increasingly be affected too.

Our ability to grow and consume food depends on many factors other than climate change. There are tight connections between food production, water, land, energy, and biodiversity, for example. Other factors like gender inequality, poverty, political exclusion, remoteness from urban centres and physical insecurity can all affect people's access to healthy food.

Food systems are complicated (Figure FAQ5.5). To improve food production, supply, and distribution, we need to make changes throughout the food supply chain. For instance: improving the way farmers access the inputs needed to grow food; improving the ways in which food is grown, with climate and market information, training and technical know-how, water-saving and water-harvesting technologies; adopting new low-cost and less carbon-intensive storage and processing methods; and creating local networks of producers and processors For food consumers, we could consider shifts to different diets that are healthier and make more efficient use of natural resources; depending on context, these could involve rebalancing consumption of meat and highly processed foods, reducing food loss and waste, and preparing food in more energy-efficient ways. Policy makers can enable such actions through appropriate price and trade policies, implementing policies for sustainable and low-emission agriculture, providing safety nets where needed, and empowering women, youth, and other socially disadvantaged groups.

Our food systems need to be robust and sustainable, otherwise we won't be able to manage the additional pressures imposed on them by climate change. We can all contribute to this goal.

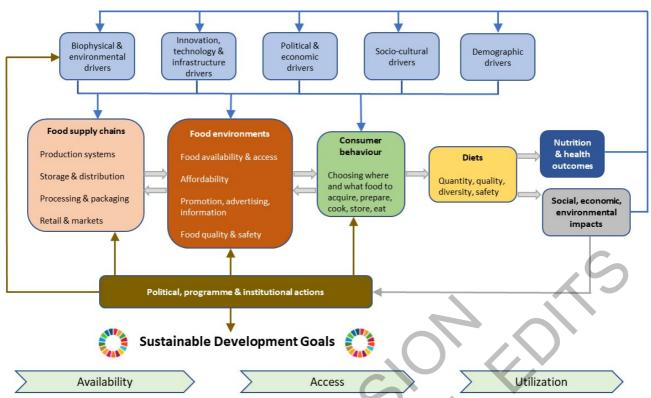


Figure FAQ5.5.1: Conceptual framework of food systems for diets and nutrition (modified from (HLPE, 2017a)

[END FAQ5.5 HERE]

References

Aarts, N. and C. Leeuwis, 2010: Participation and power: reflections on the role of government in land use planning and rural development. *J. Agric. Educ. Ext.*, **16**(2), 131-145, doi:10.1080/13892241003651381.

- Ab Lah, R., B. P. Kelaher, D. Bucher and K. Benkendorff, 2018: Ocean warming and acidification affect the nutritional quality of the commercially-harvested turbinid snail Turbo militaris. *Mar. Environ. Res.*, **141**, 100-108, doi:10.1016/j.marenvres.2018.08.009.
- Abah, J., P. Mashebe and D. D. Denuga, 2015: Prospect of integrating African indigenous knowledge systems into the teaching of sciences in Africa. *Am. J. Educ. Res.*, **3**(6), 668-673, doi:10.12691/education-3-6-1.
- Abay, K. A. et al., 2021: Landscapes of opportunity: patterns of young people's engagement with the rural economy in sub-Saharan Africa. *J Dev. Stud.*, **57**(4), 594--613, doi:10.1080/00220388.2020.1808195.
- Abbott, M., M. Bazilian, D. Egel and H. H. Willis, 2017: Examining the food-energy-water and conflict nexus. *Curr. Opin. Chem. Eng.*, **18**, 55-60, doi:10.1016/j.coche.2017.10.002.
- Abdel-Tawwab, M., M. N. Monier, S. H. Hoseinifar and C. Faggio, 2019: Fish response to hypoxia stress: growth, physiological, and immunological biomarkers. *Fish Physiol. Biochem.*, **45**(3), 997-1013, doi:10.1007/s10695-019-00614-9.
- Abdelrahman, H. et al., 2017: Aquaculture genomics, genetics and breeding in the United States: current status, challenges, and priorities for future research. *BMC Genomics*, **18**(1), 191, doi:10.1186/s12864-017-3557-1.
- Abdulai, I. et al., 2018: Cocoa agroforestry is less resilient to sub-optimal and extreme climate than cocoa in full sun. *Glob Chang Biol*, **24**(1), 273-286, doi:10.1111/gcb.13885.
- Aberman, N.-L. and C. Tirado, 2014: Impacts of Climate Change on Food Utilization. Springer Netherlands, Dordrecht, pp. 717-724.
- Abolmaali, S. M.-R., M. Tarkesh and H. Bashari, 2018; MaxEnt modeling for predicting suitable habitats and identifying the effects of climate change on a threatened species, Daphne mucronata, in central Iran. *Ecol. Inform.*, 43, 116-123, doi:10.1016/j.ecoinf.2017.10.002.
- Abraham, B. et al., 2014: The system of crop intensification: reports from the field on improving agricultural production, food security, and resilience to climate change for multiple crops. *Agric. Food Secur.*, **3**, 4, doi:10.1186/2048-7010-3-4.
- Abtew, A. A., J. Pretzsch, L. Secco and T. E. Mohamod, 2014: Contribution of small-scale gum and resin commercialization to local livelihood and rural economic development in the drylands of eastern Africa. *Forests*, **5**(5), 952-977, doi:10.3390/f5050952.
- Abu Samah, A., H. A. M. Shaffril, A. Hamzah and B. Abu Samah, 2019: Factors affecting small-scale fishermen's adaptation toward the impacts of climate change: Reflections from Malaysian fishers. *SAGE Open*, **9**(3), doi:10.1177/2158244019864204.
- Acevedo, M. et al., 2020: A scoping review of adoption of climate-resilient crops by small-scale producers in low- and middle-income countries. *Nat. Plants*, **6**(10), 1231-1241, doi:10.1038/s41477-020-00783-z.
- Adams, E. A., E. D. Kuusaana, A. Ahmed and B. B. Campion, 2019: Land dispossessions and water appropriations: Political ecology of land and water grabs in Ghana. *Land Use Policy*, **87**(June 2018), doi:10.1016/j.landusepol.2019.104068.
- Adams, M. A. et al., 2018: Crops, nitrogen, water: Are legumes friend, foe, or misunderstood ally? *Trends Plant Sci.*, **23**(6), 539-550, doi:10.1016/j.tplants.2018.02.009.
- Addison, L. and M. Schnurr, 2016: Growing burdens? Disease-resistant genetically modified bananas and the potential gendered implications for labor in Uganda. *Agric. Hum. Values*, **33**, 967-978, doi:10.1007/s10460-015-9655-2.
- Adhikari, L., A. Hussain and G. Rasul, 2017: Tapping the potential of neglected and underutilized food crops for sustainable nutrition security in the mountains of Pakistan and Nepal. *Sustainability*, **9**(2), 291, doi:10.3390/su9020291.
- Adhikari, P. et al., 2016: Simulating future climate change impacts on seed cotton yield in the Texas High Plains using the CSM-CROPGRO-Cotton model. *Agric. Water Manage.*, **164**, 317-330, doi:10.1016/j.agwat.2015.10.011.
- Adhikari, U., A. P. Nejadhashemi and S. A. Woznicki, 2015: Climate change and eastern Africa: a review of impact on major crops. *Food Energy Secur.*, **4**(2), 110-132, doi:10.1002/fes3.61.
- Afidchao, M. M. et al., 2014: Analysing the farm level economic impact of GM corn in the Philippines. NJAS-Wageningen Journal of Life Sciences, **70-71**, 113-121, doi:10.1016/j.njas.2014.05.008.

8

11

12

13

17

18

19

20

21

25

26

27

31

32

33

34

35

36

37

38

39

40

41

42

43

44

45

46

47

- Aggarwal, A., 2014: How sustainable are forestry clean development mechanism projects?—A review of the selected projects from India. *Mitig. Adapt. Strateg. Glob. Change*, **19**(1), 73-91, doi:10.1007/s11027-012-9427-x.
- Aggarwal, P., S. Vyas, P. Thornton and B. M. Campbell, 2019: How much does climate change add to the challenge of feeding the planet this century? *Environ. Res. Lett.*, **14**(4), 043001, doi:10.1088/1748-9326/aafa3e.
 - Agnolucci, P. and V. De Lipsis, 2020: Long-run trend in agricultural yield and climatic factors in Europe. *Clim. Change*, **159**(3), 385-405, doi:10.1007/s10584-019-02622-3.
- Agrawal, A., A. Chhatre and E. R. Gerber, 2015: Motivational crowding in sustainable development interventions. *Am. Political Sci. Rev.*, **109**(3), 470-487, doi:10.1017/S0003055415000209.
 - Ágreda, T. et al., 2015: Increased evapotranspiration demand in a Mediterranean climate might cause a decline in fungal yields under global warming. *Global Change Biol.*, **21**(9), 3499-3510, doi:10.1111/gcb.12960.
- Agyekumhene, C. et al., 2018: Digital platforms for smallholder credit access: The mediation of trust for cooperation in maize value chain financing. *NJAS Wagening. J. Life. Sci.*, **86-87**, 77-88, doi:10.1016/j.njas.2018.06.001.
 - Aha, B. and J. Z. Ayitey, 2017: Biofuels and the hazards of land grabbing: Tenure (in)security and indigenous farmers' investment decisions in Ghana. *Land Use Policy*, **60**, 48-59, doi:10.1016/j.landusepol.2016.10.012.
 - Ahmed, B. M. S. et al., 2017: Cows exposed to heat stress during fetal life exhibit improved thermal tolerance. *J. Anim. Sci.*, **95**(8), 3497-3497, doi:10.2527/jas2016.1298.
- Ahmed, I. et al., 2018: Assessing the impact of climate variability on maize using simulation modeling under semi-arid environment of Punjab, Pakistan. *Environ Sci Pollut Res Int*, **25**(28), 28413-28430, doi:10.1007/s11356-018-2884-3.
 - Ahmed, N., S. Thompson and M. Glaser, 2019: Global aquaculture productivity, environmental sustainability, and climate change adaptability. *Environ Manage*, **63**(2), 159-172, doi:10.1007/s00267-018-1117-3.
- Ahmed, S. and J. R. Stepp, 2016: Beyond yields: climate change effects on specialty crop quality and agroecological management. *Elementa: Sci. Anthropocene*, 4, 1-16, doi:10.12952/journal.elementa.000092.
 - Ahsan, N. and D. Mitra, 2016: Can the Whole be Greater than the Sum of Its Parts? Lessons from India's Growing Economy and its Evolving Structure. International Food Policy Research Institute, 38--46 pp. Available at: https://ebrary.jfpri.org/digital/collection/p15738coll2/id/131168.
 - Ainsworth, E. A. and S. P. Long, 2021: 30 years of free-air carbon dioxide enrichment (FACE): What have we learned about future crop productivity and its potential for adaptation? *Glob Chang Biol*, **27**(1), 27-49, doi:10.1111/gcb.15375.
 - Aitken, S. N. and J. B. Bemmels, 2016: Time to get moving: assisted gene flow of forest trees. *Evol Appl*, 9(1), 271-290, doi:10.1111/eva.12293.
 - Ajates Gonzalez, R., J. Thomas and M. Chang, 2018: Translating agroecology into policy: The case of France and the United Kingdom. *Sustainability*, **10**(8), 2930, doi:10.3390/su10082930.
 - Akil, L., H. A. Ahmad and R. S. Reddy, 2014: Effects of climate change on Salmonella infections. *Foodborne Pathog Dis*, **11**(12), 974-980, doi:10.1089/fpd.2014.1802.
 - Aksnes, D. L. et al., 2019: Multi-decadal warming of Atlantic water and associated decline of dissolved oxygen in a deep fjord. *Estuar. Coast. Shelf Sci.*, **228**, 106392, doi:10.1016/j.ecss.2019.106392.
 - Akter, R. et al., 2019: The dominant climate change event for salinity intrusion in the GBM delta. *Climate*, 7(5), 69, doi:10.3390/cli7050069.
 - Al-Gabbiesh, A., M. Kleinwächter and D. Selmar, 2015: Influencing the contents of secondary metabolites in spice and medicinal plants by deliberately applying drought stress during their cultivation. *Jordan J. Biol. Sci.*, **8**(1), 1-10, doi:10.12816/0026941.
- Al-Kodmany, K., 2018: The vertical farm: A review of developments and implications for the vertical city. *Buildings*, **8**(2), 24, doi:10.3390/buildings8020024.
- Alae-Carew, C. et al., 2020: The impact of environmental changes on the yield and nutritional quality of fruits, nuts and seeds: a systematic review. *Environ. Res. Lett.*, **15**(2), 023002, doi:10.1088/1748-9326/ab5cc0.
- Alam, A. and P. Dwivedi, 2019: Modeling site suitability and production potential of carinata-based sustainable jet fuel in the southeastern United States. *J. Clean. Prod.*, **239**, 117817-117817, doi:10.1016/J.JCLEPRO.2019.117817.

8

9

10

11

12

13

14

15

16

17

20

21

22

30

31

32

33

34

41

42

43

54

- Alava, J. J., W. W. L. Cheung, P. S. Ross and U. R. Sumaila, 2017: Climate change-contaminant interactions in marine food webs: toward a conceptual framework. *Glob Chang Biol*, **23**(10), 3984-4001, doi:10.1111/gcb.13667.
- Alba-Sánchez, F., J. A. López-Sáez, D. Nieto-Lugilde and J.-C. Svenning, 2015: Long-term climate forcings to assess vulnerability in North Africa dry argan woodlands. *Applied vegetation science*, **18**(2), 283-296, doi:10.1111/avsc.12133.
 - Albert, C., J. H. Spangenberg and B. Schroter, 2017: Nature-based solutions: criteria. *Nature*, **543**(7645), 315, doi:10.1038/543315b.
 - Albert, M., R. V. Nagel, J. Sutmoller and M. Schmidt, 2018: Quantifying the effect of persistent dryer climates on forest productivity and implications for forest planning: a case study in northern Germany. *For. Ecosyst.*, **5**, 33, doi:10.1186/s40663-018-0152-0.
 - Albizua, A., E. Corbera and U. Pascual, 2019: Farmers' vulnerability to global change in Navarre, Spain: large-scale irrigation as maladaptation. *Reg. Environ. Change*, **19**(4), 1147-1158, doi:10.1007/s10113-019-01462-2.
 - Albon, S. D. et al., 2017: Contrasting effects of summer and winter warming on body mass explain population dynamics in a food-limited Arctic herbivore. *Glob Chang Biol*, **23**(4), 1374-1389, doi:10.1111/gcb.13435.
- Albrich, K., W. Rammer and R. Seidl, 2020: Climate change causes critical transitions and irreversible alterations of mountain forests. *Glob Chang Biol*, **26**(7), 4013-4027, doi:10.1111/gcb.15118.
 - Albrich, K., W. Rammer, D. Thom and R. Seidl, 2018: Trade-offs between temporal stability and level of forest ecosystem services provisioning under climate change. *Ecol. Appl.*, **28**(7), 1884-1896, doi:10.1002/eap.1785.
- Alcon, F. et al., 2020: Valuing diversification benefits through intercropping in Mediterranean agroecosystems: A choice experiment approach. *Ecol. Econ.*, **171**, 106593-106593, doi:10.1016/j.ecolecon.2020.106593.
- Alday, J. G. et al., 2017: Record breaking mushroom yields in Spain. *Fungal Ecology*, **26**, 144-146, doi:10.1016/j.funeco.2017.01.004.
- Alexander, P. et al., 2017: Could consumption of insects, cultured meat or imitation meat reduce global agricultural land use? *Glob. Food Secur.*, **15**, 22-32, doi:10.1016/j.gfs.2017.04.001.
 - Alexander, P. et al., 2015: Drivers for global agricultural land use change: The nexus of diet, population, yield and bioenergy. *Glob. Environ. Change*, **35**, 138-147, doi:10.1016/j.gloenvcha.2015.08.011.
 - Algert, S. J. et al., 2016: Vegetable output, cost savings, and nutritional value of low-income families' home gardens in San Jose, CA. *Journal of Hunger & Environmental Nutrition*, **11**(3), 328-336, doi:10.1080/19320248.2015.1128866.
- Algur, K. D., S. K. Patel and S. Chauhan, 2021: The impact of drought on the health and livelihoods of women and children in India: A systematic review. *Children and Youth Services Review*, **122**(C), S0190740920323318.
- Ali, A. and O. Erenstein, 2017: Assessing farmer use of climate change adaptation practices and impacts on food security and poverty in Pakistan. *Clim. Risk Manag.*, **16**, 183--194, doi:10.1016/j.crm.2016.12.001.
 - Ali, A. and D. B. Rahut, 2018: Farmers willingness to grow GM food and cash crops: empirical evidence from Pakistan. *Gm Crops & Food-Biotechnology in Agriculture and the Food Chain*, **9**(4), 199-210, doi:10.1080/21645698.2018.1544831.
- Alikadic, A. et al., 2019: The impact of climate change on grapevine phenology and the influence of altitude:
 A regional study. *Agric. For. Meteorol*, **271**, 73-82, doi:10.1016/j.agrformet.2019.02.030.
- Allen, M. R., O.P. Dube, W. Solecki, F. Aragón-Durand, W. Cramer, S. Humphreys, M. Kainuma, J. Kala, 46 N. Mahowald, Y. Mulugetta, R. Perez, M. Wairiu, and K. Zickfeld., 2018: Framing and context. In: 47 Global warming of 1.5°C. An IPCC special report on the impacts of global warming of 1.5°C above 48 pre-industrial levels and related global greenhouse gas emission pathways, in the context of 49 strengthening the global response to the threat of climate change, sustainable development, and 50 efforts to eradicate poverty [Masson-Delmotte, V., P. Zhai, H.-O. Pörtner, D. Roberts, J. Skea, P.R. 51 Shukla, A. Pirani, W. Moufouma-Okia, C. Péan, R. Pidcock, S. Connors, J.B.R. Matthews, Y. Chen, 52 X. Zhou, M.I. Gomis, E. Lonnoy, T. Maycock, M. Tignor, and T. Waterfield (ed.)]. 53
 - Alleway, H. K. et al., 2019: The ecosystem services of marine aquaculture: valuing benefits to people and nature. *Bioscience*, **69**(1), 59-68, doi:10.1093/biosci/biy137.
- Allison, E. H. and H. R. Bassett, 2015: Climate change in the oceans: Human impacts and responses. *Science*, **350**(6262), 778-782, doi:10.1126/science.aac8721.

5

8

9

10

11

12

13

14

15

16

17

41

42

- ALRahahleh, L. et al., 2018: Effects of CMIP5 projections on volume growth, carbon stock and timber yield in managed Scots pine, Norway spruce and silver birch stands under southern and northern boreal conditions. *Forests*, **9**(4), 208, doi:10.3390/f9040208.
 - Alshannaq, A. and J. H. Yu, 2017: Occurrence, toxicity, and analysis of major mycotoxins in food. *Int J Environ Res Public Health*, **14**(6), 632, doi:10.3390/ijerph14060632.
- Alston, M. and B. Akhter, 2016: Gender and food security in Bangladesh: the impact of climate change. *Gend. Place Cult.*, **23**(10), 1450-1464, doi:10.1080/0966369x.2016.1204997.
 - Altieri, M. A., C. I. Nicholls, A. Henao and M. A. Lana, 2015: Agroecology and the design of climate change-resilient farming systems. *Agron. Sustain. Dev.*, **35**(3), 869-890, doi:10.1007/s13593-015-0285-2.
 - Altrichter, M., 2006: Wildlife in the life of local people of the semi-arid Argentine Chaco. *Biodivers. Conserv.*, **15**(8), 2719-2736, doi:10.1007/s10531-005-0307-5.
 - Amadou, I., M. Soulé and A. Salé, 2020: An overview on the importance of acacia nilotica (L.) willd. ex del.: A review. *Asian J. Res. in agricultur for.*, 12-18, doi:10.9734/ajraf/2020/v5i330085.
 - Amadu, F. O., D. C. Miller and P. E. McNamara, 2020: Agroforestry as a pathway to agricultural yield impacts in climate-smart agriculture investments: evidence from southern Malawi. *Ecol. Econ.*, **167**, 106443, doi:10.1016/j.ecolecon.2019.106443.
- Amjath-Babu, T. S. et al., 2016: Climate change and indicators of probable shifts in the consumption portfolios of dryland farmers in Sub-Saharan Africa: implications for policy. *Ecol. Indic.*, **67**, 830-838, doi:10.1016/j.ecolind.2016.03.030.
- Amjath-Babu, T. S. et al., 2019: Integrated modelling of the impacts of hydropower projects on the waterfood-energy nexus in a transboundary Himalayan river basin. *Appl. Energy*, **239**, 494-503, doi:10.1016/j.apenergy.2019.01.147.
- Ammer, C., 2019: Diversity and forest productivity in a changing climate. *New Phytol.*, **221**(1), 50-66, doi:10.1111/nph.15263.
- An, R., M. Ji and S. Zhang, 2018: Global warming and obesity: a systematic review. *Obes Rev*, **19**(2), 150-163, doi:10.1111/obr.12624.
- Anders, E. J., L. C. Zulu and E. R. Jambo, 2020: Limits to grain-legume technology integration by smallholder farmers: The case of time-sensitive labor demands and food security primacy in Malawi.

 Agric. Syst., 184, 102879, doi:10.1016/j.agsy.2020.102879.
- Anderson, C. R. et al., 2019a: From Transition to Domains of Transformation: Getting to Sustainable and Just Food Systems through Agroecology. *Sustainability*, **11**(19), 5272-5272, doi:10.3390/su11195272.
- Anderson, D., J. D. Ford and R. G. Way, 2018: The impacts of climate and social changes on cloudberry (bakeapple) picking: a case study from southeastern Labrador. *Hum Ecol Interdiscip J*, **46**(6), 849-863, doi:10.1007/s10745-018-0038-3.
- Anderson, W., C. Johansen and K. H. M. Siddique, 2016: Addressing the yield gap in rainfed crops: a review. *Agron. Sustain. Dev.*, **36**(1), doi:10.1007/s13593-015-0341-y.
- Anderson, W. B. et al., 2019b: Synchronous crop failures and climate-forced production variability. *Sci Adv*, 5(7), eaaw1976, doi:10.1126/sciadv.aaw1976.
 - Andersson Djurfeldt, A., A. Kalindi, K. Lindsjö and M. Wamulume, 2019: Yearning to farm Youth, agricultural intensification and land in Mkushi, Zambia. *J. Rural Stud.*, **71**, 85-93, doi:10.1016/j.jrurstud.2019.08.010.
- Andersson, E., E. C. H. Keskitalo and A. Lawrence, 2017: Adaptation to climate change in forestry: a perspective on forest ownership and adaptation responses. *Forests*, **8**(12), 493, doi:10.3390/f8120493.
- Andreotti, F. et al., 2018: Exploring management strategies to enhance the provision of ecosystem services in complex smallholder agroforestry systems. *Ecol. Indic.*, **94**, 257-265, doi:10.1016/j.ecolind.2018.06.048.
- Angelsen, A. et al., 2014: Environmental income and rural livelihoods: A global-comparative analysis.

 World Dev, 64(Suppl 1), S12-S28, doi:10.1016/j.worlddev.2014.03.006.
- Anisimov, O. et al., 2001: Polar regions (arctic and antarctic). Climate change, 801-841.
- Ankrah, J., 2018: Climate change impacts and coastal livelihoods; an analysis of fishers of coastal Winneba, Ghana. *Ocean Coast. Manage.*, **161**, 141-146, doi:10.1016/j.ocecoaman.2018.04.029.
- Antle, J. M. et al., 2018: Using AgMIP regional integrated assessment methods to evaluate vulnerability, resilience and adaptive capacity for climate smart agricultural systems. In: *Climate Smart*

- Agriculture: Building Resilience to Climate Change [Lipper, L., N. McCarthy, D. Zilberman, S.
 Asfaw and G. Branca (eds.)]. Springer, Cham, Switzerland, pp. 307-333. ISBN 9783319611938.
 - Antle, J. M. et al., 2017: Design and use of representative agricultural pathways for integrated assessment of climate change in US Pacific Northwest cereal-based systems. *Front. Ecol. Evol.*, **5**, 99, doi:10.3389/fevo.2017.00099.
 - Antonelli, C. et al., 2020: Climate impacts on nutrition and labor supply disentangled an analysis for rural areas of Uganda. *Environ. Dev. Econ.*, 1-26, doi:10.1017/s1355770x20000017.
 - Anttila-Hughes, J., A. Jina and G. McCord, 2021: ENSO Impacts Child Undernutrition in the Global Tropics. *Nat. Commun.*, in press.
 - Antwi-Agyei, P., A. J. Dougill, L. C. Stringer and S. N. A. Codjoe, 2018: Adaptation opportunities and maladaptive outcomes in climate vulnerability hotspots of northern Ghana. *Clim. Risk Manag.*, **19**, 83-93, doi:10.1016/j.crm.2017.11.003.
 - Aoki, K. et al., 2019: Exceptional red-tide of fish-killing dinoflagellate Karenia mikimotoi promoted by typhoon-induced upwelling. *Estuar. Coast. Shelf Sci.*, **219**, 14-23, doi:10.1016/j.ecss.2019.01.014.
 - Apablaza, P. et al., 2017: Primary isolation and characterization of Tenacibaculum maritimum from Chilean Atlantic salmon mortalities associated with a Pseudochattonella spp. algal bloom. *J. Aquat. Anim. Health*, **29**(3), 143-149, doi:10.1080/08997659.2017.1339643.
 - Applequist, W. L. et al., 2020: Scientists' warning on climate change and medicinal plants. *Planta Medica*, **86**(1), 10-18, doi:10.1055/a-1041-3406.
 - Apuri, I., K. Peprah and G. T. W. Achana, 2018: Climate change adaptation through agroforestry: the case of Kassena Nankana West District, Ghana. *Environ. Dev.*, **28**, 32-41, doi:10.1016/j.envdev.2018.09.002.
 - Aquilue, N. et al., 2020: Evaluating forest resilience to global threats using functional response traits and network properties. *Ecol. Appl.*, **30**(5), e02095, doi:10.1002/eap.2095.
 - Araújo, S. S. et al., 2015: Abiotic stress responses in legumes: strategies used to cope with environmental challenges. *Crit. Rev. Plant Sci.*, **34**(1-3), 237-280, doi:10.1080/07352689.2014.898450.
 - Araus, J. L. and S. C. Kefauver, 2018: Breeding to adapt agriculture to climate change: affordable phenotyping solutions. *Curr. Opin. Plant Biol.*, **45**(Pt B), 237-247, doi:10.1016/j.pbi.2018.05.003.
 - Ardestani, E. G. and Z. Ghahfarrokhi, Heidari, 2021: Ensembpecies distribution modeling of Salvia hydrangea under future climate change scenarios in Central Zagros Mountains, Iran. *Glob. Ecol. Conserv.*, **26**, e01488, doi:10.1016/j.gecco.2021.e01488.
 - Arenas-Sanchez, A. et al., 2019: Effects of increased temperature, drought, and an insecticide on freshwater zooplankton communities. *Environ. Toxicol. Chem.*, **38**(2), 396-411, doi:10.1002/etc.4304.
 - Arezki, R., K. Deininger and H. Selod, 2015: What drives the global "land rush"? *World Bank Economic Review*, **29**(2), 207-233, doi:10.1093/wber/lht034.
 - Aristizábal Marulanda, V. and C. A. Cardona Alzate, 2019: Methods for designing and assessing biorefineries: Review. *Biofuels, Bioproducts and Biorefining*, **13**(3), 789-808, doi:10.1002/bbb.1961.
 - Ariti, A. T., J. van Vliet and P. H. Verburg, 2018: Farmers' participation in the development of land use policies for the Central Rift Valley of Ethiopia. *Land Use Policy*, **71**, 129-137, doi:10.1016/J.LANDUSEPOL.2017.11.051.
 - Arneth, A. et al., 2019: Framing and context. In: Climate Change and Land: an IPCC special report on climate change, desertification, land degradation, sustainable land management, food security, and greenhouse gas fluxes in terrestrial ecosystems. Intergovernmental Panel on Climate Change (IPCC), pp. 1-98.
 - Arora-Jonsson, S., 2011: Virtue and vulnerability: Discourses on women, gender and climate change. *Glob. Environ. Change*, **21**(2), 744-751, doi:10.1016/j.gloenvcha.2011.01.005.
 - Arslan, A. et al., 2015: Climate smart agriculture? Assessing the adaptation implications in Zambia. *J. Agric. Econ.*, **66**(3), 753-780, doi:10.1111/1477-9552.12107.
 - Artmann, M. and K. Sartison, 2018: The role of urban agriculture as a nature-based solution: a review for developing a systemic assessment framework. *Sustainability*, **10**(6), 1937, doi:10.3390/su10061937.
 - Asase, A. and A. T. Peterson, 2019: Predicted impacts of global climate change on the geographic distribution of an invaluable African medicinal plant resource, Alstonia boonei De Wild. *J. Appl. Res. Med. Aromat. Plants*, **14**, 100206, doi:10.1016/j.jarmap.2019.100206.
 - Asbjornsen, H. et al., 2014: Targeting perennial vegetation in agricultural landscapes for enhancing ecosystem services. *Renew. Agric. Food Syst.*, **29**(2), 101-125, doi:10.1017/S1742170512000385.
- Asche, F. et al., 2015: Fair enough? Food security and the international trade of seafood. *World Dev.*, **67**, 151-160.

9

10

11 12

17

18

19

20

21

22

26

27

28

29

30

31

32

33

34

35

36

3738

39

40

41

42

43

47

- Ashley, L., M. Zhumanova, A. Isaeva and C. Dear, 2016: Examining changes in local adaptive capacity resulting from climate change adaptation programming in rural Kyrgyzstan. *Clim. Dev.*, **8**(3), 281-287, doi:10.1080/17565529.2015.1034230.
- Asiedu, B., F. K. E. Nunoo and S. Iddrisu, 2017: Prospects and sustainability of aquaculture development in Ghana, West Africa. *Cogent Food Agric.*, **3**(1), 1349531, doi:10.1080/23311932.2017.1349531.
- Asiyanbi, A. P., 2016: A political ecology of REDD plus: property rights, militarised protectionism, and carbonised exclusion in Cross River. *Geoforum*, 77, 146-156, doi:10.1016/j.geoforum.2016.10.016.
 - Assan, E., M. Suvedi, L. S. Olabisi and A. Allen, 2018: Coping with and adapting to climate change: a gender perspective from smallholder farming in Ghana. *Environments*, **5**(8), 86, doi:10.3390/environments5080086.
 - Asseng, S. et al., 2015: Rising temperatures reduce global wheat production. *Nat. Clim. Change*, **5**(2), 143-147.
- Asseng, S. et al., 2013: Uncertainty in simulating wheat yields under climate change. *Nat. Clim. Change*, 3(9), 827-832, doi:10.1038/Nclimate1916.
- Asseng, S. et al., 2019: Climate change impact and adaptation for wheat protein. *Glob Chang Biol*, **25**(1), 155-173, doi:10.1111/gcb.14481.
 - Atindana, S. A. et al., 2020: Coping with climate variability and non-climate stressors in the West African Oyster (Crassostrea tulipa) fishery in coastal Ghana. *Marit. Stud.*, **19**(1), 81-92, doi:10.1007/s40152-019-00132-7.
 - Atlin, G. N., J. E. Cairns and B. Das, 2017: Rapid breeding and varietal replacement are critical to adaptation of cropping systems in the developing world to climate change. *Glob Food Sec*, **12**, 31-37, doi:10.1016/j.gfs.2017.01.008.
- Attridge, S. and L. Engen, 2019: *Blended finance in the poorest countries: The need for a better approach.*Overseas Development Institute, London. Available at:
 https://cdn.odi.org/media/documents/12666.pdf.
 - Atukunda, P. et al., 2021: Unlocking the potential for achievement of the UN Sustainable Development Goal 2 'Zero Hunger' in Africa: targets, strategies, synergies and challenges. *Food & Nutrition Research*, **65**, doi:10.29219/fnr.v65.7686.
 - Atuoye, K. N., I. Luginaah, H. Hambati and G. Campbell, 2021: Who are the losers? Gendered-migration, climate change, and the impact of large scale land acquisitions on food security in coastal Tanzania. *Land Use Policy*, **101**(August 2020), 105154-105154, doi:10.1016/j.landusepol.2020.105154.
 - Aubry-Kientz, M. et al., 2019: Temperature rising would slow down tropical forest dynamic in the Guiana Shield. *Sci Rep*, **9**(1), 10235, doi:10.1038/s41598-019-46597-8.
 - Augustine, D. J. et al., 2018: Elevated CO2 induces substantial and persistent declines in forage quality irrespective of warming in mixedgrass prairie. *Ecol. Appl.*, **28**(3), 721-735, doi:10.1002/eap.1680.
 - Avelino, J. et al., 2015: The coffee rust crises in Colombia and Central America (2008-2013): impacts, plausible causes and proposed solutions. *Food Secur.*, 7(2), 303-321, doi:10.1007/s12571-015-0446-
 - Avery, S. V., I. Singleton, N. Magan and G. H. Goldman, 2019: The fungal threat to global food security. *Fungal Biol*, **123**(8), 555-557, doi:10.1016/j.funbio.2019.03.006.
 - Aveytua-Alcazar, L., D. M. Canu, V. F. Camacho-Ibar and C. Solidoro, 2020: Changes in upwelling regimes in a Mediterranean-type lagoon: a model application. *Ecol. Model.*, **418**, 108908, doi:10.1016/j.ecolmodel.2019.108908.
- Avila-Forcada, S., A. L. Martinez-Cruz, R. Rodriguez-Ramirez and E. Sanjurjo-Rivera, 2020: Transitioning to alternative livelihoods: the case of PACE-Vaquita. *Ocean Coast. Manage.*, **183**, 104984, doi:10.1016/j.ocecoaman.2019.104984.
 - Avnery, S., D. L. Mauzerall and A. M. Fiore, 2013: Increasing global agricultural production by reducing ozone damages via methane emission controls and ozone-resistant cultivar selection. *Glob Chang Biol*, **19**(4), 1285-1299, doi:10.1111/gcb.12118.
- Avtar, R., K. Tsusaka and S. Herath, 2019: REDD+ implementation in community-based muyong forest management in Ifugao, Philippines. *Land*, **8**(11), 164, doi:10.3390/land8110164.
- Awazi, N. P., M. N. Tchamba and T. M. Avana, 2019: Climate change resiliency choices of small-scale farmers in Cameroon: determinants and policy implications. *J Environ Manage*, **250**, 109560, doi:10.1016/j.jenvman.2019.109560.
- Awoye, O. H. R., F. Pollinger, E. K. Agbossou and H. Paeth, 2017: Dynamical-statistical projections of the climate change impact on agricultural production in Benin by means of a cross-validated linear

6

7

8

9

10

11

12

15

16

17

18

19

20

21

22

23

24

25

29

30

31

32

33

36

37

38

39

40

41

42

- model combined with Bayesian statistics. *Agric. For. Meteorol*, **234**, 80-94, doi:10.1016/j.agrformet.2016.12.010.
- Ayala, L. M. et al., 2016: Impact of agricultural expansion on water footprint in the Amazon under climate change scenarios. *Sci. Total Environ.*, **569**, 1159-1173, doi:10.1016/j.scitotenv.2016.06.191.
 - Ayers, A. L., J. N. Kittinger and M. B. Vaughan, 2018: Whose right to manage? Distribution of property rights affects equity and power dynamics in comanagement. *Ecol. Soc.*, **23**(2), 37, doi:10.5751/es-10124-230237.
 - Azadi, H., F. Taube and F. Taheri, 2018: Co-existence of GM, conventional and organic crops in developing countries: main debates and concerns. *Crit Rev Food Sci Nutr*, **58**(16), 2677-2688, doi:10.1080/10408398.2017.1322553.
 - Büntgen, U. et al., 2012: Drought-induced decline in Mediterranean truffle harvest. *Nat. Clim. Change*, **2**(12), 827-829, doi:10.1038/nclimate1733.
- Büntgen, U. et al., 2019: Black truffle winter production depends on Mediterranean summer precipitation. *Environ. Res. Lett.*, **14**(7), 074004, doi:10.1088/1748-9326/ab1880.
 - Baarsch, F. et al., 2015: Impacts of Low Aggregate INDCs Ambition: Research commissioned by Oxfam. Climate Analytics.
 - Baca, M. et al., 2014: An integrated framework for assessing vulnerability to climate change and developing adaptation strategies for coffee growing families in Mesoamerica. *PLoS One*, **9**(2), e88463, doi:10.1371/journal.pone.0088463.
 - Bacon, C. M. et al., 2014: Explaining the 'hungry farmer paradox': Smallholders and fair trade cooperatives navigate seasonality and change in Nicaragua's corn and coffee markets. *Glob. Environ. Change*, **25**, 133-149, doi:10.1016/j.gloenvcha.2014.02.005.
 - Bacon, C. M., W. A. Sundstrom, I. T. Stewart and D. Beezer, 2017: Vulnerability to cumulative hazards: coping with the coffee leaf rust outbreak, drought, and food insecurity in Nicaragua. *World Dev.*, **93**, 136-152, doi:10.1016/j.worlddev.2016.12.025.
- Bacon, C. M. et al., 2021: Towards smallholder food and water security: Climate variability in the context of multiple livelihood hazards in Nicaragua. *World Dev.*, **143**, 105468-105468, doi:10.1016/j.worlddev.2021.105468.
 - Bacon, L. and D. Krpan, 2018: (Not) eating for the environment: the impact of restaurant menu design on vegetarian food choice. *Appetite*, **125**, 190-200, doi:10.1016/j.appet.2018.02.006.
 - Badami, M. G. and N. Ramankutty, 2015: Urban agriculture and food security: a critique based on an assessment of urban land constraints. *Global Food Security-Agriculture Policy Economics and Environment*, **4**, 8-15, doi:10.1016/j.gfs.2014.10.003.
- Bahadur, A. et al., 2015: *The 3As: tracking resilience across BRACED*. London, UK, 57-57 pp. Available at: https://cdn.odi.org/media/documents/9812.pdf.
 - Bahta, Y. T., A. Jordaan and F. Muyambo, 2016: Communal farmers' perception of drought in South Africa: policy implication for drought risk reduction. *Int. J. Disaster Risk Reduct.*, **20**, 39-50, doi:10.1016/j.ijdrr.2016.10.007.
 - Bai, Y. et al., 2019: Does climate adaptation of vulnerable households to extreme events benefit livestock production? *J. Clean. Prod.*, **210**, 358-365, doi:10.1016/j.jclepro.2018.10.250.
 - Baines, J., 2017: Accumulating through food crisis? Farmers, commodity traders and the distributional politics of financialization. *Rev. Int. Political Econ.*, **24**(3), 497-537, doi:10.1080/09692290.2017.1304434.
- Baker-Austin, C., J. Trinanes, N. Gonzalez-Escalona and J. Martinez-Urtaza, 2017: Non-cholera vibrios: the microbial barometer of climate change. *Trends Microbiol.*, **25**(1), 76-84, doi:10.1016/j.tim.2016.09.008.
- Baker, R. E. and J. Anttila-Hughes, 2020: Characterizing the contribution of high temperatures to child undernourishment in Sub-Saharan Africa. *Sci. Rep.*, **10**(1), 18796-18796, doi:10.1038/s41598-020-74942-9.
- Baldos, U. L. C. and T. W. Hertel, 2015: The role of international trade in managing food security risks from climate change. *Food Secur.*, 7(2), 275-290, doi:10.1007/s12571-015-0435-z.
- Balehegn, M., 2015: Unintended Consequences: The Ecological Repercussions of Land Grabbing in Sub-Saharan Africa. *Environment: Science and Policy for Sustainable Development*, **57**(2), 4-21, doi:10.1080/00139157.2015.1001687.
- Balehegn, M., S. Balehey, C. Fu and W. Liang, 2019: Indigenous weather and climate forecasting knowledge among Afar pastoralists of north eastern Ethiopia: role in adaptation to weather and climate variability. *Pastoralism*, **9**, 8, doi:10.1186/s13570-019-0143-y.

8

11

12

13

14

15

16

17

18

19

20

23

24

25

26

27

28

29

30

31

32

33

34

35

36

37

38

39

40

41

42

43

44

45

46

47

48 49

50

- Balehey, S., G. Tesfay and M. Balehegn, 2018: Traditional gender inequalities limit pastoral women's opportunities for adaptation to climate change: evidence from the Afar pastoralists of Ethiopia.

 **Pastoralism*, 8, 23, doi:10.1186/s13570-018-0129-1.
- Ballew, C., A. R. Tzilkowski, K. Hamrick and E. D. Nobmann, 2006: The contribution of subsistence foods to the total diet of Alaska natives in 13 rural communities. *Ecol. Food Nutr.*, **45**(1), 1-26, doi:10.1080/03670240500408302.
 - Balmford, A. et al., 2018: The environmental costs and benefits of high-yield farming. *Nat Sustain*, **1**(9), 477-485, doi:10.1038/s41893-018-0138-5.
- Bandin, I. and S. Souto, 2020: Betanodavirus and VER disease: a 30-year research review. *Pathogens*, **9**(2), doi:10.3390/pathogens9020106.
 - Bandyopadhyay, R. et al., 2016: Biological control of aflatoxins in Africa: current status and potential challenges in the face of climate change. *World Mycotoxin J.*, **9**(5), 771-789, doi:10.3920/wmi2016.2130.
 - Banerjee, S. et al., 2019: Agricultural intensification reduces microbial network complexity and the abundance of keystone taxa in roots. *ISME J*, **13**(7), 1722-1736, doi:10.1038/s41396-019-0383-2.
 - Bannister, W. et al., 2019: Potential anthropogenic regime shifts in three freshwater lakes in Tropical East Asia. *Freshw. Biol.*, **64**(4), 708-722, doi:10.1111/fwb.13256.
 - Baptiste, A. K. and H. Devonish, 2019: The Manifestation of Climate Injustices: The Post-Hurricane Irma Conflicts Surrounding Barbuda's Communal Land Tenure. *J. Extreme Events*, **06**(01), 1940002, doi:10.1142/S2345737619400025.
- Barange, M., 2019: Avoiding misinterpretation of climate change projections of fish catches. *ICES J. Mar. Sci.*, **76**(6), 1390-1392, doi:10.1093/icesjms/fsz061.
 - Barange, M. and K. Cochrane, 2018: Impacts of climate change on fisheries and aquaculture: conclusions. In: *Impacts of Climate Change on Fisheries and Aquaculture: Synthesis of Current Knowledge, Adaptation and Mitigation Options* [Barange, M., T. Bahri, M. C. M. Beveridge, K. L. Cochrane, S. Funge-Smith and F. Poulain (eds.)]. Food and Agriculture Organization of the United Nations,, Rome, Italy, pp. 611-628. ISBN 9789251306079.
 - Barange, M. et al., 2014: Impacts of climate change on marine ecosystem production in societies dependent on fisheries. *Nat. Clim. Change*, **4**(3), 211-216, doi:10.1038/Nclimate2119.
 - Barbarossa, V. et al., 2021: Threats of global warming to the world's freshwater fishes. *Nat. Commun.*, **12**(1), 1-10.
 - Barbato, M. et al., 2020: Adaptive introgression from indicine cattle into white cattle breeds from Central Italy. *Sci. Rep.*, **10**(1), 1-11, doi:10.1038/s41598-020-57880-4.
 - Barber, I., B. W. Berkhout and Z. Ismail, 2016: Thermal change and the dynamics of multi-host parasite life cycles in aquatic ecosystems. *Integr. Comp. Biol.*, **56**(4), 561-572, doi:10.1093/icb/icw025.
 - Barber, Q. E. et al., 2018: Potential impacts of climate change on the habitat of boreal woodland caribou. *Ecosphere*, 9(10), e02472, doi:10.1002/ecs2.2472.
 - Barbier, B. et al., 2009: Human vulnerability to climate variability in the Sahel: farmers' adaptation strategies in northern Burkina Faso. *Environ Manage*, **43**(5), 790-803, doi:10.1007/s00267-008-9237-9.
 - Barbieri, P., S. Pellerin, V. Seufert and T. Nesme, 2019: Changes in crop rotations would impact food production in an organically farmed world. *Nat. Sustain.*, **2**(5), 378-385, doi:10.1038/s41893-019-0259-5.
 - Barbosa, V. et al., 2019: Paralytic shellfish toxins and ocean warming: bioaccumulation and ecotoxicological responses in juvenile gilthead seabream (Sparus aurata). *Toxins*, **11**(7), 408, doi:10.3390/toxins11070408.
 - Barik, B. et al., 2016: Water-food-energy nexus: changing scenarios in India during recent decades. *Hydrology and Earth System Sciences Discussions*, **21**, 3041-3060, doi:10.5194/hess-2016-647.
 - Barlow, K. et al., 2015: Simulating the impact of extreme heat and frost events on wheat crop production: A review. *Field Crops Res.*, **171**, 109-119.
 - Barnuud, N. N., A. Zerihun, M. Gibberd and B. Bates, 2014: Berry composition and climate: responses and empirical models. *Int J Biometeorol*, **58**(6), 1207-1223, doi:10.1007/s00484-013-0715-2.
- Barral, M. P., J. M. Rey Benayas, P. Meli and N. O. Maceira, 2015: Quantifying the impacts of ecological restoration on biodiversity and ecosystem services in agroecosystems: a global meta-analysis. *Agriculture, Ecosystems & Environment*, **202**, 223-231, doi:10.1016/j.agee.2015.01.009.
- Barrios, E. et al., 2020: The 10 Elements of Agroecology: enabling transitions towards sustainable agriculture and food systems through visual narratives. *Ecosystems and People*, **16**(1), 230-247, doi:10.1080/26395916.2020.1808705.

- Bartomeus, I. et al., 2011: Climate-associated phenological advances in bee pollinators and bee-pollinated plants. *Proc Natl Acad Sci U S A*, **108**(51), 20645-20649, doi:10.1073/pnas.1115559108.
- Barton, A. et al., 2015: Impacts of coastal acidification on the Pacific Northwest shellfish industry and adaptation strategies implemented in response. *Oceanography*, **28**(2), 146-159, doi:10.5670/oceanog.2015.38.
 - Basche, A. D. and M. S. DeLonge, 2019: Comparing infiltration rates in soils managed with conventional and alternative farming methods: a meta-analysis. *PLoS One*, **14**(9), e0215702-e0215702, doi:10.1371/journal.pone.0215702.
 - Bassett, T. J. and M. Koné, 2017: Peanuts for cashews? Agricultural diversification and the limits of adaptability in Côte d'Ivoire. In: *Other Geographies:The Influences of Michael Watts* [Chari, S., S. Friedberg, V. Gidwani, J. Ribot and W. Wolford (eds.)]. Wiley Blackwell, Hoboken, NJ, USA and Chichester, United Kingdom, pp. 79-96. ISBN 9781119184775.
 - Basso, B. et al., 2018: Soil organic carbon and nitrogen feedbacks on crop yields under climate change. *Agric. Environ. Lett.*, **3**(1), 180026, doi:10.2134/ael2018.05.0026.
 - Battilani, P., 2016: Recent advances in modeling the risk of mycotoxin contamination in crops. *Curr. Opin. Food Sci.*, **11**, 10-15, doi:10.1016/j.cofs.2016.08.009.
 - Battilani, P. and P. a. Toscano, 2016: Aflatoxin B1 contamination in maize in Europe increases due to climate change. *Sci. Rep.*, **6**(1), 24328, doi:10.1038/srep24328.
 - Baudron, A. R. et al., 2020: Changing fish distributions challenge the effective management of European fisheries. *Ecography*, **43**(4), 494-505.
 - Bava, L. et al., 2019: Rearing of Hermetia illucens on different organic by-products: influence on growth, waste reduction, and environmental impact. *Animals*, **9**(6), 289, doi:10.3390/ani9060289.
 - Bayrak, M. M. and L. M. Marafa, 2016: Ten years of REDD plus: a critical review of the impact of REDD plus on forest-dependent communities. *Sustainability*, **8**(7), 620, doi:10.3390/su8070620.
 - Beach, R. H. et al., 2015: Climate change impacts on US agriculture and forestry: benefits of global climate stabilization. *Environ. Res. Lett.*, **10**(9), 095004, doi:10.1088/1748-9326/10/9/095004.
 - Beach, R. H. et al., 2019: Combining the effects of increased atmospheric carbon dioxide on protein, iron, and zinc availability and projected climate change on global diets: a modelling study. *The Lancet Planetary Health*, **3**(7), e307--e317, doi:10.1016/s2542-5196(19)30094-4.
 - Beal, T. et al., 2017: Global trends in dietary micronutrient supplies and estimated prevalence of inadequate intakes. *PLoS One*, **12**(4), e0175554, doi:10.1371/journal.pone.0175554.
 - Beaumier, M. C. and J. D. Ford, 2010: Food insecurity among Inuit women exacerbated by socio-economic stresses and climate change. *Can. J. Public Health*, **101**(3), 196-201, doi:10.1007/Bf03404373.
 - Bebber, D. P., 2015: Range-expanding pests and pathogens in a warming world. *Annu. Rev. Phytopathol.*, **53**(1), 335-356, doi:10.1146/annurev-phyto-080614-120207.
 - Bebber, D. P., A. D. Castillo and S. J. Gurr, 2016: Modelling coffee leaf rust risk in Colombia with climate reanalysis data. *Philos Trans R Soc Lond B Biol Sci*, **371**(1709), 20150458, doi:10.1098/rstb.2015.0458.
 - Bebber, D. P., M. A. T. Ramotowski and S. J. Gurr, 2013: Crop pests and pathogens move polewards in a warming world. *Nat. Clim. Change*, **3**(11), 985-988, doi:10.1038/Nclimate1990.
 - Beckford, C. L. and K. Rhiney, 2016: Future of food and agriculture in the Caribbean in the context of climate change and globalization: where do we go from here? In: *Globalization, Agriculture and Food in the Caribbean: Climate Change, Gender, and Geography* [Beckford, C. L. a. R., K (ed.)]. Palgrave Macmillian, London, United Kingdom, pp. 267-295. ISBN 9781137538376.
 - Beckmann, M. et al., 2019: Conventional land-use intensification reduces species richness and increases production: A global meta-analysis. *Glob Chang Biol*, **25**(6), 1941-1956, doi:10.1111/gcb.14606.
 - Behringer, D. C., C. L. Wood, M. Krkosek and D. Bushek, 2020: Disease in fisheries and aquaculture. *Mar. Dis. Ecol.*, 183-209, doi:10.1093/oso/9780198821632.003.0010.
 - Beillouin, D., T. Ben-Ari and D. Makowski, 2019a: A dataset of meta-analyses on crop diversification at the global scale. *Data Br.*, **24**, 103898, doi:10.1016/j.dib.2019.103898.
 - Beillouin, D., T. Ben-Ari and D. Makowski, 2019b: Evidence map of crop diversification strategies at the global scale. *Environ. Res. Lett.*, **14**(12), 123001-123001, doi:10.1088/1748-9326/ab4449.
 - Bélanger, J. and D. Pilling (eds.), 2019: *The State of the World's Biodiversity for Food and Agriculture*, FAO Commission on Genetic Resources for Food and Agriculture Assessments, Rome.
- Belay, A., J. W. Recha, T. Woldeamanuel and J. F. Morton, 2017: Smallholder farmers' adaptation to climate change and determinants of their adaptation decisions in the Central Rift Valley of Ethiopia.

 Agric. Food Secur., 6(1), doi:10.1186/s40066-017-0100-1.

5

6

7

8

11

12

13

16

17

18

19

20

21

22

23

24

25

26

27

28

29

30

31

32

33

34

35

36

37

38

43

44

45

46

50

51

- Belesova, K. et al., 2019: Drought exposure as a risk factor for child undernutrition in low- and middleincome countries: A systematic review and assessment of empirical evidence. *Environ. Int.*, **131**, 104973-104973, doi:10.1016/j.envint.2019.104973.
 - Belhabib, D. et al., 2020: Catching industrial fishing incursions into inshore waters of Africa from space. *Fish Fish.*, **21**(2), 379-392, doi:10.1111/faf.12436.
 - Belhabib, D., V. W. Y. Lam and W. W. L. Cheung, 2016: Overview of West African fisheries under climate change: impacts, vulnerabilities and adaptive responses of the artisanal and industrial sectors. *Mar. Policy*, **71**, 15-28, doi:10.1016/j.marpol.2016.05.009.
- Belhabib, D., U. R. Sumaila and P. Le Billon, 2019: The fisheries of Africa: exploitation, policy, and maritime security trends. *Mar. Policy*, **101**, 80-92, doi:10.1016/j.marpol.2018.12.021.
 - Belhabib, D., U. R. Sumaila and D. Pauly, 2015: Feeding the poor: contribution of West African fisheries to employment and food security. *Ocean Coast. Manage.*, **111**, 72-81, doi:10.1016/j.ocecoaman.2015.04.010.
- Bell, D., L. Molloy, J. Prpic and M. Tomko, 2019: A new World Heritage site for Aboriginal engineering.

 Nature, 572, 32, doi:10.1038/d41586-019-02315-y.
 - Bell, J. D. et al., 2018a: Climate change impacts, vulnerabilities and adaptations: Western and Central Pacific Ocean marine fisheries. In: *Impacts of Climate Change on Fisheries and Aquaculture: Synthesis of Current Knowledge, Adaptation and Mitigation Options* [Barange, M., T. Bahri, M. C. M. Beveridge, K. L. Cochrane, S. Funge-Smith and F. Poulain (eds.)]. Food and Agriculture Organization of the United Nations,, Rome, Italy, pp. 305-324. ISBN 9789251306079.
 - Bell, L. W., A. D. Moore and J. A. Kirkegaard, 2014: Evolution in crop-livestock integration systems that improve farm productivity and environmental performance in Australia. *Eur J Agron*, **57**, 10-20, doi:10.1016/j.eja.2013.04.007.
 - Bell, P. et al., 2018b: A Practical Guide to Climate-Smart Agriculture Technologies in Africa, Wageningen.
 - Bell, R. J., J. Odell, G. Kirchner and S. Lomonico, 2020: Actions to promote and achieve climate-ready fisheries: summary of current practice. *Mar. Coast. Fish.*, **12**(3), 166-190, doi:10.1002/mcf2.10112.
 - Bellon, M. R., G. D. Ntandou-Bouzitou and F. Caracciolo, 2016: On-farm diversity and market participation are positively associated with dietary diversity of rural mothers in Southern Benin, West Africa. *PLoS One*, 11(9), e0162535, doi:10.1371/journal.pone.0162535.
 - Bellon, S. and G. Ollivier, 2018: Institutionalizing agroecology in France: social circulation changes the meaning of an idea. *Sustainability*, **10**(5), 1380, doi:10.3390/su10051380.
 - Belote, R. T., J. F. Weltzin and R. J. Norby, 2004: Response of an understory plant community to elevated [CO2] depends on differential responses of dominant invasive species and is mediated by soil water availability. *New Phytol.*, **161**(3), 827-835, doi:10.1111/j.1469-8137.2004.00977.x.
 - Belton, B. et al., 2020: Farming fish in the sea will not nourish the world. *Nat. Commun.*, **11**(1), 5804, doi:10.1038/s41467-020-19679-9.
 - Béné, C. et al., 2016: Contribution of fisheries and aquaculture to food security and poverty reduction: assessing the current evidence. *World Dev.*, **79**, 177-196, doi:10.1016/j.worlddev.2015.11.007.
- Bene, C. et al., 2015: Feeding 9 billion by 2050 putting fish back on the menu. *Food Secur.*, 7(2), 261-274, doi:10.1007/s12571-015-0427-z.
- Bene, C. et al., 2019: Global map and indicators of food system sustainability. *Sci Data*, **6**(1), 279, doi:10.1038/s41597-019-0301-5.
 - Bengtsson, J. et al., 2019: Grasslands-more important for ecosystem services than you might think. *Ecosphere*, **10**(2), e02582-e02582, doi:10.1002/ecs2.2582.
 - Benito-Garzón, M. and J. F. Fernández-Manjarrés, 2015: Testing scenarios for assisted migration of forest trees in Europe. *New Forests*, **46**(5-6), 979-994, doi:10.1007/s11056-015-9481-9.
- Benjamin, E. O., O. Ola and G. Buchenrieder, 2018: Does an agroforestry scheme with payment for ecosystem services (PES) economically empower women in sub-Saharan Africa? *Ecosyst. Serv.*, **31**, 1-11, doi:10.1016/j.ecoser.2018.03.004.
 - Bennett, E. L. et al., 2007: Hunting for consensus: reconciling bushmeat harvest, conservation, and development policy in West and Central Africa. *Conserv. Biol.*, **21**(3), 884-887, doi:10.1111/j.1523-1739.2006.00595.x.
- Bennett, N. J., P. Dearden, G. Murray and A. Kadfak, 2014: The capacity to adapt?: communities in a changing climate, environment, and economy on the northern Andaman coast of Thailand. *Ecol. Soc.*, **19**(2), 5, doi:10.5751/es-06315-190205.

- Bennett, N. J., A. Kadfak and P. Dearden, 2016: Community-based scenario planning: a process for vulnerability analysis and adaptation planning to social-ecological change in coastal communities.

 Environment Development and Sustainability, 18(6), 1771-1799, doi:10.1007/s10668-015-9707-1.
 - Benton, T. G. et al., 2018: Designing sustainable landuse in a 1.5 degrees C world: the complexities of projecting multiple ecosystem services from land. *Curr. Opin. Environ. Sustain.*, **31**, 88-95, doi:10.1016/j.cosust.2018.01.011.
 - Berhe, M. et al., 2017: The effects of adaptation to climate change on income of households in rural Ethiopia. *Pastoralism*, 7(1), doi:10.1186/s13570-017-0084-2.
- Berkes, F., J. Colding and C. Folke (eds.), 2003: Navigating Social-Ecological Systems: Building Resilience
 for Complexity and Change, Cambridge University Press, Cambridge, United Kingdom. ISBN
 9780521815924.
 - Berner, J. et al., 2016: Adaptation in Arctic circumpolar communities: food and water security in a changing climate. *Int J Circumpolar Health*, **75**(1), 33820, doi:10.3402/ijch.v75.33820.
 - Berner, S. et al., 2019: Roadmapping to enhance local food supply: case study of a city-region in Austria. *Sustainability*, **11**(14), 3876, doi:10.3390/su11143876.
 - Berners-Lee, M., C. Kennelly, R. Watson and C. N. Hewitt, 2018: Current global food production is sufficient to meet human nutritional needs in 2050 provided there is radical societal adaptation. *Elementa: Sci. Anthropocene*, **6**(1), 52, doi:10.1525/elementa.310.
 - Bernues, A., T. Rodriguez-Ortega, R. Ripoll-Bosch and F. Alfnes, 2014: Socio-cultural and economic valuation of ecosystem services provided by Mediterranean mountain agroecosystems. *PLoS One*, **9**(7), e102479, doi:10.1371/journal.pone.0102479.
 - Berrang-Ford, L. et al., 2021a: The Global Adaptation Mapping Initiative (GAMI): Part 1 Introduction and overview of methods. *protocolexchange*, doi:10.21203/rs.3.pex-1240/v1.
 - Berrang-Ford, L. et al., 2021b: A systematic global stocktake of evidence on human adaptation to climate change. *Nat. Clim. Change*,(in press).
 - Bett, B. et al., 2017: Effects of climate change on the occurrence and distribution of livestock diseases. *Prev Vet Med*, **137**(Pt B), 119-129, doi:10.1016/j.prevetmed.2016.11.019.
 - Bettini, G., S. L. Nash and G. Gioli, 2017: One step forward, two steps back? The fading contours of (in)justice in competing discourses on climate migration. *Geogr. J.*, **183**(4), 348-358, doi:10.1111/geoj.12192.
 - Beveridge, L., S. Whitfield and A. Challinor, 2018a: Crop modelling: towards locally relevant and climate-informed adaptation. *Clim. Change*, **147**(3-4), 475-489, doi:10.1007/s10584-018-2160-z.
 - Beveridge, M. C. M. et al., 2018b: Climate change and aquaculture: interactions with fisheries and agriculture. In: *Impacts of Climate Change on Fisheries and Aquaculture: Synthesis of Current Knowledge, Adaptation and Mitigation Options*. [Barange, M., T. Bahri, M. C. M. Beveridge, K. L. Cochrane, S. Funge-Smith and F. Poulain (eds.)]. Food and Agriculture Organization of the United Nations,, Rome, Italy, pp. 491-516. ISBN 9789251306079.
 - Beyene, T., D. Endalamaw, Y. Tolossa and A. Feyisa, 2015: Evaluation of rational use of veterinary drugs especially antimicrobials and anthelmintics in Bishoftu, Central Ethiopia. *BMC Research Notes*, **8**, 482, doi:10.1186/s13104-015-1466-4.
 - Bezner Kerr, R., 2014: Lost and Found Crops: Agrobiodiversity, Indigenous Knowledge, and a Feminist Political Ecology of Sorghum and Finger Millet in Northern Malawi. *Annals of the Association of American Geographers*, **104**(3), 577-593.
 - Bezner Kerr, R. et al., 2019: Participatory agroecological research on climate change adaptation improves smallholder farmer household food security and dietary diversity in Malawi. *Agriculture, Ecosystems & Environment*, **279**, 109-121, doi:10.1016/j.agee.2019.04.004.
 - Bezner Kerr, R. et al., 2021: Can agroecology improve food security and nutrition? A review. *Glob. Food Secur.*, **29**, 100540-100540, doi:10.1016/j.gfs.2021.100540.
- Bharucha, Z. and J. Pretty, 2010: The roles and values of wild foods in agricultural systems. *Philosophical Transactions of the Royal Society B: Biological Sciences*, **365**(1554), 2913-2926.
- Bharucha, Z. P., S. B. Mitjans and J. Pretty, 2020: Towards redesign at scale through zero budget natural farming in Andhra Pradesh, India*. *Int. J. Agric. Sustain.*, **18**(1), 1-20, doi:10.1080/14735903.2019.1694465.
- Bhatt, I. D., S. Rawat, A. Badhani and R. S. Rawal, 2017: Nutraceutical potential of selected wild edible fruits of the Indian Himalayan region. *Food Chem.*, **215**, 84-91, doi:10.1016/j.foodchem.2016.07.143.

- Bianchi, F. et al., 2018: Restructuring physical micro-environments to reduce the demand for meat: a systematic review and qualitative comparative analysis. *Lancet Planet Health*, **2**(9), e384-e397, doi:10.1016/S2542-5196(18)30188-8.
 - Biasi, R., E. Brunori, C. Ferrara and L. Salvati, 2019: Assessing impacts of climate change on phenology and quality traits of Vitis vinifera L.: the contribution of local knowledge. *Plants*, **8**(5), 121, doi:10.3390/plants8050121.
 - Biasutti, M., 2019: Rainfall trends in the African Sahel: Characteristics, processes, and causes. *Wiley Interdiscip Rev Clim Change*, **10**(4), e591, doi:10.1002/wcc.591.
 - Bichet, A. and A. Diedhiou, 2018: West African Sahel has become wetter during the last 30 years, but dry spells are shorter and more frequent. *Clim. Res.*, **75**(2), 155-162, doi:10.3354/cr01515.
 - Biewener, C., 2016: Paid work, unpaid work, and economic viability in alternative food initiatives: reflections from three Boston urban agriculture endeavors. *J. Agric. Food Syst. Community Dev.*, 1-19, doi:10.5304/jafscd.2016.062.019.
 - Bigler, C., M. Amacker, C. Ingabire and E. Birachi, 2017: Rwanda's gendered agricultural transformation: A mixed-method study on the rural labour market, wage gap and care penalty. *Womens Stud. Int. Forum*, **64**, 17-27, doi:10.1016/j.wsif.2017.08.004.
 - Bindoff, N. L. et al., 2019: Changing Ocean, Marine Ecosystems, and Dependent Communities. In: *IPCC Special Report on the Ocean and Crysosphere in a Changing Climate* [Pörtner, H.-O., D. C. Roberts, V. VMasson-Delmotte, P. Zhai, M. Tignor, E. Poloczanska, K. Mintenbeck, A. Alegría, M. Nicolai, A. Okem, J. Petzold, B. Rama and N. M. Weyer (eds.)], pp. 447-587.
 - Birthal, P. S. and J. Hazrana, 2019: Crop diversification and resilience of agriculture to climatic shocks: evidence from India. *Agric. Syst.*, **173**, 345-354, doi:10.1016/j.agsy.2019.03.005.
 - Bisaga, I., P. Parikh and C. Loggia, 2019: Challenges and opportunities for sustainable urban farming in South African low-income settlements: a case study in Durban. *Sustainability*, **11**(20), 5660, doi:10.3390/su11205660.
 - Bisbis, M. B., N. Gruda and M. Blanke, 2018: Potential impacts of climate change on vegetable production and product quality A review. *J. Clean. Prod.*, **170**, 1602-1620, doi:10.1016/j.jclepro.2017.09.224.
 - Bishop, K. A., A. D. B. Leakey and E. A. Ainsworth, 2014: How seasonal temperature or water inputs affect the relative response of C-3 crops to elevated [CO2]: a global analysis of open top chamber and free air CO2 enrichment studies. *Food Energy Secur.*, **3**(1), 33-45, doi:10.1002/fes3.44.
 - Bisht, I. S. et al., 2018: Farmers' rights, local food systems, and sustainable household dietary diversification: A case of Uttarakhand Himalaya in north-western India. *Agroecol. Sustain. Food Syst.*, **42**(1), 77-113, doi:10.1080/21683565.2017.1363118.
 - Bitter, M. C., L. Kapsenberg, J. P. Gattuso and C. A. Pfister, 2019: Standing genetic variation fuels rapid adaptation to ocean acidification. *Nat Commun*, **10**(1), 5821, doi:10.1038/s41467-019-13767-1.
 - Blanchard, J. L. et al., 2017: Linked sustainability challenges and trade-offs among fisheries, aquaculture and agriculture. *Nat Ecol Evol*, **1**(9), 1240-1249, doi:10.1038/s41559-017-0258-8.
 - Blanco, J. and S. M. Carriere, 2016: Sharing local ecological knowledge as a human adaptation strategy to arid environments: Evidence from an ethnobotany survey in Morocco. *J. Arid Environ.*, **127**, 30-43, doi:10.1016/j.jaridenv.2015.10.021.
 - Blaser, W. J. et al., 2018: Climate-smart sustainable agriculture in low-to-intermediate shade agroforests. *Nat. Sustain.*, **1**(5), 234-239, doi:10.1038/s41893-018-0062-8.
 - Blasiak, R. et al., 2017: Climate change and marine fisheries: Least developed countries top global index of vulnerability. *PLoS One*, **12**(6), e0179632, doi:10.1371/journal.pone.0179632.
 - Blay-Palmer, A., R. Carey, E. Valette and M. R. Sanderson, 2020: Post COVID 19 and food pathways to sustainable transformation. *Agric Human Values*, **37**(3), 1-3, doi:10.1007/s10460-020-10051-7.
 - Blay-Palmer, A. et al., 2018: Validating the city region food system approach: enacting inclusive, transformational city region food systems. *Sustainability*, **10**(5), 1680, doi:10.3390/su10051680.
 - Bleischwitz, R. et al., 2018: Resource nexus perspectives towards the United Nations Sustainable Development Goals. *Nat. Sustain.*, **1**(12), 737-743, doi:10.1038/s41893-018-0173-2.
 - Blesh, J. et al., 2019: Development pathways toward "zero hunger". *World Dev.*, **118**, 1-14, doi:10.1016/j.worlddev.2019.02.004.
- Bloemen, P. et al., 2018: Lessons learned from applying adaptation pathways in flood risk management and challenges for the further development of this approach. *Mitig. Adapt. Strateg. Glob. Change*, **23**(7), 1083-1108, doi:10.1007/s11027-017-9773-9.
 - Blumenthal, D. M. et al., 2016: Cheatgrass is favored by warming but not CO2 enrichment in a semi-arid grassland. *Global Change Biol.*, **22**(9), 3026-3038, doi:10.1111/gcb.13278.

- Blumenthal, D. M. et al., 2013: Invasive forb benefits from water savings by native plants and carbon fertilization under elevated CO2 and warming. *New Phytol.*, **200**(4), 1156-1165, doi:10.1111/nph.12459.
 - Blundell, R. et al., 2020: Organic management promotes natural pest control through altered plant resistance to insects. *Nat. Plants*, **6**(5), 483-491, doi:10.1038/s41477-020-0656-9.
 - Boafo, Y. A. et al., 2016: Provisioning ecosystem services-sharing as a coping and adaptation strategy among rural communities in Ghana's semi-arid ecosystem. *Ecosyst. Serv.*, **19**, 92-102, doi:10.1016/j.ecoser.2016.05.002.
 - Boddicker, R. L. et al., 2014: Gestational Heat Stress Alters Postnatal Offspring Body Composition Indices and Metabolic Parameters in Pigs. *PLoS One*, **9**(11), e110859-e110859, doi:10.1371/journal.pone.0110859.
 - Bodin, P., S. Olin, T. A. M. Pugh and A. Arneth, 2016: Accounting for interannual variability in agricultural intensification: The potential of crop selection in Sub-Saharan Africa. *Agric. Syst.*, **148**, 159-168, doi:10.1016/j.agsy.2016.07.012.
 - Bodmer, R. et al., 2018: Major shifts in Amazon wildlife populations from recent intensification of floods and drought. *Conserv. Biol.*, **32**(2), 333-344, doi:10.1111/cobi.12993.
 - Boedecker, J. et al., 2019: Participatory farm diversification and nutrition education increase dietary diversity in Western Kenya. *Matern Child Nutr*, **15**(3), e12803, doi:10.1111/men.12803.
 - Boedecker, J. et al., 2014: Dietary contribution of wild edible plants to women's diets in the buffer zone around the Lama forest, Benin an underutilized potential. *Food Secur.*, **6**(6), 833-849, doi:10.1007/s12571-014-0396-7.
 - Bogdanova, E. et al., 2021: The Impact of Climate Change on the Food (In)security of the Siberian Indigenous Peoples in the Arctic: Environmental and Health Risks. *Sustainability*, **13**(5), doi:10.3390/su13052561.
 - Bois, B., S. Zito and A. Calonnec, 2017: Climate vs grapevine pests and diseases worldwide: the first results of a global survey. *Oeno One*, **51**(2), 133-139, doi:10.20870/oeno-one.2016.0.0.1780.
 - Boissière, M. et al., 2013: Local perceptions of climate variability and change in tropical forests of Papua, Indonesia. *Ecol. Soc.*, **18**(4), 13, doi:10.5751/ES-05822-18041.
 - Bonada, M. et al., 2015: Impact of elevated temperature and water deficit on the chemical and sensory profiles of B arossa S hiraz grapes and wines. *Australian journal of grape and wine research*, **21**(2), 240-253, doi:10.1111/ajgw.12142.
 - Bonaudo, T. et al., 2014: Agroecological principles for the redesign of integrated crop-livestock systems. *Eur J Agron*, **57**, 43-51, doi:10.1016/j.eja.2013.09.010.
 - Bond, W. J., N. Stevens, G. F. Midgley and C. E. R. Lehmann, 2019: The trouble with trees: afforestation plans for Africa. *Trends Ecol. Evol.*, **34**(11), 963-965, doi:10.1016/j.tree.2019.08.003.
 - Bondad-Reantaso, M. G., E. Garrido-Gamarro and S. E. McGladdery, 2018: Climate change-driven hazards on food safety and aquatic animal health. In: *Impacts of Climate Change on Fisheries and Aquaculture: Synthesis of Current Knowledge, Adaptation and Mitigation Options.* [Barange, M., T. Bahri, M. C. M. Beveridge, K. L. Cochrane, S. Funge-Smith and F. Poulain (eds.)]. Food and Agriculture Organization of the United Nations,, Rome, Italy, pp. 517-533. ISBN 9789251306079.
 - Bondé, L. et al., 2019: Variability and estimating in fruiting of shea tree (Vitellaria paradoxa CF Gaertn) associated to climatic conditions in West Africa: implications for sustainable management and development. *Plant Production Science*, **22**(2), 143-158, doi:10.1080/1343943X.2018.1541712.
 - Bonebrake, T. C. et al., 2018: Managing consequences of climate-driven species redistribution requires integration of ecology, conservation and social science. *Biol. Rev. Camb. Philos. Soc.*, **93**(1), 284-305, doi:10.1111/brv.12344.
 - Bonfante, A. e. a., 2017: Evaluation of the effects of future climate change on grape quality through a physically based model application: a case study for the Aglianico grapevine in Campania region, Italy. *Agric. Syst.*, **152**, 100-109, doi:10.1016/j.agsy.2016.12.009.
 - Bonny, S., 2017: Corporate concentration and technological change in the global seed industry. *Sustainability*, **9**(9), 1632, doi:10.3390/su9091632.
- Boone, R. B. et al., 2018: Climate change impacts on selected global rangeland ecosystem services. *Glob Chang Biol*, **24**(3), 1382-1393, doi:10.1111/gcb.13995.
- Booth, S. and D. Zeller, 2005: Mercury, food webs, and marine mammals: implications of diet and climate change for human health. *Environ. Health Perspect.*, **113**(5), 521-526, doi:10.1289/ehp.7603.

- Borelli, S., M. Conigliaro, S. Quaglia and F. Salbitano, 2017: Urban and peri-urban agroforestry as multifunctional land use. In: *Agroforestry: Anecdotal to Modern Science* [Dagar, J. C. and V. P. Tewari (eds.)]. Springer Nature Singapore, Singapore, pp. 705-724. ISBN 9789811076497.
 - Bornemann, F. J. et al., 2019: Future changes and uncertainty in decision-relevant measures of East African climate. *Clim. Change*, **156**(3), 365-384, doi:10.1007/s10584-019-02499-2.
- Borquez, R., P. Aldunce and C. Adler, 2017: Resilience to climate change: from theory to practice through co-production of knowledge in Chile. *Sustain. Sci.*, **12**(1), 163-176, doi:10.1007/s11625-016-0400-6.
 - Borras and J. C. Franco, 2018a: The challenge of locating land-based climate change mitigation and adaptation politics within a social justice perspective: towards an idea of agrarian climate justice. *Third World Q.*, **6597**, 1-18, doi:10.1080/01436597.2018.1460592.
 - Borras, J. and J. C. Franco, 2018b: Agrarian climate justice: Imperative and opportunity. *Amsterdam: Transnational Institute*.
 - Borras, S. M., J. C. Franco and Z. Nam, 2020: Climate change and land: Insights from Myanmar. *World Dev.*, **129**, 104864-104864, doi:10.1016/j.worlddev.2019.104864.
 - Borras, S. M. et al., 2011: Towards a better understanding of global land grabbing: an editorial introduction. *The Journal of Peasant Studies*, **38**(2), 209-216, doi:10.1080/03066150.2011.559005.
 - Borsatto, R. S., M. A. Altieri, H. C. Duval and J. Perez-Cassarino, 2020: Public procurement as strategy to foster organic transition: insights from the Brazilian experience. *Renew. Agric. Food Syst.*, **35**(6), 688-696, doi:10.1017/S174217051900036X.
- Bosch, G. et al., 2019: Conversion of organic resources by black soldier fly larvae: legislation, efficiency and environmental impact. *J. Clean. Prod.*, **222**, 355-363, doi:10.1016/j.jclepro.2019.02.270.
 - Bosma, R. H. et al., 2017: The financial feasibility of producing fish and vegetables through aquaponics. *Aquac Eng*, **78**, 146-154, doi:10.1016/j.aquaeng.2017.07.002.
 - Bosomworth, K. and E. Gaillard, 2019: Engaging with uncertainty and ambiguity through participatory 'Adaptive Pathways' approaches: scoping the literature. *Environ. Res. Lett.*, **14**(9), 093007, doi:10.1088/1748-9326/ab3095.
 - Bosso, L. et al., 2016: Shedding light on the effects of climate change on the potential distribution of Xylella fastidiosa in the Mediterranean basin. *Biol. Invasions*, **18**(6), 1759-1768, doi:10.1007/s10530-016-1118-1.
 - Botana, L. M., 2016: Toxicological perspective on climate change: aquatic toxins. *Chem. Res. Toxicol.*, **29**(4), 619-625, doi:10.1021/acs.chemrestox.6b00020.
 - Botana, L. M. and M. J. Sainz (eds.), 2015: *Climate Change and Mycotoxins*, De Gruyter, Berlin, Germany, München, Germany, and Boston, MA, USA, 185 pp. ISBN 9783110333053.
 - Bottazzi, P., D. Crespo, L. O. Bangura and S. Rist, 2018: Evaluating the livelihood impacts of a large-scale agricultural investment: Lessons from the case of a biofuel production company in northern Sierra Leone. *Land Use Policy*, **73**, 128-137, doi:10.1016/j.landusepol.2017.12.016.
 - Bottero, A. et al., 2017: Density-dependent vulnerability of forest ecosystems to drought. *J. Appl. Ecol.*, **54**(6), 1605-1614, doi:10.1111/1365-2664.12847.
 - Bouahmed, A. et al., 2019: Modeling Cedrus atlantica potential distribution in North Africa across time: new putative glacial refugia and future range shifts under climate change. *Reg. Environ. Change*, **19**(6), 1667-1682, doi:10.1007/s10113-019-01503-w.
 - Boulanger-Lapointe, N. et al., 2019: Berry plants and berry picking in Inuit Nunangat: traditions in a changing socio-ecological landscape. *Hum. Ecol.*, **47**(1), 81-93, doi:10.1007/s10745-018-0044-5.
 - Boullis, A., C. Detrain, F. Francis and F. J. Verheggen, 2016: Will climate change affect insect pheromonal communication? *Curr Opin Insect Sci*, **17**, 87-91, doi:10.1016/j.cois.2016.08.006.
 - Bourgault, M. et al., 2017: Yield, growth and grain nitrogen response to elevated CO2 in six lentil (Lens culinaris) cultivars grown under Free Air CO2 Enrichment (FACE) in a semi-arid environment. *Eur J Agron*, **87**, 50-58, doi:10.1016/j.eja.2017.05.003.
 - Bourgault, M. et al., 2018: Effect of a heat wave on lentil grown under free-air CO2 enrichment (FACE) in a semi-arid environment. *Crop Sci.*, **58**, 803-812, doi:0.2135/cropsci2017.09.0565.
 - Bourke, M., A. Atkinson and T. Neale, 2020: Putting Country back together: a conversation about collaboration and Aboriginal fire management. *Postcolonial Studies*, **23**(4), 546-551, doi:10.1080/13688790.2020.1751909.
- Bouroncle, C. et al., 2017: Mapping climate change adaptive capacity and vulnerability of smallholder agricultural livelihoods in Central America: ranking and descriptive approaches to support adaptation strategies. *Clim. Change*, **141**(1), 123-137, doi:10.1007/s10584-016-1792-0.

5

6

7

8

9

10

11

12

13

14

15

16

17

18

19

20

21

22

23

24

25

26

27

28

29

30

31

32

33

34

35

36

37

38

41

42

43

44

45

46

47

48 49

50

51

- Bouroncle, C. et al., 2019: A systematic approach to assess climate information products applied to 1 agriculture and food security in Guatemala and Colombia. Clim. Serv., 16, 100137, 2 doi:A10.1016/j.cliser.2019.100137. 3
 - Bowles, T. M. et al., 2020: Long-term evidence shows that crop-rotation diversification increases agricultural resilience to adverse growing conditions in North America. One Earth, 2(3), 284-293, doi:10.1016/j.oneear.2020.02.007.
 - Boyd, E., M. Gutierrez and M. Y. Chang, 2007: Small-scale forest carbon projects; adapting CDM to lowincome communities. Glob. Environ. Change, 17(2), 250-259, doi:10.1016/j.gloenvcha.2006.10.001.
 - Bozzola, M. and M. Smale, 2020: The welfare effects of crop biodiversity as an adaptation to climate shocks in Kenya. World Dev., 135, 105065, doi:10.1016/j.worlddev.2020.105065.
 - Bradai, L., S. Bissati, H. Chenchouni and K. Amrani, 2015: Effects of climate on the productivity of desert truffles beneath hyper-arid conditions. Int J Biometeorol, 59(7), 907-915, doi:10.1007/s00484-014-0891-8.
 - Bradley, B. A., D. M. Blumenthal, D. S. Wilcove and L. H. Ziska, 2010: Predicting plant invasions in an era of global change. Trends Ecol. Evol., 25(5), 310-318, doi:10.1016/j.tree.2009.12.003.
 - Bradley, B. A., C. A. Curtis and J. C. Chambers, 2016: Bromus response to climate and projected changes with climate change. In: Exotic Brome-Grasses in Arid and Semiarid Ecosystems of the Western US: Causes, Consequences, and Management Implications [Germino, M. J., J. C. Chambers and C. S. Brown (eds.)]. Springer, Cham, Switzerland, pp. 257-274. ISBN 9783319249285.
 - Bradshaw, C. J. et al., 2016: Massive yet grossly underestimated global costs of invasive insects. Nat Commun, 7, 12986, doi:10.1038/ncomms12986.
 - Braga, H. O. et al., 2020: The role of local ecological knowledge for the conservation and sustainable fisheries of the sea lamprey (Petromyzon marinus Linnaeus, 1758) in the Iberian Peninsula. Ocean Coast. Manage., 198, 105345, doi:10.1016/j.ocecoaman.2020.105345.
 - Branca, F. et al., 2019: Transforming the food system to fight non-communicable diseases. BMJ, 364, 1296, doi:10.1136/bmi.l296.
 - Brancalion, P. H. S. and R. L. Chazdon, 2017: Beyond hectares: four principles to guide reforestation in the context of tropical forest and landscape restoration. Restor. Ecol., 25(4), 491-496, doi:10.1111/rec.12519.
 - Brander, K., K. Cochrane, M. Barange and D. Soto, 2018: Climate change implications for fisheries and aquaculture. In: Climate Change Impacts on Fisheries and Aquaculture [Phillips, B. F. and M. Pérez-Ramírez (eds.)]. Wiley Blackwell, Hoboken, NJ, USA and Chichester, United Kingdom, pp. 45-62. ISBN 9781119154044.
 - Brandt, J. S. et al., 2013: Regime shift on the roof of the world: alpine meadows converting to shrublands in the southern Himalayas. Biol. Conserv., 158, 116-127, doi:10.1016/j.biocon.2012.07.026.
 - Brás, T. A., J. Seixas, N. Carvalhais and J. Jägermeyr, 2021: Severity of drought and heatwave crop losses tripled over the last five decades in Europe. Environ. Res. Lett., 16, 065012, doi:10.1088/1748-9326/abf004.
- Brassard, J. P. and B. Singh, 2008: Impacts of climate change and CO2 increase on agricultural production 39 and adaptation options for Southern Quebec, Canada. Mitig. Adapt. Strateg. Glob. Change, 13(3), 40 241-265, doi:10.1007/s11027-007-9109-2.
 - Brecka, A. F. J. et al., 2020: Sustainability of Canada's forestry sector may be compromised by impending climate change. For. Ecol. Manag., 474, 118352, doi:10.1016/j.foreco.2020.118352.
 - Brendler, T., J. A. Brinckmann and U. Schippmann, 2018: Sustainable supply, a foundation for natural product development: The case of Indian frankincense (Boswellia serrata Roxb. ex Colebr.). J. Ethnopharmacol., 225, 279-286, doi:10.1016/j.jep.2018.07.017.
 - Bresnahan, P. J. et al., 2020: Equipping smart coasts with marine water quality IoT sensors. Results Eng., 5, doi:10.1016/j.rineng.2019.100087.
 - Breu, T. et al., 2016: Large-scale land acquisition and its effects on the water balance in investor and host countries. *PLoS One*, **11**(3), 1-18, doi:10.1371/journal.pone.0150901.
 - Bricknell, I. R. et al., 2021: Resilience of cold water aquaculture: a review of likely scenarios as climate changes in the Gulf of Maine. Rev. Aquac., 13(1), 460-503, doi:10.1111/raq.12483.
- Brinkman, T. J. et al., 2016: Arctic communities perceive climate impacts on access as a critical challenge to 53 availability of subsistence resources. Clim. Change, 139, 413-427, doi:10.1007/s10584-016-1819-6. 54
- Briske, D. D. et al., 2021: Future climate variability will challenge rangeland beef cattle production in the 55 Great Plains. Rangelands, 43(1), 29-36, doi:10.1016/j.rala.2020.11.001. 56

6

7

8

9

13

14

15

16

17

18

19

20

21

22

23

24

25

26

27

28

29

30

34

35

38

39

40

41

45

46

47

48 49

50

- Brito, B. P. et al., 2017: Review of the global distribution of foot-and-mouth disease virus from 2007 to 2014. *Transbound Emerg Dis*, **64**(2), 316-332, doi:10.1111/tbed.12373.
- Britten, G. L., M. Dowd, L. Kanary and B. Worm, 2017: Extended fisheries recovery timelines in a changing environment. *Nat Commun*, **8**, 15325, doi:10.1038/ncomms15325.
 - Brockington, J. D., I. M. Harris and R. M. Brook, 2016: Beyond the project cycle: a medium-term evaluation of agroforestry adoption and diffusion in a south Indian village. *Agroforestry Systems*, **90**(3), 489-508, doi:10.1007/s10457-015-9872-0.
 - Brodie, J. F. and H. K. Gibbs, 2009: Bushmeat hunting as climate threat. *Science*, **326**(5951), 364-365, doi:10.1126/science.326 364b.
- Brondizio, E. S., J. Settele, S. Diaz and H. T. Ngo (eds.), 2019: *Global Assessment Report on Biodiversity*and Ecosystem Services, Intergovernmental Science-Policy Platform on Biodiversity and Ecosystem
 Services, Bonn, Germany, 1148 pp. ISBN 9783947851201.
 - Brooks, K. et al., 2019: Climate and Jobs for Rural Young People. IFAD, 40 pp.
 - Brottem, L. and B. Brooks, 2018: Crops and livestock under the sun: obstacles to rural livelihood adaptations to hotter 21st century temperatures in eastern Senegal. *Land Degradation & Development*, **29**(1), 118-126, doi:10.1002/ldr.2844.
 - Brown, C. J. et al., 2016: Ecological and methodological drivers of species' distribution and phenology responses to climate change. *Global Change Biol.*, **22**(4), 1548-1560, doi:10.1111/gcb.13184.
 - Brozynska, M., A. Furtado and R. J. Henry, 2016: Genomics of crop wild relatives: expanding the gene pool for crop improvement. *Plant Biotechnol. J.*, **14**, 1070-1085, doi:10.1111/pbi.12454.
 - Brugère, C., J. Aguilar-Manjarrez, M. C. M. Beveridge and D. Soto, 2019: The ecosystem approach to aquaculture 10 years on a critical review and consideration of its future role in blue growth. *Rev. Aquac.*, **11**(3), 493-514, doi:10.1111/raq.12242.
 - Brugère, C. and C. De Young, 2015: Assessing Climate Change Vulnerability in Fisheries and Aquaculture: Available Methodologies and Their Relevance for the Sector. FAO Fisheries and Aquaculture Technical Paper, Food and Agriculture Organization of the United Nations,, Rome, Italy, 86 pp. ISBN 9789251089460.
 - Brugere, C. et al., 2020: Can innovation empower? Reflections on introducing tubular nets to women seaweed farmers in Zanzibar. *Gender, Technology and Development*, **24**(1), 89-109, doi:10.1080/09718524.2019.1695307.
- Brugnach, M., M. Craps and A. Dewulf, 2017: Including indigenous peoples in climate change mitigation: addressing issues of scale, knowledge and power. *Clim. Change*, **140**(1), 19-32, doi:10.1007/s10584-014-1280-3.
 - Brun, P. et al., 2020: Large-scale early-wilting response of Central European forests to the 2018 extreme drought. *Glob Chang Biol*, **26**(12), 7021-7035, doi:10.1111/gcb.15360.
- Bruna, N., 2019: Land of plenty, land of misery: Synergetic resource grabbing in Mozambique. *Land*, **8**(8), doi:10.3390/land8080113.
 - Brunette, M., R. Bourke, M. Hanewinkel and R. Yousefpour, 2018: Adaptation to climate change in forestry: a multiple correspondence analysis (MCA). *Forests*, **9**(1), 20, doi:10.3390/f9010020.
 - Bruyere, B. L. et al., 2018: Paired comparison of visions for the future among young pastoralists and students in Samburu, Kenya. *Pastoralism*, **8**, 21, doi:10.1186/s13570-018-0127-3.
- Bryndum-Buchholz, A. et al., 2019: Twenty-first-century climate change impacts on marine animal biomass and ecosystem structure across ocean basins. *Glob Chang Biol*, **25**(2), 459-472, doi:10.1111/gcb.14512.
 - Buchner, B. et al., 2019: *Global Landscape of Climate Finance 2019*. Climate Policy Initiative,, London, United Kingdom, 36 pp. Available at: https://www.climatepolicyinitiative.org/publication/global-landscape-of-climate-finance-2019/ (accessed 19/07/2021).
 - Buckley, Y. M. and A. M. Csergo, 2017: Predicting invasion winners and losers under climate change. *Proc Natl Acad Sci U S A*, **114**(16), 4040-4041, doi:10.1073/pnas.1703510114.
 - Budiman, I., 2019: Climate-smart agriculture policy and (in)justice for smallholders in developing countries. *Future Food: J. Food Agric. Soc.*, 7(1), 31-41, doi:10.17170/kobra-2018122074.
- Bueno, P. B. and D. Soto, 2017: *Adaptation Strategies of the Aquaculture Sector to the Impacts of Climate Change*. FAO Fisheries and Aquaculture Circular, Food and Agriculture Organization of the United Nations,, Rome, Italy, 28 pp. ISBN 9789251096864.
- Bugge, M. M., S. Bolwig, T. Hansen and A. N. Tanner, 2019: Theoretical perspectives on innovation for waste valorisation in the bioeconomy. In: *From Waste to Value* [Klitkou, A., A. M. Fevolden and M. Capasso (eds.)]. Routledge, London, pp. 51-70. ISBN 9780429460289.

5

6

7

8

9

10

11

12

13

14

18

19

20

21

22

23

24

25

26

27

28

29

30

31

32

33

34

35

36

37

38

39

40

43

44

45

46

47

48 49

50

- Bukari, K. N. and E. D. Kuusaana, 2018: Impacts of large-scale land holdings on Fulani pastoralists' in the Agogo Traditional Area of Ghana. *Land Use Policy*, **79**(November 2016), 748-758, doi:10.1016/j.landusepol.2018.09.018.
 - Bulengela, G. et al., 2020: "Bring fishermen at the center": the value of local knowledge for understanding fisheries resources and climate-related changes in Lake Tanganyika. *Environment Development and Sustainability*, **22**(6), 5621-5649, doi:10.1007/s10668-019-00443-z.
 - Bunting, S. W., N. Kundu and N. Ahmed, 2017: Evaluating the contribution of diversified shrimp-rice agroecosystems in Bangladesh and West Bengal, India to social-ecological resilience. *Ocean Coast. Manage.*, **148**, 63-74, doi:10.1016/j.ocecoaman.2017.07.010.
 - Buongiorno, J., 2015: Modeling some long-term implications of CO2 fertilization for global forests and forest industries. *For. Ecosyst.*, **2**, 29, doi:10.1186/s40663-015-0054-3.
 - Buontempo, C. et al., 2019: Fostering the development of climate services through Copernicus Climate Change Service (C3S) for agriculture applications. *Weather Clim. Extrem.*, **27**, 100226, doi:10.1016/j.wace.2019.100226.
- Buras, A., A. Rammig and C. S. Zang, 2020: Quantifying impacts of the 2018 drought on European ecosystems in comparison to 2003. *Biogeosciences*, **17**(6), 1655-1672, doi:10.5194/bg-17-1655-2020.
 - Burchfield, E. K. and A. T. de la Poterie, 2018: Determinants of crop diversification in rice-dominated Sri Lankan agricultural systems. *J. Rural Stud.*, **61**, 206-215, doi:10.1016/j.jrurstud.2018.05.010.
 - Burden, M. and R. Fujita, 2019: Better fisheries management can help reduce conflict, improve food security, and increase economic productivity in the face of climate change. *Mar. Policy*, **108**, 103610, doi:10.1016/j.marpol.2019.103610.
 - Burney, J. and V. Ramanathan, 2014: Recent climate and air pollution impacts on Indian agriculture. *Proc Natl Acad Sci U S A*, **111**(46), 16319-16324, doi:10.1073/pnas.1317275111.
 - Burton, R. J. F., 2019: The potential impact of synthetic animal protein on livestock production: the new "war against agriculture"? *J. Rural Stud.*, **68**, 33-45, doi:10.1016/j.jrurstud.2019.03.002.
 - Bush, R. and G. Martiniello, 2017: Food riots and protest: agrarian modernizations and structural crises. *World Dev.*, **91**, 193-207, doi:10.1016/j.worlddev.2016.10.017.
 - Butler, E. E., N. D. Mueller and P. Huybers, 2018: Peculiarly pleasant weather for US maize. *Proc Natl Acad Sci U S A*, **115**(47), 11935-11940, doi:10.1073/pnas.1808035115.
 - Butler, J. R. A. et al., 2020: Adapting scenarios for climate adaptation: practitioners' perspectives on a popular planning method. *Environ. Sci. Policy*, **104**, 13-19, doi:10.1016/j.envsci.2019.10.014.
 - Butler, J. R. A., S. Busilacchi and T. Skewes, 2019: How resilient is the Torres Strait Treaty (Australia and Papua New Guinea) to global change? A fisheries governance perspective. *Environ. Sci. Policy*, **91**, 17-26, doi:10.1016/j.envsci.2018.10.005.
 - Butler, J. R. A. et al., 2016: Priming adaptation pathways through adaptive co-management: design and evaluation for developing countries. *Clim. Risk Manag.*, **12**, 1-16, doi:10.1016/j.crm.2016.01.001.
 - Buytaert, W., J. Friesen, J. Liebe and R. Ludwig, 2012: Assessment and management of water resources in developing, semi-arid and arid regions. *Water Resour. Manage.*, **26**(4), 841-844, doi:10.1007/s11269-012-9994-3.
- Byerly, H. et al., 2018: Nudging pro-environmental behavior: evidence and opportunities. *Front. Ecol. Environ.*, **16**(3), 159-168, doi:10.1002/fee.1777.
 - Cable, J. et al., 2017: Global change, parasite transmission and disease control: lessons from ecology. *Philosophical Transactions of the Royal Society B: Biological Sciences*, **372**(1719), 20160088, doi:10.1098/rstb.2016.0088.
 - Cacho, J. F., M. C. Negri, C. R. Zumpf and P. Campbell, 2018: Introducing perennial biomass crops into agricultural landscapes to address water quality challenges and provide other environmental services. *Wiley Interdisciplinary Reviews: Energy and Environment*, 7(2), e275-e275, doi:10.1002/wene.275.
 - Cadiz, L. et al., 2018: Moderate hypoxia but not warming conditions at larval stage induces adverse carryover effects on hypoxia tolerance of European sea bass (Dicentrarchus labrax) juveniles. *Mar. Environ. Res.*, **138**, 28-35.
- Cagalanan, D., 2016: Public-private partnerships for improved reforestation outcomes in the Philippines.

 World Dev. Perspect., 3, 32-34, doi:10.1016/j.wdp.2016.11.004.
- Cai, J. N., H. Huang and P. S. Leung, 2019: *Understanding and measuring the contribution of aquaculture*and fisheries to gross domestic product (GDP). FAO Fisheries and Aquaculture Technical Paper,
 vol. No.606, FAO, Rome, Italy. ISBN 978-92-5-131280-3.

- Cai, W. et al., 2018: Stabilised frequency of extreme positive Indian Ocean Dipole under 1.5 degrees C warming. *Nat Commun*, **9**(1), 1419, doi:10.1038/s41467-018-03789-6.
- Cai, W. J. et al., 2014: Increasing frequency of extreme El Nino events due to greenhouse warming. *Nat. Clim. Change*, **4**(2), 111-116, doi:10.1038/Nclimate2100.
 - Cai, Y. Y., J. S. Bandara and D. Newth, 2016: A framework for integrated assessment of food production economics in South Asia under climate change. *Environ. Model. Software*, **75**, 459-497, doi:10.1016/j.envsoft.2015.10.024.
 - Calderón, C. I. e. a., 2018: Agroecology-based farming provides grounds for more resilient livelihoods among smallholders in Western Guatemala. *Agroecol. Sustain. Food Syst.*, **42**, 1128-1169, doi:10.1080/21683565.2018.1489933.
 - Call, M. and S. Sellers, 2019: How does gendered vulnerability shape the adoption and impact of sustainable livelihood interventions in an era of global climate change? *Environ. Res. Lett.*, **14**(8), doi:10.1088/1748-9326/ab2f57.
 - Callen, S. T., L. L. Klein and A. J. Miller, 2016: Climatic niche characterization of 13 North American Vitis species. *American Journal of Enology and Viticulture*, **67**(3), 339-349, doi:10.5344/ajev.2016.15110.
 - Calvet-Mir, L., E. Gomez-Baggethun and V. Reyes-Garcia, 2012: Beyond food production: ecosystem services provided by home gardens. A case study in Vall Fosca, Catalan Pyrenees, Northeastern Spain. *Ecol. Econ.*, **74**, 153-160, doi:10.1016/j.ecolecon.2011.12.011.
 - Camacho-Henriquez, A. et al., 2015: Decentralized collaborative plant breeding for utilization and conservation of neglected and underutilized crop genetic resources. In: *Advances in Plant Breeding Strategies: Breeding, Biotechnology and Molecular Tools* [Al-Khayri, J. M., S. M. Jain and D. V. Johnson (eds.)]. Springer, Cham, Switzerland, pp. 25-61. ISBN 978-3-319-22520-3.
 - Camacho, A. and E. Conover, 2019: The impact of receiving SMS price and weather information on small scale farmers in Colombia. *World Dev.*, **123**, 104596, doi:10.1016/j.worlddev.2019.06.020.
 - Camacho, L. D., D. T. Gevaña, A. P. Carandang and S. C. Camacho, 2016: Indigenous knowledge and practices for the sustainable management of Ifugao forests in Cordillera, Philippines. *International Journal of Biodiversity Science, Ecosystem Services and Management*, **12**, 5-13, doi:10.1080/21513732.2015.1124453.
 - Campana, S. E. et al., 2020: Arctic freshwater fish productivity and colonization increase with climate warming. *Nat. Clim. Change*, **10**(5), 428-433, doi:10.1038/s41558-020-0744-x.
 - Campanaro, A. et al., 2019: DNA barcoding to promote social awareness and identity of neglected, underutilized plant species having valuable nutritional properties. *Food Res. Int.*, **115**, 1-9, doi:10.1016/j.foodres.2018.07.031.
 - Campbell-Arvai, V., J. Arvai and L. Kalof, 2012: Motivating Sustainable Food Choices: The Role of Nudges, Value Orientation, and Information Provision. *Environment and Behavior*, **46**(4), 453-475, doi:10.1177/0013916512469099.
 - Campbell, B. M. et al., 2017: Agriculture production as a major driver of the Earth system exceeding planetary boundaries. *Ecol. Soc.*, **22**(4), 8, doi:10.5751/Es-09595-220408.
 - Campbell, B. M. et al., 2018: Urgent action to combat climate change and its impacts (SDG 13): transforming agriculture and food systems. *Curr. Opin. Environ. Sustain.*, **34**, 13-20, doi:10.1016/j.cosust.2018.06.005.
 - Campbell, B. M. et al., 2016: Reducing risks to food security from climate change. *Global Food Security-Agriculture Policy Economics and Environment*, **11**, 34-43, doi:10.1016/j.gfs.2016.06.002.
 - Canadell, J. G. et al., 2021: Global Carbon and other Biogeochemical Cycles and Feedbacks. In: Climate Change 2021: The Physical Science Basis. Contribution of Working Group I to the Sixth Assessment Report of the Intergovernmental Panel on Climate Change [Masson-Delmotte, V., P. Zhai, A. Pirani, S. L. Connors, C. Péan, S. Berger, N. Caud, Y. Chen, L. Goldfarb, M. I. Gomis, M. Huang, K. Leitzell, E. Lonnoy, J. B. R. Matthews, T. K. Maycock, T. Waterfield, O. Yelekçi, R. Yu and B. Zhou (eds.)]. Cambridge University Press.
 - Canevari-Luzardo, L. M., F. Berkhout and M. Pelling, 2019: A relational view of climate adaptation in the private sector: how do value chain interactions shape business perceptions of climate risk and adaptive behaviours? *Bus. Strategy Environ.*, **29**(2), 432-444, doi:10.1002/bse.2375.
 - Cao, J. J. et al., 2018a: Can individual land ownership reduce grassland degradation and favor socioeconomic sustainability on the Qinghai-Tibetan Plateau? *Environ. Sci. Policy*, **89**, 192-197, doi:10.1016/j.envsci.2018.08.003.

8

9

10

11

12

13

14

15

16

17

18

19

20

21

22

23

24

25

26

27

28

29

30

31

32

33

34

35

36

37

38

43

44

45

46

47

48 49

50

51

- Cao, R. et al., 2018b: CO2-induced ocean acidification impairs the immune function of the Pacific oyster against Vibrio splendidus challenge: an integrated study from a cellular and proteomic perspective. *Sci. Total Environ.*, **625**, 1574-1583, doi:10.1016/j.scitotenv.2018.01.056.
- Cardell, M. F., A. Amengual and R. Romero, 2019: Future effects of climate change on the suitability of wine grape production across Europe. *Reg. Environ. Change*, **19**(8), 2299-2310, doi:10.1007/s10113-019-01502-x.
 - Carey, J. C. et al., 2016: Temperature response of soil respiration largely unaltered with experimental warming. *Proc Natl Acad Sci U S A*, **113**(48), 13797-13802, doi:10.1073/pnas.1605365113.
 - Caron, P. et al., 2018: Food systems for sustainable development: proposals for a profound four-part transformation. *Agron Sustain Dev*, **38**(4), 41, doi:10.1007/s13593-018-0519-1.
 - Carr, E. R. and M. C. Thompson, 2014: Gender and climate change adaptation in agrarian settings: current thinking, new directions, and research frontiers. *Geogr. Compass*, **8**(3), 182-197, doi:10.1111/gec3.12121.
 - Carrasco, D. et al., 2018: With or without you: Effects of the concurrent range expansion of an herbivore and its natural enemy on native species interactions. *Glob Chang Biol*, **24**(2), 631-643, doi:10.1111/gcb.13836.
 - Carro-Ripalda, S. and M. Astier, 2014: Silenced voices, vital arguments: smallholder farmers in the Mexican GM maize controversy. *Agric. Hum. Values*, **31**(4), 655-663, doi:10.1007/s10460-014-9533-3.
 - Carsan, S. et al., 2014: Can agroforestry option values improve the functioning of drivers of agricultural intensification in Africa? *Curr. Opin. Environ. Sustain.*, **6**, 35-40, doi:10.1016/j.cosust.2013.10.007.
 - Carter, B. et al., 2014: Coral reef, water quality status and community understanding of threats in the eastern gulf of Thailand. *APN Sci. Bull.*,(4), 76-78.
 - Carter, S. et al., 2017: Large scale land acquisitions and REDD plus: a synthesis of conflicts and opportunities. *Environ. Res. Lett.*, **12**(3), doi:10.1088/1748-9326/aa6056.
 - Carvalhais, N. et al., 2014: Global covariation of carbon turnover times with climate in terrestrial ecosystems. *Nature*, **514**(7521), 213-217, doi:10.1038/nature13731.
 - Castagneri, D. et al., 2021: Meta-analysis reveals different competition effects on tree growth resistance and resilience to drought. *Ecosystems*, In press, doi:10.1007/s10021-021-00638-4.
 - Castañeda-Álvarez, N. P. et al., 2016: Global conservation priorities for crop wild relatives. *Nat. Plants*, **2**(4), 16022, doi:10.1038/nplants.2016.22.
 - Castellanos-Frías, E., D. G. De León, F. Bastida and J. L. González-Andújar, 2016: Predicting global geographical distribution of Lolium rigidum (rigid ryegrass) under climate change. *J. Agric. Sci.*, **154**(5), 755-764, doi:10.1017/S0021859615000799.
 - Catacora-Vargas, G. et al., 2017: Brief historical review of agroecology in Bolivia. *Agroecol. Sustain. Food Syst.*, **41**(3-4), 429-447, doi:10.1080/21683565.2017.1290732.
 - Catalán, I. A. et al., 2019: Critically examining the knowledge base required to mechanistically project climate impacts: a case study of Europe's fish and shellfish. *Fish Fish.*, **20**(3), 501-517, doi:10.1111/faf.12359.
- Cavaliere, C., 2009: The effects of climate change on medicinal and aromatic plants. *Herbal Gram*, **81**, 44-40 57.
- Ceccarelli, S. and S. Grando, 2020: Participatory plant breeding: who did it, who does it and where? *Exp. Agric.*, **56**(1), 1-11, doi:10.1017/s0014479719000127.
 - Celentano, D. et al., 2017: Land Use Policy Towards zero deforestation and forest restoration in the Amazon region of Maranhão state, Brazil. *Land Use Policy*, **68**(July), 692-698, doi:10.1016/j.landusepol.2017.07.041.
 - Cerato, S., A. R. Davis, D. Coleman and M. Y. L. Wong, 2019: Reversal of competitive dominance between invasive and native freshwater crayfish species under near-future elevated water temperature. *Aquat. Invasions*, **14**(3), 518-530, doi:10.3391/ai.2019.14.3.10.
 - Cerda, R. et al., 2017: Effects of shade, altitude and management on multiple ecosystem services in coffee agroecosystems. *Eur J Agron*, **82**, 308-319, doi:10.1016/j.eja.2016.09.019.
 - Chakravorty, U., M. H. Hubert, M. Moreaux and L. Nøstbakken, 2017: Long-Run Impact of Biofuels on Food Prices. *Scand. J. Econ.*, **119**(3), 733-767, doi:10.1111/sjoe.12177.
- Challinor, A. et al., 2014: Making the most of climate impacts ensembles. *Nat. Clim. Change*, **4**(2), 77-80, doi:10.1038/nclimate2117.
- Challinor, A. J. et al., 2018: Transmission of climate risks across sectors and borders. *Philos Trans A Math Phys Eng Sci*, **376**, 20170301, doi:10.1098/rsta.2017.0301.

8

9

10

11

12

13

14

15

16

19

20

21

22

23

24

25

26

27

28

29

30

31

32

33

34

35

36

37

38

39

40

41

42

43

44

45

46

47

48

49

50

51

- 1 Challinor, A. J. et al., 2016: Current warming will reduce yields unless maize breeding and seed systems adapt immediately. *Nat. Clim. Change*, **6**(10), 954-958, doi:10.1038/Nclimate3061.
- Chambault, P. et al., 2018: Sea surface temperature predicts the movements of an Arctic cetacean: the bowhead whale. *Sci Rep*, **8**(1), 9658, doi:10.1038/s41598-018-27966-1.
- Chamberlin, J. and J. Sumberg, 2021: Are young people transforming the rural economy?, 92--124, doi:10.1079/9781789245011.0006.
 - Chan, K. M. A., T. Satterfield and J. Goldstein, 2012: Rethinking ecosystem services to better address and navigate cultural values. *Ecol. Econ.*, **74**, 8-18, doi:10.1016/j.ecolecon.2011.11.011.
 - Chanamuto, N. J. C. and S. J. G. Hall, 2015: Gender equality, resilience to climate change, and the design of livestock projects for rural livelihoods. *Gender and Development*, **23**(3), 515-530, doi:10.1080/13552074.2015.1096041.
 - Chanana-Nag, N. and P. K. Aggarwal, 2020: Woman in agriculture, and climate risks: hotspots for development. *Clim. Change*, **158**(1), 13-27, doi:10.1007/s10584-018-2233-z.
 - Chandra, A., K. E. McNamara and P. Dargusch, 2017: The relevance of political ecology perspectives for smallholder climate-smart agriculture: a review. *J. Political Ecol.*, **24**, 821-842, doi:10.2458/v24i1.20969.
- Chandra, A., K. E. McNamara and P. Dargusch, 2018: Climate-smart agriculture: perspectives and framings. Clim. Policy, **18**(4), 526-541, doi:10.1080/14693062.2017.1316968.
 - Chang-Fung-Martel, J. et al., 2017: The impact of extreme climatic events on pasture-based dairy systems: a review. *Crop and Pasture Science*, **68**(12), 1158-1158, doi:10.1071/cp16394.
 - Chang, J. et al., 2017: Future productivity and phenology changes in European grasslands for different warming levels: Implications for grassland management and carbon balance. *Carbon Balance and Management*, **12**(1), doi:10.1186/s13021-017-0079-8.
 - Chang, J. D. et al., 2016: Effects of elevated CO2 and temperature on Gynostemma pentaphyllum physiology and bioactive compounds. *J. Plant Physiol.*, **196-197**, 41-52, doi:10.1016/j.jplph.2016.02.020.
 - Chapagain, D., F. Baarsch, M. Schaeffer and S. D'Haen, 2020: Climate change adaptation costs in developing countries: insights from existing estimates. *Clim. Dev.*, **12**(10), 934-942, doi:10.1080/17565529.2020.1711698.
 - Chapin, F. S. et al., 2016: Community-empowered adaptation for self-reliance. *Curr. Opin. Environ. Sustain.*, **19**, 67-75, doi:10.1016/j.cosust.2015.12.008.
 - Chaplin-Kramer, R. et al., 2014: Global malnutrition overlaps with pollinator-dependent micronutrient production. *Proc Biol Sci*, **281**(1794), 20141799, doi:10.1098/rspb.2014.1799.
 - Chapman, E. J. et al., 2020: Effects of climate change on coastal ecosystem food webs: Implications for aquaculture. *Mar. Environ. Res.*, **162**, 105103, doi:10.1016/j.marenvres.2020.105103.
 - Chapman, S. et al., 2017: The impact of urbanization and climate change on urban temperatures: a systematic review. *Landsc. Ecol.*, **32**(10), 1921-1935, doi:10.1007/s10980-017-0561-4.
 - Chatterjee, A., 2019: *Disaster Risk Financing Options for Enhancing Resilience*. Available at: <Go to WoS>://WOS:000448839600017.
 - Chatuphale, P. and L. Armstrong, 2018: Indian mobile agricultural services using big data and internet of things (IoT). In: *Intelligent Systems Design and Applications. 17th International Conference on Intelligent Systems Design and Applications*, 14-16 December 2017, New Delhi, India, [Abraham, A., P. K. Muhuri, A. K. Muda and N. Gandhi (eds.)], Springer, Cham, Switzerland, **736**, pp. 1028-1037, doi:10.1007/978-3-319-76348-4.
 - Chaubey, O. P., A. Sharma and G. Krishnamurthy, 2015: Ex-situ conservation of indigenous, threatened and ethno-medicinal diversity of forest species. *Int. J. Biosci. Bio-technology*, 7(3), 9-22.
 - Chávez, C., J. Dresdner, Y. Figueroa and M. Quiroga, 2019: Main issues and challenges for sustainable development of salmon farming in Chile: a socio economic perspective. *Rev. Aquac.*, **11**(2), 403-421, doi:10.1111/raq.12338.
 - Chemura, A., D. Kutywayo, P. Chidoko and C. Mahoya, 2016: Bioclimatic modelling of current and projected climatic suitability of coffee (Coffea arabica) production in Zimbabwe. *Reg. Environ. Change*, **16**(2), 473-485, doi:10.1007/s10113-015-0762-9.
- Chen, B. W. and N. B. Villoria, 2019: Climate shocks, food price stability and international trade: evidence from 76 maize markets in 27 net-importing countries. *Environ. Res. Lett.*, **14**(1), 014007, doi:10.1088/1748-9326/aaf07f.
- Chen, C. et al., 2018a: Exposure to aflatoxin and fumonisin in children at risk for growth impairment in rural Tanzania. *Environ. Int.*, **115**, 29-37, doi:10.1016/j.envint.2018.03.001.

- Chen, C., Y. M. Pang, X. B. Pan and L. Z. Zhang, 2015a: Impacts of climate change on cotton yield in China from 1961 to 2010 based on provincial data. *J. Meteorol. Res.*, **29**(3), 515-524, doi:10.1007/s13351-014-4082-7.
- Chen, J.-L., 2020: Fishers' perceptions and adaptation on climate change in northeastern Taiwan.

 Environment, Development and Sustainability, 23(1), 611-634, doi:10.1007/s10668-020-00598-0.
 - Chen, J. et al., 2020: Soil carbon loss with warming: New evidence from carbon-degrading enzymes. *Glob Chang Biol*, doi:10.1111/gcb.14986.
 - Chen, J., K. Kosec and V. Mueller, 2019: Moving to despair? Migration and well-being in Pakistan. *World Dev.*, **113**, 186-203, doi:10.1016/j.worlddev.2018.09.007.
 - Chen, J. and V. Mueller, 2018: Coastal climate change, soil salinity and human migration in Bangladesh. *Nat. Clim. Change*, **8**(11), 981-985, doi:10.1038/s41558-018-0313-8.
 - Chen, T.-L. and H.-W. Cheng, 2020: Applying traditional knowledge to resilience in coastal rural villages. *Int. J. Disaster Risk Reduct.*, **47**, 101564-101564, doi:10.1016/j.ijdrr.2020.101564.
 - Chen, Y. S., A. S. Todd, M. H. Murphy and G. Lomnicky, 2016: Anticipated water quality changes in response to climate change and potential consequences for inland fishes. *Fisheries*, **41**(7), 413-416, doi:10.1080/03632415.2016.1182509.
 - Chen, Y. Z. et al., 2018b: Great uncertainties in modeling grazing impact on carbon sequestration: a multimodel inter-comparison in temperate Eurasian Steppe. *Environ. Res. Lett.*, **13**(7), 075005, doi:10.1088/1748-9326/aacc75.
 - Chen, Z., H. Shang, J. X. Cao and H. Yu, 2015b: Effects of ambient ozone concentrations on contents of nonstructural carbohydrates in Phoebe bournei and Pinus massoniana seedlings in subtropical China. *Water Air and Soil Pollution*, **226**(9), 310, doi:10.1007/s11270-015-2555-7.
 - Cheung, W. W. L., B. J and B. M, 2019: Projected changes in global and national potential marine fisheries catch under climate change scenarios in the twenty-first century. *Impacts of climate change on fisheries and aquaculture*, 63.
 - Chiarelli, D. D. et al., 2021: Large-scale land acquisition as a potential driver of slope instability. *Land Degrad Dev*, **32**(4), 1773-1785, doi:10.1002/ldr.3826.
 - Chiarelli, D. D., K. F. Davis, M. C. Rulli and P. D'Odorico, 2016: Climate change and large-scale land acquisitions in Africa: Quantifying the future impact on acquired water resources. *Advances in Water Resources*, **94**, 231-237, doi:10.1016/j.advwatres.2016.05.016.
 - Chiayarak, B., G. Tattiyakul and N. Kamsunthad, 2019: Climate Change Vulnerability Assessment Bang Pakong River Wetland, Thailand. X, International Union of Conservation of Nature and Natural Resources,, International Union of Conservation of Nature and Natural Resources Asia Regional Office, Bangkok, Thailand, 73 pp. Available at:

 https://www.iucn.org/sites/dev/files/climate_change_vulnerability_assessment_bang_pakong_river_wetland_thailand.pdf (accessed 19/07/2021).
 - Chingala, G. et al., 2017: Determinants of smallholder farmers' perceptions of impact of climate change on beef production in Malawi. *Clim. Change*, **142**(1-2), 129-141, doi:10.1007/s10584-017-1924-1.
 - Chirwa, P. W., L. Mahamane and G. Kowero, 2017: Forests, people and environment: some African perspectives. *South. For.*, **79**(2), 79-85, doi:10.2989/20702620.2017.1295347.
- Chitale, V., R. Silwal and M. Matin, 2018: Assessing the impacts of climate change on distribution of major non-timber forest plants in Chitwan Annapurna Landscape, Nepal. *Resources*, 7(4), 66, doi:10.3390/resources7040066.
 - Cho, S. J. and B. A. McCarl, 2017: Climate change influences on crop mix shifts in the United States. *Sci Rep*, 7, 40845, doi:10.1038/srep40845.
 - Christen, B. and T. Dalgaard, 2013: Buffers for biomass production in temperate European agriculture: A review and synthesis on function, ecosystem services and implementation. *Biomass Bioenergy*, **55**, 53-67, doi:10.1016/j.biombioe.2012.09.053.
- Churkina, G. et al., 2020: Buildings as a global carbon sink. *Nat. Sustain.*, **3**(4), 269-276, doi:10.1038/s41893-019-0462-4.
 - Chuwah, C. et al., 2015: Global impacts of surface ozone changes on crop yields and land use. *Atmos. Environ.*, **106**, 11-23, doi:10.1016/j.atmosenv.2015.01.062.
 - Cilas, C. and P. Bastide, 2020: Challenges to Cocoa Production in the Face of Climate Change and the Spread of Pests and Diseases. *Agronomy*, **10**(9), doi:10.3390/agronomy10091232.
- Cisneros-Montemayor, A. M., G. Ishimura, G. R. Munro and U. R. Sumaila, 2020: Ecosystem-based management can contribute to cooperation in transboundary fisheries: the case of pacific sardine. *Fish. Res.*, **221**, 105401, doi:10.1016/j.fishres.2019.105401.

- Cisneros-Montemayor, A. M., D. Pauly, L. V. Weatherdon and Y. Ota, 2016: A global estimate of seafood consumption by coastal indigenous peoples. *PLoS One*, **11**(12), e0166681, doi:10.1371/journal.pone.0166681.
 - Claeys, F. et al., 2019: Climate change would lead to a sharp acceleration of Central African forests dynamics by the end of the century. *Environ. Res. Lett.*, **14**(4), doi:10.1088/1748-9326/aafb81.
 - Claeys, P. and D. Delgado Pugley, 2017: Peasant and indigenous transnational social movements engaging with climate justice. *Canadian Journal of Development Studies / Revue canadienne d'études du développement*, **38**(3), 325-340, doi:10.1080/02255189.2016.1235018.
 - Clapp, J., 2014: Financialization, distance and global food politics. *J. Peasant Stud.*, **41**(5), 797-814, doi:10.1080/03066150.2013.875536.
- Clapp, J., 2017: Responsibility to the rescue? Governing private financial investment in global agriculture. *Agric. Hum. Values*, **34**(1), 223-235, doi:10.1007/s10460-015-9678-8.
 - Clapp, J. and S. R. Isakson, 2018: Risky returns: the implications of financialization in the food system. *Dev. Change*, **49**(2), 437-460, doi:10.1111/dech.12376.
 - Clark, M. A., M. Springmann, J. Hill and D. Tilman, 2019: Multiple health and environmental impacts of foods. *Proc Natl Acad Sci U S A*, **116**(46), 23357-23362, doi:10.1073/pnas.1906908116.
 - Clay, L. A., M. A. Papas, K. B. Gill and D. M. Abramson, 2018: Factors associated with continued food insecurity among households recovering from Hurricane Katrina. *Int J Environ Res Public Health*, **15**(8), 1647, doi:10.3390/ijerph15081647.
 - Clay, N. and B. King, 2019: Smallholders' uneven capacities to adapt to climate change amid Africa's 'green revolution': case study of Rwanda's crop intensification program. *World Dev*, **116**, 1-14, doi:10.1016/j.worlddev.2018.11.022.
- Clement, A. et al., 2016: Exceptional summer conditions and HABs of Pseudochattonella in Southern Chile create record impacts on salmon farms. *Harmful Algae News*, **53**, 1-3.
 - Clinton, N. et al., 2018: A global geospatial ecosystem services estimate of urban agriculture. *Earths Future*, **6**(1), 40-60, doi:10.1002/2017ef000536.
 - Cobb, J. N. et al., 2019: Enhancing the rate of genetic gain in public-sector plant breeding programs: lessons from the breeder's equation. *Theor. Appl. Genet.*, **132**(3), 627-645, doi:10.1007/s00122-019-03317-0.
 - Cochrane, K. L. et al., 2019: Tools to enrich vulnerability assessment and adaptation planning for coastal communities in data-poor regions: application to a case study in Madagascar. *Front. Mar. Sci.*, **5**, 505, doi:10.3389/fmars.2018.00505.
 - Coe, R., F. Sinclair and E. Barrios, 2014: Scaling up agroforestry requires research 'in' rather than 'for' development. *Curr. Opin. Environ. Sustain.*, **6**, 73-77, doi:10.1016/j.cosust.2013.10.013.
 - Cohen, A. et al., 2018: Combined fish and lettuce cultivation: an aquaponics life cycle assessment. In: 25th CIRP Life Cycle Engineering (LCE) Conference, 30 April 2 May 2018, Copenhagen, Denmark, [Laurent, A., A. Leclerc, M. Niero, Y. Dong, S. I. Olsen, M. Owsianiak, N. Bey, M. Ryberg and M. Z. Hauschild (eds.)], Elsevier, 69, pp. 551-556, doi:10.1016/j.procir.2017.11.029.
 - Cohen, A. S. et al., 2016: Climate warming reduces fish production and benthic habitat in Lake Tanganyika, one of the most biodiverse freshwater ecosystems. *Proc Natl Acad Sci U S A*, **113**(34), 9563-9568, doi:10.1073/pnas.1603237113.
 - Cohen, M. J., 2020: Does the COVID-19 outbreak mark the onset of a sustainable consumption transition? *Sustainability: Science, Practice and Policy*, **16**(1), 1-3, doi:10.1080/15487733.2020.1740472.
 - Cold, H. S. et al., 2020: Assessing vulnerability of subsistence travel to effects of environmental change in Interior Alaska. *Ecol. Soc.*, **25**(1), 20, doi:10.5751/Es-11426-250120.
 - Coleman, M. A. et al., 2019: Climate change does not affect the seafood quality of a commonly targeted fish. *Glob Chang Biol*, **25**(2), 699-707, doi:10.1111/gcb.14513.
 - Colfer, C. J. P. (ed.), 2008: *The Longhouse of the Tarsier: Changing Landscape, Gender, and Well Being in Borneo*, Monograph Series, vol. 10, Borneo Research Council, Phillips, ME, USA, 418 pp. ISBN 9781929900104.
 - Collier, R. J. and K. G. Gebremedhin, 2015: Thermal biology of domestic animals. *Annu Rev Anim Biosci*, **3**(1), 513-532, doi:10.1146/annurev-animal-022114-110659.
- Collins, A., 2018: Saying all the right things? Gendered discourse in climate-smart agriculture. *J. Peasant Stud.*, **45**, 175-191, doi:10.1080/03066150.2017.1377187.
- Collste, D. et al., 2019: A cross-scale participatory approach to discuss pathways to the 2030 Agenda SDGs:
 the example of The World In 2050 African Dialogues. A Methodology paper on the The Three
 Horizons Framework for the SDGs (3H4SDG). doi:10.31235/osf.io/uhskb.

6

7

8

11

12

13

16

17

18

19

20

21

22

23

24

25

26

27

28

29

30

31

32

33

34

35

36

37

38

39

40

41

42

43

44

45

46

47

48

49

50

- Colombo, S. M. et al., 2020: Projected declines in global DHA availability for human consumption as a result of global warming. *Ambio*, **49**(4), 865-880, doi:10.1007/s13280-019-01234-6.
- Cominassi, L. et al., 2020: Food availability modulates the combined effects of ocean acidification and warming on fish growth. *Sci Rep*, **10**(1), 2338, doi:10.1038/s41598-020-58846-2.
 - Comte, L. and G. Grenouillet, 2015: Distribution shifts of freshwater fish under a variable climate: comparing climatic, bioclimatic and biotic velocities. *Divers. Distrib.*, **21**(9), 1014-1026.
 - Comte, L. and J. D. Olden, 2017: Climatic vulnerability of the world's freshwater and marine fishes. *Nat. Clim. Change*, 7(10), 718-722, doi:10.1038/Nclimate3382.
- Conigliani, C., N. Cuffaro and G. D'Agostino, 2018: Large-scale land investments and forests in Africa. Land Use Policy, **75**(February 2017), 651-660, doi:10.1016/j.landusepol.2018.02.005.
 - Conijn, J. G., P. S. Bindraban, J. J. Schröder and R. E. E. Jongschaap, 2018: Can our global food system meet food demand within planetary boundaries? *Agriculture, Ecosystems & Environment*, **251**, 244-256, doi:10.1016/j.agee.2017.06.001.
- 14 Conway, D. et al., 2015: Climate and southern Africa's water-energy-food nexus. *Nat. Clim. Change*, **5**(9), 837-846, doi:10.1038/Nclimate2735.
 - Cook, B. I. and E. M. Wolkovich, 2016: Climate change decouples drought from early wine grape harvests in France. *Nat. Clim. Change*, **6**(7), 715-719, doi:10.1038/Nclimate2960.
 - Cook, N. J., T. Grillos and K. P. Andersson, 2019: Gender quotas increase the equality and effectiveness of climate policy interventions. *Nat. Clim. Change*, **9**(4), 330-334, doi:10.1038/s41558-019-0438-4.
 - Cooley, S. R., C. R. Ono, S. Melcer and J. Roberson, 2016: Community-level actions that can address ocean acidification. *Front. Mar. Sci.*, **2**, 128, doi:10.3389/fmars,2015.00128.
 - Cooley, S. R. et al., 2015: An integrated assessment model for helping the United States sea scallop (Placopecten magellanicus) fishery plan ahead for ocean acidification and warming. *PLoS One*, **10**(5), e0124145, doi:10.1371/journal.pone.0124145.
 - Cooper, M. W. et al., 2019: Mapping the effects of drought on child stunting. *Proc Natl Acad Sci U S A*, **116**(35), 17219-17224, doi:10.1073/pnas.1905228116.
 - Cooper, O. R. et al., 2014: Global distribution and trends of tropospheric ozone: an observation-based review. *Elementa: Sci. Anthropocene*, **2**, 000029, doi:10.12952/journal.elementa.000029.
 - Coq-Huelva, D. et al., 2017: Co-evolution and bio-social construction: the Kichwa agroforestry systems (Chakras) in the Ecuadorian Amazonia. *Sustainability*, **9**(10), 1920, doi:10.3390/su9101920.
 - Corbeels, M. et al., 2019: The 4 per 1000 goal and soil carbon storage under agroforestry and conservation agriculture systems in sub-Saharan Africa. *Soil and Tillage Research*, **188**, 16-26, doi:10.1016/j.still.2018.02.015.
 - Corbeels, M. et al., 2020: Carbon sequestration potential through conservation agriculture in Africa has been largely overestimated comment on: "Meta-analysis on carbon sequestration through conservation agriculture in Africa". *Soil & Tillage Research*, **196**, 104300, doi:10.1016/j.still.2019.104300.
 - Corbera, E., C. Hunsberger and C. Vaddhanaphuti, 2017: Climate change policies, land grabbing and conflict: perspectives from Southeast Asia. *Can. J. Dev. Stud.*, **38**(3), 297-304, doi:10.1080/02255189.2017.1343413.
 - Córdova, R., N. J. Hogarth and M. Kanninen, 2019: Mountain Farming Systems' Exposure and Sensitivity to Climate Change and Variability: Agroforestry and Conventional Agriculture Systems Compared in Ecuador's Indigenous Territory of Kayambi People. *Sustainability*, **11**(9), doi:10.3390/su11092623.
 - Cormier-Salem, M. C. and J. Panfili, 2016: Mangrove reforestation: greening or grabbing coastal zones and deltas? Case studies in Senegal. *Afr. J. Aquat. Sci.*, **41**(1), 89-98, doi:10.2989/16085914.2016.1146122.
 - Cornwall, W., 2019: In hot water: Five years ago, a marine heat wave began to wash across Pacific ecosystems. Researchers fear it is a preview of the oceans' future. *Science*, **363**(6426), 442-445, doi:10.1126/science.363.6426.442.
 - Costa, R. et al., 2019: Grapevine phenology of cv. Touriga Franca and Touriga Nacional in the Douro wine region: modelling and climate change projections. *Agronomy*, **9**(4), 210, doi:10.3390/agronomy9040210.
- Costella, C. et al., 2017: Scalable and Sustainable: How to Build Anticipatory Capacity into Social Protection Systems. *IDS Bulletin*, **48**(4), doi:10.19088/1968-2017.151.
- Costello, C. et al., 2020: The future of food from the sea. *Nature*, **588**(7836), 95-100, doi:10.1038/s41586-020-2616-y.

5

8

9

12

13

14

17

18

19

20

21

22

23

24

25

26

27

28

29

30

31

32

33

34

35

36

37

38

39

40

41

42

43

44

45

- Costinot, A., D. Donaldson and C. Smith, 2016: Evolving comparative advantage and the impact of climate change in agricultural markets: evidence from 1.7 million fields around the world. *J. Political Econ.*, 124(1), 205-248, doi:10.1086/684719.
 - Côte, F.-X. et al., 2019: *The agroecological transition of agricultural systems in the Global South.* éditions Quae. ISBN 9782759230570.
- Cottrell, R. S. et al., 2020: Global adoption of novel aquaculture feeds could substantially reduce forage fish demand by 2030. *Nat. Food*, **1**(5), 301-308, doi:10.1038/s43016-020-0078-x.
 - Cottrell, R. S. et al., 2018: Considering land-sea interactions and trade-offs for food and biodiversity. *Glob Chang Biol*, **24**(2), 580-596, doi:10.1111/gcb.13873.
- 10 Cottrell, R. S. et al., 2019: Food production shocks across land and sea. *Nat. Sustain.*, **2**(2), 130-137, doi:10.1038/s41893-018-0210-1.
 - Cotula, L., 2012: The international political economy of the global land rush: a critical appraisal of trends, scale, geography and drivers. *J. Peasant Stud.*, **39**(3-4), 649-680, doi:10.1080/03066150.2012.674940.
- Coughlan de Perez, E. et al., 2016: Action-based flood forecasting for triggering humanitarian action.

 Hydrol. Earth Syst. Sci., 20(9), 3549-3560, doi:10.5194/hess-20-3549-2016.
 - Coulibaly, J. Y., B. Chiputwa, T. Nakelse and G. Kundhlande, 2017: Adoption of agroforestry and the impact on household food security among farmers in Malawi. *Agric. Syst.*, **155**, 52-69, doi:10.1016/j.agsy.2017.03.017.
 - Cozzetto, K. et al., 2013: Climate change impacts on the water resources of American Indians and Alaska Natives in the US. In: *Climate Change and Indigenous Peoples in the United States: Impacts, Experiences, and Action* [Maldonado, J. K., B. Colombi and R. Pandya (eds.)]. Springer, Cham, Switzerland, pp. 61-76. ISBN 9783319052656.
 - Cradock-Henry, N. A. et al., 2020: Climate adaptation pathways for agriculture: Insights from a participatory process. *Environ. Sci. Policy*, **107**, 66-79, doi:10.1016/j.envsci.2020.02.020.
 - Craparo, A. C. W. et al., 2015: Coffea arabica yields decline in Tanzania due to climate change: Global implications. *Agric. For. Meteorol*, **207**, 1-10, doi:10.1016/j.agrformet.2015.03.005.
 - Crespo-Perez, V. et al., 2015: Changes in the distribution of multispecies pest assemblages affect levels of crop damage in warming tropical Andes. *Glob Chang Biol*, **21**(1), 82-96, doi:10.1111/gcb.12656.
 - Cristina Rulli, M. and P. D'Odorico, 2014: Food appropriation through large scale land acquisitions. *Environ. Res. Lett.*, **9**(6), doi:10.1088/1748-9326/9/6/064030.
 - Cross, J. N. et al., 2019: Building the knowledge-to-action pipeline in North America: connecting ocean acidification research and actionable decision support. *Front. Mar. Sci.*, **6**, 356, doi:10.3389/fmars.2019.00356.
 - Crous-Duran, J. et al., 2019: Assessing food sustainable intensification potential of agroforestry using a carbon balance method. *iForest Biogeosciences For.*, **12**(1), 85-91, doi:10.3832/ifor2578-011.
 - Cubins, J. A. et al., 2019: Management of pennycress as a winter annual cash cover crop. A review. *Agron. Sustain. Dev.*, 39(5), 1-11, doi:10.1007/S13593-019-0592-0.
 - Cuccia, C. et al., 2014: Phenological model performance to warmer conditions: application to Pinot noir in Burgundy. *Oeno One*, **48**(3), doi:10.20870/oeno-one.2014.48.3.1572.
 - Cummings, V. J. et al., 2019: Effect of reduced pH on physiology and shell integrity of juvenile Haliotis iris (paua) from New Zealand. *PeerJ*, 7(9), e7670, doi:10.7717/peerj.7670.
 - Cunsolo Willox, A. et al., 2012: "From this place and of this place:" climate change, sense of place, and health in Nunatsiavut, Canada. *Soc. Sci. Med.*, **75**(3), 538-547, doi:10.1016/j.socscimed.2012.03.043.
 - Curtis, P. G. et al., 2018: Classifying drivers of global forest loss. *Science*, **361**(6407), 1108-1111, doi:10.1126/science.aau3445.
- Custódio, M., S. Villasante, R. Calado and A. I. Lillebø, 2020: Valuation of ecosystem services to promote sustainable aquaculture practices. *Rev. Aquac.*, **12**(1), 392-405, doi:10.1111/raq.12324.
- D'agata, S. et al., 2020: Multiscale determinants of social adaptive capacity in small-scale fishing communities. *Environ. Sci. Policy*, **108**, 56-66, doi:10.1016/j.envsci.2020.03.006.
- D'Annolfo, R., B. Gemmill-Herren, B. Graeub and L. A. Garibaldi, 2017: A review of social and economic performance of agroecology. *Int. J. Agric. Sustain.*, **15**(6), 632-644, doi:10.1080/14735903.2017.1398123.
- D'Odorico, P. et al., 2018: The global food-energy-water nexus. *Rev. Geophys.*, **56**(3), 456-531, doi:10.1029/2017rg000591.

- D'Odorico, P., M. C. Rulli, J. Dell'Angelo and K. F. Davis, 2017: New frontiers of land and water commodification: socio-environmental controversies of large-scale land acquisitions. *Land Degrad Dev*, **28**(7), 2234-2244, doi:10.1002/ldr.2750.
 - da Fonseca de Oliveira, A. C. et al., 2019: Impacts on performance of growing-finishing pigs under heat stress conditions: a meta-analysis. *Vet. Res. Commun.*, **43**(1), 37-43, doi:10.1007/s11259-018-9741-1.
 - Dabbadie, L. et al., 2018: Effects of climate change on aquaculture: drivers, impacts and policies. In: *Impacts of Climate Change on Fisheries and Aquaculture: Synthesis of Current Knowledge, Adaptation and Mitigation Options*. [Barange, M., T. Bahri, M. C. M. Beveridge, K. L. Cochrane, S. Funge-Smith and F. Poulain (eds.)]. Food and Agriculture Organization of the United Nations,, Rome, Italy, pp. 449-463. ISBN 9789251306079.
 - Daftary-Steel, S., H. Herrera and C. M. Porter, 2015: The unattainable trifecta of urban agriculture. *Journal of Agriculture Food Systems and Community Development*, **6**(1), 19-32, doi:10.5304/jafscd.2015.061.014.
 - Dainese, M. et al., 2019: A global synthesis reveals biodiversity-mediated benefits for crop production. *Sci Adv*, **5**(10), eaax0121, doi:10.1126/sciadv.aax0121.
 - Dalberg, A., 2019: The Digitalisation of African Agriculture Report 2018 2019. The Netherlands.
 - Daliakopoulos, I. N. et al., 2016: The threat of soil salinity: a European scale review. *Sci. Total Environ.*, **573**, 727-739, doi:10.1016/j.scitotenv.2016.08.177.
 - Dalin, C., Y. Wada, T. Kastner and M. J. Puma, 2017: Groundwater depletion embedded in international food trade. *Nature*, **543**(7647), 700-704, doi:10.1038/nature21403.
 - Dalu, T., R. J. Wasserman and M. T. B. Dalu, 2017: Agricultural intensification and drought frequency increases may have landscape-level consequences for ephemeral ecosystems. *Global Change Biol.*, **23**(3), 983-985, doi:10.1111/gcb.13549.
 - Daron, J. et al., 2021: Integrating seasonal climate forecasts into adaptive social protection in the Sahel. *Clim. Dev.*, **13**(6), 543-550, doi:10.1080/17565529.2020.1825920.
 - Darrouzet-Nardi, e. a., 2016: Child dietary quality in rural Nepal: effectiveness of a community-led development initiative. *Food Policy*, **61**, 185-197.
 - Daryanto, S., L. X. Wang and P. A. Jacinthe, 2017: Global synthesis of drought effects on cereal, legume, tuber and root crops production: a review. *Agric. Water Manage.*, **179**, 18-33, doi:10.1016/j.agwat.2016.04.022.
 - Das, I. et al., 2020: Effects of climate change and management policies on marine fisheries productivity in the north-east coast of India. *Sci. Total Environ.*, **724**, 138082, doi:10.1016/j.scitotenv.2020.138082.
 - Das, M., V. Jain and S. K. Malhotra, 2016a: Impact of climate change on medicinal and aromatic plants: Review. *Indian J. Agric. Sci.*, **86**(11), 1375-1382.
 - Das, R. et al., 2016b: Impact of heat stress on health and performance of dairy animals: a review. *Vet World*, 9(3), 260-268, doi:10.14202/vetworld.2016.260-268.
 - Dasgupta, P. et al., 2014: Rural Areas. In: Climate Change 2014: Impacts, Adaptation, and Vulnerability.

 Part A: Global and Sectoral Aspects. Contribution of Working Group II to the Fifth Assessment
 Report of the Intergovernmental Panel on Climate Change [Field, C. B., V. R. Barros, D. J. Dokken,
 K. J. Mach, M. D. Mastrandrea, T. E. Bilir, M. Chatterjee, K. L. Ebi, Y. O. Estrada, R. C. Genova,
 B. Girma, E. S. Kissel, A. N. Levy, S. MacCracken, P. R. Mastrandrea and L. L. White (eds.)].

 Cambridge University Press, Cambridge, United Kingdom, and New York, NY, USA, pp. 613-657.
 ISBN 9781107058071.
 - Datta, S. et al., 2018: Aquaponics: a green and sustainable eco-tech for environmental cum economic benefits through integration of fish and edible crop cultivation. In: *Wastewater Management Through Aquaculture* [Jana, B. B., R. N. Mandal and P. Jayasankar (eds.)]. Springer Nature, Singapore, Singapore, pp. 207-224. ISBN 9789811072475.
 - Dauber, J. and S. Miyake, 2016: To integrate or to segregate food crop and energy crop cultivation at the landscape scale? Perspectives on biodiversity conservation in agriculture in Europe. *Energy, Sustainability and Society*, **6**(1), 25-25, doi:10.1186/s13705-016-0089-5.
 - Daugstad, K., K. Rønningen and B. Skar, 2006: Agriculture as an upholder of cultural heritage? Conceptualizations and value judgements—a Norwegian perspective in international context. *J. Rural Stud.*, **22**(1), 67-81, doi:10.1016/j.jrurstud.2005.06.002.
- Dave, D. and W. Routray, 2018: Current scenario of Canadian fishery and corresponding underutilized species and fishery byproducts: a potential source of omega-3 fatty acids. *J. Clean. Prod.*, **180**, 617-641, doi:10.1016/j.jclepro.2018.01.091.

18

19

22

23

24

25

26

27

28

29

30

31

32

33

34

35

36

37

38

39

40

41

42

43

44

45

46

47

48 49

50

- David, A. T., J. E. Asarian and F. K. Lake, 2018: Wildfire Smoke Cools Summer River and Stream Water Temperatures. *Water Resources Research*, **54**(10), 7273-7290, doi:10.1029/2018wr022964.
- Davis, H. et al., 2017: The economic potential of fruit trees as shade in blue mountain coffee agroecosystems of the Yallahs River watershed, Jamaica W.I. *Agroforestry Systems*, **93**(2), 581-589, doi:10.1007/s10457-017-0152-z.
- Davis, K. F., P. D'Odorico and M. C. Rulli, 2014: Land grabbing: a preliminary quantification of economic impacts on rural livelihoods. *Population and Environment*, **36**(2), 180-192, doi:10.1007/s1111-014-0215-2.
- Davis, K. F., S. Downs and J. A. Gephart, 2021: Towards food supply chain resilience to environmental shocks. *Nat. Food*, **2**(1), 54-65, doi:10.1038/s43016-020-00196-3.
- Davis, K. F. et al., 2020: Tropical forest loss enhanced by large-scale land acquisitions. *Nat. Geosci.*, **13**(7), 482-488, doi:10.1038/s41561-020-0592-3.
- Davis, K. F., M. C. Rulli and P. D'Odorico, 2015a: The global land rush and climate change. *Earth's Future*, **3**(8), 298-311, doi:10.1002/2014EF000281.
- Davis, K. F. et al., 2015b: Accelerated deforestation driven by large-scale land acquisitions in Cambodia. Nat. Geosci., **8**(10), 772-+, doi:10.1038/Ngeo2540.
 - Davis, K. T. et al., 2019: Wildfires and climate change push low-elevation forests across a critical climate threshold for tree regeneration. *Proc Natl Acad Sci U S A*, **116**(13), 6193-6198, doi:10.1073/pnas.1815107116.
- Davis, M., 2001: Late Victorian Holocausts: El Niño Famines and the Making of the Third World. Verso, London, United Kingdom, and Brooklyn, NY, USA. ISBN 9781781680612.
 - Day, E. et al., 2019: Upholding labour productivity under climate change: an assessment of adaptation options. *Clim Policy*, **19**(3), 367-385, doi:10.1080/14693062.2018.1517640.
 - Dayamba, D. S. et al., 2018: Assessment of the use of participatory integrated climate services for agriculture (PICSA) approach by farmers to manage climate risk in Mali and Senegal. *Clim. Serv.*, **12**, 27-35, doi:10.1016/j.cliser.2018.07.003.
 - de Albuquerque Nunes, P. A. et al., 2021: Livestock integration into soybean systems improves long-term system stability and profits without compromising crop yields. *Sci. Rep.*, **11**(1), 1649, doi:10.1038/s41598-021-81270-z.
 - de Amorim, W. S. et al., 2018: The nexus between water, energy, and food in the context of the global risks: an analysis of the interactions between food, water, and energy security. *Environ. Impact Assess. Rev.*, **72**, 1-11, doi:10.1016/j.eiar.2018.05,002.
 - de Boer, H. J. and C. Cotingting, 2014: Medicinal plants for women's healthcare in southeast Asia: a metaanalysis of their traditional use, chemical constituents, and pharmacology. *J. Ethnopharmacol.*, **151**(2), 747-767, doi:10.1016/j.jep.2013.11.030.
 - de Boer, I. J. M. and M. K. van Ittersum, 2018: *Circularity in Agricultural Production*. Wageningen University and Research,, 74 pp. Available at: https://library.wur.nl/WebQuery/wurpubs/fulltext/470625 (accessed 20/07/2021).
 - de Bruyn, J. et al., 2018: Does village chicken-keeping contribute to young children's diets and growth? A longitudinal observational study in rural Tanzania. *Nutrients*, **10**(11), 1799, doi:10.3390/nu10111799.
 - de Coninck, H. et al., 2018: Strengthening and Implementing the Global Response. In: Global Warming of 1.5°C. An IPCC Special Report on the impacts of global warming of 1.5°C above pre-industrial levels and related global greenhouse gas emission pathways, in the context of strengthening the global response to the threat of climate change, sustainable development, and efforts to eradicate poverty [Masson-Delmotte, V., P. Zhai, H. O. Pörtner, D. Roberts, J. Skea, P. R. Shukla, A. Pirani, W. Moufouma-Okia, C. Péan, R. Pidcock, S. Connors, J. B. R. Matthews, Y. Chen, X. Zhou, M. I. Gomis, E. Lonnoy, T. Maycock, M. Tignor and T. Waterfield (eds.)], pp. In press. ISBN 9789291691517.
 - De Frenne, P. et al., 2013: Microclimate moderates plant responses to macroclimate warming. *Proc Natl Acad Sci U S A*, **110**(46), 18561-18565, doi:10.1073/pnas.1311190110.
- de Leeuw, J. et al., 2020: The pastoral farming system: balancing between tradition and transition. In:

 Farming Systems and Food Security in Africa: Priorities for Science and Policy under Global

 Change [Dixon, J., D. P. Garrity, J.-M. Boffa, T. O. Williams, T. Amede, C. Auricht, R. Lott and G.

 Mburathi (eds.)]. Routledge, Oxon, United Kingdom, and New York, NY, USA, pp. 318-353. ISBN 9781138963351.

7

8

9

10

11

12

13

14

15

16

17

20

21

22

23

24

25

26

27

28

29

30 31

32

33

34

35

36

37

38

39

40

41

42

43

44

48 49

53

- de Lima, C. Z. et al., 2021: Heat stress on agricultural workers exacerbates crop impacts of climate change.

 Environ. Res. Lett., 16(4), 044020, doi:10.1088/1748-9326/abeb9f.
- de Melo, C. M. R., E. Durland and C. Langdon, 2016: Improvements in desirable traits of the Pacific oyster,
 Crassostrea gigas, as a result of five generations of selection on the West Coast, USA. *Aquaculture*,
 460, 105-115, doi:10.1016/j.aquaculture.2016.04.017.
 - de Miguel, Á., A. Y. Hoekstra and E. García-Calvo, 2015: Sustainability of the water footprint of the Spanish pork industry. *Ecol. Indic.*, **57**, 465-474, doi:10.1016/j.ecolind.2015.05.023.
 - de Sousa, K. et al., 2019: The future of coffee and cocoa agroforestry in a warmer Mesoamerica. *Sci Rep*, 9(1), 8828, doi:10.1038/s41598-019-45491-7.
 - de Vries, F. T. et al., 2020: Harnessing rhizosphere microbiomes for drought-resilient crop production. *Science*, **368**(6488), 270-274, doi:10.1126/science.aaz5192.
 - De Zeeuw, H., R. Van Veenhuizen and M. Dubbeling, 2011: The role of urban agriculture in building resilient cities in developing countries. *J. Agric. Sci.*, **149**(S1), 153-163, doi:10.1017/s0021859610001279.
 - Deb, J. C., S. Phinn, N. Butt and C. A. McAlpine, 2018: Climate change impacts on tropical forests: identifying risks for tropical Asia. *Journal of Tropical Forest Science*, **30**(2), 182-194, doi:10.26525/jtfs2018.30.2.182194.
- DeBano, S. J. et al., 2016: Interactive influences of climate change and agriculture on aquatic habitat in a Pacific Northwestern watershed. *Ecosphere*, 7(6), e01357, doi:10.1002/ecs2.1357.
 - Debonne, N., J. van Vliet and P. Verburg, 2019: Future governance options for large-scale land acquisition in Cambodia: Impacts on tree cover and tiger landscapes. *Environ Sci Policy*, **94**(December 2018), 9-19, doi:10.1016/j.envsci.2018.12.031.
 - Deeb, R. et al., 2018: Impact of climate change on Vibrio vulnificus abundance and exposure risk. *Estuaries Coasts*, **41**(8), 2289-2303, doi:10.1007/s12237-018-0424-5.
 - Degani, E. et al., 2019: Crop rotations in a climate change scenario: short-term effects of crop diversity on resilience and ecosystem service provision under drought. *Agriculture, Ecosystems & Environment*, **285**, 106625, doi:10.1016/j.agee.2019.106625.
 - Dégremont, L. et al., 2015a: New insight for the genetic evaluation of resistance to ostreid herpesvirus infection, a worldwide disease, in Crassostrea gigas. *PLoS One*, **10**(6), e0127917, doi:10.1371/journal.pone.0127917.

 Dégremont, L., M. Nourry and E. Maurouard, 2015b: Mass selection for survival and resistance to OsHV-1
 - Dégremont, L., M. Nourry and E. Maurouard, 2015b: Mass selection for survival and resistance to OsHV-1 infection in Crassostrea gigas spat in field conditions: response to selection after four generations. *Aquaculture*, **446**, 111-121, doi:10.1016/j.aquaculture.2015.04.029.
 - Dehm, J., 2016: Indigenous peoples and REDD+ safeguards: rights as resistance or as disciplinary inclusion in the green economy? *J. Hum. Rights Environ.*, 7(2), 170-217, doi:10.4337/jhre.2016.02.01.
 - del Pozo, A. et al., 2019: Climate change impacts and adaptation strategies of agriculture in Mediterranean-climate regions (MCRs). *Sustainability*, **11**(10), 2769-2769, doi:10.3390/su11102769.
 - Delang, C. O., 2006: Not just minor forest products: the economic rationale for the consumption of wild food plants by subsistence farmers. *Ecol. Econ.*, **59**(1), 64-73, doi:10.1016/j.ecolecon.2005.10.006.
 - Delcour, I., P. Spanoghe and M. Uyttendaele, 2015: Literature review: impact of climate change on pesticide use. *Food Res. Int.*, **68**, 7-15, doi:10.1016/j.foodres.2014.09.030.
 - Delesalle, V. A. and S. Blum, 1994: Variation in germination and survival among families of Sagittaria-Latifolia in response to salinity and temperature. *Int. J. Plant Sci.*, **155**(2), 187-195, doi:Doi 10.1086/297158.
- Dell'Angelo, J., P. D'Odorico and M. C. Rulli, 2017: Threats to sustainable development posed by land and water grabbing. *Curr. Opin. Environ. Sustain.*, **26-27**(June), 120-128, doi:10.1016/j.cosust.2017.07.007.
 - Dell'Angelo, J., M. C. Rulli and P. D'Odorico, 2018: The global water grabbing syndrome. *Ecol. Econ.*, **143**, 276-285, doi:10.1016/j.ecolecon.2017.06.033.
- Dell'Angelo, J., P. D'Odorico, M. C. Rulli and P. Marchand, 2016: The Tragedy of the Grabbed Commons:
 Coercion and Dispossession in the Global Land Rush. *World Dev.*, **xx**,
 doi:10.1016/j.worlddev.2016.11.005.
 - Dell'Angelo, J. et al., 2021: Commons grabbing and agribusiness: Violence, resistance and social mobilization. *Ecol. Econ.*, **184**, 107004-107004, doi:10.1016/j.ecolecon.2021.107004.
- Dellar, M., C. F. E. Topp, G. Banos and E. Wall, 2018: A meta-analysis on the effects of climate change on the yield and quality of European pastures. *Agric. Ecosyst. Environ.*, **265**, 413-420, doi:10.1016/j.agee.2018.06.029.

7

8

9

10

11

12

21

22

23

24

25

26

27

28

29

30

38

39

40

41

42

43

44

45

- DeLonge, M. S., A. Miles and L. Carlisle, 2016: Investing in the transition to sustainable agriculture. *Environ. Sci. Policy*, **55**, 266-273, doi:10.1016/j.envsci.2015.09.013.
- Delzeit, R., F. Zabel, C. Meyer and T. Václavík, 2017: Addressing future trade-offs between biodiversity and cropland expansion to improve food security. *Reg. Environ. Change*, **17**(5), 1429-1441, doi:10.1007/s10113-016-0927-1.
 - Demeke, M. et al., 2017: Linking Farm Diversification to Household Diet Diversification: Evidence from a Sample of Kenyan Ultrapoor Farmers. ESA Working Paper, Food and Agriculture Organisation of the United Nations,, Rome, Italy, 27 pp. Available at: http://www.fao.org/3/i6852e/i6852e.pdf (accessed 22/07/2021).
 - Dempewolf, H. et al., 2014: Adapting Agriculture to Climate Change: A Global Initiative to Collect, Conserve, and Use Crop Wild Relatives. *Agroecol. Sustain. Food Syst.*, **38**(4), 369-377, doi:10.1080/21683565.2013.870629.
- Denton, F., T.J. Wilbanks, A.C. Abeysinghe, I. Burton, Q. Gao, M.C. Lemos, T. Masui, K.L. O'Brien, and 13 K. Warner, 2014: Climate-resilient pathways: adaptation, mitigation, and sustainable development. 14 In: Climate Change 2014: Impacts, Adaptation, and Vulnerability. Part A: Global and Sectoral 15 Aspects. Contribution of Working Group II to the Fifth Assessment Report of the Intergovernmental 16 Panel on Climate Change [Field, C. B., V.R. Barros, D.J. Dokken, K.J. Mach, M.D. Mastrandrea, 17 T.E. Bilir, M. Chatterjee, K.L. Ebi, Y.O. Estrada, R.C. Genova, B. Girma, E.S. Kissel, A.N. Levy, S. 18 MacCracken, P.R. Mastrandrea, and L.L. White (ed.)]. Cambridge University Press, Cambridge, 19 United Kingdom and New York, NY, USA, pp. 1101-1131. 20
 - Department of Environmental Affairs, 2016: *South Africa National Adaptation Strategy (draft)*. Department of Environmental Affairs, Republic of South Africa, 122 pp. Available at: <Go to WoS>://WOS:000423707600003 (accessed 15/06/2021).
 - Derner, J. et al., 2018: Vulnerability of grazing and confined livestock in the Northern Great Plains to projected mid- and late-twenty-first century climate. *Clim. Change*, **146**(1-2), 19-32, doi:10.1007/s10584-017-2029-6.
 - Deryng, D. et al., 2016: Regional disparities in the beneficial effects of rising CO 2 concentrations on crop water productivity. *Nat. Clim. Change*, **6**(8), 786, doi:10.1038/nclimate2995.
 - Des, M. et al., 2020: How can ocean warming at the NW Iberian Peninsula affect mussel aquaculture? *Sci. Total Environ.*, **709**, 136117, doi:10.1016/j.scitotenv.2019.136117.
- Descheemaeker, K. et al., 2018: Effects of climate change and adaptation on the livestock component of mixed farming systems: a modelling study from semi-arid Zimbabwe. *Agric. Syst.*, **159**, 282-295, doi:10.1016/j.agsy.2017.05.004.
- Deur, D., A. Dick, K. Recalma-Clutesi and N. J. Turner, 2015: Kwakwaka'wakw "clam gardens". *Hum. Ecol.*, **43**(2), 201-212.
- Deutsch, C. A. et al., 2018: Increase in crop losses to insect pests in a warming climate. *Science*, **361**(6405), 916-919, doi:10.1126/science.aat3466.
 - Dhakal, B. and R. R. Kattel, 2019: Effects of global changes on ecosystems services of multiple natural resources in mountain agricultural landscapes. *Sci. Total Environ.*, **676**, 665-682, doi:10.1016/j.scitotenv.2019.04.276.
 - Dhyani, A., R. Kadaverugu, B. P. Nautiyal and M. C. Nautiyal, 2021: Predicting the potential distribution of a critically endangered medicinal plant Lilium polyphyllum in Indian Western Himalayan Region. *Reg. Environ. Change*, **21**(2), 30, doi:10.1007/s10113-021-01763-5.
 - Di Leo, N., F. J. Escobedo and M. Dubbeling, 2016: The role of urban green infrastructure in mitigating land surface temperature in Bobo-Dioulasso, Burkina Faso. *Environment, Development and Sustainability*, **18**(2), 373-392, doi:10.1007/s10668-015-9653-y.
- Diacono, M. et al., 2017: Agro-ecology for potential adaptation of horticultural systems to climate change: agronomic and energetic performance evaluation. *Agronomy*, 7(2), 35, doi:10.3390/agronomy7020035.
- Diaz, D. and F. Moore, 2017: Quantifying the economic risks of climate change. *Nat. Clim. Change*, **7**(11), 774-782, doi:10.1038/nclimate3411.
- Diekert, F. K. and E. Nieminen, 2017: International fisheries agreements with a shifting stock. *Dyn. Games*Appl., 7(2), 185-211, doi:10.1007/s13235-016-0184-4.
- Ding, Q., X. J. Chen, R. Hilborn and Y. Chen, 2017: Vulnerability to impacts of climate change on marine fisheries and food security. *Mar. Policy*, **83**, 55-61, doi:10.1016/j.marpol.2017.05.011.
- Directorate-General for Research Innovation, 2018: Sustainable & circular bioeconomy, the European way Outcome report. Brussels.

5

6

7

14

15

16

17

18

19

20

21

22

23

24

25

26

27

28

29

30

31

32

33

34

35

36

37

38

39

40

41

42

43

44

45

46

47

48

49

50

- DiTomaso, J. M., T. A. Monaco, J. J. James and J. Firn, 2017: Invasive Plant Species and Novel Rangeland Systems. In: *Rangeland Systems: Processes, Management and Challenges* [Briske, D. D. (ed.)]. Springer International Publishing, Cham, pp. 429-465. ISBN 978-3-319-46709-2.
 - Djoudi, H., M. Brockhaus and B. Locatelli, 2013: Once there was a lake: vulnerability to environmental changes in northern Mali. *Reg. Environ. Change*, **13**(3), 493-508, doi:10.1007/s10113-011-0262-5.
 - Dobardzic, S. et al., 2019: 2019 State of Climate Services: Agriculture and Food Security. World Meteorological Organization (WMO), Geneva, Switzerland, 44 pp. ISBN 9789263112422.
- Doblas-Reyes, F. J. et al., 2021: Linking Global to Regional Climate Change. In: Climate Change 2021: The

 Physical Science Basis. Contribution of Working Group I to the Sixth Assessment Report of the

 Intergovernmental Panel on Climate Chang [Masson-Delmotte, V., P. Zhai, A. Pirani, S. L.

 Connors, C. Péan, S. Berger, N. Caud, Y. Chen, L. Goldfarb, M. I. Gomis, M. Huang, K. Leitzell, E.

 Lonnoy, J. B. R. Matthews, T. K. Maycock, T. Waterfield, O. Yelekçi, R. Yu and B. Zhou (eds.)].

 Cambridge University Press.
 - Doddabasawa, B. M. Chittapur and M. M. Murthy, 2018: Traditional agroforestry systems and biodiversity conservation. *Bangladesh Journal of Botany*, **47**(4), 927-935, doi:10.3329/bjb.v47i4.47388.
 - Doelman, J. C. et al., 2018: Exploring SSP land-use dynamics using the IMAGE model: regional and gridded scenarios of land-use change and land-based climate change mitigation. *Glob. Environ. Change*, **48**, 119-135, doi:10.1016/j.gloenvcha.2017.11.014.
 - Doetterl, S. et al., 2015: Soil carbon storage controlled by interactions between geochemistry and climate. *Nat. Geosci.*, **8**(10), 780-783, doi:10.1038/Ngeo2516.
 - Doherty, E. et al., 2021: A discrete choice experiment exploring farmer preferences for insurance against extreme weather events. *J. Environ. Manag.*, **290**, 112607, doi:10.1016/j.jenvman.2021.112607.
 - Doherty, R. M. et al., 2010: Implications of future climate and atmospheric CO2content for regional biogeochemistry, biogeography and ecosystem services across East Africa. *Global Change Biol.*, **16**(2), 617-640, doi:10.1111/j.1365-2486.2009.01997.x.
 - Donatti, C. I. et al., 2019: Vulnerability of smallholder farmers to climate change in Central America and Mexico: current knowledge and research gaps. *Clim. Dev.*, **11**(3), 264-286, doi:10.1080/17565529.2018.1442796.
 - Doney, S. C., D. S. Busch, S. R. Cooley and K. J. Kroeker, 2020: The Impacts of Ocean Acidification on Marine Ecosystems and Reliant Human Communities. *Annual Review of Environment and Resources*, **45**(1), 83-112, doi:10.1146/annurev-environ-012320-083019.
 - Dong, Z. Q. et al., 2018: A quantitative method for risk assessment of agriculture due to climate change. *Theoretical and Applied Climatology*, **131**(1-2), 653-659, doi:10.1007/s00704-016-1988-2.
 - Dono, G. et al., 2016: Winners and losers from climate change in agriculture: insights from a case study in the Mediterranean basin. *Agric. Syst.*, **147**, 65-75, doi:10.1016/j.agsy.2016.05.013.
 - Doody, D. G., C. A. Augustenborg, P. J. A. Withers and S. Crosse, 2015: A systematic map protocol: what evidence exists to link agricultural practices with ecological impacts for Irish waterbodies? *Environ. Evid.*, 4(1), 14, doi:10.1186/s13750-015-0040-9.
 - Dop, M. C. et al., 2020: Identification and frequency of consumption of wild edible plants over a year in central Tunisia: a mixed-methods approach. *Public Health Nutr*, **23**(5), 782-794, doi:10.1017/S1368980019003409.
 - Dotchamou, F. T., G. Atindogbe, A. I. Sode and H. N. Fonton, 2016: Density and spatial distribution of Parkia biglobosa pattern in Benin under climate change. *Journal of Agriculture and Environment for International Development*, **110**, doi:10.12895/jaeid.20161.447.
 - Douhard, M. et al., 2016: The influence of weather conditions during gestation on life histories in a wild Arctic ungulate. *Proc Biol Sci*, **283**(1841), 20161760, doi:10.1098/rspb.2016.1760.
 - Dounias, E. and M. Ichikawa, 2017: Seasonal Bushmeat Hunger in the Congo Basin. *EcoHealth*, **14**(3), 575-590, doi:10.1007/s10393-017-1252-y.
 - Dounias, E., A. Selzner, M. Koizumi and P. Levang, 2007: From sago to rice, from forest to town: the consequences of sedentarization for the nutritional ecology of Punan former hunter-gatherers of Borneo. *Food Nutr Bull*, **28**(2 Suppl), S294-S302, doi:10.1177/15648265070282S208.
- Dovie, D. B. K., 2017: A communication framework for climatic risk and enhanced green growth in the eastern coast of Ghana. *Land Use Policy*, **62**, 326-336, doi:10.1016/j.landusepol.2017.01.008.
- Dowd-Uribe, B., 2014: Engineering yields and inequality? How institutions and agro-ecology shape Bt cotton outcomes in Burkina Faso. *Geoforum*, **53**, 161-171.
- Dowd-Uribe, B. and M. A. Schnurr, 2016: Briefing: Burkina Faso's reversal on genetically modified cotton and the implications for African Affairs, 115(458), 161-172, doi:10.1093/afraf/adv063.

- Downing, A. and A. Cuerrier, 2011: A synthesis of the impacts of climate change on the First Nations and Inuit of Canada. *Indian. J. Tradit. Knowl.*, **10**(1), 57-70.
- Doyle, J. T., M. H. Redsteer and M. J. Eggers, 2013: Exploring effects of climate change on Northern Plains
 American Indian health. In: *Climate Change and Indigenous Peoples in the United States: Impacts,*Experiences and Actions [Maldonado, J. K., B. Colombi and R. Pandya (eds.)]. Springer, Cham,
 Switzerland, Heidelberg, Germany, New York, NY, USA, Dordrecht, The Netherlands, London,
 United Kingdom, pp. 135-147. ISBN 9783319052656.
 - Doyle, L., L. Oliver and C. Whitworth, 2018: Design of a climate smart farming system in East Africa. In: *GHTC 2018 IEEE Global Humanitarian Technology Conference*, 18 21 October 2018, San Jose, CA, USA, Institute of Electrical and Electronics Engineers Xplore, Piscataway, NJ, USA, pp. 1 6, doi:10.1109/GHTC.2018.8601553.
 - Drag, D. W. et al., 2020: Soybean photosynthetic and biomass responses to carbon dioxide concentrations ranging from pre-industrial to the distant future. *J. Exp. Bot.*, **71**(12), 3690-3700.
 - Dressler, G. et al., 2019: Polarization in (post)nomadic resource use in Eastern Morocco: insights using a multi-agent simulation model. *Reg. Environ. Change*, **19**(2), 489-500, doi:10.1007/s10113-018-1412-9.
 - Drewry, J. L. et al., 2019: Assessment of digital technology adoption and access barriers among crop, dairy and livestock producers in Wisconsin. *Comput. Electron. Agric.*, **165**, 104960, doi:10.1016/j.compag.2019.104960.
 - Du, B. Z., L. Zhen, H. M. Yan and R. de Groot, 2016: Effects of government grassland conservation policy on household livelihoods and dependence on local grasslands: evidence from Inner Mongolia, China. *Sustainability*, **8**(12), 1314, doi:10.3390/su8121314.
 - Du, Z. et al., 2021: Exploring microbial community structure and metabolic gene clusters during silage fermentation of paper mulberry, a high-protein woody plant. *Anim. Feed Sci. Technol.*, **275**, 114766-114766, doi:10.1016/j.anifeedsci.2020.114766.
 - Dua, V. K. et al., 2013: Impact of climate change on potato productivity in Punjab a simulation study. *Curr. Sci.*, **105**(6), 787-794, doi:10.2307/24097516.
 - Dubbeling, M., 2015: Integrating Urban Agriculture and Forestry into Climate Change Action Plans: Lessons from Western Province, Sri Lanka and Rosario, Argentina. Resource Centers on Urban Agriculture & Food Security Foundation,, 18 pp. Available at: https://cdkn.org/wp-content/uploads/2015/02/SriLanka_Argentina_BackgroundPaper_FINAL_WEB.pdf (accessed 22/07/2021).
 - Dubbeling, M. et al., 2017: Assessing and planning sustainable city region food systems: insights from two Latin American Cities. *Sustainability*, **9**(8), 1455, doi:10.3390/su9081455.
 - Dubey, S. K. et al., 2017: Farmers' perceptions of climate change, impacts on freshwater aquaculture and adaptation strategies in climatic change hotspots: a case of the Indian Sundarban delta. *Environ. Dev.*, **21**, 38-51, doi:10.1016/j.envdev.2016.12.002.
 - Dubois, M. J. et al., 2019: Integrating fish into irrigation infrastructure projects in Myanmar: rice-fish what if...? *Marine and Freshwater Research*, **70**(9), 1229-1240, doi:10.1071/MF19182.
 - Dumas, S. E., L. Kassa, S. L. Young and A. J. Travis, 2018: Examining the association between livestock ownership typologies and child nutrition in the Luangwa Valley, Zambia. *PLoS One*, **13**(2), e0191339, doi:10.1371/journal.pone.0191339.
 - Dunlap, A. and J. Fairhead, 2014: The Militarisation and Marketisation of Nature: An Alternative Lens to 'Climate-Conflict'. *Geopolitics*, **19**(4), 937-961, doi:10.1080/14650045.2014.964864.
 - Durland, E., G. Waldbusser and C. Langdon, 2019: Comparison of larval development in domesticated and naturalized stocks of the Pacific oyster Crassostrea gigas exposed to high pCO2 conditions. *Mar. Ecol. Prog. Ser.*, **621**, 107-125, doi:10.3354/meps12983.
 - Dury, S. et al. (eds.), 2019: *Food Systems at Risk: New Trends and Challenges*, FAO-CIRAD-European Commission, Rome, Italy, Montpellier, France, and Brussels, Belgium, 130 pp. ISBN 9782876147515.
 - Duveneck, M. J. and R. M. Scheller, 2015: Climate-suitable planting as a strategy for maintaining forest productivity and functional diversity. *Ecol. Appl.*, **25**(6), 1653-1668, doi:10.1890/14-0738.1.
- Dyngeland, C., J. A. Oldekop and K. L. Evans, 2020: Assessing multidimensional sustainability: Lessons from Brazil's social protection programs. *Proceedings of the National Academy of Sciences*, **117**(34), 20511--20519, doi:10.1073/pnas.1920998117.
- Eastin, J., 2018: Climate change and gender equality in developing states. *World Dev.*, **107**, 289-305, doi:10.1016/j.worlddev.2018.02.021.

5

6

7

8

9

10

11

12

13

14

15

27

28

29

30

31

32

33

34

35

36

37

38

39

40

41

42

43

44

45

46

47

56

- EAT-LANCET, 2019: Healthy Diets from Sustainable Food Systems. Summary Report of the EAT-Lancet
 Commission., Lancet, 32 pp. Available at: https://eatforum.org/content/uploads/2019/01/EAT-Lancet Commission Summary Report.pdf (accessed 22/07/2021).
 - Ebert, A. W., 2017: Vegetable Production, Diseases, and Climate Change. In: *World Agricultural Resources and Food Security: International Food Security* [Schmitz, A., P. L. Kennedy and T. G. Schmitz (eds.)]. Emerald, Bingley, United Kingdom, pp. 103-124. ISBN 9781787145160.
 - Ebhuoma, E. and D. Simatele, 2017: Defying the odds: climate variability, asset adaptation and food security nexus in the Delta State of Nigeria. *Int. J. Disaster Risk Reduct.*, **21**, 231-242, doi:10.1016/j.ijdrr.2016.12.017.
 - Ebhuoma, E. E. et al., 2020: Subsistence farmers' differential vulnerability to drought in Mpumalanga province, South Africa: Under the political ecology spotlight. *Cogent Social Sciences*, **6**(1), 1792155-1792155, doi:10.1080/23311886.2020.1792155.
 - Ebi, K. L. and I. Loladze, 2019: Elevated atmospheric CO2 concentrations and climate change will affect our food's quality and quantity. *Lancet Planet. Health*, **3**(7), E283-E284, doi:10.1016/S2542-5196(19)30108-1.
- Economic Commission for Latin America and the Caribbean and Central American Agricultural Council of
 the Central American Integration System, 2013: Impactos Potenciales del Cambio Climático sobre
 los Granos Básicos en Centroamérica. Economic Commission for Latin America and the
 Caribbean,, Mexico City, Mexico, 137 pp. Available at:
 https://www.cepal.org/es/publicaciones/27171-impactos-potenciales-cambio-climatico-granosbasicos-centroamerica (accessed 17/08/2021).
- Economic Commission for Latin America and the Caribbean and C. A. A. C. o. t. C. A. I. System, 2014:

 Impactos Potenciales del Cambio Climático sobre el Café en Centroamérica. Economic

 Commission for Latin America and the Caribbean, México City, Mexico, 129 pp. Available at:

 https://www.cepal.org/es/publicaciones/37456-impactos-potenciales-cambio-climatico-cafe-centroamerica (accessed 17/08/2021).
 - Edwards, E. J., D. Unwin, R. Kilmister and M. Treeby, 2017: Multi-seasonal effects of warming and elevated CO2 on the physiology, growth and production of mature, field grown, Shiraz grapevines. *Oeno One*, **51**(2), 127-132, doi:10.20870/oeno-one.2016.0.0.1586.
 - Egli, L. et al., 2018: Winners and losers of national and global efforts to reconcile agricultural intensification and biodiversity conservation. *Glob Chang Biol*, **24**(5), 2212-2228, doi:10.1111/gcb.14076.
 - Eigenbrod, C. and N. Gruda, 2015: Urban vegetable for food security in cities. A review. *Agron. Sustain. Dev.*, **35**(2), 483-498, doi:10.1007/s13593-014-0273-y.
 - Ekstrom, J. A. et al., 2015: Vulnerability and adaptation of US shellfisheries to ocean acidification. *Nat. Clim. Change*, **5**(3), 207-214, doi:10.1038/Nclimate2508.
 - El-Essawy, H., P. Nasr and H. Sewilam, 2019: Aquaponics: a sustainable alternative to conventional agriculture in Egypt a pilot scale investigation. *Environ Sci Pollut Res Int*, **26**(16), 15872-15883, doi:10.1007/s11356-019-04970-0.
 - El Yaacoubi, A. et al., 2014: Global warming impact on floral phenology of fruit trees species in Mediterranean region. *Sci. Hortic.*, **180**, 243-253.
 - Elaswad, A. et al., 2018: Microinjection of CRISPR/Cas9 protein into channel catfish, Ictalurus punctatus, embryos for gene editing. *J Vis Exp*,(131), e56275, doi:10.3791/56275.
 - Elkin, C., A. Giuggiola, A. Rigling and H. Bugmann, 2015: Short- and long-term efficacy of forest thinning to mitigate drought impacts in mountain forests in the European Alps. *Ecol. Appl.*, **25**(4), 1083-1098, doi:10.1890/14-0690.1.
 - Elkin, C. et al., 2013: A 2 degrees C warmer world is not safe for ecosystem services in the European Alps. *Glob Chang Biol*, **19**(6), 1827-1840, doi:10.1111/gcb.12156.
- Ellis, N. R. and P. Tschakert, 2019: Triple-wins as pathways to transformation? A critical review. *Geoforum*, **103**, 167-170, doi:10.1016/j.geoforum.2018.12.006.
- Elmendorf, S. C. et al., 2012: Global assessment of experimental climate warming on tundra vegetation:
 heterogeneity over space and time. *Ecol. Lett.*, **15**(2), 164-175, doi:10.1111/j.14610248.2011.01716.x.
- Elmhirst, R., M. Siscawati, B. S. Basnett and D. Ekowati, 2017: Gender and generation in engagements with oil palm in East Kalimantan, Indonesia: insights from feminist political ecology. *J. Peasant Stud.*, 44(6), 1137-1159, doi:10.1080/03066150.2017.1337002.
 - Emmerson, M. et al., 2016: How agricultural intensification affects biodiversity and ecosystem services. In: *Large-Scale Ecology: Model Systems to Global Perspectives* [Dumbrell, A. J., R. L. Kordas and G.

- Woodward (eds.)]. Academic, London, United Kingdom, Oxford, United Kingdom, San Diego, CA, USA, and Cambridge, MA, USA, pp. 43-97. ISBN 9780081009352.
- Engler, C., 2020: Transboundary fisheries, climate change, and the ecosystem approach: taking stock of the international law and policy seascape. *Ecol. Soc.*, **25**(4), doi:10.5751/ES-11988-250443.
 - Englund, O. et al., 2020: Beneficial land use change: Strategic expansion of new biomass plantations can reduce environmental impacts from EU agriculture. *Global Environ. Change*, **60**, 101990-101990, doi:10.1016/j.gloenvcha.2019.101990.
 - Ensor, J. E. et al., 2016: Can community-based adaptation increase resilience? *Clim. Dev.*, **10**(2), 134-151, doi:10.1080/17565529.2016.1223595.
 - Erauskin-Extramiana, M. et al., 2019: Large-scale distribution of tuna species in a warming ocean. *Glob Chang Biol*, **25**(6), 2043-2060, doi:10.1111/gcb.14630.
 - Eriksen, C. and D. L. Hankins, 2014: The Retention, Revival, and Subjugation of Indigenous Fire Knowledge through Agency Fire Fighting in Eastern Australia and California. *Soc. Nat. Resour.*, **27**(12), 1288-1303, doi:10.1080/08941920.2014.918226.
 - Eriksen, S. et al., 2021: Adaptation interventions and their effect on vulnerability in developing countries: Help, hindrance or irrelevance? *World Dev.*, **141**, 105383-105383, doi:10.1016/j.worlddev.2020.105383.
 - Eriksen, S. H., L. K. Cramer, I. Vetrhus and P. Thornton, 2019: Can climate interventions open up space for transformation? Examining the case of climate-smart agriculture (CSA) in Uganda. *Front. Sustain. Food Syst.*, **3**, doi:10.3389/fsufs.2019.00111.
 - Espeland, E. K., L. Schreeg and L. M. Porensky, 2020: Managing risks related to climate variability in rangeland-based livestock production: what producer driven strategies are shared and prevalent across diverse dryland geographies? *J Environ Manage*, **255**, 109889, doi:10.1016/j.jenvman.2019.109889.
 - Estevez, P. et al., 2019: Emerging marine biotoxins in seafood from European coasts: incidence and analytical challenges. *Foods*, **8**(5), 149, doi:10.3390/foods8050149.
 - European Food Safety Authority et al., 2020: Climate change as a driver of emerging risks for food and feed safety, plant, animal health and nutritional quality. *EFSA Support. Publ.*, **17**(6), EN-1881, doi:10.2903/sp.efsa.2020.EN-1881.
 - European Food Safety Authority Panel on Plant Protection Products and their Residues et al., 2017: Scientific Opinion of the PPR Panel on the follow-up of the findings of the External Scientific Report 'Literature review of epidemiological studies linking exposure to pesticides and health effects'. *EFSA Journal*, **15**(10), e05007, doi:10.2903/j.efsa.2017.5007.
 - Evaristus, I., 2014: Global change and sustainable mountain tourism: the case of Mount Kenya. In: *Impact of Global Changes on Mountains: Responses and Adaptation* [Grover, V. I., A. Bordorf, J. Breuste, P. Chandra Tiwari and F. Witkowski Frangetto (eds.)]. CRC Press, Boca Raton, FL, USA, pp. 197-217. ISBN 9780429172915.
 - Eyring, V. et al., 2021: Human Influence on the Climate System. In: Climate Change 2021: The Physical Science Basis. Contribution of Working Group I to the Sixth Assessment Report of the Intergovernmental Panel on Climate Change [Masson-Delmotte, V., P. Zhai, A. Pirani, S. L. Connors, C. Péan, S. Berger, N. Caud, Y. Chen, L. Goldfarb, M. I. Gomis, M. Huang, K. Leitzell, E. Lonnoy, J. B. R. Matthews, T. K. Maycock, T. Waterfield, O. Yelekçi, R. Yu and B. Zhou (eds.)]. Cambridge University Press.
 - Eyssartier, C., A. H. Ladio and M. Lozada, 2011: Horticultural and gathering practices complement each other: a case study in a rural population of northwestern Patagonia. *Ecol. Food Nutr.*, **50**(5), 429-451, doi:10.1080/03670244.2011.604587.
 - Fa, J. E. et al., 2015: Disentangling the relative effects of bushmeat availability on human nutrition in central Africa. *Sci Rep*, **5**, 8168, doi:10.1038/srep08168.
 - Fabbri, S., S. I. Olsen and M. Owsianiak, 2018: Improving environmental performance of post-harvest supply chains of fruits and vegetables in Europe: potential contribution from ultrasonic humidification. *J. Clean. Prod.*, **182**, 16-26, doi:10.1016/j.jclepro.2018.01.157.
- Fader, M. et al., 2013: Spatial decoupling of agricultural production and consumption: quantifying
 dependences of countries on food imports due to domestic land and water constraints. *Environ. Res. Lett.*, **8**(1), 14046, doi:10.1088/1748-9326/8/1/014046.
- Fagundes, C. et al., 2020: Ecological costs of discrimination: racism, red cedar and resilience in farm bill conservation policy in Oklahoma. *Renew. Agric. Food Syst.*, **35**(4), 420--434, doi:10.1017/S1742170519000322.

- Fairbairn, M., 2014: 'Like gold with yield': evolving intersections between farmland and finance. *J. Peasant Stud.*, **41**(5), 777-795, doi:10.1080/03066150.2013.873977.
- Fairbairn, M., 2020: Fields of Gold: Financing the Global Land Rush. Cornell University Press.
- Fajinmi, O. O., O. Olarewaju and J. Van Staden, 2017: Traditional use of medicinal and aromatic plants in Africa. In: *Medicinal and Aromatic Plants of the World Africa* [Neffati, M., H. Najjaa and Á. Máthé (eds.)]. Springer Science + Business, Dordrecht , The Netherlands, pp. 61-76.
 - Falconer, L. et al., 2020a: The importance of calibrating climate change projections to local conditions at aquaculture sites. *Aquaculture*, **514**, 734487, doi:10.1016/j.aquaculture.2019.734487.
 - Falconer, L. et al., 2020b: Use of geographic information systems for aquaculture and recommendations for development of spatial tools. *Rev. Aquac.*, **12**(2), 664-677, doi:10.1111/raq.12345.
 - Falkenberg, L. J., C. A. Styan and J. N. Havenhand, 2019: Sperm motility of oysters from distinct populations differs in response to ocean acidification and freshening. *Sci Rep*, **9**(1), 7970, doi:10.1038/s41598-019-44321-0.
 - FAO, 2013: The Human Right to Adequate Food in the Global Strategic Framework for Food Security and Nutrition: A Global Consensus. Rome, 26-26 pp. Available at: http://www.fao.org/3/i3546e/i3546e.pdf.
 - FAO, 2014: State of the World's Forests: Enhancing the Socioeconomic Benefits from Forests. The State of the World, Food and Agriculture Organization of the United Nations,, Rome, Italy, 119 pp. ISBN 978925108269.
 - FAO, 2015: Voluntary Guidelines for Securing Sustainable Small-Scale Fisheries in the Context of Food Security and Poverty Eradication. Food and Agriculture Organization of the United Nations,, Rome, Italy, 18 pp. ISBN 9789251087046.
 - FAO, 2016: Fisheries and Aquaculture Country Profiles: Ghana (2016). Country Profile Fact Sheets. FAO, Rome.
 - FAO, 2017: Adaptation Strategies of the Aquaculture Sector to the Impacts of Climate Change. FAO Fisheries and Aquaculture Circular, vol. 1142, Food and Agriculture Organization of the United Nations,, Rome, Italy, 28 pp. ISBN 9789251096864.
 - FAO, 2018a: *The Future of Food and Agriculture Alternative Pathways to 2050*. Future of Food and Agriculture, vol. 2, Food and Agriculture Organization of the United Nations,, Rome, Italy, 202 pp. ISBN 9789251301586.
 - FAO, 2018b: Impacts of climate change on fisheries and aquaculture: synthesis of current knowledge, adaptation and mitigation options. Food and Agriculture Organization of the United Nations,, Rome.
 - FAO, 2018c: *The State of World Fisheries and Aquaculture 2018 Meeting the Sustainable Development Goals*. The State of the World, Food and Agriculture Organization of the United Nations,, Rome, Italy, 210 pp. ISBN 9789551305621.
 - FAO, 2019a: Climate-smart agriculture and the Sustainable Development Goals: Mapping interlinkages, synergies and trade-offs and guidelines for integrated implementation. Rome, 1-144 pp. Available at: http://www.fao.org/climate-smart-agriculture/resources/publications/en/.
 - FAO, 2019b: FAO Framework for the Urban Food Agenda. Leveraging Sub-National and Local Government Action to Ensure Sustainable Food Systems and Improved Nutrition., Food and Agriculture Organization of the United Nations,, Rome, Italy, 41 pp. ISBN 9789251312742.
 - FAO, 2019c: Report of the Special Session on Advancing Integrated Agriculture Aquaculture through Agroecology, Montpellier, France, 25 August 2018. FAO Fisheries and Aquaculture Report 1286, Rome, 254 pp. Available at: https://agritrop.cirad.fr/594534/1/ID594534.pdf.
 - FAO, 2019d: *The State of the World's Aquatic Genetic Resources for Food and Agriculture*. FAO Commission on Genetic Resources for Food and Agriculture assessments, FAO, Rome, 251 pp. Available at: http://www.fao.org/3/ca5256en/CA5256EN.pdf.
 - FAO, 2019e: *The State of the World's Biodiversity for Food and Agriculture* [Bélanger, J. and D. Pilling (eds.)]. FAO Commission on Genetic Resources for Food and Agriculture Assessment,, Rome, Italy, 572 pp. ISBN 9789251312704.
 - FAO, 2019f: World Food and Agriculture Statistical Pocketbook 2019. Food and Agriculture Organization of the United Nations,, Rome, Italy, 248 pp. ISBN 9 789251318492.
 - FAO, 2020a: *Climate Change: Unpacking the Burden on Food Safety*. Food Safety and Quality Series, Food and Agriculture Organization of the United States,, Rome, Italy, 154 pp. ISBN 9789251322932.
- FAO, 2020b: Farmers and agribusinesses at risk under COVID-19; What role for blended finance funds?, FAO, Rome, Italy, 11 pp.

5

6

9

10

11

12

13

14

15

16

17

18

19

20

23

24

25

30

31

32

33

34

35

36

37

38

39

40

41

42

46

47

48 49

50

- FAO, 2020c: Fisheries and Aquaculture Statistics: Global aquaculture and fisheries production 1950-2018 (FishstatJ). [(online)., F. F. a. A. D. (ed.)]. Available at:

 www.fao.org/fishery/statistics/software/fishstatj/en.
 - FAO, 2020d: *The State of World Fisheries and Aquaculture 2020. Sustainability in Action.* The State of the World, Food and Agriculture Organization of the United Nations,, Rome, Italy, 206 pp. ISBN 9789251326923.
- FAO, 2021: *The Impact of Disasters and Crises on Agriculture and Food Security*. FAO,, Rome, Italy, 143 pp. ISBN 9789251340714.
 - FAO et al., 2018: *The State of Food Security and Nutrition in the World 2018. Building Climate Resilience for Food Security and Nutrition.* The State of the World, Food and Agriculture Organization of the United Nations, Rome, Italy, 181 pp. ISBN 9789251305713.
 - FAO et al., 2020: *The State of Food Security and Nutrition in the World 2020*. FAO, IFAD, UNICEF, WFP and WHO, Rome, 320-320 pp. ISBN 978-92-5-132901-6.
 - FAO and ITPS, 2015: Status of the World's Soil Resources Main Report. Food and Agriculture Organization of the United Nations and Intergovernmental Technical Panel on Soils,, Rome, Italy. ISBN 9789251090046.
 - FAO and WHO, 2016: Evaluation of certain contaminants in food. Eighty-third report of the Joint FAO/WHO Expert Committee on Food Additives. WHO Technical Report, World Health Organization and the Food and Agriculture Organization of the United Nations,, Malta, 166 pp. ISBN 9789241210027.
- Farady, S. E. and T. E. Bigford, 2019: Fisheries and climate change: legal and management implications. *Fisheries*, **44**(6), 270-275, doi:10.1002/fsh.10263.
 - Farcy, P. et al., 2019: Toward a European coastal observing network to provide better answers to science and to societal challenges; the JERICO research infrastructure. *Front. Mar. Sci.*, **6**, 529, doi:10.3389/fmars.2019.00529.
- Farhat, Y. A. et al., 2021: Altered arsenic availability, uptake, and allocation in rice under elevated temperature. *Sci. Total Environ.*, **763**, 143049-143049, doi:10.1016/j.scitotenv.2020.143049.
- Farmery, A. K. et al., 2021: Food for all: designing sustainable and secure future seafood systems. *Rev. Fish Biol. Fish.*, doi:10.1007/s11160-021-09663-x.
 - Farquhar, S. D. et al., 2018: Socio-economic impacts of the women in aquaculture (WiA) project in Nepal. *Kasetsart J. Soc. Sci.*, **40**(2), 289-295, doi:10.1016/j.kjss.2017.12.014.
 - Farrell, A. D., K. Rhiney, A. Eitzinger and P. Umaharan, 2018: Climate adaptation in a minor crop species: is the cocoa breeding network prepared for climate change? *Agroecol. Sustain. Food Syst.*, **42**(7), 812-833, doi:10.1080/21683565.2018.1448924.
 - Faruque, G. et al., 2017: The evolution of aquatic agricultural systems in Southwest Bangladesh in response to salinity and other drivers of change. *Int. J. Agric. Sustain.*, **15**(2), 185-207, doi:10.1080/14735903.2016.1193424.
 - Favero, A., R. Mendelsohn and B. Sohngen, 2018: Can the global forest sector survive 11° C warming? *Agric. Econ. Res. Rev.*, 47, 388-413, doi:10.1017/age.2018.15.
 - Favero, A., R. Mendelsohn, B. Sohngen and B. D. Stocker, 2021: Assessing the long-term interactions of climate change and timber markets on forest land and carbon storage. *Environ. Res. Lett.*, **16**(1), 014051, doi:10.1088/1748-9326/abd589.
- Favretto, N. et al., 2020: Delivering Climate-Development Co-Benefits through Multi-Stakeholder Forestry
 Projects in Madagascar: Opportunities and Challenges. *Land*, **9**(5), 157-157,
 doi:10.3390/LAND9050157.
 - Fawcett, D. et al., 2018: Inuit adaptability to changing environmental conditions over an 11-year period in Ulukhaktok, Northwest Territories. *Polar Rec.*, **54**(2), 119-132, doi:10.1017/S003224741800027x.
 - Faye, P. and J. Ribot, 2017: Causes for adaptation: Access to forests, markets and representation in Eastern Senegal. *Sustainability (Switzerland)*, **9**(2), 1-20, doi:10.3390/su9020311.
 - Fedele, G. et al., 2019: Transformative adaptation to climate change for sustainable social-ecological systems. *Environ. Sci. Policy*, **101**, 116-125, doi:10.1016/j.envsci.2019.07.001.
- Fedele, G., B. Locatelli, H. Djoudi and M. J. Colloff, 2018: Reducing risks by transforming landscapes: cross-scale effects of land-use changes on ecosystem services. *PLoS One*, **13**(4), e0195895, doi:10.1371/journal.pone.0195895.
- Fei, S. et al., 2017: Divergence of species responses to climate change. *Sci Adv*, **3**(5), e1603055, doi:10.1126/sciadv.1603055.

8

9

10

11

12

13

14

15

16

17

18

19

20

21

22

23

24

25

26

27

28

29

30

31

32

33

34

35

36

37

38

39

40

41

44

45

46

- Feliciano, D., A. Ledo, J. Hillier and D. R. Nayak, 2018: Which agroforestry options give the greatest soil and above ground carbon benefits in different world regions? *Agriculture, Ecosystems & Environment*, **254**, 117-129, doi:10.1016/j.agee.2017.11.032.
- Felton, A. et al., 2016: How climate change adaptation and mitigation strategies can threaten or enhance the biodiversity of production forests: Insights from Sweden. *Biol. Conserv.*, **194**, 11-20, doi:10.1016/j.biocon.2015.11.030.
 - Feng, W. et al., 2017: Enhanced decomposition of stable soil organic carbon and microbial catabolic potentials by long-term field warming. *Glob Chang Biol*, **23**(11), 4765-4776, doi:10.1111/gcb.13755.
 - Fenton, A., J. Paavola and A. Tallontire, 2017: Autonomous adaptation to riverine flooding in Satkhira District, Bangladesh: implications for adaptation planning. *Reg. Environ. Change*, **17**(8), 2387-2396, doi:10.1007/s10113-017-1159-8.
 - Fernandes, J. A. et al., 2017: Estimating the ecological, economic and social impacts of ocean acidification and warming on UK fisheries. *Fish Fish.*, **18**(3), 389-411, doi:10.1111/faf.12183.
 - Fernández-Giménez, M. E., B. Batkhishig, B. Batbuyan and T. Ulambayar, 2015: Lessons from the Dzud: community-based rangeland management increases the adaptive capacity of Mongolian herders to winter disasters. *World Dev.*, **68**(1), 48-65, doi:10.1016/j.worlddev.2014.11.015.
 - Fernando, N. et al., 2019: Annual ryegrass (Lolium rigidum Gaud) competition altered wheat grain quality: a study under elevated atmospheric CO2 levels and drought conditions. *Food Chem.*, **276**, 285-290, doi:10.1016/j.foodchem.2018.09.145.
 - Fetzel, T. et al., 2017: Quantification of uncertainties in global grazing systems assessment. *Glob. Biogeochem. Cycles*, **31**(7), 1089-1102, doi:10.1002/2016gb005601.
 - Fidelman, P., T. V. Tuyen, K. Nong and M. Nursey-Bray, 2017: The institutions-adaptive capacity nexus: Insights from coastal resources co-management in Cambodia and Vietnam. *Environ. Sci. Policy*, **76**, 103-112, doi:10.1016/j.envsci.2017.06.018.
 - Figueroa-Helland, L., C. Thomas and A. P. Aguilera, 2018: Decolonizing food systems: food sovereignty, indigenous revitalization, and agroecology as counter-hegemonic movements. *Perspect. Glob. Dev. Technol.*, **17**(1-2), 173-201, doi:10.1163/15691497-12341473.
 - Fikir, D., W. Tadesse and A. Gure, 2016: Economic contribution to local livelihoods and households dependency on dry land forest products in Hammer District, Southeastern Ethiopia. *Int. J. For. Res.*, **2016**, 5474680, doi:10.1155/2016/547468.
 - Filipe, J. F. et al., 2020: Floods, hurricanes, and other catastrophes: a challenge for the immune system of livestock and other animals. *Front Vet Sci*, 7, 16, doi:10.3389/fvets.2020.00016.
 - Fink, S., 2017: Loss of habitat: impacts on pinnipeds and their welfare. In: *Marine Mammal Welfare: Human Induced Change in the Marine Environment and its Impacts on Marine Mammal Welfare* [Butterworth, A. (ed.)]. Springer International Publishing, Cham, Switzerland, pp. 241-252. ISBN 9783319469935.
 - Finkbeiner, E. M. et al., 2018: Exploring trade-offs in climate change response in the context of Pacific Island fisheries. *Mar. Policy*, **88**, 359-364, doi:10.1016/j.marpol.2017.09.032.
 - Fiore, A. M. et al., 2012: Global air quality and climate. *Chem Soc Rev*, **41**(19), 6663-6683, doi:10.1039/c2cs35095e.
- Fischer, J. et al., 2007: Mind the sustainability gap. *Trends Ecol. Evol.*, **22**(12), 621-624, doi:10.1016/j.tree.2007.08.016.
 - Fischer, K., 2016: Why new crop technology is not scale-neutral a critique of the expectations for a cropbased African Green Revolution. *Res. Policy*, **45**(6), 1185-1194, doi:10.1016/j.respol.2016.03.007.
 - Fischer, K., J. Van den Berg and C. Mutengwa, 2015: Is Bt maize effective in improving South African smallholder agriculture? S. Afr. J. Sci., 111(1/2), a0092, doi:10.17159/sajs.2015/a0092.
- 48 Fischler, C., 1988: Food, self and identity. Soc. Sci. Inf., 27(2), 275-292, doi:10.1177/053901888027002005.
- Fisher, B. et al., 2017: Integrating fisheries and agricultural programs for food security. *Agric. Food Secur.*, 6(1), 1, doi:10.1186/s40066-016-0078-0.
- Fitzer, S. C. et al., 2019: Selectively bred oysters can alter their biomineralization pathways, promoting resilience to environmental acidification. *Glob Chang Biol*, **25**(12), 4105-4115, doi:10.1111/gcb.14818.
- Fitzgerald, G. J. et al., 2016: Elevated atmospheric [CO2] can dramatically increase wheat yields in semiarid environments and buffer against heat waves. *Glob Chang Biol*, **22**(6), 2269-2284, doi:10.1111/gcb.13263.

- Fleisher, D. H. et al., 2017: A potato model intercomparison across varying climates and productivity levels. *Global Change Biol.*, **23**(3), 1258-1281, doi:10.1111/gcb.13411.
- Fleming, Z. L. et al., 2018: Tropospheric ozone assessment report: present-day ozone distribution and trends relevant to human health. *Elementa: Sci. Anthropocene*, **6**, 12, doi:10.1525/elementa.273.
 - Flörke, M. et al., 2019: Analysing trade-offs between SDGs related to water quality using salinity as a marker. *Curr. Opin. Environ. Sustain.*, **36**, 96-104, doi:10.1016/j.cosust.2018.10.005.
 - Flörke, M., C. Schneider and R. I. McDonald, 2018: Water competition between cities and agriculture driven by climate change and urban growth. *Nat. Sustain.*, **1**, 51-58, doi:10.1016/j.cosust.2018.10.005.
 - Flouris, A. D. et al., 2018: Workers' health and productivity under occupational heat strain: a systematic review and meta-analysis. *Lancet Planet Health*, **2**(12), e521-e531, doi:10.1016/S2542-5196(18)30237-7.
 - Flynn, J. and J. Sumberg, 2021: Are Africa's rural youth abandoning agriculture?, 43--57, doi:10.1079/9781789245011.0003.
 - Fodor, N. et al., 2018: Spatially explicit estimation of heat stress-related impacts of climate change on the milk production of dairy cows in the United Kingdom. *PLoS One*, **13**(5), e0197076, doi:10.1371/journal.pone.0197076.
 - Folberth, C. et al., 2019: Parameterization-induced uncertainties and impacts of crop management harmonization in a global gridded crop model ensemble. *PLoS One*, **14**(9), e0221862.
 - Fonjong, L., I. Sama-Lang, L. Fombe and C. Abonge, 2016: Land governance and women's rights in large-scale land acquisitions in Cameroon. *Dev. Pract.*, **26**(4), 420-430, doi:10.1080/09614524.2016.1162285.
 - Food and Land Use Coalition, 2019: *Growing Better: Ten Critical Transitions to Transform Food and Land Use. The Global Consultation Report of the Food and Land Use Coalition*. Food and Land Use Coalition, 237 pp. Available at: <Go to WoS>://WOS:000376696800043 (accessed 26/07/2021).
 - Food Security Information Network, 2020: 2020 Global report on food crises: Joint analysis for better decisions., Food and Agriculture Organization (FAO); World Food Programme (WFP); and International Food Policy Research Institute (IFPRI). Rome, Italy and Washington DC, 233 pp. Available at: https://www.fsinplatform.org/global-report-food-crises-2020.
 - Forbes, B. C. et al., 2016: Sea ice, rain-on-snow and tundra reindeer nomadism in Arctic Russia. *Biol. Lett.*, **12**(11), 20160466, doi:10.1098/rsbl.2016.0466.
 - Forbes, B. C. et al., 2020: Changes in mountain birch forests and reindeer management: comparing different knowledge systems in Sápmi, northern Fennoscandia. *Polar Rec.*, **55**(6), 507-521, doi:10.1017/s0032247419000834.
 - Forbis Jr., R. and K. Hayhoe, 2018: Does Arctic governance hold the key to achieving climate policy targets? *Environ. Res. Lett.*, **13**, 1-4, doi:10.1088/1748-9326/aaa359.
 - Ford, J. D., 2009: Vulnerability of Inuit food systems to food insecurity as a consequence of climate change: a case study from Igloolik, Nunavut. *Reg. Environ. Change*, **9**(2), 83-100, doi:10.1007/s10113-008-0060-x
 - Ford, J. D. et al., 2015: The status of climate change adaptation in Africa and Asia. *Reg. Environ. Change*, **15**(5), 801-814, doi:10.1007/s10113-014-0648-2.
- Ford, J. D. et al., 2019: Changing access to ice, land and water in Arctic communities. *Nat. Clim. Change*, 9(4), 335-339, doi:10.1038/s41558-019-0435-7.
 - Ford, J. D., N. Couture, T. Bell and D. G. Clark, 2018: Climate change and Canada's north coast: research trends, progress, and future directions. *Environ. Rev.*, **26**(1), 82-92, doi:10.1139/er-2017-0027.
 - Forest Trends, 2014: Consumer goods and deforestation: An analysis of the extent and nature of illegality in forest conversation for agriculture and timber plantations. Forest Trade and Finance Series, Washington, D.C.
 - Forster, P. et al., 2021: The Earth's Energy Budget, Climate Feedbacks, and Climate Sensitivity. In: *Climate Change 2021: The Physical Science Basis. Contribution of Working Group I to the Sixth Assessment Report of the Intergovernmental Panel on Climate Change* [Masson-Delmotte, V., P. Zhai, A. Pirani, S. L. Connors, C. Péan, S. Berger, N. Caud, Y. Chen, L. Goldfarb, M. I. Gomis, M. Huang, K. Leitzell, E. Lonnoy, J. B. R. Matthews, T. K. Maycock, T. Waterfield, O. Yelekçi, R. Yu and B. Zhou (eds.)]. Cambridge University Press.
- Fort, J. et al., 2016: Does temporal variation of mercury levels in Arctic seabirds reflect changes in global environmental contamination, or a modification of Arctic marine food web functioning? *Environ. Pollut.*, **211**, 382-388, doi:10.1016/j.envpol.2015.12.061.

5

6

7

8

9

10

11

12

13

14

15

16

17

18

19

20

21

22

23

24

25

26

27

28

29

30

31

32

33

34

35

36

37

38

39

40

41

42

43

48

- Foster, J. et al., 2021: An advanced empirical model for quantifying the impact of heat and climate change on human physical work capacity. *Int J Biometeorol*, **65**(7), 1215-1229, doi:10.1007/s00484-021-02105-0.
 - Foster, S. et al., 2018: Impact of irrigated agriculture on groundwater-recharge salinity: a major sustainability concern in semi-arid regions. *Hydrogeol. J.*, **26**(8), 2781-2791, doi:10.1007/s10040-018-1830-2.
 - Fox-Kemper, B. et al., 2021: Ocean, Cryosphere and Sea Level Change. In: Climate Change 2021: The Physical Science Basis. Contribution of Working Group I to the Sixth Assessment Report of the Intergovernmental Panel on Climate Change [Masson-Delmotte, V., P. Zhai, A. Pirani, S. L. Connors, C. Péan, S. Berger, N. Caud, Y. Chen, L. Goldfarb, M. I. Gomis, M. Huang, K. Leitzell, E. Lonnoy, J. B. R. Matthews, T. K. Maycock, T. Waterfield, O. Yelekçi, R. Yu and B. Zhou (eds.)]. Cambridge University Press.
 - Fox, J., J. C. Castella and A. D. Ziegler, 2014: Swidden, rubber and carbon: can REDD+ work for people and the environment in Montane Mainland Southeast Asia? *Global Environ. Change*, **29**, 318-326, doi:10.1016/j.gloenvcha.2013.05.011.
 - Foyer, C. H. et al., 2016: Neglecting legumes has compromised human health and sustainable food production. *Nat Plants*, **2**, 16112, doi:10.1038/nplants.2016.112.
 - Fraga, H., I. Garcia de Cortazar Atauri, A. C. Malheiro and J. A. Santos, 2016a: Modelling climate change impacts on viticultural yield, phenology and stress conditions in Europe. *Glob Chang Biol*, **22**(11), 3774-3788, doi:10.1111/gcb.13382.
 - Fraga, H., N. Guimaraes and J. A. Santos, 2019a: Future changes in rice bioclimatic growing conditions in Portugal. *Agronomy*, **9**(11), 674, doi:10.3390/agronomy9110674.
 - Fraga, H., J. G. Pinto and J. A. Santos, 2019b: Climate change projections for chilling and heat forcing conditions in European vineyards and olive orchards: a multi-model assessment. *Clim. Change*, **152**(1), 179-193, doi:10.1007/s10584-018-2337-5.
 - Fraga, H. et al., 2016b: Climatic suitability of Portuguese grapevine varieties and climate change adaptation. *Int. J. Climatol.*, **36**(1), 1-12, doi:10.1002/joc.4325.
 - Fragaszy, S. and A. Closas, 2016: Cultivating the desert: irrigation expansion and groundwater abstraction in Northern State, Sudan. *Water Altern.*, **9**(1), 139-161.
 - Franck, C., S. M. Grandi and M. J. Eisenberg, 2013: Agricultural subsidies and the American obesity epidemic. *Am. J. Prev. Med.*, 45(3), 327-333, doi:10.1016/j.amepre.2013.04.010.
 - Franco, J., C. M. Y. Park and R. Herre, 2017: Just standards: international regulatory instruments and social justice in complex resource conflicts. *Canadian Journal of Development Studies / Revue canadienne d'études du développement*, **0**(0), 1-19, doi:10.1080/02255189.2017.1298520.
 - Franco, J. C. and S. M. Borras, 2019: Grey areas in green grabbing: subtle and indirect interconnections between climate change politics and land grabs and their implications for research. *Land Use Policy*, **84**(October 2018), 192-199, doi:10.1016/j.landusepol.2019.03.013.
 - Franco, J. C., S. Monsalve and S. M. Borras, 2015: Democratic land control and human rights. *Curr. Opin. Environ. Sustain.*, **15**, 66-71, doi:10.1016/j.cosust.2015.08.010.
 - Freduah, G., P. Fidelman and T. F. Smith, 2019: Adaptive capacity of small-scale coastal fishers to climate and non-climate stressors in the Western region of Ghana. *Geogr. J.*, **185**(1), 96-110, doi:10.1111/geoj.12282.
 - Free, C. M. et al., 2020: Realistic fisheries management reforms could mitigate the impacts of climate change in most countries. *PLoS One*, **15**(3), e0224347, doi:10.1371/journal.pone.0224347.
- Free, C. M. et al., 2019: Impacts of historical warming on marine fisheries production. *Science*, **363**(6430), 979-983, doi:10.1126/science.aau1758.
- Freed, S. et al., 2020: Maintaining Diversity of Integrated Rice and Fish Production Confers Adaptability of Food Systems to Global Change. *Front. Sustain. Food Syst.*, **4**, doi:10.3389/fsufs.2020.576179.
 - Freitas, C. et al., 2008: Ringed seal post-moulting movement tactics and habitat selection. *Oecologia*, **155**(1), 193-204, doi:10.1007/s00442-007-0894-9.
- Friant, S. et al., 2020: Eating bushmeat improves food security in a biodiversity and infectious disease "hotspot". *EcoHealth*, **17**(1), 125-138, doi:10.1007/s10393-020-01473-0.
- Friedrichs, S. et al., 2019: Meeting report of the OECD conference on "Genome editing: applications in agriculture-implications for health, environment and regulation". *Transgenic Res.*, **28**(3-4), 419-463, doi:10.1007/s11248-019-00154-1.
- Frieler, K. et al., 2017: Understanding the weather signal in national crop-yield variability. *Earths Future*, 56 5(6), 605-616, doi:10.1002/2016EF000525.

12

13

14

17

24

25

26

36

37

38

39

40

41

42

43

44

45

46

47

48 49

50

- Froehlich, H. E., R. R. Gentry and B. S. Halpern, 2018a: Global change in marine aquaculture production potential under climate change. *Nat Ecol Evol*, **2**(11), 1745-1750, doi:10.1038/s41559-018-0669-1.
- Froehlich, H. E. et al., 2018b: Comparative terrestrial feed and land use of an aquaculture-dominant world. *Proc Natl Acad Sci U S A*, **115**(20), 5295-5300, doi:10.1073/pnas.1801692115.
 - Froehse and Schilling, 2019: The nexus of climate change, land use, and conflicts. Curr. Clim. Change Rep.
- Froese, R. and J. Schilling, 2019: The nexus of climate change, land use, and conflicts. *Curr. Clim. Change Rep.*, **5**(1), 24-35, doi:10.1007/s40641-019-00122-1.
- Frolicher, T. L. and C. Laufkotter, 2018: Emerging risks from marine heat waves. *Nat Commun*, **9**(1), 650, doi:10.1038/s41467-018-03163-6.
- Fry, J. P. et al., 2016: Environmental health impacts of feeding crops to farmed fish. *Environ. Int.*, **91**, 201-214, doi:10.1016/j.envint.2016.02.022.
 - Fry, J. P. et al., 2018a: Corrigendum: Feed conversion efficiency in aquaculture: do we measure it correctly? (2018 Environ. Res. Lett. 13 024017). *Environ. Res. Lett.*, **13**(7), 079502, doi:10.1088/1748-9326/aad007.
- Fry, J. P. et al., 2018b: Feed conversion efficiency in aquaculture: do we measure it correctly? *Environ. Res. Lett.*, **13**(2), 024017, doi:10.1088/1748-9326/aaa273.
 - FSIN, 2017: Global Report on Food Crises 2017. Rome, Italy, 145-145 pp.
- FSIN, 2021: 2021 Global Report on Food Crises: Joint analysis for better decisions DC. Food and
 Agriculture Organization (FAO); World Food Programme (WFP); and International Food Policy
 Research Institute (IFPRI), Rome, Italy; and Washington, DO. . Available at:
 https://www.fsinplatform.org/global-report-food-crises-2021.
- Fuchs, R., C. Brown and M. Rounsevell, 2020: Europe's Green Deal offshores environmental damage to other nations. *Nature*, **586**(7831), 671-673, doi:10.1038/d41586-020-02991-1.
 - Fuhrer, J., P. Smith and A. Gobiet, 2014: Implications of climate change scenarios for agriculture in alpine regions--a case study in the Swiss Rhone catchment. *Sci. Total Environ.*, **493**, 1232-1241, doi:10.1016/j.scitotenv.2013.06.038.
- Fujimori, S. et al., 2018: Macroeconomic impacts of climate change driven by changes in crop yields. Sustainability, 10, 3673, doi:10.3390/su10103673.
- Fujisaki, K. et al., 2018: Soil carbon stock changes in tropical croplands are mainly driven by carbon inputs:

 A synthesis. *Agriculture, Ecosystems & Environment*, **259**, 147-158,

 doi:10.1016/j.agee.2017.12.008.
- Funes, I. et al., 2020: Soil water availability as a tool for adapting viticulture to climate change. *Quaderns*Agraris, 49, 35-52, doi:10.2436/20.1503.01.116.
- Funge-Smith, S. and A. Bennett, 2019: A fresh look at inland fisheries and their role in food security and livelihoods. *Fish Fish.*, **20**(6), 1176-1195.
 - Funk, C. et al., 2018: Anthropogenic enhancement of moderate-to-strong el nino events likely contributed to drought and poor harvests in Southern Africa during 2016. *Bull. Am. Meterol. Soc.*, **99**(1), S91-S96, doi:10.1175/Bams-D-17-0112.1.
 - Furman, C. et al., 2014: Social justice in climate services: engaging African American farmers in the American South. *Clim. Risk Manag.*, **2**, 11-25, doi:10.1016/j.crm.2014.02.002.
 - Furze, J. R. et al., 2017: Resistance and resilience of root fungal communities to water limitation in a temperate agroecosystem. *Ecology and Evolution*, 7(10), 3443-3454, doi:10.1002/ece3.2900.
 - Fuss, S. et al., 2015: Global food security & adaptation under crop yield volatility. *Technol. Forecast. Soc. Change*, **98**, 223-233, doi:10.1016/j.techfore.2015.03.019.
 - Gabay, M. and M. Alam, 2017: Community forestry and its mitigation potential in the Anthropocene: The importance of land tenure governance and the threat of privatization. *For Policy Econ*, **79**, 26-35, doi:10.1016/j.forpol.2017.01.011.
 - Gabriel, A. G. and T. L. S. Mangahas, 2017: Indigenous people's contribution to the mitigation of climate variation, their perception, and organizing strategy for sustainable community based forest resources management in Caraballo mountain, Philippines. *Open J. Ecol.*, 7(2), 85-100, doi:10.4236/oje.2017.72007.
- Gaines, S. D. et al., 2018: Improved fisheries management could offset many negative effects of climate change. *Sci Adv*, **4**(8), eaao1378, doi:10.1126/sciadv.aao1378.
- Gaira, K. S., R. S. Rawal, B. Rawat and I. D. Bhatt, 2014: Impact of climate change on the flowering of Rhododendron arboreum in central Himalaya, India. *Curr. Sci.*, **106**(12), 1735-1738.

- Gairola, S., N. M. Shariff, A. Bhatt and C. P. Kala, 2010: Influence of climate change on production of secondary chemicals in high altitude medicinal plants: issues needs immediate attention. *J. Med. Plants Res.*, 4(18), 1825-1829, doi:10.5897/JMPR10.354.
 - Gajjar, S. P., C. Singh and T. Deshpande, 2019: Tracing back to move ahead: a review of development pathways that constrain adaptation futures. *Clim. Dev.*, **11**(3), 223-237, doi:10.1080/17565529.2018.1442793.
 - Galappaththi, E. K., J. D. Ford and E. M. Bennett, 2020a: Climate change and adaptation to social-ecological change: the case of indigenous people and culture-based fisheries in Sri Lanka. *Clim. Change*, **162**(2), 279-300, doi:10.1007/s10584-020-02716-3.
 - Galappaththi, E. K., J. D. Ford, E. M. Bennett and F. Berkes, 2021: Adapting to climate change in small-scale fisheries: Insights from indigenous communities in the global north and south. *Environ. Sci. Policy*, **116**, 160-170, doi:10.1016/j.envsci.2020.11.009.
 - Galappaththi, E. K. et al., 2020b: Climate change adaptation in aquaculture. *Rev. Aquac.*, **12**(4), 2160-2176, doi:10.1111/raq.12427.
 - Galford, G. L. et al., 2020: Agricultural development addresses food loss and waste while reducing greenhouse gas emissions. *Sci. Total Environ.*, **699**, 134318-134318, doi:10.1016/j.scitotenv.2019.134318.
 - Gallo, N. D. et al., 2019: Bridging from monitoring to solutions-based thinking: lessons from CalCOFI for understanding and adapting to marine climate change Impacts. *Front. Mar. Sci.*, **6**, 695, doi:10.3389/fmars.2019.00695.
 - Galvin, K. A., T. A. Beeton, R. B. Boone and S. B. BurnSilver, 2015: Nutritional status of Maasai pastoralists under change. *Hum Ecol Interdiscip J*, **43**(3), 411-424, doi:10.1007/s10745-015-9749-x.
 - Gandini, G. C. and E. Villa, 2003: Analysis of the cultural value of local livestock breeds: a methodology. *J. Anim. Breed. Genet.*, **120**(1), 1-11, doi:10.1046/j.1439-0388.2003.00365.x.
 - Gantner, V. et al., 2017: The differences in heat stress resistance due to dairy cattle breed. *Mljekarstvo*, **67**(2), 112-122, doi:10.15567/mljekarstvo.2017.0203.
 - García-Martínez, Y. G. et al., 2016: Traditional agroecosystems and global change implications in Mexico. *Bulg. J. Agric. Sci.*, **22**(4), 548-565.
 - García de Cortázar-Atauri, I. et al., 2017: Grapevine phenology in France: from past observations to future evolutions in the context of climate change. *Oeno One*, **51**(2), 115-126, doi:10.20870/oeno-one.2017.51.2.1622.
 - Garcia, A. et al., 2021: Emancipatory spaces: Opportunities for (re)negotiating gendered subjectivities and enhancing adaptive capacities. *Geoforum*, **119**, 190-205, doi:10.1016/j.geoforum.2020.09.018.
 - Garibaldi, L. A. et al., 2016: Mutually beneficial pollinator diversity and crop yield outcomes in small and large farms. *Science*, **351**(6271), 388-391, doi:10.1126/science.aac7287.
 - Garnett, E. E. et al., 2021; Price of change: does a small alteration to the price of meat and vegetarian options affect their sales? *Journal of Environmental Psychology*, 101589, doi:10.1016/j.jenvp.2021.101589.
 - Garnett, E. E. et al., 2019: Impact of increasing vegetarian availability on meal selection and sales in cafeterias. *Proc Natl Acad Sci USA*, **116**(42), 20923-20929, doi:10.1073/pnas.1907207116.
 - Garnett, E. E. et al., 2020: Order of meals at the counter and distance between options affect student cafeteria vegetarian sales. *Nat. Food*, **1**(8), 485-488, doi:10.1038/s43016-020-0132-8.
 - Garnett, S. T. et al., 2018: A spatial overview of the global importance of Indigenous lands for conservation. *Nat. Sustain.*, 1, 369-374, doi:10.1038/s41893-018-0100-6.
 - Garnett, T., E. Röös and D. Little, 2015: Lean, green, mean, obscene...? What is efficiency? And is it sustainable? Animal production and consumption reconsidered. Available at: https://www.fcrn.org.uk/sites/default/files/fcrn_lmgo.pdf.
 - Garrabou, J. et al., 2019: Collaborative database to track mass mortality events in the Mediterranean Sea. *Front. Mar. Sci.*, **6**, 707, doi:10.3389/fmars.2019.00707.
 - Gasco, L. et al., 2018: Fishmeal Alternative Protein Sources for Aquaculture Feeds. In: *Feeds for the Aquaculture Sector: Current Situation and Alternative Sources*. Springer International Publishing, Cham, pp. 1-28. ISBN 978-3-319-77941-6.
 - Gattuso, J. P. et al., 2018: Ocean solutions to address climate change and its effects on marine ecosystems. *Front. Mar. Sci.*, **5**, 337, doi:10.3389/fmars.2018.00337.
 - Gaupp, F., J. Hall, S. Hochrainer-Stigler and S. Dadson, 2020: Changing risks of simultaneous global breadbasket failure. *Nat. Clim. Change*, **10**(1), 54-57, doi:10.1038/s41558-019-0600-z.
- Gaupp, F., J. Hall, D. Mitchell and S. Dadson, 2019: Increasing risks of multiple breadbasket failure under 1.5 and 2 degrees C global warming. *Agric. Syst.*, **175**, 34-45, doi:10.1016/j.agsy.2019.05.010.

- Gauthier, S. et al., 2014: Climate change vulnerability and adaptation in the managed Canadian boreal forest. *Environ. Rev.*, **22**(3), 256-285, doi:10.1139/er-2013-0064.
 - Gautier, D., B. Locatelli, C. Corniaux and V. Alary, 2016: Global changes, livestock and vulnerability: the social construction of markets as an adaptive strategy. *Geogr. J.*, **182**(2), 153-164, doi:10.1111/geoj.12115.
 - Gebhardt, T. et al., 2014: The more, the better? Water relations of Norway spruce stands after progressive thinning. *Agric. For. Meteorol*, **197**, 235-243, doi:10.1016/j.agrformet.2014.05.013.
 - Génova, M., L. Caminero and J. Dochao, 2014: Resin tapping in Pinus pinaster: effects on growth and response function to climate. *Eur. J. For. Res.*, **133**, 323-333, doi:10.1007/s10342-013-0764-4.
 - Gentle, P. and R. Thwaites, 2016: Transhumant pastoralism in the context of socioeconomic and climate change in the mountains of Nepal. *Mountain Research and Development*, **36**(2), 173-182, doi:10.1659/Mrd-Journal-D-15-00011.1.
 - Gentry, R. R. et al., 2020: Exploring the potential for marine aquaculture to contribute to ecosystem services. *Rev. Aquac.*, **12**(2), 499-512, doi:10.1111/raq.12328.
 - Gentry, R. R. et al., 2017: Offshore aquaculture: spatial planning principles for sustainable development. *Ecol Evol*, **7**(2), 733-743, doi:10.1002/ece3.2637.
 - Gepts, P., 2014: The contribution of genetic and genomic approaches to plant domestication studies. *Curr. Opin. Plant Biol.*, **18**, 51-59, doi:10.1016/j.pbi.2014.02.001.
 - Gerard, F., F. Affholder, N. F. Mane and M. Sali, 2020: Impact de différentes politiques publiques sur l'intensification agroécologique et les inégalités de revenu dans le Bassin arachidier du Sénégal. *AFD Research Papers*.
 - Gerten, D. et al., 2020: Feeding ten billion people is possible within four terrestrial planetary boundaries. *Nat. Sustain.*, **3**, 200-208, doi:10.1038/s41893-019-0465-1.
 - Gevaña, D. T., L. D. Camacho and J. M. Pulhin, 2018: Conserving mangroves for their blue carbon: insights and prospects for community-based mangrove management in southeast Asia. In: *Threats to Mangrove Forests: Hazards, Vulnerability, and Management* [Makowski, C. and C. W. Finkl (eds.)]. Springer, Cham, Switzerland, pp. 579-588. ISBN 9783319730158.
 - Ghahramani, A. and D. Bowran, 2018: Transformative and systemic climate change adaptations in mixed crop livestock farming systems. *Agric. Syst.*, **164**, 236-251, doi:10.1016/j.agsy.2018.04.011.
 - Ghamkhar, R., C. Hartleb, F. Wu and A. Hicks, 2020: Life cycle assessment of a cold weather aquaponic food production system. *J. Clean. Prod.*, **244**, 118767, doi:10.1016/j.jclepro.2019.118767.
 - Ghanem, M. E., H. Marrou and T. R. Sinclair, 2015: Physiological phenotyping of plants for crop improvement. *Trends Plant Sci.*, **20**, 139-144, doi:10.1016/j.tplants.2014.11.006.
 - Ghezzo, M. et al., 2018: Natural resources and climate change: a study of the potential impact on Manila clam in the Venice lagoon. *Sci. Total Environ.*, **645**, 419-430, doi:10.1016/j.scitotenv.2018.07.060.
 - Ghosh-Jerath, S. et al., 2015: Traditional knowledge and nutritive value of indigenous foods in the Oraon tribal community of Jharkhand: An exploratory cross-sectional study. *Ecol Food Nutr*, **54**(5), 493-519, doi:10.1080/03670244.2015.1017758.
 - Giannini, T. C. et al., 2017: Projected climate change threatens pollinators and crop production in Brazil. *PLoS One*, **12**(8), e0182274, doi:10.1371/journal.pone.0182274.
 - Giger, M. et al., 2019: Impacts of large-scale land acquisitions on common-pool resources. [Haller, T., T. Breu, T. De Moor, C. Rohr and H. Znoj (eds.)]. Routledge, Abingdon, pp. 257-279. ISBN ISBN 978-1-138-48481-8.
 - Gil, J. D. B. et al., 2017: The resilience of integrated agricultural systems to climate change. *Wiley Interdiscip. Rev.: Clim. Change*, **8**(4), e461, doi:10.1002/wcc.461.
 - Gilbert, M. et al., 2018: Global distribution data for cattle, buffaloes, horses, sheep, goats, pigs, chickens and ducks in 2010. *Sci Data*, **5**, 180227, doi:10.1038/sdata.2018.227.
 - Giller, K. E., J. A. Andersson, J. Sumberg and J. Thompson, 2017: "A golden age for agronomy?". In: *Agronomy for Development: The Politics of Knowledge in Agricultural Research* [Sumberg, J. (ed.)]. Routledge, Oxon, United Kingdom, and New York, NY, USA, pp. 150-160. ISBN 9781138240278.
 - Gitea, M. A. et al., 2019: Orchard management under the effects of climate change: implications for apple, plum, and almond growing. *Environ Sci Pollut Res Int*, **26**(10), 9908-9915, doi:10.1007/s11356-019-04214-1.
- Gjedrem, T. and M. Rye, 2018: Selection response in fish and shellfish: a review. *Rev. Aquac.*, **10**(1), 168-179, doi:10.1111/raq.12154.
- Glemarec, Y., 2017: Addressing the gender differentiated investment risks to climate-smart agriculture.

 AIMS Agric. Food, **2**(1), 56-74, doi:10.3934/agrfood.2017.1.56.

- Glenn, D. M., S. H. Kim, J. Ramirez-Villegas and P. Laderach, 2013: Response of perennial horticultural crops to climate change. In: *Horticultural Reviews* [Janick, J. (ed.)]. Wiley-Blackwell, pp. 47-130. ISBN 9781118707371.
 - Glibert, P. M., 2020: Harmful algae at the complex nexus of eutrophication and climate change. *Harmful Algae*, **91**, 101583, doi:10.1016/j.hal.2019.03.001.
- 6 Gliessman, S., 2014: Agroecology: The Ecology of Sustainable Food Systems, 3rd ed., CRC Press, Boca Raton.
 - Global Commission on Adaptation, 2019: *Adapt Now: A Global Call for Leadership on Climate Resilience*. Global Center on Adaptation,, Rotterdam, The Netherlands, 81 pp. Available at: <Go to WoS>://WOS:000336116500020 (accessed 30/07/2021).
 - Glover, D., 2014: Of yield gaps and yield ceilings: making plants grow in particular places. *Geoforum*, **53**, 184-194, doi:10.1016/j.geoforum.2013.06.001.
 - Godde, C. et al., 2019: Climate change and variability impacts on grazing herds: insights from a system dynamics approach for semi-arid Australian rangelands. *Glob Chang Biol*, **25**(9), 3091-3109, doi:10.1111/gcb.14669.
 - Godde, C. M. et al., 2020: Global rangeland production systems and livelihoods at threat under climate change and variability. *Environ. Res. Lett.*, **15**(4), 44021-44021, doi:10.1088/1748-9326/ab7395.
 - Godde, C. M. et al., 2021: Impacts of climate change on the livestock food supply chain; a review of the evidence. *Glob Food Sec*, **28**, 100488, doi:10.1016/j.gfs.2020.100488.
 - Goddek, S. et al., 2015: Challenges of sustainable and commercial aquaponics. *Sustainability*, 7(4), 4199-4224, doi:10.3390/su7044199.
 - Godden, L. and M. Tehan, 2016: REDD+: climate justice and indigenous and local community rights in an era of climate disruption. *J. Energy Nat. Resour. Law*, **34**(1), 95-108, doi:10.1080/02646811.2016.1121620.
- Godfray, H. C. et al., 2010: The future of the global food system. *Philos Trans R Soc Lond B Biol Sci*, **365**(1554), 2769-2777, doi:10.1098/rstb.2010.0180.
 - Golden, C. D. et al., 2016: Nutrition: fall in fish catch threatens human health. *Nature*, **534**(7607), 317-320, doi:10.1038/534317a.
 - Golden, C. D. et al., 2011: Benefits of wildlife consumption to child nutrition in a biodiversity hotspot. *Proc Natl Acad Sci U S A*, **108**(49), 19653-19656, doi:10.1073/pnas.1112586108.
 - Goldsmith, K. A. et al., 2019: Scientific considerations for acidification monitoring in the U.S. Mid-Atlantic Region. *Estuarine, Coastal and Shelf Science*, **225**, 106189, doi:10.1016/j.ecss.2019.04.023.
 - Goldstein, B., M. Hauschild, J. Fernandez and M. Birkved, 2016: Urban versus conventional agriculture, taxonomy of resource profiles: a review. *Agron. Sustain. Dev.*, **36**(1), 9, doi:10.1007/s13593-015-0348-4.
 - Goldstein, J. H. et al., 2012: Integrating ecosystem-service tradeoffs into land-use decisions. *Proc Natl Acad Sci U S A*, **109**(19), 7565-7570, doi:10.1073/pnas.1201040109.
 - Gondhalekar, D. and T. Ramsauer, 2017: Nexus city: operationalizing the urban water-energy-food nexus for climate change adaptation in Munich, Germany. *Urban Clim.*, **19**, 28-40, doi:10.1016/j.uclim.2016.11.004.
 - Gonzal, A., T. Pongthanapanic and P. Bueno, 2019: Strengthening Small Aquaculture Entrepreneurs: The Case of a Women's Association in the Philippines. FAO Fisheries and Aquaculture Circular, Food and Agricultural Organization of the United Nations,, Rome, Italy, 26 pp. ISBN 9789251315446.
 - Gonzalez-Alzaga, B. et al., 2014: A systematic review of neurodevelopmental effects of prenatal and postnatal organophosphate pesticide exposure. *Toxicol. Lett.*, **230**(2), 104-121, doi:10.1016/j.toxlet.2013.11.019.
 - Gonzalez-Varo, J. P. et al., 2013: Combined effects of global change pressures on animal-mediated pollination. *Trends Ecol. Evol.*, **28**(9), 524-530, doi:10.1016/j.tree.2013.05.008.
 - González de Molina, M., 2020: Strategies for scaling up Agroecological experiences in Europe. *International Journal of Agriculture and Natural Resources*, **47**(3), 187-203, doi:10.7764/ijanr.v47i3.2257.
 - Gonzalez, P., C. J. Tucker and H. Sy, 2012: Tree density and species decline in the African Sahel attributable to climate. *J. Arid Environ.*, **78**, 55-64, doi:10.1016/j.jaridenv.2011.11.001.
 - Goodman, W. and J. Minner, 2019: Will the urban agricultural revolution be vertical and soilless? A case study of controlled environment agriculture in New York City. *Land Use Policy*, **83**, 160-173, doi:10.1016/j.landusepol.2018.12.038.
 - Gopal, N. et al., 2020: Expanding the horizons for women in fisheries and aquaculture. *Gender, Technology and Development*, **24**(1), 1-9, doi:10.1080/09718524.2020.1736353.

- Gorn, L., J. Kleemann and C. Fürst, 2018: Improving the matrix-assessment of ecosystem services provision—the case of regional land use planning under climate change in the region of Halle, Germany. *Land*, 7(2), 76, doi:10.3390/land7020076.
 - Gosling, S., J. Zaherpour and D. Ibarreta, 2018: *PESETA III: Climate change impacts on labour productivity*. Joint Research Centre (Seville site). Available at: https://ideas.repec.org/p/ipt/iptwpa/jrc113740.html.
 - Gosnell, H., N. Gill and M. Voyer, 2019: Transformational adaptation on the farm: processes of change and persistence in transitions to 'climate-smart' regenerative agriculture. *Glob. Environ. Change*, **59**, 101965, doi:10.1016/j.gloenvcha.2019.101965.
 - Gouel, C. and D. Laborde, 2021: The crucial role of domestic and international market-mediated adaptation to climate change. *J. Environ. Econ. Manage.*, **106**, doi:10.1016/j.jeem.2020.102408.
 - Gouse, M., D. Sengupta, P. Zambrano and J. F. Zepeda, 2016: Genetically modified maize: less drudgery for her, more maize for him? Evidence from smallholder maize farmers in South Africa. *World Dev.*, **83**, 27-38, doi:10.1016/j.worlddev.2016.03.008.
 - Govers, G., R. Merckx, B. van Wesemae and K. Van Oost, 2017: Soil conservation in the 21st century: why we need smart agricultural intensification. *Soil*, **3**(1), 45-59, doi:10.5194/soil-3-45-2017.
 - Gravert, C. and V. Kurz, 2019: Nudging à la carte: a field experiment on climate-friendly food choice. *Behav. Public Policy*, **5**(3), 378-395, doi:10.1017/bpp.2019.11.
 - Gray, S. B. et al., 2016: Intensifying drought eliminates the expected benefits of elevated carbon dioxide for soybean. *Nat Plants*, **2**(9), 16132, doi:10.1038/nplants.2016.132.
 - Greatrex, H. et al., 2015: Scaling Up Index Insurance for Smallholder Farmers: Recent Evidence and Insights. CCAFS Report, CGIAR Research Program on Climate Change, Agriculture and Food Security,, Copenhagen, Denmark, 32 pp. Available at: https://hdl.handle.net/10568/53101 (accessed 30/07/2021).
 - Green, R. et al., 2013: The effect of rising food prices on food consumption: systematic review with meta-regression. *BMJ*, **346**, f3703, doi:10.1136/bmj.f3703.
 - Green, T. J. et al., 2019: Simulated marine heat wave alters abundance and structure of Vibrio populations associated with the Pacific oyster resulting in a mass mortality event. *Microb. Ecol.*, **77**(3), 736-747, doi:10.1007/s00248-018-1242-9.
 - Greene, C., 2018: Broadening understandings of drought the climate vulnerability of farmworkers and rural communities in California (USA). *Environ. Sci. Policy*, **89**, 283-291, doi:10.1016/j.envsci.2018.08.002.
 - Greenhill, L., J. O. Kenter and H. Dannevig, 2020: Adaptation to climate change-related ocean acidification: An adaptive governance approach. *Ocean Coast. Manage.*, **191**, 105176, doi:10.1016/j.ocecoaman.2020.105176.
 - Gregorich, E. G. et al., 2017: Litter decay controlled by temperature, not soil properties, affecting future soil carbon. *Glob Chang Biol*, **23**(4), 1725-1734, doi:10.1111/gcb.13502.
 - Griffin, T. et al., 2015: Regional self-reliance of the Northeast food system. *Renew. Agric. Food Syst.*, **30**(4), 349-363, doi:10.1017/S1742170514000027.
 - Griffith, A. W., O. M. Doherty and C. J. Gobler, 2019: Ocean warming along temperate western boundaries of the Northern Hemisphere promotes an expansion of Cochlodinium polykrikoides blooms. *Proceedings of the Royal Society B: Biological Sciences*, **286**(1904), 20190340, doi:10.1098/rspb.2019.0340.
 - Griffith, A. W. and C. J. Gobler, 2017: Transgenerational exposure of North Atlantic bivalves to ocean acidification renders offspring more vulnerable to low pH and additional stressors. *Sci Rep*, 7(1), 11394, doi:10.1038/s41598-017-11442-3.
 - Griffith, A. W. and C. J. Gobler, 2020: Harmful algal blooms: A climate change co-stressor in marine and freshwater ecosystems. *Harmful Algae*, **91**, 101590-101590, doi:10.1016/j.hal.2019.03.008.
 - Groner, M. L. et al., 2016: Quantifying the influence of salinity and temperature on the population dynamics of a marine ectoparasite. *Can. J. Fish. Aquat. Sci.*, **73**(8), 1281-1291, doi:10.1139/cjfas-2015-0444.
 - Gros, C. et al., 2019: Household-level effects of providing forecast-based cash in anticipation of extreme weather events: Quasi-experimental evidence from humanitarian interventions in the 2017 floods in Bangladesh. *Int. J. Disaster Risk Reduct.*, **41**, 101275-101275, doi:10.1016/j.ijdrr.2019.101275.
- Grosso, G. et al., 2020: Nutrition in the context of the Sustainable Development Goals. *Eur. J. Public Health*, **30**(Supplement 1), i19--i23, doi:10.1093/eurpub/ckaa034.

- Guerra, J., J. Blesh, A. L. Schmitt and H. Wittman, 2017: Pathways to agroecological management through mediated markets in Santa Catarina, Brazil. *Elementa: Sci. Anthropocene*, **5**, 67, doi:10.1525/elementa.248.
- Guido, Z., C. Knudson, D. Campbell and J. Tomlinson, 2019: Climate information services for adaptation: what does it mean to know the context? *Clim. Dev.*, 1-13, doi:10.1080/17565529.2019.1630352.
 - Gulev, S. K. et al., 2021: Changing State of the Climate System. In: Climate Change 2021: The Physical Science Basis. Contribution of Working Group I to the Sixth Assessment Report of the Intergovernmental Panel on Climate Change [Masson-Delmotte, V., P. Zhai, A. Pirani, S. L. Connors, C. Péan, S. Berger, N. Caud, Y. Chen, L. Goldfarb, M. I. Gomis, M. Huang, K. Leitzell, E. Lonnoy, J. B. R. Matthews, T. K. Maycock, T. Waterfield, O. Yelekçi, R. Yu and B. Zhou (eds.)]. Cambridge University Press.
 - Gumucio, T., J. Hansen, S. Huyer and T. van Huysen, 2020: Gender-responsive rural climate services: a review of the literature. *Clim. Dev.*, **12**(3), 241-254, doi:10.1080/17565529.2019.1613216.
 - Gunathilaka, R. P. D., J. C. R. Smart and C. M. Fleming, 2018: Adaptation to climate change in perennial cropping systems: options, barriers and policy implications. *Environ. Sci. Policy*, **82**, 108-116, doi:10.1016/j.envsci.2018.01.011.
 - Guo, H. B. et al., 2018: Estimating realized heritability for growth in Zhikong scallop (Chlamys farreri) using genome-wide complex trait analysis. *Aquaculture*, **497**, 103-108, doi:10.1016/j.aquaculture.2018.07.046.
 - Guo, Y. et al., 2017: Prediction of the potential geographic distribution of the ectomycorrhizal mushroom Tricholoma matsutake under multiple climate change scenarios. *Sci Rep*, 7, 46221, doi:10.1038/srep46221.
 - Guo, Y. and Y. J. Shen, 2015: Quantifying water and energy budgets and the impacts of climatic and human factors in the Haihe River Basin, China: 2. Trends and implications to water resources. *J. Hydrol.*, **527**, 251-261, doi:10.1016/j.jhydrol.2015.04.071.
 - Guodaar, L. et al., 2019: How do climate change adaptation strategies result in unintended maladaptive outcomes? Perspectives of tomato farmers. *Int. J. Veg. Sci.*, **26**(1), 15-31, doi:10.1080/19315260.2019.1573393.
 - Gupta, A., 1998: *Postcolonial Developments: Agriculture in the Making of Modern India*. Duke University Press, Durham, NC, USA, 432 pp. ISBN 9780822322139.
 - Gupta, P. and N. Sen, 1980: Food consumption and nutrition of regional tribes of India. *Ecol. Food Nutr.*, **9**(2), 93-108, doi:10.1080/03670244.1980.9990587.
 - Gupta, R., E. Somanathan and S. Dey, 2016: Global warming and local air pollution have reduced wheat yields in India. *Clim. Change*, **140**(3-4), 593-604, doi:10.1007/s10584-016-1878-8.
 - Gurung, K., H. Bhandari and T. Paris, 2016: Transformation from Rice Farming to Commercial Aquaculture in Bangladesh: Implications for Gender, Food Security, and Livelihood. *Gender, Technology and Development*, **20**(1), 49-80, doi:10.1177/0971852415618747.
 - Gutierrez, A. P., O. Matika, T. P. Bean and R. D. Houston, 2018: Genomic selection for growth traits in Pacific oyster (Crassostrea gigas): potential of low-density Marker Panels for breeding value prediction. *Front Genet*, **9**, 391, doi:10.3389/fgene.2018.00391.
 - Gutsch, M. et al., 2018: Balancing trade-offs between ecosystem services in Germany's forests under climate change. *Environ. Res. Lett.*, **13**(4), 45012, doi:10.1088/1748-9326/aab4e5.
 - Gyapong, A. Y., 2020: How and why large scale agricultural land investments do not create long-term employment benefits: A critique of the 'state' of labour regulations in Ghana. *Land Use Policy*, **95**(April), 104651-104651, doi:10.1016/j.landusepol.2020.104651.
 - Haapala, A., 2018: A feminist analysis of oppressive and emancipatory potentialities within technology-prioritized climate change adaptation intervention: a case study from Phailom community in Laos. In: *Gender dimension of climate change research in agriculture (Case studies in Southeast Asia)* [Paris, T. R. and M. E. Rola-Rubzen (eds.)]. Southeast Asian Regional Center for Graduate Study and Research in Agriculture,
- 52 CGIAR Research Program on Climate Change, Agriculture, and Food Security,, Laguna, Philippines and Wageningen, the Netherlands, pp. 123 140. ISBN 9789715602716.
- Haasnoot, M. et al., 2020: Defining the solution space to accelerate climate change adaptation. *Reg. Environ. Change*, **20**(2), doi:10.1007/s10113-020-01623-8.

5

6

7

8

9

10

11

12

13

14

15

16

17

18

19

20

21

22

23

24

25

26

27

28

29

30

31

32

33

34

35

36

37

38

42

43

44

45

- Häberli, C. and F. Smith, 2014: Food Security and Agri-Foreign Direct Investment in Weak States: Finding the Governance Gap to Avoid 'Land Grab'. *Mod. Law Rev.*, 77(2), 189-222, doi:10.1111/1468-2230.12062.
 - Habermann, E. et al., 2019: Warming and water deficit impact leaf photosynthesis and decrease forage quality and digestibility of a C4 tropical grass. *Physiol. Plant.*, **165**(2), 383-402, doi:10.1111/ppl.12891.
 - Hadjichambis, A. et al., 2008: Wild and semi-domesticated food plant consumption in seven circum-Mediterranean areas. *Int. J. Food Sci. Nutr.*, **59**(5), 383-414, doi:10.1080/09637480701566495.
 - Hagenlocher, M. et al., 2019: Drought vulnerability and risk assessments: state of the art, persistent gaps, and research agenda. *Environ. Res. Lett.*, **14**(8), doi:10.1088/1748-9326/ab225d.
 - Haglund, E., J. Ndjeunga, L. Snook and D. Pasternak, 2011: Dry land tree management for improved household livelihoods: farmer managed natural regeneration in Niger. *J Environ Manage*, **92**(7), 1696-1705, doi:10.1016/j.jenvman.2011.01.027.
 - Hai, N. T., B. Dell, V. T. Phuong and R. J. Harper, 2020: Towards a more robust approach for the restoration of mangroves in Vietnam. *Annals of Forest Science*, 77(1), 18, doi:10.1007/s13595-020-0921-0.
 - Hailegiorgis, A., A. Crooks and C. Cioffi-Revilla, 2018: An agent-based model of rural households' adaptation to climate change. *J. Artif. Soc. Soc. Simul.*, **21**(4), doi:10.18564/jasss.3812.
 - Haileslassie, A. et al., 2009: Livestock water productivity in mixed crop-livestock farming systems of the Blue Nile basin: assessing variability and prospects for improvement. *Agric. Syst.*, **102**(1-3), 33-40, doi:10.1016/j.agsy.2009.06.006.
 - Haji, J. and B. Legesse, 2017: Impact of sedentarization program on the livelihood and food security of Ethiopian pastoralists. *J. Arid Environ.*, **136**, 45-53, doi:10.1016/j.jaridenv.2016.10.007.
 - Hajjar, R., G. Engbring and K. Kornhauser, 2021: The impacts of REDD plus on the social-ecological resilience of community forests. *Environ. Res. Lett.*, **16**(2), doi:10.1088/1748-9326/abd7ac.
 - Hak, S., J. McAndrew and A. Neef, 2018: Impact of government policies and corporate land grabs on indigenous people's access to common lands and livelihood resilience in Northeast Cambodia. *Land*, 7(4), doi:10.3390/land7040122.
 - Hakkenberg, R. et al., 2008: Temperature sensitivity of the turnover times of soil organic matter in forests. *Ecol. Appl.*, **18**(1), 119-131, doi:10.1890/06-1034.1.
 - Hall, A., A. J. Mathews and B. P. Holzapfel, 2016: Potential effect of atmospheric warming on grapevine phenology and post-harvest heat accumulation across a range of climates. *Int J Biometeorol*, **60**(9), 1405-1422, doi:10.1007/s00484-016-1133-z.
 - Hallegatte, S. et al., 2018: *The Economics of (and Obstacles to) Aligning Development and Climate Change Adaptation*. Global Center on Adaptation, Rotterdam and Washington, DC. Available at: www.gca.org.
 - Haller, T., 2019: The different meanings of land in the age of neoliberalism: Theoretical reflections on commons and resilience grabbing from a social anthropological perspective. *Land*, **8**(7), doi:10.3390/land8070104.
- Haller, T., F. Käser and M. Ngutu, 2020: Does commons grabbing lead to resilience grabbing? The antipolitics machine of neo-liberal agrarian development and local responses. *Land*, **9**(7), doi:10.3390/land9070220.
 - Halpern, B. S. et al., 2019: Putting all foods on the same table: achieving sustainable food systems requires full accounting. *Proc Natl Acad Sci U S A*, **116**(37), 18152-18156, doi:10.1073/pnas.1913308116.
 - Halvey, M. R. et al., 2020: Beyond backyard chickens: A framework for understanding municipal urban agriculture policies in the United States. *Food Policy*, 102013-102013, doi:10.1016/j.foodpol.2020.102013.
- Hambrey, J., 2017: The 2030 Agenda and the Sustainable Development Goals: The Challenge for
 Aquaculture Development and Management. FAO Fisheries and Aquaculture Circular, vol. 1141,
 Food and Agriculture Organization of the United Nations,, Rome, Italy, 62 pp. ISBN 978925109928.
- Hamilton, L. C. et al., 2016: Alaska. *Population and Environment*, **38**(2), 115-133, doi:10.1007/s11111-016-0259-6.
- Hammill, M. O., 2009: Ringed seal: Pusa hispida. In: *Encyclopedia of Marine Mammals*, 2 ed. [Perrin, W. F., B. Würsig and J. G. M. Thewissen (eds.)]. Academic, Burlington, MA, USA, pp. 972-974. ISBN 97801237355539.
- Hanaček, K. and B. Rodríguez-Labajos, 2018: Impacts of land-use and management changes on cultural agroecosystem services and environmental conflicts—a global review. *Global Environ. Change*, **50**, 41-59, doi:10.1016/j.gloenvcha.2018.02.016.

- Handisyde, N., T. C. Telfer and L. G. Ross, 2017: Vulnerability of aquaculture-related livelihoods to changing climate at the global scale. *Fish Fish.*, **18**(3), 466-488, doi:10.1111/faf.12186.
- Hanich, Q. et al., 2018: Small-scale fisheries under climate change in the Pacific Islands region. *Mar. Policy*, **88**, 279-284, doi:10.1016/j.marpol.2017.11.011.
 - Hank, T. B. et al., 2019: Spaceborne imaging spectroscopy for sustainable agriculture: contributions and challenges. *Surv. Geophys.*, **40**(3), 515-551, doi:10.1007/s10712-018-9492-0.
 - Hannah, L. et al., 2017: Regional modeling of climate change impacts on smallholder agriculture and ecosystems in Central America. *Clim. Change*, **141**(1), 29-45, doi:10.1007/s10584-016-1867-y.
 - Hansel, M. C. et al., 2020: Ocean warming and acidification may drag down the commercial Arctic cod fishery by 2100. *PLoS One*, **15**(4), e0231589, doi:10.1371/journal.pone.0231589.
 - Hansen, B. B. et al., 2013: Climate events synchronize the dynamics of a resident vertebrate community in the high Arctic. *Science*, **339**(6117), 313-315, doi:10.1126/science.1226766.
 - Hansen, J. et al., 2019a: Climate risk management and rural poverty reduction. *Agric. Syst.*, **172**, 28-46, doi:10.1016/j.agsy.2018.01.019.
 - Hansen, P. G., M. Schilling and M. S. Malthesen, 2019b: Nudging healthy and sustainable food choices: three randomized controlled field experiments using a vegetarian lunch-default as a normative signal. *J. Public Health*, **43**(2), 392-397, doi:10.1093/pubmed/fdz154.
 - Hanssen, S. V. et al., 2020: The climate change mitigation potential of bioenergy with carbon capture and storage. *Nat. Clim. Change*, **10**(11), 1023-1029, doi:10.1038/s41558-020-0885-y.
 - Haque, E. et al., 2018: Application of CRISPR/Cas9 genome editing technology for the improvement of crops cultivated in tropical climates: recent progress, prospects, and challenges. *Front Plant Sci*, **9**, 617, doi:10.3389/fpls.2018.00617.
 - Hariharan, V. K. et al., 2018: Does climate-smart village approach influence gender equality in farming households? A case of two contrasting ecologies in India. *Clim. Change*, **158**(1), 77-90, doi:10.1007/s10584-018-2321-0.
 - Harland, J., 2019: The origins of aquaculture. *Nat Ecol Evol*, **3**(10), 1378-1379, doi:10.1038/s41559-019-0966-3.
 - Harle, K. J., S. M. Howden, L. P. Hunt and M. Dunlop, 2007: The potential impact of climate change on the Australian wool industry by 2030. *Agric. Syst.*, **93**(1-3), 61-89, doi:10.1016/j.agsy.2006.04.003.
 - Harper, S. et al., 2020: Valuing invisible catches: Estimating the global contribution by women to small-scale marine capture fisheries production. *PLoS One*, **15**(3), e0228912, doi:10.1371/journal.pone.0228912.
 - Harris, J. et al., 2021: Fruits and Vegetables for Healthy Diets: Priorities for Food System Research and Action. Food Systems Summit Briefs, The Scientific Group for the Food Systems Summit,, 11 pp. Available at: <Go to WoS>://WOS:000442732300001 (accessed 03/08/2021).
 - Harrison, H. L., S. Rybraten and O. Aas, 2018: Hatching knowledge: a case study on the hybridization of local ecological knowledge and scientific knowledge in small-scale Atlantic salmon (Salmo salar) cultivation in Norway. *Hum. Ecol.*, **46**(4), 449-459, doi:10.1007/s10745-018-0001-3.
 - Harrison, M. T., B. R. Cullen and D. Armstrong, 2017: Management options for dairy farms under climate change: Effects of intensification, adaptation and simplification on pastures, milk production and profitability. *Agric. Syst.*, **155**, 19-32, doi:10.1016/j.agsy.2017.04.003.
 - Harrison, M. T., B. R. Cullen and R. P. Rawnsley, 2016: Modelling the sensitivity of agricultural systems to climate change and extreme climatic events. *Agric. Syst.*, **148**, 135-148, doi:10.1016/j.agsy.2016.07.006.
 - Harrod, C., A. Ramírez, J. Valbo-Jørgensen and S. Funge-Smith, 2018a: Current anthropogenic stress and projected effect of climate change on global inland fisheries. In: *Impacts of Climate Change on Fisheries and Aquaculture: Synthesis of Current Knowledge, Adaptation and Mitigation Options* [Barange, M., T. Bahri, M. C. M. Beveridge, K. L. Cochrane, S. Funge-Smith and F. Poulain (eds.)]. Food and Agricultural Organization of the United Nations,, Rome, Italy, pp. 393-448. ISBN 9789251306079.
- Harrod, C., A. Ramírez, J. Valbo-Jørgensen and S. Funge-Smith, 2018b: How climate change impacts inland fisheries. In: *Impacts of Climate Change on Fisheries and Aquaculture: Synthesis of Current Knowledge, Adaptation and Mitigation Options* [Barange, M., T. Bahri, M. C. M. Beveridge, K. L. Cochrane, S. Funge-Smith and F. Poulain (eds.)]. Food and Agriculture Organization of the United Nations, Rome, Italy, pp. 375-392. ISBN 9789251306079.
 - Harrod, C., F. Simmance, S. Funge-Smith and J. Valbo-Jørgensen, 2018c: Options and opportunities for supporting inland fisheries to cope with climate change adaptation in other sectors. In: *Impacts of*

5

6

7

8

9

10

11

12

13

14

15

16

17

18

19

20

21

22

23

24

25

29

30

31

32

33

34

35

36

37

38

39

40

41

42

43

44

- climate change on fisheries and aquaculture: synthesis of current knowledge, adaptation and mitigation options [Barange, M., T. Bahri, M. C. M. Beveridge, K. Cochrane, S. Funge-Smith and F. Poulain (eds.)]. FAO, Rome, pp. 567-584.
 - Hartiningtias, D., P. Z. Fulé and A. A. Gunawan, 2020: Wildfire effects on forest structure of Pinus merkusii in Sumatra, Indonesia. *For. Ecol. Manag.*, **457**, doi:10.1016/j.foreco.2019.117660.
 - Hasan, M. R. and S. Soto, 2017: *Improving Feed Conversion Ratio and Its Impact on Reducing Greenhouse Gas Emissions in Aquaculture*. Food and Agriculture Organization of the United Nations,, Rome, Italy, 33 pp. ISBN 9789251098868.
 - Hasegawa, T. et al., 2018: Risk of increased food insecurity under stringent global climate change mitigation policy. *Nat. Clim. Change*, **8**(8), 699-703, doi:10.1038/s41558-018-0230-x.
 - Hasegawa, T. et al., 2016: Rice free-air carbon dioxide enrichment studies to improve assessment of climate change effects on rice agriculture. In: *Improving Modeling Tools to Assess Climate Change Effects on Crop Response* [Hatfield, J. L. and D. Fleisher (eds.)]. American Society of Agronomy, Crop Science Society of America, Soil Science Society of America, Madison, WI, USA, pp. 45-68. ISBN 9780891183518.
 - Hasegawa, T. et al., 2021a: Extreme climate events increase risk of global food insecurity and adaptation needs. *Nat. Food*, **2**(8), 587-595, doi:10.1038/s43016-021-00335-4.
 - Hasegawa, T. et al., 2021b: A global dataset for the projected impacts of climate change on four major crops. *Biorxiv*, doi:10.1101/2021.05.27.444762.
 - Hassan, B. et al., 2020: Impact of climate change on freshwater ecosystem and its sustainable management. In: *Fresh Water Pollution Dynamics and Remediation* [Qadri, H., R. A. Bhat, M. A. Mehmood and G. H. Dar (eds.)]. Springer Nature, Singapore, Singapore. ISBN 9789811382785.
 - Hasselberg, A. E. et al., 2020: Fish for food and nutrition security in Ghana: challenges and opportunities. *Global Food Security-Agriculture Policy Economics and Environment*, **26**, 100380, doi:10.1016/j.gfs.2020.100380.
- Hassen, A. et al., 2017: Potential use of forage-legume intercropping technologies to adapt to climate-change impacts on mixed crop-livestock systems in Africa: a review. *Reg. Environ. Change*, **17**(6), 1713-1724, doi:10.1007/s10113-017-1131-7.
 - Havemann, T., C. Negra and F. Werneck, 2020: Blended finance for agriculture: exploring the constraints and possibilities of combining financial instruments for sustainable transitions. *Agric Human Values*, 1, 1-12, doi:10.1007/s10460-020-10131-8.
 - Havet, A. et al., 2014: Review of livestock farmer adaptations to increase forages in crop rotations in western France. *Agric. Ecosyst. Environ.*, **190**, 120-127, doi:10.1016/j.agee.2014.01.009.
 - Havlik, P. et al., 2014: Climate change mitigation through livestock system transitions. *Proc Natl Acad Sci U S A*, **111**(10), 3709-3714, doi:10.1073/pnas.1308044111.
 - Haworth, M., Y. Hoshika and D. Killi, 2016: Has the impact of rising CO2 on plants been exaggerated by meta-analysis of free air CO2 enrichment studies? *Front Plant Sci*, 7, 1153, doi:10.3389/fpls.2016.01153.
 - He, W. et al., 2019: Assessing alfalfa production under historical and future climate in eastern Canada: DNDC model development and application. *Environ. Model. Software*, **122**, 104540-104540, doi:10.1016/j.envsoft.2019.104540.
 - Heck, V., D. Gerten, W. Lucht and A. Popp, 2018: Biomass-based negative emissions difficult to reconcile with planetary boundaries. *Nat. Clim. Change*, **8**(2), 151-155, doi:10.1038/s41558-017-0064-y.
 - Heffernan, C., 2018: Climate change and multiple emerging infectious diseases. *Vet. J.*, **234**, 43-47, doi:10.1016/j.tvjl.2017.12.021.
- Heide-Jørgensen, M. P., 2018: Narwhal: Monodon monoceros. In: *Encyclopedia of Marine Mammals*, 2 ed.
 [Perrin, W. F., B. Würsig and J. G. M. Thewissen (eds.)]. Academic, Burlington, MA, USA, pp. 627-631. ISBN 97801237355539.
- Heinemann, J., D. S. Coray and D. S. Thaler, 2018: Exploratory fact-finding scoping study on "digital sequence information" on genetic resources for food and agriculture. Background Study Paper, No.
 68, UN FAO Rome.
- Heinemann, J. A. et al., 2014: Sustainability and innovation in staple crop production in the US Midwest. *Int. J. Agric. Sustain.*, **12**(1), 71-88, doi:10.1080/14735903.2013.806408.
- Heino, M. et al., 2020: A multi-model analysis of teleconnected crop yield variability in a range of cropping systems. *Earth Syst. Dyn.*, **11**, 113-128, doi:10.5194/esd-11-113-2020.

5

6

7

8

9

10

11

12

13

14

15

16

17

18

25

26

27

28

29

30

31

32

33

34

35

36

37

38

42

43

44

45

46

47

- Hejazi, M. et al., 2014: Long-term global water projections using six socioeconomic scenarios in an integrated assessment modeling framework. *Technol. Forecast. Soc. Change*, **81**, 205-226, doi:10.1016/j.techfore.2013.05.006.
 - Hellberg, R. S. and E. Chu, 2016: Effects of climate change on the persistence and dispersal of foodborne bacterial pathogens in the outdoor environment: A review. *Crit. Rev. Microbiol.*, **42**(4), 548-572, doi:10.3109/1040841X.2014.972335.
 - Hempel, S. and C. Menz, 2019: Indoor climate projections for European cattle barns, V1. *Mendeley Data*. Available at: https://doi.org/10.17632/tjp8h523p7.1 (accessed 03/08/2021).
 - Henchion, M. et al., 2017: Future protein supply and demand: strategies and factors influencing a sustainable equilibrium. *Foods*, **6**(7), 53, doi:10.3390/foods6070053.
 - Henders, S., U. M. Persson and T. Kastner, 2015: Trading forests: land-use change and carbon emissions embodied in production and exports of forest-risk commodities. *Environ. Res. Lett.*, **10**(12), 125012, doi:10.1088/1748-9326/10/12/125012.
 - Henderson, B. et al., 2018: The economic potential of residue management and fertilizer use to address climate change impacts on mixed smallholder farmers in Burkina Faso. *Agric. Syst.*, **167**, 195-205, doi:10.1016/j.agsy.2018.09.012.
 - Hendrix, C. S., 2018: Searching for climate-conflict links. *Nat. Clim. Change*, **8**(3), 190-191, doi:10.1038/s41558-018-0083-3.
- Hennon, G. M. M. and S. T. Dyhrman, 2020: Progress and promise of omics for predicting the impacts of climate change on harmful algal blooms. *Harmful Algae*, **91**, 101587-101587, doi:10.1016/j.hal.2019.03.005.
- Henry, B. K., R. J. Eckard and K. A. Beauchemin, 2018: Review: Adaptation of ruminant livestock production systems to climate changes. *Animal*, **12**(s2), s445-s456, doi:10.1017/S1751731118001301.
 - Henry, R. C. et al., 2019: The role of global dietary transitions for safeguarding biodiversity. *Global Environ. Change*, **58**, 101956-101956, doi:10.1016/j.gloenvcha.2019.101956.

 - Herbert, E. R. et al., 2015: A global perspective on wetland salinization: ecological consequences of a growing threat to freshwater wetlands. *Ecosphere*, **6**(10), 206, doi:10.1890/Es14-00534.1.
 - Herbut, P., S. Angrecka, D. Godyń and G. Hoffmann, 2019: The Physiological and Productivity Effects of Heat Stress in Cattle: A Review. *Annals of Animal Science*, **19**(3), 579-593, doi:10.2478/aoas-2019-0011.
 - Herforth, A. and S. Ahmed, 2015: The food environment, its effects on dietary consumption, and potential for measurement within agriculture-nutrition interventions. *Food Secur.*, **7**(3), 505-520, doi:10.1007/s12571-015-0455-8.
- Herman-Mercer, N. M. et al., 2019: Vulnerability of subsistence systems due to social and environmental change: a case study in the Yukon-Kuskokwim Delta, Alaska. *Arctic*, **72**(3), 258-272, doi:10.14430/arctic68867.
 - Herman-Mercer, N. M., R. A. Loehman, R. C. Toohey and C. Paniyak, 2020: Climate- and disturbance-driven changes in subsistence berries in coastal Alaska: indigenous knowledge to inform ecological inference. *Hum. Ecol.*, **48**(1), 85-99, doi:10.1007/s10745-020-00138-4.
 - Hernández-Morcillo, M. et al., 2018: Scanning agroforestry-based solutions for climate change mitigation and adaptation in Europe. *Environ. Sci. Policy*, **80**, 44-52, doi:10.1016/j.envsci.2017.11.013.
 - Hernroth, B. E. and S. P. Baden, 2018: Alteration of host-pathogen interactions in the wake of climate change Increasing risk for shellfish associated infections? *Environ. Res.*, **161**, 425-438, doi:10.1016/j.envres.2017.11.032.
- Herrero, M. et al., 2020: Innovation can accelerate the transition towards a sustainable food system. *Nat. Food*, **1**(5), 266-272, doi:10.1038/s43016-020-0074-1.
- Herrero, M. et al., 2017: Farming and the geography of nutrient production for human use: a transdisciplinary analysis. *Lancet Planet. Health*, **1**(1), E33-E42, doi:10.1016/s2542-5196(17)30007-4.
- Herrero, M. et al., 2015: Livestock and the environment: what have we learned in the past decade? *Annual Review of Environment and Resources*, **40**(1), 177-202, doi:10.1146/annurev-environ-031113-093503.

- Herring, S. C. et al., 2018: Explaining Extreme Events of 2016 from a Climate Perspective. *Bull. Am. Meterol. Soc.*, **99**(1), S1-S157, doi:10.1175/BAMS-ExplainingExtremeEvents2016.1.
- Hertel, T. W. and U. L. C. Baldos, 2016: Attaining food and environmental security in an era of globalization. *Glob. Environ. Change*, **41**, 195-205, doi:10.1016/j.gloenvcha.2016.10.006.
 - Hertel, T. W. and C. Z. de Lima, 2020: Viewpoint: climate impacts on agriculture: searching for keys under the streetlight. *Food Policy*, **95**, doi:10.1016/j.foodpol.2020.101954.
 - Heslin, A., 2021: Riots and resources: How food access affects collective violence. *Journal of Peace Research*, **58**(2), 199-214, doi:10.1177/0022343319898227.
 - Hickey, G. M. and N. Unwin, 2020: Addressing the triple burden of malnutrition in the time of COVID-19 and climate change in small island developing states: what role for improved local food production? *Food Secur*, **12**, 1-5, doi:10.1007/s12571-020-01066-3.
 - Hickman, J. E. et al., 2017: Nonlinear response of nitric oxide fluxes to fertilizer inputs and the impacts of agricultural intensification on tropospheric ozone pollution in Kenya. *Glob Chang Biol*, **23**(8), 3193-3204, doi:10.1111/gcb.13644.
 - Hicks, C. C. et al., 2019: Harnessing global fisheries to tackle micronutrient deficiencies. *Nature*, **574**(7776), 95-98, doi:10.1038/s41586-019-1592-6.
 - Hicks Pries, C. E. et al., 2018: Response to comment on "The whole-soil carbon flux in response to warming". *Science*, **359**(6378), eaao0457, doi:10.1126/science.aao0457.
 - Hicks Pries, C. E., C. Castanha, R. C. Porras and M. S. Torn, 2017: The whole-soil carbon flux in response to warming. *Science*, **355**(6332), 1420-1423, doi:10.1126/science.aal1319.
 - Hidalgo, H. A., 2015: Vulnerability assessment of agri-ecotourism communities as influenced by climate change. *International Journal on Advanced Science, Engineering and Information Technology*, **5**(6), 379, doi:10.18517/ijaseit.5.6.553.
 - Hidalgo, M., V. Mihneva, M. Vasconcellos and M. Bernal, 2018: Climate change impacts, vulnerabilities and adaptations: Mediterranean Sea and the Black Sea marine fisheries. In: *Impacts of Climate Change on Fisheries and Aquaculture: Synthesis of Current Knowledge, Adaptation and Mitigation Options*. [Barange, M., T. Bahri, M. C. M. Beveridge, K. L. Cochrane, S. Funge-Smith and F. Poulain (eds.)]. Food and Agriculture Organization of the United Nations,, Rome, Italy, pp. 139-158. ISBN 9789251306079.
 - Hill, S., 2014: Considerations for enabling the ecological redesign of organic and conventional agriculture: A social ecology and psychosocial perspective. [Bellon, S. and S. Penvern (eds.)]. Springer Science+Business Media, Dordrecht, pp. 401-422.
 - Hilmi, N. et al., 2014: Exposure of Mediterranean countries to ocean acidification. *Water*, **6**(6), 1719-1744, doi:10.3390/w6061719.
 - Hiltner, U. et al., 2021: Climate change alters the ability of neotropical forests to provide timber and sequester carbon. *For. Ecol. Manag.*, **492**, 119166, doi:10.1016/j.foreco.2021.119166.
 - Hitchcock, R., 2016: From Local to Global: Perceptions and Realities of Environmental Change Among Kalahari San. In: *Anthropology and Climate Change: From Encounters to Actions* [Crate, S. A. and M. Nuttall (eds.)]. Routledge, Oxon, United Kingdom and New York, NY, USA, pp. 250-262. ISBN 9781598743333.
 - Hixson, S. M. and M. T. Arts, 2016: Climate warming is predicted to reduce omega-3, long-chain, polyunsaturated fatty acid production in phytoplankton. *Glob Chang Biol*, **22**(8), 2744-2755, doi:10.1111/gcb.13295.
 - Hlásny, T. et al., 2021: Devastating outbreak of bark beetles in the Czech Republic: drivers, impacts, and management implications. *For. Ecol. Manag.*, **490**, doi:10.1016/j.foreco.2021.119075.
 - HLPE, 2013: *Investing in Smallholder Agriculture for Food Security*. HLPE Report, High Level Panel of Experts on Food Security and Nutrition of the Committee on World Food Security,, Rome, Italy, 112 pp. Available at: <u>Good Toward Security</u>, (accessed 03/08/2021).
 - HLPE, 2014: Sustainable Fisheries and Aquaculture for Food Security and Nutrition. HLPE Report, High Level Panel of Experts on Food Security and Nutrition of the Committee on World Food Security, , Rome, Italy, 119 pp. Available at: http://www.fao.org/3/i3844e/i3844e.pdf (accessed 03/08/2021).
- HLPE, 2017a: *Nutrition and Food Systems*. HLPE Report, High Level Panel of Experts on Food Security and Nutrition of the Committee on World Food Security,, 152 pp. Available at: http://www.fao.org/3/i7846e/i7846e.pdf (accessed 03/08/2021).
- HLPE, 2017b: Sustainable Forestry for Food Security and Nutrition. HLPE Report, High Level Panel of
 Experts on Food Security and Nutrition of the Committee on World Food Security,, Rome, Italy, 137
 pp. Available at: http://www.fao.org/3/i7395e/i7395e.pdf (accessed 03/08/2021).

- HLPE, 2019: Agroecological and Other Innovative Approaches for Sustainable Agriculture and Food Systems that Enhance Food Security and Nutrition. HLPE Report, High Level Panel of Experts on Food Security and Nutrition of the Committee on World Food Security,, Rome, Italy, 163 pp. Available at: http://www.fao.org/3/ca5602en/ca5602en.pdf (accessed 03/08/2021).
- HLPE, 2020: Impacts of COVID-19 on Food Security and Nutrition: Developing Effective Policy Responses to Address the Hunger and Malnutrition Pandemic. HLPE Issues Paper, High Level Panel of Experts on Food Security and Nutrition of the Committee on World Food Security,, Rome, Italy, 22 pp. Available at: https://doi.org/10.4060/cb1000en (accessed 03/08/2021).
 - HLPE, 2021: Promoting youth engagement and employment in agriculture and food systems. High Level Panel of Experts (HLPE) of UN Committee for World Food Security Food and Agricultural Organization (FAO).
 - Hobbs, N. T. et al., 2008: Fragmentation of rangelands: implications for humans, animals, and landscapes. *Glob. Environ. Change*, **18**(4), 776-785, doi:10.1016/j.gloenvcha.2008.07.011.
 - Hobbs, R. J., L. E. Valentine, R. J. Standish and S. T. Jackson, 2018: Movers and stayers: novel assemblages in changing environments. *Trends Ecol. Evol.*, **33**(2), 116-128, doi:10.1016/j.tree.2017.11.001.
 - Hobday, A. J. et al., 2017: *National climate change adaptation research plan marine biodiversity and resources: update 2017.*, National Climate Change Adaptation Research Facility, Gold Coast, 75 pp.
 - Hobday, A. J. et al., 2018: A framework for combining seasonal forecasts and climate projections to aid risk management for fisheries and aquaculture. *Front. Mar. Sci.*, **5**, doi:10.3389/fmars.2018.00137.
 - Hochman, Z., D. L. Gobbett and H. Horan, 2017: Climate trends account for stalled wheat yields in Australia since 1990. *Glob Chang Biol*, **23**(5), 2071-2081, doi:10.1111/gcb.13604.
 - Hodges, R. J., J. C. Buzby and B. Bennett, 2011: Postharvest losses and waste in developed and less developed countries: opportunities to improve resource use. *J. Agric. Sci.*, **149**, 37-45, doi:10.1017/S0021859610000936.
 - Hoegh-Guldberg, O. et al., 2018: Impacts of 1.5°C Global Warming on Natural and Human Systems. In: Global Warming of 1.5°C. An IPCC Special Report on the impacts of global warming of 1.5°C above pre-industrial levels and related global greenhouse gas emission pathways, in the context of strengthening the global response to the threat of climate change, sustainable development, and efforts to eradicate poverty [Masson-Delmotte, V., P. Zhai, H. O. Pörtner, D. Roberts, J. Skea, P. R. Shukla, A. Pirani, W. Moufouma-Okia, C. Péan, R. Pidcock, S. Connors, J. B. R. Matthews, Y. Chen, X. Zhou, M. I. Gomis, E. Lonnoy, T. Maycock, M. Tignor and T. Waterfield (eds.)].
 - Hoffman, J. S., V. Shandas and N. Pendleton, 2020: The effects of historical housing policies on resident exposure to intra-urban heat: a study of 108 US urban areas. *Climate*, **8**(1), 12, doi:10.3390/cli8010012.
 - Hofmeijer, I. et al., 2013: Community vulnerability to the health effects of climate change among indigenous populations in the Peruvian Amazon: a case study from Panaillo and Nuevo Progreso. *Mitig. Adapt. Strateg. Glob. Change*, **18**(7), 957-978, doi:10.1007/s11027-012-9402-6.
 - Holland, R. A. et al., 2015: A synthesis of the ecosystem services impact of second generation bioenergy crop production. *Renewable and Sustainable Energy Reviews*, **46**, 30-40, doi:10.1016/j.rser.2015.02.003.
 - Holmes, I., K. R. Kirby and C. Potvin, 2017: Agroforestry within REDD plus: experiences of an indigenous Embera community in Panama. *Agroforestry Systems*, **91**(6), 1181-1197, doi:10.1007/s10457-016-0003-3
 - Holsman, K. K. et al., 2020: Ecosystem-based fisheries management forestalls climate-driven collapse. *Nat Commun*, 11(1), 4579, doi:10.1038/s41467-020-18300-3.
- Holsman, K. K. et al., 2019: Towards climate resiliency in fisheries management. *ICES J. Mar. Sci.*, **76**(5), 1368-1378, doi:10.1093/icesjms/fsz031.
 - Holt-Giménez, E., A. Shattuck and I. Van Lammeren, 2021: Thresholds of resistance: agroecology, resilience and the agrarian question. *The Journal of Peasant Studies*, **48**(4), 715-733, doi:10.1080/03066150.2020.1847090.
- Honkaniemi, J., W. Rammer and R. Seidl, 2020: Norway spruce at the trailing edge: the effect of landscape configuration and composition on climate resilience. *Landsc Ecol*, **35**(3), 591-606, doi:10.1007/s10980-019-00964-v.
- Hopping, K. A., S. M. Chignell and E. F. Lambin, 2018: The demise of caterpillar fungus in the Himalayan region due to climate change and overharvesting. *Proceedings of the National Academy of Sciences of the United States of America*, **115**(45), 11489-11494, doi:10.1073/pnas.1811591115.

12

13

14

15

16

19

20

21

22

25

26

27

28

29

30

31

32

33

34

35

36

37

38

39

40

41

42

43

44

45

46

50

51

- Hopping, K. A., C. R. Yangzong and J. A. Klein, 2016: Local knowledge production, transmission, and the importance of village leaders in a network of Tibetan pastoralists coping with environmental change. *Ecol. Soc.*, **21**(1), 25, doi:10.5751/Es-08009-210125.
- Horst, M., N. McClintock and L. Hoey, 2017: The intersection of planning, urban agriculture, and food justice: a review of the literature. *Journal of the American Planning Association*, **83**(3), 277-295, doi:10.1080/01944363.2017.1322914.
- Horstkotte, T. et al., 2017: Human-animal agency in reindeer management: Sami herders' perspectives on vegetation dynamics under climate change. *Ecosphere*, **8**(9), e01931, doi:10.1002/ecs2.1931.
- Hosonuma, N. et al., 2012: An assessment of deforestation and forest degradation drivers in developing countries. *Environ. Res. Lett.*, 7(4), 044009, doi:10.1088/1748-9326/7/4/044009.
 - Hossain, M. A. R., M. Ahmed, E. Ojea and J. A. Fernandes, 2018: Impacts and responses to environmental change in coastal livelihoods of south-west Bangladesh. *Sci. Total Environ.*, **637-638**, 954-970, doi:10.1016/j.scitotenv.2018.04.328.
 - Houser, M. and D. Stuart, 2019: An accelerating treadmill and an overlooked contradiction in industrial agriculture: climate change and nitrogen fertilizer. *J. Agrar. Change*, **20**(2), 215-237, doi:10.1111/joac.12341.
- Houston, R. D. et al., 2020: Harnessing genomics to fast-track genetic improvement in aquaculture. *Nat. Rev. Genet.*, **21**(7), 389-409, doi:10.1038/s41576-020-0227-y.
 - Hristov, A. N. et al., 2018: Climate change effects on livestock in the Northeast US and strategies for adaptation. *Clim. Change*, **146**(1-2), 33-45, doi:10.1007/s10584-017-2023-z.
 - Hsiang, S. et al., 2017: Estimating economic damage from climate change in the United States. *Science*, **356**(6345), 1362-1369, doi:10.1126/science.aal4369.
- Hu, H. and L. Xiong, 2014: Genetic engineering and breeding of drought-resistant crops. *Annu. Rev. Plant Biol.*, **65**(1), 715-741, doi:10.1146/annurev-arplant-050213-040000.
 - Hua, K. et al., 2019: The Future of Aquatic Protein: Implications for Protein Sources in Aquaculture Diets. *One Earth*, **1**(3), 316-329, doi:10.1016/j.oneear.2019.10.018.
 - Huaman, E. S. and L. A. Valdiviezo, 2014: Indigenous knowledge and education from the Quechua community to school: beyond the formal/non-formal dichotomy. *Int. J. Qual. Stud. Educ.*, **27**(1), 65-87, doi:10.1080/09518398.2012.737041.
 - Huang, J. and H. Hao, 2020: Effects of climate change and crop planting structure on the abundance of cotton bollworm, Helicoverpa armigera (Hubner) (Lepidoptera: Noctuidae). *Ecol Evol*, **10**(3), 1324-1338, doi:10.1002/ece3.5986.
 - Huang, J., A. E. Hartemink and C. J. Kucharik, 2021: Soil-dependent responses of US crop yields to climate variability and depth to groundwater. *Agric. Syst.*, **190**, 103085, doi:10.1016/j.agsy.2021.103085.
 - Hubau, W. et al., 2020: Asynchronous carbon sink saturation in African and Amazonian tropical forests. *Nature*, **579**(7797), 80-87, doi:10.1038/s41586-020-2035-0.
 - Hules, M. and S. J. Singh, 2017: India's land grab deals in Ethiopia: Food security or global politics? *Land Use Policy*, **60**, 343-351, doi:10.1016/j.landusepol.2016.10.035.
 - Humphries, S. et al., 2015: Synergies at the interface of farmer–scientist partnerships: agricultural innovation through participatory research and plant breeding in Honduras. *Agric. Food Secur.*, **4**(1), 1-17, doi:10.1186/s40066-015-0046-0.
 - Hunsberger, C. et al., 2017: Climate change mitigation, land grabbing and conflict: towards a landscape-based and collaborative action research agenda. *Can. J. Dev. Stud.*, **38**(3), 305-324, doi:10.1080/02255189.2016.1250617.
 - Huntington, H. P. et al., 2015: Vessels, risks, and rules: planning for safe shipping in Bering Strait. *Mar. Policy*, **51**, 119-127, doi:10.1016/j.marpol.2014.07.027.
- Huntington, H. P., L. T. Quakenbush and M. Nelson, 2017: Evaluating the effects of climate change on indigenous marine mammal hunting in northern and western Alaska using traditional knowledge. *Front. Mar. Sci.*, **4**, 319, doi:10.3389/fmars.2017.00319.
 - Hupp, J., M. Brubaker, K. Wilkinson and J. Williamson, 2015: How are your berries? Perspectives of Alaska's environmental managers on trends in wild berry abundance. *Int J Circumpolar Health*, **74**, 28704, doi:10.3402/ijch.v74.28704.
- Huq, N., A. Bruns, L. Ribbe and S. Huq, 2017: Mainstreaming ecosystem services based climate change adaptation (EbA) in Bangladesh: status, challenges and opportunities. *Sustainability*, **9**(6), 926, doi:10.3390/su9060926.

- Huq, N. and A. Stubbings, 2016: How is the role of ecosystem services considered in local level flood management policies: case study in Cumbria, England. *Journal of Environmental Assessment Policy* and Management, 17(04), 1550032, doi:10.1142/s1464333215500325.
 - Hurlbert, M. et al., 2019: Risk management and decision-making in relation to sustainable development. In: Climate Change and Land: an IPCC special report on climate change, desertification, land degradation, sustainable land management, food security, and greenhouse gas fluxes in terrestrial ecosystems [Shukla, P. R., J. Skea, E. Calvo Buendia, V. Masson-Delmotte, H. O. Pörtner, D. C. Roberts, P. Zhai, R. Slade, S. Connors, R. van Diemen, M. Ferrat, E. Haughey, S. Luz, S. Neogi, M. Pathak, J. Petzold, J. Portugal Pereira, P. Vyas, E. Huntley, K. Kissick, M. Belkacemi and J. Malley (eds.)]
 - Hussain, A., G. Rasul, B. Mahapatra and S. Tuladhar, 2016: Household food security in the face of climate change in the Hindu-Kush Himalayan region. *Food Secur.*, **8**(5), 921-937, doi:10.1007/s12571-016-0607-5.
 - Hussain, M. I., M. Farooq, A. Muscolo and A. Rehman, 2020: Crop diversification and saline water irrigation as potential strategies to save freshwater resources and reclamation of marginal soils-a review. *Environ Sci Pollut Res Int*, **27**(23), 28695-28729, doi:10.1007/s11356-020-09111-6.
 - Hutter, S. E. et al., 2018: Assessing changing weather and the El Nino Southern Oscillation impacts on cattle rabies outbreaks and mortality in Costa Rica (1985-2016). *BMC Vet Res*, **14**(1), 285, doi:10.1186/s12917-018-1588-8.
 - Huyer, S. et al., 2019: *Learning and action for gender-transformative climate-smart agriculture*. Wageningen, The Netherlands, 26-26 pp.
 - Huyer, S. and S. Partey, 2020: Weathering the storm or storming the norms? Moving gender equality forward in climate-resilient agriculture Introduction to the Special Issue on Gender Equality in Climate-Smart Agriculture: Approaches and Opportunities. *Clim. Change*, **158**(1), 1-12, doi:10.1007/s10584-019-02612-5.
 - Hvas, M. and F. Oppedal, 2019: Physiological responses of farmed Atlantic salmon and two cohabitant species of cleaner fish to progressive hypoxia. *Aquaculture*, **512**, 734353, doi:10.1016/j.aquaculture.2019.734353.
 - Ickowitz, A. et al., 2019: Agricultural intensification, dietary diversity, and markets in the global food security narrative. *Global Food Security-Agriculture Policy Economics and Environment*, **20**, 9-16, doi:10.1016/j.gfs.2018.11.002.
 - IFAD, 2019: Creating opportunities for rural youth. 2019 Rural Development Report. International Fund for Agricultural Development. Available at:

 https://www.ifad.org/documents/38714170/41133075/RDR_report.pdf/7282db66-2d67-b514-d004-5ec25d9729a0.
 - IGAD, 2020: Food Security and Nutrition Response Strategy. Intergovernmental Authority on Development,, 62 pp. Available at: <Go to WoS>://WOS:000398922100006 (accessed 05/08/2021).
 - Iiyama, M. et al., 2017: Understanding patterns of tree adoption on farms in semi-arid and sub-humid Ethiopia. *Agroforestry Systems*, **91**(2), 271-293, doi:10.1007/s10457-016-9926-y.
 - Iiyama, M. et al., 2018: Addressing the paradox the divergence between smallholders' preference and actual adoption of agricultural innovations. *Int. J. Agric. Sustain.*, **16**(6), 472-485, doi:10.1080/14735903.2018.1539384.
 - Iizumi, T., 2019: Emerging adaptation to climate change in agriculture. In: *Adaptation to Climate Change in Agriculture: Research and Practices* [Iizumi, T., R. Hirata and R. Matsuda (eds.)]. Springer Nature, Singapore, Singapore, pp. 3-16. ISBN 9789811392344.
 - Iizumi, T. et al., 2021a: Rising temperatures and increasing demand challenge wheat supply in Sudan. *Nat. Food*, **2**(1), 19-27, doi:10.1038/s43016-020-00214-4.
 - Iizumi, T. et al., 2017: Responses of crop yield growth to global temperature and socioeconomic changes. *Sci Rep*, 7(1), 7800, doi:10.1038/s41598-017-08214-4.
 - Iizumi, T. and N. Ramankutty, 2016: Changes in yield variability of major crops for 1981-2010 explained by climate change. *Environ. Res. Lett.*, **11**(3), 034003, doi:10.1088/1748-9326/11/3/034003.
- Iizumi, T. et al., 2020: Climate change adaptation cost and residual damage to global crop production. *Clim. Res.*, **80**(3), 203-218, doi:10.3354/cr01605.
- Iizumi, T. et al., 2018: Crop production losses associated with anthropogenic climate change for 1981-2010 compared with preindustrial levels. *Int. J. Climatol.*, **38**(14), 5405-5417, doi:10.1002/joc.5818.

- Iizumi, T. et al., 2021b: Global within-season yield anomaly prediction for major crops derived using seasonal forecasts of large-scale climate indices and regional temperature and precipitation. *Weather Forecast.*, **36**(1), 285-299, doi:10.1175/waf-d-20-0097.1.
 - Iizumi, T. and R. Wagai, 2019: Leveraging drought risk reduction for sustainable food, soil and climate via soil organic carbon sequestration. *Sci. Rep.*, **9**, 19744, doi:10.1038/s41598-019-55835-y.
 - Ilboudo Nébié, E. K., D. Ba and A. Giannini, 2021: Food security and climate shocks in Senegal: Who and where are the most vulnerable households? *Glob. Food Secur.*, **29**, 100513-100513, doi:10.1016/j.gfs.2021.100513.
 - Im, E. S., J. S. Pal and E. A. B. Eltahir, 2017: Deadly heat waves projected in the densely populated agricultural regions of South Asia. *Sci Adv*, **3**(8), e1603322, doi:10.1126/sciadv.1603322.
 - Imbach, P. et al., 2017: Coupling of pollination services and coffee suitability under climate change. *Proc Natl Acad Sci U S A*, **114**(39), 10438-10442, doi:10.1073/pnas.1617940114.
 - Imbong, J. D., 2021: "Bungkalan" and the Manobo-Pulangihon tribe's resistance to corporate land-grab in Bukidnon, Mindanao. *AlterNative*, **17**(1), 23-31, doi:10.1177/1177180120967724.
 - Inaotombi, S. and P. C. Mahanta, 2019: Pathways of socio-ecological resilience to climate change for fisheries through indigenous knowledge. *Hum. Ecol. Risk Assess.*, **25**(8), 2032-2044, doi:10.1080/10807039.2018.1482197.
 - Ingalls, M. L. et al., 2018: The transboundary displacement of deforestation under REDD+: Problematic intersections between the trade of forest-risk commodities and land grabbing in the Mekong region. *Global Environ. Change*, **50**(November 2017), 255-267, doi:10.1016/j.gloenycha.2018.04.003.
 - Ingram, D. J., 2020: Wild meat in changing times. *Journal of Ethnobiology*, **40**(2), 117-130, doi:10.2993/0278-0771-40.2.117.
 - Ioannou, L. G. et al., 2017: Time-motion analysis as a novel approach for evaluating the impact of environmental heat exposure on labor loss in agriculture workers. *Temperature*, **4**(3), 330-340, doi:10.1080/23328940.2017.1338210.
 - IPBES, 2019: Summary for policymakers of the global assessment report on biodiversity and ecosystem services of the Intergovernmental Science-Policy Platform on Biodiversity and Ecosystem Services [Díaz, S., J. Settele, E. S. Brondízio E.S., H. T. Ngo, M. Guèze, J. Agard, A. Arneth, P. Balvanera, K. A. Brauman, S. H. M. Butchart, K. M. A. Chan, L. A. Garibaldi, K. Ichii, J. Liu, S. M. Subramanian, G. F. Midgley, P. Miloslavich, Z. Molnár, D. Obura, A. Pfaff, S. Polasky, A. Purvis, J. Razzaque, B. Reyers, R. Roy Chowdhury, Y. J. Shin, I. J. Visseren-Hamakers, K. J. Willis and C. N. Zayas (eds.)]. IPBES secretariat, Bonn, Germany.
 - IPCC, 2018: Global Warming of 1.5°C. An IPCC Special Report on the impacts of global warming of 1.5°C above pre-industrial levels and related global greenhouse gas emission pathways, in the context of strengthening the global response to the threat of climate change, sustainable development, and efforts to eradicate poverty.
 - IPCC, 2019a: Annex I: Glossary [van Diemen, R. (ed.)]. In: Climate Change and Land: an IPCC special report on climate change, desertification, land degradation, sustainable land management, food security, and greenhouse gas fluxes in terrestrial ecosystems [Shukla, P. R., J. Skea, E. Calvo Buendia, V. Masson-Delmotte, H. O. Pörtner, D. C. Roberts, P. Zhai, R. Slade, S. Connors, R. van Diemen, M. Ferrat, E. Haughey, S. Luz, S. Neogi, M. Pathak, J. Petzold, J. Portugal Pereira, P. Vyas, E. Huntley, K. Kissick, M. Belkacemi and J. Malley (eds.)], pp. In press.
 - IPCC, 2019b: Climate Change and Land: An IPCC Special Report on climate change, desertification, land degradation, sustainable land management, food security, and greenhouse gas fluxes in terrestrial ecosystems [P.R. Shukla, J. S., E. Calvo Buendia, V. Masson-Delmotte, H.- O. Pörtner, D. C. Roberts, P. Zhai, R. Slade, S. Connors, R. van Diemen, M. Ferrat, E. Haughey, S. Luz, S. Neogi, M. Pathak, J. Petzold, J. Portugal Pereira, P. Vyas, E. Huntley, K. Kissick, M. Belkacemi, J. Malley (ed.)].
 - IPCC, 2019c: *IPCC Special Report on the Ocean and Cryosphere in a Changing Climate* [Pörtner, H. O. (ed.)].
- IPCC, 2021: Climate Change 2021: The Physical Science Basis. Contribution of Working Group I to the
 Sixth Assessment Report of the Intergovernmental Panel on Climate Change. [Masson-Delmotte, V.,
 P. Zhai, A. Pirani, S. L. Connors, C. Péan, S. Berger, N. Caud, Y. Chen, L. Goldfarb, M. I. Gomis,
 M. Huang, K. Leitzell, E. Lonnoy, J. B. R. Matthews, T. K. Maycock, T. Waterfield, O. Yelekçi, R.
 Yu and B. Zhou (eds.)]. Cambridge University Press.

- IPPC Secretariat, 2021: Scientific review of the impact of climate change on plant pests- A global challenge to prevent and mitigate plant pest risks in agriculture, forestry and ecosystems. FAO on behalf of the IPPC Secretariat, Rome, Italy. ISBN 978-92-5-134435-4.
 - Irimia, L. M., C. V. Patriche and O. C. Murariu, 2018: The impact of climate change on viticultural potential and wine grape varieties of a temperate wine growing region. *Appl. Ecol. Environ. Res.*, **16**(3), 2663-2680, doi:10.15666/aeer/1603-26632680.
 - Isakson, S. R., 2014: Food and finance: the financial transformation of agro-food supply chains. *J. Peasant Stud.*, **41**(5), 749-775, doi:10.1080/03066150.2013.874340.
 - Isakson, S. R., 2015: Derivatives for development? Small-farmer vulnerability and the financialization of climate risk management. *J. Agrar. Change*, **15**(4), 569-580, doi:10.1111/joac.12124.
 - Isbell, F. et al., 2017: Benefits of increasing plant diversity in sustainable agroecosystems. *J. Ecol.*, **105**(4), 871-879, doi:10.1111/1365-2745.12789.
 - Ishigooka, Y. et al., 2021: Revision of estimates of climate change impacts on rice yield and quality in Japan by considering the combined effects of temperature and CO2 concentration. *J. Agric. Meteorol*, 77(2), 139-149, doi:10.2480/agrmet.D-20-00038.
 - Islam, M. M. et al., 2019: Vulnerability of inland and coastal aquaculture to climate change: evidence from a developing country. *Aquaculture and Fisheries*, **4**(5), 183-189, doi:10.1016/j.aaf.2019.02.007.
 - Istomin, K. V. and J. O. Habeck, 2016: Permafrost and indigenous land use in the northern Urals: Komi and Nenets reindeer husbandry. *Polar Science*, **10**(3), 278-287, doi:10.1016/j.polar.2016.07.002.
 - Iticha, B. and A. Husen, 2019: Adaptation to climate change using indigenous weather forecasting systems in Borana pastoralists of southern Ethiopia. *Clim. Dev.*, **11**(7), 564-573, doi:10.1080/17565529.2018.1507896.
 - Ito, A. et al., 2018: Comparative phenology of dormant Japanese pear (Pyrus pyrifolia) flower buds: a possible cause of 'flowering disorder'. *Tree Physiol*, **38**(6), 825-839, doi:10.1093/treephys/tpx169.
 - Iversen, M. et al., 2014: Detection of transgenes in local maize varieties of small-scale farmers in eastern cape, South Africa. *PLoS One*, 9(12), e116147, doi:10.1371/journal.pone.0116147.
 - Iverson, L. R., A. M. Prasad, M. P. Peters and S. N. Matthews, 2019: Facilitating adaptive forest management under climate change: a spatially specific synthesis of 125 species for habitat changes and assisted migration over the eastern United States. *Forests*, **10**(11), 989, doi:10.3390/f10110989.
 - Jachnik, R., R. M. Mirabile and A. Dobrinevski, 2019: *Tracking Finance Flows Towards Assessing their Consistency with Climate Objectives*. OECD Environment Working Papers, Organization for Economic Co-operation and Development, Paris, France, 42 pp. Available at: <a href="mailto:socialization-cond-to-operation-cond-
 - Jacka, J. K., 2016: Correlating local knowledge with climatic data: Porgeran experiences of climate change in Papua New Guinea. In: *Anthropology and Climate Change: From Actions to Transformations, 2nd Edition*, 2 ed. [Crate, S. A. and M. Nuttall (eds.)]. Routledge, New York, NY, USA and Oxon, United Kingdom, pp. 186-199. ISBN 9781629580005.
 - Jackley, J., L. Gardner, A. F. Djunaedi and A. K. Salomon, 2016: Ancient clam gardens, traditional management portfolios, and the resilience of coupled human-ocean systems. *Ecol. Soc.*, 21(4).
 - Jacobi, J., S. Rist and M. A. Altieri, 2017: Incentives and disincentives for diversified agroforestry systems from different actors' perspectives in Bolivia. *Int. J. Agric. Sustain.*, **15**(4), 365-379, doi:10.1080/14735903.2017.1332140.
 - Jacobson, C., S. Crevello, C. Chea and B. Jarihani, 2019: When is migration a maladaptive response to climate change? *Reg. Environ. Change*, **19**(1), 101-112, doi:10.1007/s10113-018-1387-6.
 - Jactel, H. et al., 2018: Positive biodiversity-productivity relationships in forests: climate matters. *Biol. Lett.*, **14**(4), 20170747, doi:10.1098/rsbl.2017.0747.
 - Jaeger, C. et al., 2019: Mass balanced based LCA of a common carp-lettuce aquaponics system. *Aquac Eng*, **84**, 29-41, doi:10.1016/j.aquaeng.2018.11.003.
 - Jagermeyr, J. and K. Frieler, 2018: Spatial variations in crop growing seasons pivotal to reproduce global fluctuations in maize and wheat yields. *Sci Adv*, **4**(11), eaat4517, doi:10.1126/sciadv.aat4517.
 - Jägermeyr, J. et al., 2021: Climate change signal in global agriculture emerges earlier in new generation of climate and crop models". *Nat. Food*, **in press**, doi:10.21203/rs.3.rs-101657/v1.
 - Jägermeyr, J., A. Pastor, H. Biemans and D. Gerten, 2017: Reconciling irrigated food production with environmental flows for Sustainable Development Goals implementation. *Nat Commun*, **8**, 15900, doi:10.1038/ncomms15900.

8

9

10

11

14

15

16

17

18

19

20

21

24

25

26

27

28

29

30

31

32

33

34

35

36

37

38

39

40

41

46

- Jain, N. and R. S. Nadgauda, 2013: Commiphora wight (Arnott) Bhandari—a natural source of guggulsterone: facing a high risk of extinction in its natural habitat. *Am. J. Plant Sci.*, **4**(6), 57-68, doi:10.4236/ajps.2013.46A009.
- Jalloh, A. et al., 2013: *West African agriculture and climate change: A comprehensive analysis*. IFPRI Issue Brief, International Food Policy Research Institute, Washington, DC, USA, 4 pp. Available at: <Go to WoS>://WOS:000450572900007 (accessed 06/08/2021).
 - Jamero, M. L., M. Onuki, M. Esteban and N. Tan, 2018: Community-based adaptation in low-lying islands in the Philippines: challenges and lessons learned. *Reg. Environ. Change*, **18**(8), 2249-2260, doi:10.1007/s10113-018-1332-8.
 - James, S. J. and C. James, 2010: The food cold-chain and climate change. *Food Res. Int.*, **43**(7), 1944-1956, doi:10.1016/j.foodres.2010.02.001.
- Jane, S. F. et al., 2021: Widespread deoxygenation of temperate lakes. *Nature*, **594**(7861), 66--70, doi:10.1038/s41586-021-03550-y.
 - Janetos, A. et al., 2017: *The Risks of Multiple Breadbasket Failures in the 21st Century: A Science Research Agenda.* [The Frederick S. Pardee Center for the Study of the Longer-Range Future (ed.)]. Pardee Center Research Report, Boston University, Boston, MA, USA, 22 pp. ISBN 9781936727148.
 - Janhiainen, J. S., and Lauri Hooli, 2017: Indigenous knowledge and developing countries' innovation systems: the case of Namibia. *Int. J. Innov. Stud.*, **1**, 89-106, doi:10.3724/SP.J.1440.101007.
 - Jans, Y., W. von Bloh, S. Schaphoff and C. Muller, 2021: Global cotton production under climate change Implications for yield and water consumption. *Hydrol. Earth Syst. Sci.*, **25**(4), 2027-2044, doi:10.5194/hess-25-2027-2021.
- Janssens, C. et al., 2020: Global hunger and climate change adaptation through international trade. *Nat Clim Chang*, **10**, 829-835, doi:10.1038/s41558-020-0847-4.
 - Jantarasami, L. et al., 2018: Chapter 15: Tribal and Indigenous Communities. Impacts, Risks, and Adaptation in the United States: The Fourth National Climate Assessment, Volume II. Washington, DC. Available at: https://nca2018.globalchange.gov/chapter/15/.
 - Jarecki, M. et al., 2018: Long-term Trends in Corn Yields and Soil Carbon under Diversified Crop Rotations. *Journal of Environmental Quality*, 47(4), 635-643, doi:10.2134/jeq2017.08.0317.
 - Jayanthi, M. et al., 2020: Assessment of land and water ecosystems capability to support aquaculture expansion in climate-vulnerable regions using analytical hierarchy process based geospatial analysis. *J. Environ. Manag.*, **270**, 110952, doi:10.1016/j.jenvman.2020.110952.
 - Jeliazkov, A. et al., 2016: Impacts of agricultural intensification on bird communities: new insights from a multi-level and multi-facet approach of biodiversity. *Agriculture, Ecosystems & Environment*, **216**, 9-22, doi:10.1016/j.agee.2015.09.017.
 - Jennings, S. A. et al., 2020: Global Potato Yields Increase Under Climate Change With Adaptation and CO2 Fertilisation. *Front. Sustain. Food Syst.*, **4**, 248.
 - Jensen, N. and C. Barrett, 2017: Agricultural index insurance for development. *Appl. Econ. Perspect. Policy*, **39**(2), 199-219, doi:10.1093/aepp/ppw022.
 - Jeon, J.-Y., P. Adhikari and C. Seo, 2020: Impact of climate change on potential dispersal of Paeonia obovata (paeoniaceae), a critically endangered medicinal plant of South Korea. *Eco Env Cons*, 26, S145-S155.
- Jha, S. et al., 2014: Shade coffee: update on a disappearing refuge for biodiversity. *Bioscience*, **64**(5), 416-428, doi:10.1093/biosci/biu038.
- Jiménez-Quiroz, M. d. C. et al., 2019: Impact of "The Blob" and "El Niño" in the SW Baja California Peninsula: Plankton and Environmental Variability of Bahia Magdalena. *Front. Mar. Sci.*, **6**, 25.
 - Jin, J., R. Armstrong and C. Tang, 2019: Impact of elevated CO2 on grain nutrient concentration varies with crops and soils A long-term FACE study. *Sci. Total Environ.*, **651**(Pt 2), 2641-2647, doi:10.1016/j.scitotenv.2018.10.170.
- doi:10.1016/j.scitotenv.2018.10.170.

 Jin, Z., E. A. Ainsworth, A. D. B. Leakey and D. B. Lobell, 2018: Increasing drought and diminishing benefits of elevated carbon dioxide for soybean yields across the US Midwest. *Glob Chang Biol*, 24(2), e522-e533, doi:10.1111/gcb.13946.
- Jiri, O., P. L. Mafongoya and P. Chivenge, 2017: Building climate change resilience through adaptation in smallholder farming systems in semi-arid Zimbabwe. *Int. J. Clim. Change Strateg. Manag.*, **9**(2), 151--165, doi:10.1108/IJCCSM-07-2016-0092.
- Jobin Poirier, E., G. Pickering and R. Plummer, 2019: Doom, gloom, or boom? Perceptions of climate change among Canadian winegrowers. *Int. J. Wine Res.*, **11**, 1-11, doi:10.2147/ijwr.S188787.

- Joffre, O. M., L. Klerkx, M. Dickson and M. Verdegem, 2017: How is innovation in aquaculture conceptualized and managed? A systematic literature review and reflection framework to inform analysis and action. *Aquaculture*, **470**, 129-148, doi:10.1016/j.aquaculture.2016.12.020.
 - Johansson, E., S. Olin and J. Seaquist, 2020: Foreign demand for agricultural commodities drives virtual carbon exports from Cambodia. *Environ. Res. Lett.*, **15**(6), doi:10.1088/1748-9326/ab8157.
 - Johansson, E. L. and E. Isgren, 2017: Local perceptions of land-use change: using participatory art to reveal direct and indirect socioenvironmental effects of land acquisitions in Kilombero Valley, Tanzania. *Ecol. Soc.*, **22**(1), doi:10.5751/Es-08986-220103.
 - Johnson, A., K. Koranteng, S. Petersen and M. Tandstad, 2014: Establishing a Baseline for the Implementation of an Ecosystem Approach to Marine Fisheries Management in West and Central Africa. FAO-EAF-Nansen Project Report, Food and Agriculture Organization of the United Nations,, Rome, Italy, 44 pp. Available at:

 http://www.fao.org/fishery/docs/DOCUMENT/eaf_nansen/Reports/EAF-NansenReportNo20_en.pdf
 (accessed 06/08/2021).
 - Johnson, J. E. et al., 2020: Impacts of climate change on marine resources in the Pacific Island region. In: *Climate Change and Impacts in the Pacific* [Kumar, L. (ed.)]. Springer Nature, Cham, Switzerland, pp. 359-402. ISBN 9783030328771.
 - Johnson, J. S., E. D. Nobmann, E. Asay and A. P. Lanier, 2009: Dietary intake of Alaska Native people in two regions and implications for health: the Alaska Native dietary and subsistence food assessment project. *Int J Circumpolar Health*, **68**(2), 109-122, doi:10.3402/ijch.v68i2.18320.
 - Johnson, L., B. Wandera, N. Jensen and R. Banerjee, 2019: Competing expectations in an index-based livestock insurance project. *J. Dev. Stud.*, **55**(6), 1221-1239, doi:10.1080/00220388.2018.1453603.
 - Jones, A. D., 2017a: Critical review of the emerging research evidence on agricultural biodiversity, diet diversity, and nutritional status in low- and middle-income countries. *Nutr. Rev.*, **75**(10), 769-782, doi:10.1093/nutrit/nux040.
 - Jones, A. D., 2017b: On-farm crop species richness is associated with household diet diversity and quality in subsistence- and market-oriented farming households in Malawi. *J. Nutr.*, **147**(1), 86-96, doi:10.3945/jn.116.235879.
 - Jones, A. D. et al., 2018: Farm-level agricultural biodiversity in the Peruvian Andes is associated with greater odds of women achieving a minimally diverse and micronutrient adequate diet. *J. Nutr.*, **148**(10), 1625-1637, doi:10.1093/jn/nxy166.
 - Jones, A. E. et al., 2019: Bluetongue risk under future climates. *Nat. Clim. Change*, **9**(2), 153-157, doi:10.1038/s41558-018-0376-6.
 - Jones, M. B., 2019: Projected climate change and the global distribution of grasslands. In: *Grasslands and Climate Change* [Gibson, D. and J. Newman (eds.)]. Cambridge University Press, Cambridge, United Kingdom, pp. 67-81. ISBN 9781107195264.
 - Jones, R. A. C. and M. Barbetti, 2012: Influence of climate change on plant disease infections and epidemics caused by viruses and bacteria. *CAB Reviews: Perspectives in Agriculture, Veterinary Science, Nutrition and Natural Resources*, 7(022), doi:10.1079/pavsnnr20127022.
 - Jönsson, A. M., F. Lagergren and B. Smith, 2015: Forest management facing climate change an ecosystem model analysis of adaptation strategies. *Mitig. Adapt. Strateg. Glob. Change*, **20**(2), 201-220, doi:10.1007/s11027-013-9487-6.
 - Joris, I., J. Bronders, B. van der Grift and P. Seuntjens, 2014: Model-based scenario analysis of the impact of remediation measures on metal leaching from soils contaminated by historic smelter emissions. *J Environ Qual*, **43**(3), 859-868, doi:10.2134/jeq2013.07.0287.
 - Jost, C. et al., 2016: Understanding gender dimensions of agriculture and climate change in smallholder farming communities. *Clim. Dev.*, **8**(2), 133-144, doi:10.1080/17565529.2015.1050978.
 - Ju, R. T. et al., 2020: Emerging risks of non native species escapes from aquaculture: call for policy improvements in China and other developing countries. *J. Appl. Ecol.*, **57**(1), 85-90, doi:10.1111/1365-2664.13521.
- Juhola, S., E. Glaas, B. O. Linner and T. S. Neset, 2016: Redefining maladaptation. *Environ. Sci. Policy*, **55**, 135-140, doi:10.1016/j.envsci.2015.09.014.
- Jurjonas, M. and E. Seekamp, 2019: Balancing carbon dioxide: a case study of forest preservation, outmigration, and afforestation in the Pueblos Mancomunados of Oaxaca, Mexico. *J. Sustain. For.*, 38(7), 697-714, doi:10.1080/10549811.2019.1602058.

5

6

7

8

9

10

11

12

13

14

15

16

17

18

19

20

21

22

23

24

25

28

29

30

31

32

33

34

37

38

39

40

41

42

43

44

45

- Kagunyu, A. W. and J. Wanjohi, 2014: Camel rearing replacing cattle production among the Borana community in Isiolo County of Northern Kenya, as climate variability bites. *Pastoralism*, **4**(1), 13, doi:10.1186/s13570-014-0013-6.
 - Kais, S. M. and M. S. Islam, 2018: Impacts of and resilience to climate change at the bottom of the shrimp commodity chain in Bangladesh: a preliminary investigation. *Aquaculture*, **493**, 406-415, doi:10.1016/j.aquaculture.2017.05.024.
 - Kais, S. M. and M. S. Islam, 2021: Resilience to Climate Change in Industrial Shrimping in Bangladesh: Assessing the Comparative Role of the Stakeholders. *Sustainability*, **13**(1), 307.
 - Kaky, E. and F. Gilbert, 2017: Predicting the distributions of Egypt's medicinal plants and their potential shifts under future climate change. *PLoS One*, **12**(11), e0187714, doi:10.1371/journal.pone.0187714.
 - Kalikoski, D. C. et al., 2018: Understanding the impacts of climate change for fisheries and aquaculture: applying a poverty lens. In: *Impacts of Climate Change on Fisheries and Aquaculture: Synthesis of Current Knowledge, Adaptation and Mitigation Options.* [Barange, M., T. Bahri, M. C. M. Beveridge, K. L. Cochrane, S. Funge-Smith and F. Poulain (eds.)]. Food and Agriculture Organization of the United Nations,, Rome, Italy, pp. 19-39. ISBN 9789251306079.
 - Kaminski, A. M., S. Genschick, A. S. Kefi and F. Kruijssen, 2018: Commercialization and upgrading in the aquaculture value chain in Zambia. *Aquaculture*, **493**, 355-364, doi:10.1016/j.aquaculture.2017.12.010.
 - Kane, D. A. et al., 2021: Soil organic matter protects US maize yields and lowers crop insurance payouts under drought. *Environ. Res. Lett.*, **16**(4), 044018, doi:10.1088/1748-9326/abe492.
 - Kangmennaang, J. et al., 2017: Impact of a participatory agroecological development project on household wealth and food security in Malawi. *Food Secur.*, **9**(3), 561-576, doi:10.1007/s12571-017-0669-z.
 - Kansanga, M. M. et al., 2021: Does participatory farmer-to-farmer training improve the adoption of sustainable land management practices? *Land Use Policy*, **108**, 105477-105477, doi:10.1016/j.landusepol.2021.105477.
- Kanter, D. R. et al., 2018: Evaluating agricultural trade-offs in the age of sustainable development. *Agric.*Syst., **163**, 73-88, doi:10.1016/j.agsy.2016.09.010.
 - Kao, Y. C. et al., 2020: Effects of climate and land-use changes on fish catches across lakes at a global scale. *Nat Commun*, **11**(1), 2526, doi:10.1038/s41467-020-14624-2.
 - Karavani, A. et al., 2018: Effect of climatic and soil moisture conditions on mushroom productivity and related ecosystem services in Mediterranean pine stands facing climate change. *Agric. For. Meteorol*, **248**, 432-440, doi:10.1016/j.agrformet.2017.10.024.
 - Kareem, B. et al., 2020: Pathways for resilience to climate change in African cities. *Environ. Res. Lett.*, **15**(7), 073002, doi:10.1088/1748-9326/ab7951.
- Karg, H. et al., 2016: Foodsheds and city region food systems in two West African cities. *Sustainability*, 8(12), 1175, doi:10.3390/su8121175.
 - Karlsson, L., L. O. Naess, A. Nightingale and J. Thompson, 2018: "Triple wins' or "triple faults'? Analysing the equity implications of policy discourses on climate-smart agriculture (CSA). *J. Peasant Stud.*, **45**(1), 150-174, doi:10.1080/03066150.2017.1351433.
 - Karttunen, K., J. Wolf, C. Garcia and A. Meybeck, 2017: *Addressing Agriculture, Forestry and Fisheries in National Adaptation Plans [Supplementary Guidelines]*. Food and Agriculture Organization of the United Nations,, Rome, Italy, 104 pp. ISBN 9789251097557.
 - Kassi, J. B. et al., 2018: Remotely sensing the biophysical drivers of Sardinella aurita wariability in Ivorian waters. *Remote Sens.*, **10**(5), 785, doi:10.3390/rs10050785.
 - Kathiresan, R. and G. Gualbert, 2016: Impact of climate change on the invasive traits of weeds. *Weed Biol. Manag.*, **16**(2), 59-66, doi:10.1111/wbm.12096.
- Kaushal, N. and F. M. Muchomba, 2015: How consumer price subsidies affect nutrition. *World Dev.*, **74**, 25-48 42, doi:10.1016/j.worlddev.2015.04.006.
- Kawall, K., 2019: New possibilities on the horizon: genome editing makes the whole genome accessible for changes. *Front Plant Sci*, **10**, 525, doi:10.3389/fpls.2019.00525.
- Keairns, D. L., R. C. Darton and A. Irabien, 2016: The energy-water-food nexus. *Annu Rev Chem Biomol Eng*, 7, 239-262, doi:10.1146/annurev-chembioeng-080615-033539.
- Keatinge, J. D. H. et al., 2016: Assessing air temperature trends in Mesoamerica and their implications for the future of horticulture. *European Journal of Horticultural Science*, **81**(2), 63-77, doi:10.17660/eJHS.2016/81.2.1.
- Keatinge, J. D. H. et al., 2015: Indigenous vegetables worldwide: their importance and future development. *Acta Hortic.*,(1102), 1-20, doi:10.17660/ActaHortic.2015.1102.1.

16

17

21

22

23

24

25

26

27

28

29

30

31

32

33

34

35

36

37

38

39

40

41

42

43

44

45

- Keenan, R. J., 2015: Climate change impacts and adaptation in forest management: a review. *Annals of Forest Science*, **72**(2), 145-167, doi:10.1007/s13595-014-0446-5.
- Kehoe, L. et al., 2017: Biodiversity at risk under future cropland expansion and intensification. *Nat. Ecol. Evol.*, **1**(8), 1129-1135, doi:10.1038/s41559-017-0234-3.
- Kellett, J. and K. Peters, 2014: Dare to Prepare: Taking Risk Seriously. Financing Emergency

 Preparedness: From Fighting Crisis to Managing Risk., Overseas Development Institute, London,
 United Kingdom, 133 pp. Available at: <Go to WoS>://WOS:000412260400023 (accessed 06/08/2021).
- Kelley, C. et al., 2017: Commentary on the Syria case: climate as a contributing factor. *Political Geogr.*, **60**, 245-247, doi:10.1016/j.polgeo.2017.06.013.
- Kellogg, J. et al., 2010: Alaskan wild berry resources and human health under the cloud of climate change. *J. Agric. Food Chem.*, **58**(7), 3884-3900, doi:10.1021/jf902693r.
- Kenny, T. A. et al., 2018: Caribou (Rangifer tarandus) and Inuit nutrition security in Canada. *EcoHealth*, **15**(3), 590-607, doi:10.1007/s10393-018-1348-z.
 - Kent, R. and R. Hannay, 2020: Explaining "carbon" in community sequestration projects: a key element in the creation of local carbon knowledges. *Environ. Commun.*, **14**(3), 364-377, doi:10.1080/17524032.2019.1673459.
- Keppen, D. and T. Dutcher, 2015: The 2014 drought and water management policy impacts on California's Central Valley food production. *Journal of Environmental Studies and Sciences*, **5**(3), 362-377, doi:10.1007/s13412-015-0283-3.
 - Kerr, A. et al., 2018: Vulnerability of California specialty crops to projected mid-century temperature changes. *Clim. Change*, **148**(3), 419-436, doi:10.1007/s10584-017-2011-3.
 - Kerr, J. T. et al., 2015: Climate change impacts on bumblebees converge across continents. *Science*, **349**(6244), 177-180, doi:10.1126/science.aaa7031.
 - Khalili Tilami, S. and S. Sampels, 2018: Nutritional value of fish: lipids, proteins, vitamins, and minerals. *Rev. Fish. Sci. Aquac.*, **26**(2), 243-253, doi:10.1080/23308249.2017.1399104.
 - Khatri-Chhetri, A., P. P. Regmi, N. Chanana and P. K. Aggarwal, 2020: Potential of climate-smart agriculture in reducing women farmers' drudgery in high climatic risk areas. *Clim. Change*, **158**(1), 29-42, doi:10.1007/s10584-018-2350-8.
 - Kibblewhite, M. G., K. Ritz and M. J. Swift, 2008: Soil health in agricultural systems. *Philos Trans R Soc Lond B Biol Sci*, **363**(1492), 685-701, doi:10.1098/rstb.2007.2178.
 - Kibet, S., M. Nyangito, L. MacOpiyo and D. Kenfack, 2016: Tracing innovation pathways in the management of natural and social capital on Laikipia Maasai Group Ranches, Kenya. *Pastoralism*, 6, doi:10.1186/s13570-016-0063-z.
 - Kibria, G., A. K. Haroon and D. Nugegoda, 2017: Climate change impacts on tropical and temperate fisheries, aquaculture, and seafood security and implications A review. *Livest. Res. Rural Dev.*, **29**(1).
 - Kifani, S. et al., 2018: Climate change impacts, vulnerabilities and adaptations: Eastern Central Atlantic marine fisheries. In: *Impacts of Climate Change on Fisheries and Aquaculture: synthesis of Current Knowledge, Adaptation and Mitigation Options* [Barange, M., T. Bahri, M. C. M. Beveridge, K. L. Cochrane, S. Funge-Smith and F. Poulain (eds.)]. Food and Agriculture Organization of the United Nations,, Rome, Italy, pp. 159-184. ISBN 9789251306079.
 - Kihila, J. M., 2018: Indigenous coping and adaptation strategies to climate change of local communities in Tanzania: a review. *Clim. Dev.*, **10**(5), 406-416, doi:10.1080/17565529.2017.1318739.
 - Kim, B. T., C. L. Brown and D. H. Kim, 2019a: Assessment on the vulnerability of Korean aquaculture to climate change. *Mar. Policy*, **99**, 111-122, doi:10.1016/j.marpol.2018.10.009.
- Kim, W., T. Iizumi and M. Nishimori, 2019b: Global patterns of crop production losses associated with droughts from 1983 to 2009. *J. Appl. Meteorol. Climatol.*, **58**(6), 1233-1244, doi:10.1175/Jamc-D-18-0174.1.
- Kimathi, E. et al., 2020: Prediction of breeding regions for the desert locust Schistocerca gregaria in East Africa. *Sci Rep*, **10**(1), 11937, doi:10.1038/s41598-020-68895-2.
- Kimball, B. A., 2016: Crop responses to elevated CO2 and interactions with H2O, N, and temperature. *Curr. Opin. Plant Biol.*, **31**, 36-43, doi:10.1016/j.pbi.2016.03.006.
- Kiptot, E., S. Franzel and A. Degrande, 2014: Gender, agroforestry and food security in Africa. *Curr. Opin. Environ. Sustain.*, **6**, 104-109, doi:10.1016/j.cosust.2013.10.019.

8

9

10

11

12

13

21

22

23

24

2526

27

28

29

30

31

32

33

34

35

41

42

43

44

48

49

50

51

- Kirchherr, J., D. Reike and M. Hekkert, 2017: Conceptualizing the circular economy: An analysis of 114 definitions. *Resources, Conservation and Recycling*, **127**, 221-232, doi:10.1016/j.resconrec.2017.09.005.
- Kirchner, M. et al., 2015: Ecosystem services and economic development in Austrian agricultural landscapes
 the impact of policy and climate change scenarios on trade-offs and synergies. *Ecol. Econ.*, **109**,
 161-174, doi:10.1016/j.ecolecon.2014.11.005.
 - Kissinger, G., M. Brockhaus and S. R. Bush, 2021: Policy integration as a means to address policy fragmentation: Assessing the role of Vietnam's national REDD+ action plan in the central highlands. *Environ. Sci. Policy*, **119**, 85-92, doi:10.1016/j.envsci.2021.02.011.
 - Kitalyi, A. et al., 2005: Why keep livestock if you are poor. In: *Livestock and Wealth Creation. Improving the Husbandry of Animals Kept by Resource-Poor People in Developing Countries* [Owen, E., A. Kitalyi, N. Jayasuriya and T. Smith (eds.)]. Nottingham University Press, Nottingham, United Kingdom, pp. 13-27. ISBN 9781904761327.
- Kizildeniz, T., J. J. Irigoyen, I. Pascual and F. Morales, 2018: Simulating the impact of climate change (elevated CO2 and temperature, and water deficit) on the growth of red and white Tempranillo grapevine in three consecutive growing seasons (2013-2015). *Agric. Water Manage.*, **202**, 220-230, doi:10.1016/j.agwat.2018.02.006.
- Kizildeniz, T. et al., 2015: Effects of climate change including elevated CO2 concentration, temperature and water deficit on growth, water status, and yield quality of grapevine (Vitis vinifera L.) cultivars.

 Agric. Water Manage., 159, 155-164, doi:10.1016/j.agwat.2015.06.015.
 - Kjellstrom, T. et al., 2016: Heat, human performance, and occupational health: a key issue for the assessment of global climate change impacts. *Annu. Rev. Public Health*, **37**(1), 97-112, doi:10.1146/annurev-publhealth-032315-021740.
 - Kjellstrom, T. et al., 2018: Estimating population heat exposure and impacts on working people in conjunction with climate change. *Int J Biometeorol*, **62**(3), 291-306, doi:10.1007/s00484-017-1407-0.
 - Kjellström, T. et al., 2019: Working on a Warmer Planet: The Effect of Heat Stress on Labour Productivity and Decent Work, 1st ed., International Labor Organization,, Geneva, Switzerland, 97 pp. ISBN 9789221329671.
 - Klein, J. A. et al., 2014: Unexpected climate impacts on the Tibetan Plateau: Local and scientific knowledge in findings of delayed summer. *Glob. Environ. Change*, **28**, 141-152, doi:10.1016/j.gloenvcha.2014.03.007.
 - Klemm, T., D. D. Briske and M. C. Reeves, 2020: Vulnerability of rangeland beef cattle production to climate-induced NPP fluctuations in the US Great Plains. *Global Change Biol.*, **26**(9), 4841-4853, doi:10.1111/gcb.15202.
- Klenk, N., A. Fiume, K. Meehan and C. Gibbes, 2017: Local knowledge in climate adaptation research: moving knowledge frameworks from extraction to co-production. *Wiley Interdiscip. Rev.: Clim. Change*, **8**(5), e475, doi:10.1002/wcc.475.
- Klinger, D. H., S. A. Levin and J. R. Watson, 2017: The growth of finfish in global open-ocean aquaculture under climate change. *Proc Biol Sci*, **284**(1864), doi:10.1098/rspb.2017.0834.
 - Knox, J., A. Daccache, T. Hess and D. Haro, 2016: Meta-analysis of climate impacts and uncertainty on crop yields in Europe. *Environ. Res. Lett.*, **11**(11), 113004, doi:10.1088/1748-9326/11/11/113004.
 - Kohler, F. and E. S. Brondizio, 2017: Considering the needs of indigenous and local populations in conservation programs. *Conserv. Biol.*, **31**(2), 245-251, doi:10.1111/cobi.12843.
- Kohler, I. H., S. C. Huber, C. J. Bernacchi and I. R. Baxter, 2019: Increased temperatures may safeguard the nutritional quality of crops under future elevated CO2 concentrations. *Plant J.*, **97**(5), 872-886, doi:10.1111/tpj.14166.
 - Koirala, A. and K. B. Shrestha, 2017: Effects of climate change on the livestock population in Mustang District, Nepal. *Asian Journal of Agriculture and Development*, **14**(1), 37-49, doi:10.22004/ag.econ.259247.
 - Koks, E. E. et al., 2019: A global multi-hazard risk analysis of road and railway infrastructure assets. *Nat Commun*, **10**(1), 2677, doi:10.1038/s41467-019-10442-3.
- Kole, C. et al., 2015: Application of genomics-assisted breeding for generation of climate resilient crops: progress and prospects. *Front Plant Sci*, **6**, 563, doi:10.3389/fpls.2015.00563.
- Kolström, M. et al., 2011: Reviewing the science and implementation of climate change adaptation measures in European forestry. *Forests*, **2**(4), 961-982, doi:10.3390/f2040961.

13

14

15

16

21

22

23

24

25

26

27

28

29

30

31

32

33

34

35

36

37

38

41

42

43

44

45

48

- Konchar, K. M. et al., 2015: Adapting in the shadow of Annapurna: a climate tipping point. *Journal of Ethnobiology*, **35**(3), 449-471, doi:10.2993/0278-0771-35.3.449.
- Konforti, L., 2018: Ungovernable? Indigenous Campesino Resistance to Land Grabbing in Guatemala's Polochic Valley. *Latin American Perspectives*, **XX**(Xxx), 1-18, doi:10.1177/0094582X18813565.
- Kongsager, R., 2017: Barriers to the adoption of alley cropping as a climate-smart agriculture practice: lessons from maize cultivation among the Maya in southern Belize. *Forests*, **8**(7), 260, doi:10.3390/f8070260.
- Kongsager, R., 2018: Linking Climate Change Adaptation and Mitigation: A Review with Evidence from the Land-Use Sectors. *Land*, 7(4), doi:10.3390/land7040158.
- Koontz, M. J. et al., 2020: Local forest structure variability increases resilience to wildfire in dry western U.S. coniferous forests. *Ecol. Lett.*, **23**(3), 483-494, doi:10.1111/ele.13447.
 - Kopáček, M., 2021: Land-Use Planning and the Public: Is There an Optimal Degree of Civic Participation? *Land 2021*, **10**(1), 90-90, doi:10.3390/LAND10010090.
 - Koren, O., B. E. Bagozzi and T. S. Benson, 2021: Food and water insecurity as causes of social unrest: Evidence from geolocated Twitter data. *Journal of Peace Research*, doi:10.1177/0022343320975091.
- Korres, N. E. et al., 2016: Cultivars to face climate change effects on crops and weeds: a review. *Agron. Sustain. Dev.*, **36**(1), 12, doi:10.1007/s13593-016-0350-5.
- Koshiol, J. et al., 2017: Association of aflatoxin and gallbladder cancer. *Gastroenterology*, **153**(2), 488-494 e481, doi:10.1053/j.gastro.2017.04.005.
 - Kosmowski, F., A. Leblois and B. Sultan, 2016: Perceptions of recent rainfall changes in Niger: a comparison between climate-sensitive and non-climate sensitive households. *Clim. Change*, **135**, 227-241, doi:10.1007/s10584-015-1562-4.
 - Koufos, G. et al., 2014: Viticulture-climate relationships in Greece: the impacts of recent climate trends on harvest date variation. *Int. J. Climatol.*, **34**(5), 1445-1459, doi:10.1002/joc.3775.
 - Koufos, G. C., T. Mavromatis, S. Koundouras and G. V. Jones, 2020: Adaptive capacity of winegrape varieties cultivated in Greece to climate change: current trends and future projections.(December), 1201-1219, doi:10.20870/oeno-one.2020.54.4.3129.
 - Kramer, B. et al., 2019: Building Resilience Through Climate Risk Insurance: Insights from Agricultural Research for Development. CCAFS Working Paper, CGIAR Research Program on Climate Change, Agriculture and Food Security (CCAFS). Wageningen, the Netherlands, 38 pp. Available at: https://hdl.handle.net/10568/106171 (accessed 16/08/2021).
 - Krčmářová, J. and L. Jeleček, 2016: Czech traditional agroforestry: historic accounts and current status. *Agroforestry Systems*, **91**(6), 1087-1100, doi:10.1007/s10457-016-9985-0.
 - Kremen, C., 2015: Reframing the land-sparing/land-sharing debate for biodiversity conservation. *Ann. N. Y. Acad. Sci.*, **1355**, 52-76, doi:10.1111/nyas.12845.
 - Kremen, C. and A. M. Merenlender, 2018: Landscapes that work for biodiversity and people. *Science*, **362**(6412), eaau6020, doi:10.1126/science.aau6020.
- Kremen, C. and A. Miles, 2012: Ecosystem services in biologically diversified versus conventional farming systems: benefits, externalities, and trade-offs. *Ecol. Soc.*, **17**(4), 40, doi:10.5751/Es-05035-170440.
 - Kriewald, S. et al., 2019: Hungry cities: how local food self-sufficiency relates to climate change, diets, and urbanisation. *Environ. Res. Lett.*, **14**(9), 94007, doi:10.1088/1748-9326/ab2d56.
 - Kryza, M. et al., 2015: Observed changes in SAT and GDD and the climatological suitability of the Poland-Germany-Czech Republic transboundary region for wine grapes cultivation. *Theoretical and Applied Climatology*, **122**(1-2), 207-218, doi:10.1007/s00704-014-1296-7.
- Kueppers, L. M. et al., 2005: Modeled regional climate change and California endemic oak ranges. *Proc Natl Acad Sci U S A*, **102**(45), 16281-16286, doi:10.1073/pnas.0501427102.
 - Kuhnlein, H. V. and D. H. Calloway, 1977: Contemporary Hopi food-intake patterns. *Ecol. Food Nutr.*, **6**(3), 159-173, doi:10.1080/03670244.1977.9990495.
- Kuhnlein, H. V. and O. Receveur, 2007: Local cultural animal food contributes high levels of nutrients for Arctic Canadian Indigenous adults and children. *J. Nutr.*, **137**(4), 1110-1114, doi:10.1093/jn/137.4.1110.
- Kuhnlein, H. V., R. Soueida and O. Receveur, 1996: Dietary nutrient profiles of Canadian Baffin Island Inuit differ by food source, season, and age. *J. Am. Diet. Assoc.*, **96**(2), 155-162, doi:10.1016/S0002-8223(96)00045-4.
- Kumar, P. et al., 2021: Agricultural sustainability in Indian Himalayan Region: Constraints and potentials. *Indian J. Ecol.*, **48**(3), 649--662.

9

10

11

12

13

14

15

16

17

18

19

20

21 22

23

24

25

26

27

28

29

30

31

32

33

34

35

36

37

38

39

40

41

44

45

46

47

48 49

50

53

54

55

56

- Kumar, R., 2016: The perils of productivity: making 'good farmers' in Malwa, India. *J. Agrar. Change*, **16**(1), 70-93, doi:10.1111/joac.12084.
- Kummu, M. et al., 2021: Climate change risks pushing one-third of global food production outside the safe climatic space. *One Earth*, doi:10.1016/j.oneear.2021.04.017.
- Kurpis, J., M. A. Serrato-Cruz and T. P. F. Arroyo, 2019: Modeling the effects of climate change on the distribution of Tagetes lucida Cav. (Asteraceae). *Glob. Ecol. Conserv.*, **20**, e00747, doi:10.1016/j.gecco.2019.e00747.
 - Kurz, V., 2018: Nudging to reduce meat consumption: Immediate and persistent effects of an intervention at a university restaurant. *J. Environ. Econ. Manage.*, **90**, 317-341, doi:10.1016/j.jeem.2018.06.005.
 - Kurz, W. A. et al., 2008: Mountain pine beetle and forest carbon feedback to climate change. *Nature*, **452**(7190), 987-990, doi:10.1038/nature06777.
 - Kuyah, S. et al., 2019: Agroforestry delivers a win-win solution for ecosystem services in sub-Saharan Africa. A meta-analysis. *Agron. Sustain. Dev.*, **39**(5), 47, doi:10.1007/s13593-019-0589-8.
 - Kyetere, D. et al., 2019: The Role and Contribution of Plant Breeding and Plant Biotechnology to Sustainable Agriculture in Africa. *Afr. Focus*, **32**(2), 83-108, doi:10.21825/af.v32i2.15772.
 - Labbé, J. et al., 2016: Vulnerability to the health effects of climate variability in rural southwestern Uganda. *Mitig. Adapt. Strateg. Glob. Change*, **21**(6), 931-953, doi:10.1007/s11027-015-9635-2.
 - LaCanne, C. E. and J. G. Lundgren, 2018: Regenerative agriculture: merging farming and natural resource conservation profitably. *PeerJ*, **6**, e4428-e4428, doi:10.7717/peerj.4428.
 - Lade, S. J. et al., 2020: Human impacts on planetary boundaries amplified by Earth system interactions. *Nat. Sustain.*, **3**(2), 119-128, doi:10.1038/s41893-019-0454-4.

 Läderach, P. et al., 2017: Climate change adaptation of coffee production in space and time. *Clim. Change*,
 - Läderach, P. et al., 2017: Climate change adaptation of coffee production in space and time. *Clim. Change*, **141**(1), 47-62, doi:10.1007/s10584-016-1788-9.
 - Ladio, A. H. and M. Lozada, 2004: Patterns of use and knowledge of wild edible plants in distinct ecological environments: a case study of a Mapuche community from northwestern Patagonia. *Biodivers. Conserv.*, **13**(6), 1153-1173, doi:10.1023/B:Bioc.0000018150.79156.50.
 - Lafond, V., G. Lagarrigues, T. Cordonnier and B. Courbaud, 2013: Uneven-aged management options to promote forest resilience for climate change adaptation: effects of group selection and harvesting intensity. *Annals of Forest Science*, **71**(2), 173-186, doi:10.1007/s13595-013-0291-y.
 - Lahive, F., P. Hadley and A. J. Daymond, 2019: The physiological responses of cacao to the environment and the implications for climate change resilience. A review. *Agron. Sustain. Dev.*, **39**(1), 5, doi:10.1007/s13593-018-0552-0.
 - Lahmar, R. et al., 2012: Tailoring conservation agriculture technologies to West Africa semi-arid zones: building on traditional local practices for soil restoration. *Field Crops Res.*, **132**, 158-167, doi:10.1016/j.fcr.2011.09.013.
 - Laidler, G. J. et al., 2009: Travelling and hunting in a changing Arctic: assessing Inuit vulnerability to sea ice change in Igloolik, Nunavut. *Clim. Change*, **94**(3-4), 363-397, doi:10.1007/s10584-008-9512-z.
 - Laidre, K. L. and M. P. Heide-Jorgensen, 2005: Arctic sea ice trends and narwhal vulnerability. *Biol. Conserv.*, **121**(4), 509-517, doi:10.1016/j.biocon.2004.06.003.
 - Lake, I. R. and G. C. Barker, 2018: Climate change, foodborne pathogens and illness in higher-income countries. *Curr Environ Health Rep*, **5**(1), 187-196, doi:10.1007/s40572-018-0189-9.
- Lake, I. R. et al., 2014: The effects of river flooding on dioxin and PCBs in beef. *Sci. Total Environ.*, **491-492**, 184-191, doi:10.1016/j.scitotenv.2014.01.080.
 - Lallo, C. H. O. et al., 2018: Characterizing heat stress on livestock using the temperature humidity index (THI)prospects for a warmer Caribbean. *Reg. Environ. Change*, **18**(8), 2329-2340, doi:10.1007/s10113-018-1359-x.
 - Lam, S. et al., 2019: Community-based monitoring of Indigenous food security in a changing climate: global trends and future directions. *Environ. Res. Lett.*, **14**(7), 073002, doi:10.1088/1748-9326/ab13e4.
 - Lam, V. W., W. W. Cheung, G. Reygondeau and U. R. Sumaila, 2016: Projected change in global fisheries revenues under climate change. *Sci Rep*, **6**, 32607, doi:10.1038/srep32607.
- Lam, V. W. Y. et al., 2020: Climate change, tropical fisheries and prospects for sustainable development.

 Nat. Rev. Earth Environ., 1(9), 440-454, doi:10.1038/s43017-020-0071-9.
 - Lamanna, C. et al., 2016: Evidence-based opportunities for out-scaling climate-smart agriculture in East Africa. CCAFS Working Paper, Copenhagen, Denmark, 63 pp. Available at: https://hdl.handle.net/10568/77180 (accessed 16/08/2021).
 - Lamb, A. et al., 2016: The potential for land sparing to o set greenhouse gas emissions from agriculture. (February), doi:10.1038/NCLIMATE2910.

12

13

14

15

16

17

18

24

25

26

27

28

29

30

31

32

33

34

35

36

37

38

39

42

43

44

45

46

47

- Lampkin, N., G. Schwarz and S. Bellon, 2020: Policies for agroecology in Europe, building on experiences in France, Germany and the United Kingdom. *LANDBAUFORSCH · J Sustainable Organic Agric Syst*, **70**(2), 103-112, doi:10.3220/LBF1611684471000.
- 4 Land Matrix, 2021: The Land Matrix. Available at: https://landmatrix.org.
- Lassaletta, L. et al., 2019: Future global pig production systems according to the Shared Socioeconomic Pathways. *Sci. Total Environ.*, **665**, 739-751, doi:10.1016/j.scitotenv.2019.02.079.
- Laube, W., 2016: Climate Change Adaptation, Education, and Rural Transformation in Northern Ghana.
 Moving Beyond an Agricultural Focus. 121--145, doi:10.1007/978-3-319-31499-0_8.
- Laufkotter, C., J. Zscheischler and T. L. Frolicher, 2020: High-impact marine heatwaves attributable to human-induced global warming. *Science*, **369**(6511), 1621-1625, doi:10.1126/science.aba0690.
 - Lauria, V. et al., 2018: Importance of fisheries for food security across three climate change vulnerable deltas. *Sci. Total Environ.*, **640-641**, 1566-1577, doi:10.1016/j.scitotenv.2018.06.011.
 - Law, W. and J. Salick, 2005: Human-induced dwarfing of Himalayan snow lotus, Saussurea laniceps (Asteraceae). *Proceedings of the National Academy of Sciences*, **102**(29), 10218-10220, doi:10.1073/pnas.0502931102.
 - Lawanson, T., O. Orelaja and M. Simire, 2014: Effects of climate change on a peri-urban farming community in Lagos, Nigeria. *Afr. J. Sci. Technol. Dev.*, **6**(6), 511-517, doi:10.1080/20421338.2014.976990.
- Lazarus, E. D., 2014: Land grabbing as a driver of environmental change. *Area*, **46**(1), 74-82, doi:10.1111/area.12072.
- Lazoglou, G., C. Anagnostopoulou and S. Koundouras, 2018: Climate change projections for Greek viticulture as simulated by a regional climate model. *Theoretical and Applied Climatology*, **133**(1-2), 551-567, doi:10.1007/s00704-017-2198-2.
 - Le Cornu, E. et al., 2018: Spatial management in small-scale fisheries: A potential approach for climate change adaptation in Pacific Islands. *Mar. Policy*, **88**, 350-358, doi:10.1016/j.marpol.2017.09.030.
 - Le Mouël, C., M. De Lattre-Gasquet and O. Mora (eds.), 2018: *Land Use and Food Security in 2050: A Narrow Road*, Éditions Quae, Versailles, France, 400 pp. ISBN 9782759228805.
 - Le Mouël, C. and A. Forslund, 2017: How can we feed the world in 2050? A review of the responses from global scenario studies. *European Review of Agricultural Economics*, **44**(4), 541-591, doi:10.1093/erae/jbx006.
 - Le Tacon, F. et al., 2014: Climatic variations explain annual fluctuations in French Périgord black truffle wholesale markets but do not explain the decrease in black truffle production over the last 48 years. *Mycorrhiza*, **24**(1), 115-125.
 - Leakey, A. D., K. A. Bishop and E. A. Ainsworth, 2012: A multi-biome gap in understanding of crop and ecosystem responses to elevated CO2. *Curr. Opin. Plant Biol.*, **15**(3), 228-236, doi:10.1016/j.pbi.2012.01.009.
 - Lebel, L. et al., 2018: Managing the risks from the water-related impacts of extreme weather and uncertain climate change on inland aquaculture in Northern Thailand. *Water Int.*, **43**(2), 257-280, doi:10.1080/02508060.2017.1416446.
- Lebel, L. et al., 2020: Aquaculture farmers' perceptions of climate-related risks in the Mekong Region. *Reg. Environ. Change*, **20**(3), 95, doi:10.1007/s10113-020-01688-5.
 - Leck, H., D. Conway, M. Bradshaw and J. Rees, 2015: Tracing the water-energy-food nexus: description, theory and practice. *Geogr. Compass*, **9**(8), 445-460, doi:10.1111/gec3.12222.
 - Lee, D. M. and K. S. Lyon, 2004: Assessing climate change impacts, benefits of mitigation, and uncertainties on major global forest regions under multiple socioeconomic and emissions scenarios. *South. Econ. J.*, 70, 467-489, doi:10.1088/1748-9326/aa63fc.
 - Lee, H. L., Y. P. Lin and J. R. Petway, 2018: Global agricultural trade pattern in a warming world: regional realities. *Sustainability*, **10**(8), 2763, doi:10.3390/su10082763.
- Lee, J. Y. et al., 2021: Future Global Climate: Scenario-Based Projections and Near-Term Information. In:

 Climate Change 2021: The Physical Science Basis. Contribution of Working Group I to the Sixth

 Assessment Report of the Intergovernmental Panel on Climate Change [Masson-Delmotte, V., P.

 Zhai, A. Pirani, S. L. Connors, C. Péan, S. Berger, N. Caud, Y. Chen, L. Goldfarb, M. I. Gomis, M.

 Huang, K. Leitzell, E. Lonnoy, J. B. R. Matthews, T. K. Maycock, T. Waterfield, O. Yelekçi, R. Yu

 and B. Zhou (eds.)]. Cambridge University Press.
- Legave, J. M. et al., 2015: Differentiated responses of apple tree floral phenology to global warming in contrasting climatic regions. *Front Plant Sci*, **6**, 1054, doi:10.3389/fpls.2015.01054.

8

9

10

11

12

13

14

15

16

17

18

21

22

25

26

27

28

29

30

31

32

33

34

35

36

37

38

39

40

41

46

47

48 49

50

51

52

53

- Leguizamón, A., 2014: Modifying Argentina: GM soy and socio-environmental change. *Geoforum*, **53**, 149-160, doi:10.1016/j.geoforum.2013.04.001.
- Lehnert, L. W. et al., 2016: Climate variability rather than overstocking causes recent large scale cover changes of Tibetan pastures. *Sci Rep*, **6**, 24367, doi:10.1038/srep24367.
- Leibar, U. et al., 2017: Grape yield and quality responses to simulated year 2100 expected climatic conditions under different soil textures. *J. Sci. Food Agric.*, **97**(8), 2633-2640, doi:10.1002/jsfa.8086.
 - Leitão, S. T. et al., 2019: Maize open-pollinated populations physiological improvement: validating tools for drought response participatory selection. *Sustainability*, **11**(21), doi:10.3390/su11216081.
 - Lemasson, A. J., J. M. Hall-Spencer, V. Kuri and A. M. Knights, 2019: Changes in the biochemical and nutrient composition of seafood due to ocean acidification and warming. *Mar. Environ. Res.*, **143**, 82-92, doi:10.1016/j.marenvres.2018.11.006.
 - Lemonnier, P. and E. A. Ainsworth, 2018: Crop responses to rising atmospheric [CO2] and global climate change. In: *Food Security and Climate Change* [Yadav, S. S., R. J. Redden, J. L. Hatfield, A. A. Ebert and D. Hunter (eds.)]. Wiley Blackwell, Hoboken, NJ, USA and Chichester, United Kingdom, pp. 51-69. ISBN 9781119180647.
 - Lemos, M. C. et al., 2016: Linking development to climate adaptation: Leveraging generic and specific capacities to reduce vulnerability to drought in NE Brazil. *Glob. Environ. Change*, **39**, 170-179, doi:10.1016/j.gloenvcha.2016.05.001.
- Lennox, E., 2015: Double exposure to climate change and globalization in a Peruvian highland community. Soc. Nat. Resour., 28(7), 781-796, doi:10.1080/08941920.2015.1024364.
 - Lenoir, J. et al., 2019: Species better track the shifting isotherms in the oceans than on lands. *bioRxiv*, 765776, doi:10.1101/765776.
- Lenton, T. M. et al., 2019: Climate tipping points too risky to bet against. *Nature*, **575**(7784), 592-595, doi:10.1038/d41586-019-03595-0.
 - Leolini, L. et al., 2019: Modelling sugar and acid content in Sangiovese grapes under future climates: an Italian case study. *Clim. Res.*, **78**(3), 211-224, doi:10.3354/cr01571.
 - Leon-Munoz, J., M. A. Urbina, R. Garreaud and J. L. Iriarte, 2018: Hydroclimatic conditions trigger record harmful algal bloom in western Patagonia (summer 2016). *Sci Rep*, **8**(1), 1330, doi:10.1038/s41598-018-19461-4.
 - Leon, J. X. et al., 2015: Supporting local and traditional knowledge with science for adaptation to climate change: lessons learned from participatory three-dimensional modeling in BoeBoe, Solomon Islands. *Coast. Manage.*, **43**(4), 424-438, doi:10.1080/08920753.2015.1046808.
 - Leonelli, G. C., 2018: GMO risks, food security, climate change and the entrenchment of neo-liberal legal narratives. *Transnatl. Leg. Theory*, **9**, 302-315, doi:10.1080/20414005.2018.1572313.
 - Lepofsky, D., K. Lertzman, D. Hallett and R. Mathewes, 2005: Climate change and culture change on the southern coast of British Columbia 2400-1200 CAL. BP: an hypothesis. *Am. Antiq.*, **70**(2), 267-293, doi:10.2307/40035704.
 - Lesk, C. et al., 2017: Threats to North American forests from southern pine beetle with warming winters. *Nat Clim Chang*, 7, 713-717, doi:10.1038/nclimate3375.
 - Lesk, C., P. Rowhani and N. Ramankutty, 2016: Influence of extreme weather disasters on global crop production. *Nature*, **529**(7584), 84-87, doi:10.1038/nature16467.
- Lesnikowski, A. et al., 2016: National-level progress on adaptation. *Nat. Clim. Change*, **6**(3), 261-264, doi:10.1038/Nclimate2863.
- Leßmeister, A. et al., 2015: Substitution of the most important and declining wild food species in southeast Burkina Faso. *Flora Veg. Sudano-Sambesica*, **18**, 11-20, doi:10.21248/fvss.18.29.
 - Lévesque, E. et al., 2012: Trends in vegetation dynamics and impacts on berry productivity. In: *Nunavik and Nunatsiavut: From Science to Policy. An Integrated Regional Impact Study (IRIS) of Climate Change and Modernization.* [Allard, M. and M. Lemay (eds.)]. ArcticNet, Quebec City, Canada, pp. 223-247.
 - Levi, M., T. Kjellstrom and A. Baldasseroni, 2018: Impact of climate change on occupational health and productivity: a systematic literature review focusing on workplace heat. *Med Lav*, **109**(3), 163-179, doi:10.23749/mdl.v109i3.6851.
 - Levy, B. S. and C. Roelofs, 2019: Impacts of climate change on workers' health and safety. In: *Oxford Research Encyclopedia of Global Public Health*, doi:10.1093/acrefore/9780190632366.013.39.
- Lhorente, J. P., M. Araneda, R. Neira and J. M. Yanez, 2019: Advances in genetic improvement for salmon and trout aquaculture: the Chilean situation and prospects. *Rev. Aquac.*, **11**(2), 340-353, doi:10.1111/raq.12335.

18

25

26

27

30

31

32

38

39

43

44 45

46

- Li, C. et al., 2020: Syndromes of production in intercropping impact yield gains. *Nat Plants*, **6**(6), 653-660, doi:10.1038/s41477-020-0680-9.
- Li, F. B. et al., 2019: Effects of rice-fish co-culture on oxygen consumption in intensive aquaculture pond. *Rice Sci.*, **26**(1), 50-59, doi:10.1016/j.rsci.2018.12.004.
- Li, M. et al., 2014a: Efficient and heritable gene targeting in tilapia by CRISPR/Cas9. *Genetics*, **197**(2), 591-599, doi:10.1534/genetics.114.163667.
- Li, T. et al., 2014b: Crop-model ensembles reduce uncertainty in predicting rice yield under climate change.

 Proc. Roy. Soc. B: Biol. Sci.
- Li, W. H. et al., 2018a: Ecosystem structure, functioning and stability under climate change and grazing in grasslands: current status and future prospects. *Curr. Opin. Environ. Sustain.*, **33**, 124-135, doi:10.1016/j.cosust.2018.05.008.
- Li, X. et al., 2018b: Asparagopsis taxiformis decreases enteric methane production from sheep. *Anim. Prod. Sci.*, **58**(4), 681-681, doi:10.1071/an15883.
- Li, X. and K. H. M. Siddique (eds.), 2018: Future Smart Food: Rediscovering Hidden Treasures of

 Neglected and Underutilized Species for Zero Hunger in Asia, Food and Agriculture Organization of
 the United Nations,, Bangkok, Thailand, 216 pp. ISBN 9789251304952.
 - Li, X. L. et al., 2017: Patterns of herders' adaptation to changes in social-ecological systems across northern China's grasslands over the past three decades. *Rangel. J.*, **39**(4), 317-328, doi:10.1071/Rj16070.
- Liao, C. and D. G. Brown, 2018: ScienceDirect Assessments of synergistic outcomes from sustainable intensification of agriculture need to include smallholder livelihoods with food production and ecosystem services. *Curr. Opin. Environ. Sustain.*, **32**(December 2017), 53-59, doi:10.1016/j.cosust.2018.04.013.
- Liao, C. and D. Fei, 2017: Sedentarization as constrained adaptation: evidence from pastoral regions in far Northwestern China. *Hum. Ecol.*, **45**(1), 23-35, doi:10.1007/s10745-016-9872-3.
 - Liao, C., S. Jung, D. G. Brown and A. Agrawal, 2020: Spatial patterns of large-scale land transactions and their potential socio-environmental outcomes in Cambodia, Ethiopia, Liberia, and Peru. *Land Degrad Dev*, **31**(10), 1241-1251, doi:10.1002/ldr.3544.
- Liao, C. et al., 2021: Carbon emissions from the global land rush and potential mitigation. *Nat. Food*, **2**(1), 15-18, doi:10.1038/s43016-020-00215-3.
 - Liebman, M. and L. A. Schulte, 2015: Enhancing agroecosystem performance and resilience through increased diversification of landscapes and cropping systems. *Elementa: Sci. Anthropocene*, **3**, 000041, doi:10.12952/journal.elementa.000041.
- Lim-Camacho, L. et al., 2015: Facing the wave of change: stakeholder perspectives on climate adaptation for Australian seafood supply chains. *Reg. Environ. Change*, **15**(4), 595-606, doi:10.1007/s10113-014-0670-4.
- Lin, B. B. et al., 2017: Adaptation pathways in coastal case studies: lessons learned and future directions. *Coast. Manage.*, **45**(5), 384-405, doi:10.1080/08920753.2017.1349564.
 - Lincoln, N. K., 2019: Learning from indigenous agriculture. *Nat. Sustain.*, **2**(3), 167-168, doi:10.1038/s41893-019-0234-1.
- Lincoln, N. K., 2020: Agroforestry form and ecological adaptation in ancient Hawai'i: Extent of the pakukui swidden system of Hamakua, Hawai'i Island. *Agric. Syst.*, **181**, 102808, doi:10.1016/j.agsy.2020.102808.
 - Link, J. S., R. Griffis and S. Busch (eds.), 2015: *NOAA Fisheries Climate Science Strategy*, NOAA Technical Memorandum NMFS-F/SPO-155, U.S. Dept. of Commerce, Silver Spring, MD,USA, 70 pp.
 - Lipper, L., R. DeFries and L. Bizikova, 2020: Shedding light on the evidence blind spots confounding the multiple objectives of SDG 2. *Nat. Plants*, **6**(10), 1203--1210, doi:10.1038/s41477-020-00792-y.
- Lipper, L. et al. (eds.), 2017: Climate Smart Agriculture: Building Resilience to Climate Change, Natural
 Resource Management and Policy, Springer Nature, Cham, Switzerland, 630 pp. ISBN
 9783319611938.
- Lipper, L. et al., 2014: Climate-smart agriculture for food security. *Nat. Clim. Change*, **4**(12), 1068-1072, doi:10.1038/Nclimate2437.
- Little, D. C., R. W. Newton and M. C. Beveridge, 2016: Aquaculture: a rapidly growing and significant source of sustainable food? Status, transitions and potential. *Proc Nutr Soc*, **75**(3), 274-286, doi:10.1017/S0029665116000665.

5

9

10

11

12

13

14

15

16

17

18

19

20

21

22

25

26

27

28

29

30

33

34

35

36

37

38

39

44

45

49

- Liu, C., N. Hofstra and E. Franz, 2013: Impacts of climate change on the microbial safety of pre-harvest leafy green vegetables as indicated by Escherichia coli O157 and Salmonella spp. *Int. J. Food Microbiol.*, **163**(2-3), 119-128, doi:10.1016/j.ijfoodmicro.2013.02.026.
 - Liu, C. et al., 2019a: Vertical redistribution of salt and layered changes in global ocean salinity. *Nat Commun*, **10**(1), 3445, doi:10.1038/s41467-019-11436-x.
- Liu, S. et al., 2018a: Retrospective evaluation of marker-assisted selection for resistance to bacterial cold water disease in three generations of a commercial rainbow trout breeding population. *Front Genet*, 9(286), 286, doi:10.3389/fgene.2018.00286.
 - Liu, S. L. et al., 2019b: Extreme stress threatened double rice production in Southern China during 1981-2010. *Theoretical and Applied Climatology*, **137**(3-4), 1987-1996, doi:10.1007/s00704-018-2719-7.
 - Liu, Y. et al., 2017: Do invasive alien plants benefit more from global environmental change than native plants? *Glob Chang Biol*, **23**(8), 3363-3370, doi:10.1111/gcb.13579.
 - Liu, Y. et al., 2018b: Impact of short-term climate effects and sea ice coverage variation on Japanese scallop aquaculture in Saroma Lake, Japan. *Aquac. Res.*, **49**(5), 1752-1767, doi:10.1111/are.13630.
 - Liu, Y. et al., 2020: Impact of climate extremes on suitability dynamics for Japanese scallop aquaculture in Shandong, China and Funka Bay, Japan. *Sustainability*, **12**(3), 833, doi:10.3390/su12030833.
 - Liu, Y. J. et al., 2018c: Modelling the impacts of climate change and crop management on phenological trends of spring and winter wheat in China. *Agric. For. Meteorol*, **248**, 518-526, doi:10.1016/j.agrformet.2017.09.008.
 - Lkhagvadorj, D., M. Hauck, C. Dulamsuren and J. Tsogtbaatar, 2013: Pastoral nomadism in the forest-steppe of the Mongolian Altai under a changing economy and a warming climate. *J. Arid Environ.*, **88**, 82-89, doi:10.1016/j.jaridenv.2012.07.019.
- Lloyd, S. J. et al., 2018: A global-level model of the potential impacts of climate change on child stunting via income and food price in 2030. *Environ. Health Perspect.*, **126**(9), 97007, doi:10.1289/EHP2916.
 - Lo, A. Y., S. Liu, L. T. O. Cheung and F. K. S. Chan, 2019: Contested transformations: sustainable economic development and capacity for adapting to climate change. *Ann. Am. Assoc. Geogr.*, **110**(1), 223-241, doi:10.1080/24694452.2019.1625748.
 - Loaiza, T., U. Nehren and G. Gerold, 2016: REDD+ implementation in the Ecuadorian Amazon: Why land configuration and common-pool resources management matter. *For Policy Econ*, **70**, 67-79, doi:10.1016/j.forpol.2016.05.016.
- Lobell, D. B. and C. B. Field, 2011: California perennial crops in a changing climate. *Clim. Change*, **109**, 317-333, doi:10.1007/s10584-011-0303-6.
 - Loboguerrero AM, B. F., Leon G, Martinez-Baron D, Giraldo D, Recaman L, Diaz E, Cock J., 2018: Bridging the gap between climate science and farmers in Colombia. *Clim. Risk Manag.*, 22.
 - Loboguerrero, A. M. et al., 2020: Perspective article: actions to reconfigure food systems. *Glob Food Sec*, **26**, 100432, doi:10.1016/j.gfs.2020.100432.
 - Lokuge, G. and D. Hilhorst, 2017: Outside the net: intersectionality and inequality in the fisheries of Trincomalee, Sri Lanka. *Asian J. Women's Stud.*, **23**(4), 473-497, doi:10.1080/12259276.2017.1386839.
- Loladze, I., 2014: Hidden shift of the ionome of plants exposed to elevated CO2 depletes minerals at the base of human nutrition. *Elife*, **3**, e02245, doi:10.7554/eLife.02245.
- Long, J. W., R. W. Goode and F. K. Lake, 2020: Recentering ecological restoration with tribal perspectives. *Fremontia*, **48**(1), 14-19.
 - López-i-Gelats, F. et al., 2015: Adaptation strategies of Andean pastoralist households to both climate and non-climate changes. *Hum. Ecol.*, **43**(2), 267-282, doi:10.1007/s10745-015-9731-7.
- López-i-Gelats, F., E. D. G. Fraser, J. F. Morton and M. G. Rivera-Ferre, 2016: What drives the vulnerability of pastoralists to global environmental change? A qualitative meta-analysis. *Global Environ*.

 Change, 39, 258-274, doi:10.1016/j.gloenvcha.2016.05.011.
 - Loring, P. A. and S. C. Gerlach, 2009: Food, culture, and human health in Alaska: an integrative health approach to food security. *Environ. Sci. Policy*, **12**(4), 466-478, doi:10.1016/j.envsci.2008.10.006.
- Lotter, D. and D. Maitre, 2014: Modelling the distribution of Aspalathus linearis (Rooibos tea): implications of climate change for livelihoods dependent on both cultivation and harvesting from the wild. *Ecol Evol*, 4(8), 1209-1221, doi:10.1002/ece3.985.
- Lotze, H. K. et al., 2019: Global ensemble projections reveal trophic amplification of ocean biomass declines with climate change. *Proc Natl Acad Sci U S A*, **116**(26), 12907-12912, doi:10.1073/pnas.1900194116.

9

10

11

14

15

16

17

18

19

20

21

22

23

24

25

26

27

28

29

30

31

32

33

34

35

36

37

38

39

40

41

42

43

44

45

46

47

48 49

- Love, D. C., M. S. Uhl and L. Genello, 2015: Energy and water use of a small-scale raft aquaponics system in Baltimore, Maryland, United States. *Aquac Eng*, **68**, 19-27, doi:10.1016/j.aquaeng.2015.07.003.
- Lovell, S. T., 2010: Multifunctional urban agriculture for sustainable land use planning in the United States. Sustainability, **2**(8), 2499-2522, doi:10.3390/su2082499.
- Lovell, S. T. et al., 2018: Temperate agroforestry research: considering multifunctional woody polycultures and the design of long-term field trials. *Agroforestry Systems*, **92**(5), 1397-1415, doi:10.1007/s10457-017-0087-4.
 - Lowder, S. K., M. V. Sánchez and R. Bertini, 2019: Farms, Family Farms, Farmland Distribution and Farm Labour: What do we Know Today? FAO Agricultural Development Economics Working Paper, Food and Agriculture Organization of the United Nations,, 17/08/2021, 70 pp. ISBN 9789251319703.
- Lowe, B. S. et al., 2019: Adapting to change in inland fisheries: analysis from Lake Tanganyika, East Africa. *Reg. Environ. Change*, **19**(6), 1765-1776, doi:10.1007/s10113-019-01516-5.
 - Lu, M. et al., 2013: Responses of ecosystem carbon cycle to experimental warming: a meta-analysis. *Ecology*, **94**(3), 726-738, doi:10.1890/12-0279.1.
 - Luedeling, E., R. Kindt, N. I. Huth and K. Koenig, 2014: Agroforestry systems in a changing climate-challenges in projecting future performance. *Curr. Opin. Environ. Sustain.*, **6**, 1-7, doi:10.1016/j.cosust.2013.07.013.
 - Lujan, E. et al., 2018: Climate Change in Port Heiden, Alaska-Strategies for Community Health. Alaska Native Tribal Health Consortium, 59 pp. Available at: https://anthc.org/wp-content/uploads/2018/10/ANTHC-Port-Heiden_Final.pdf (accessed 17/08/2021).
 - Luna-Gonzalez, D. V. and M. Sorensen, 2018: Higher agrobiodiversity is associated with improved dietary diversity, but not child anthropometric status, of Mayan Achi people of Guatemala. *Public Health Nutr*, **21**(11), 2128-2141, doi:10.1017/S1368980018000617.
 - Lund, J. F., E. Sungusia, M. B. Mabele and A. Scheba, 2017: Promising Change, Delivering Continuity: REDD plus as Conservation Fad. *World Dev.*, **89**, 124-139, doi:10.1016/j.worlddev.2016.08.005.
 - Lunstrum, E., 2016: Green grabs, land grabs and the spatiality of displacement: Eviction from Mozambique's Limpopo National Park. *Area*, **48**(2), 142-152, doi:10.1111/area.12121.
 - Lunstrum, E., P. Bose and A. Zalik, 2016: Environmental displacement: the common ground of climate change, extraction and conservation. *Area*, **48**(2), 130-133, doi:10.1111/area.12193.
 - Luo, Q. Y., M. Bange and D. Johnston, 2016: Environment and cotton fibre quality. *Clim. Change*, **138**(1-2), 207-221, doi:10.1007/s10584-016-1715-0.
 - Lwasa, S. et al., 2014: Urban and peri-urban agriculture and forestry: transcending poverty alleviation to climate change mitigation and adaptation. *Urban Clim.*, 7, 92-106, doi:10.1016/j.uclim.2013.10.007.
 - Lwasa, S. et al., 2015: A meta-analysis of urban and peri-urban agriculture and forestry in mediating climate change. *Curr. Opin. Environ. Sustain.*, **13**, 68-73, doi:10.1016/j.cosust.2015.02.003.
 - Lydersen, C., 2018: Walrus: Odobenus rosmarus. In: *Encyclopedia of Marine Mammals*, 3 ed. [Würsig, B., J. G. M. Thewissen and K. M. Kovacs (eds.)]. Academic, London, United Kingdom, San Diego, CA, USA, Cambridge, MA, USA, and Oxford, United Kingdom, pp. 1045-1048, doi:10.1016/B978-0-12-804327-1.00020-0.
 - Lyman, N. B. et al., 2013: Neglecting rice milling yield and quality underestimates economic losses from high-temperature stress. *PLoS One*, **8**(8), e72157, doi:10.1371/journal.pone.0072157.
 - Lynch, A. J. et al., 2017: Inland fisheries–Invisible but integral to the UN Sustainable Development Agenda for ending poverty by 2030. *Global Environ. Change*, **47**, 167-173.
 - Lynch, A. J. et al., 2016: Climate change effects on North American inland fish populations and assemblages. *Fisheries*, **41**(7), 346-361, doi:10.1080/03632415.2016.1186016.
 - Lynn, K. et al., 2013: The impacts of climate change on tribal traditional foods. In: *Climate Change and Indigenous Peoples in the United States: Impacts, Experiences, and Actions* [Maldonado, J. K., B. Colombi and R. Pandya (eds.)]. Springer, Cham, Switzerland, pp. 37-48. ISBN 9783319052656.
- Lyons, K., C. Richards and P. Westoby, 2014: *The Darker Side of Green Plantation Forestry and Carbon Violence in Uganda: The Case of Green Resources' Forestry-Based Carbon Markets*. The Oakland Institute,, Oakland, CA, 19 pp. Available at:

 https://www.oaklandinstitute.org/sites/oaklandinstitute.org/files/Report DarkerSideofGreen hirez.p
 - https://www.oaklandinstitute.org/sites/oaklandinstitute.org/files/Report_DarkerSideofGreen_hirez.pdf (accessed 05/08/2021).
- M'Kaibi, F. K., N. P. Steyn, S. Ochola and L. Du Plessis, 2015: Effects of agricultural biodiversity and seasonal rain on dietary adequacy and household food security in rural areas of Kenya. *BMC Public Health*, **15**, 422, doi:10.1186/s12889-015-1755-9.

13

14

20

21

22

2324

27

28

29

30

31

32

33

34

35

36

37

38

39

40

41

42

43

44

45

46

47

48 49

50

51

- Müller, C. et al., 2017: Global gridded crop model evaluation: benchmarking, skills, deficiencies and implications. *Geosci. Model Dev.*, **10**(4), 1403-1422.
- Müller, C. et al., 2021a: Exploring uncertainties in global crop yield projections in a large ensemble of crop models and CMIP5 and CMIP6 climate scenarios. *Environ. Res. Lett.*, **16**(3), doi:10.1088/1748-9326/abd8fc.
- Müller, M. F. et al., 2021b: Impact of transnational land acquisitions on local food security and dietary diversity. *Proceedings of the National Academy of Sciences*, **118**(4), e2020535118-e2020535118, doi:10.1073/pnas.2020535118.
- Münke, C. et al., 2015: Wild ideas in food. In: *The Routledge Handbook on Sustainable Food and*Gastronomy [Sloan, P., W. Legrand and C. Hindley (eds.)]. Routledge, Abingdon, United Kingdom, and New York, NY, USA, pp. 206-213. ISBN 9780415702553.
 - Mabe, F. N. and A. Asase, 2020: Climate change adaptation strategies and fish catchability: The case of inland artisanal fishers along the Volta Basin in Ghana. *Fish. Res.*, **230**, 105675, doi:10.1016/j.fishres.2020.105675.
- Mabe, F. N., S. Nashiru, E. Mummuni and V. F. Boateng, 2019: The nexus between land acquisition and household livelihoods in the Northern region of Ghana. *Land Use Policy*, **85**(April 2018), 357-367, doi:10.1016/j.landusepol.2019.03.043.
- Macabuhay, A. et al., 2018: Can elevated CO2 buffer the effects of heat waves on wheat in a dryland cropping system? *Environ. Exp. Bot.*, **155**, 578-588, doi:10.1016/j.envexpbot.2018.07.029.
 - Mach, K. J. et al., 2019: Climate as a risk factor for armed conflict. *Nature*, **571**(7764), 193-197, doi:10.1038/s41586-019-1300-6.
 - Machado, L. et al., 2016: Dose-response effects of Asparagopsis taxiformis and Oedogonium sp. on in vitro fermentation and methane production. *J. Appl. Phycol.*, **28**(2), 1443-1452, doi:10.1007/s10811-015-0639-9.
- Maciejczak, M. and J. Mikiciuk, 2019: Climate change impact on viticulture in Poland. *Int. J. Clim. Change Strateg. Manag.*, **11**(2), 254-264, doi:10.1108/Ijccsm-02-2018-0021.
 - Macko, S. A., C. Fantasia and G. J. Xue, 2017: Potential global economic impacts of ocean acidification. In: *International Marine Economy: Law and Policy* [Nordquist, M. H., J. N. Moore and R. Long (eds.)]. Brill Nijhoff, Leiden, the Netherlands and Boston, MA, USA, pp. 79-97. ISBN 9789004323438.
 - Maeno, K. O. and M. A. Ould Babah Ebbe, 2018: Aggregation Site Choice by Gregarious Nymphs of the Desert Locust, Schistocerca gregaria, in the Sahara Desert of Mauritania. *Insects*, **9**(3), 99-99, doi:10.3390/insects9030099.
 - Maezumi, S. Y. et al., 2018: The legacy of 4,500 years of polyculture agroforestry in the eastern Amazon. *Nat Plants*, 4(8), 540-547, doi:10.1038/s41477-018-0205-y.
 - Magliocca, N. R., Q. V. Khuc, A. De Bremond and E. A. Ellicott, 2020: Direct and indirect land-use change caused by large-scale land acquisitions in Cambodia. *Environ. Res. Lett.*, **15**(2), 24010-24010, doi:10.1088/1748-9326/ab6397.
 - Magnan, A. K., 2014: Avoiding maladaptation to climate change: towards guiding principles. S.A.P. I. EN. S., 7(1).
 - Magni, G., 2017: Indigenous knowledge and implications for the sustainable development agenda. *European Journal of Education*, **52**(4), 437-447, doi:10.1111/ejed.12238.
 - Magrini, M.-B. et al., 2016: Why are grain-legumes rarely present in cropping systems despite their environmental and nutritional benefits? Analyzing lock-in in the French agrifood system. *Ecol. Econ.*, **126**, 152-162, doi:10.1016/j.ecolecon.2016.03.024.
 - Maharjan, S. and K. Maharjan, 2018: Roles and contributions of community seed banks in climate adaptation in Nepal. *Dev. Pract.*, **28**(2), 292-302, doi:10.1080/09614524.2018.1418838.
 - Maikhuri, R. K. et al., 2018: Assessment of climate change impacts and its implications on medicinal plants-based traditional healthcare system in Central Himalaya, India. *Iranian Journal of Science and Technology, Transactions A: Science*, **42**(A4), 1827-1835, doi:10.1007/s40995-017-0354-2.
 - Maina, J. et al., 2016: Integrating social-ecological vulnerability assessments with climate forecasts to improve local climate adaptation planning for coral reef fisheries in Papua New Guinea. *Reg. Environ. Change*, **16**(3), 881-891, doi:10.1007/s10113-015-0807-0.
- Makkar, H. P. S., 2018: Review: feed demand landscape and implications of food-not feed strategy for food security and climate change. *Animal*, **12**(8), 1744-1754, doi:10.1017/S175173111700324X.
- Makondo, C. C. and D. S. G. Thomas, 2018: Climate change adaptation: linking indigenous knowledge with western science for effective adaptation. *Environ. Sci. Policy*, **88**, 83-91, doi:10.1016/j.envsci.2018.06.014.

- Mallory, C. D. and M. S. Boyce, 2018: Observed and predicted effects of climate change on Arctic caribou and reindeer. *Environ. Rev.*, **26**(1), 13-25, doi:10.1139/er-2017-0032.
- Manderscheid, R., M. Erbs and H. J. Weigel, 2014: Interactive effects of free-air CO2 enrichment and drought stress on maize growth. *Eur J Agron*, **52**, 11-21, doi:10.1016/j.eja.2011.12.007.
- Mangi, S. C. et al., 2018: The economic impacts of ocean acidification on shellfish fisheries and aquaculture in the United Kingdom. *Environ. Sci. Policy*, **86**, 95-105, doi:10.1016/j.envsci.2018.05.008.
 - Manners, R. and J. van Etten, 2018: Are agricultural researchers working on the right crops to enable food and nutrition security under future climates? *Global Environ. Change*, **53**, 182-194.
 - Manners, R. et al., 2021: Suitability of root, tuber, and banana crops in Central Africa can be favoured under future climates. *Agric. Syst.*, **193**, 103246, doi:10.1016/j.agsy.2021.103246.
 - Mantri, V. A., M. G. Kavale and M. A. Kazi, 2020: Seaweed biodiversity of India: reviewing current knowledge to identify gaps, challenges, and opportunities. *Diversity*, **12**(1), 13, doi:10.3390/d12010013.
 - Mantyka-Pringle, C. S. et al., 2016: Prioritizing management actions for the conservation of freshwater biodiversity under changing climate and land-cover. *Biol. Conserv.*, **197**, 80-89, doi:10.1016/j.biocon.2016.02.033.
 - Maranz, S. and Z. Wiesman, 2003: Evidence for indigenous selection and distribution of the shea tree, Vitellaria paradoxa, and its potential significance to prevailing parkland savanna tree patterns in sub-Saharan Africa north of the equator. *J. Biogeogr.*, **30**(10), 1505-1516, doi:10.1046/j.1365-2699.2003.00892.x.
 - Maraseni, T. N., P. R. Neupane, F. Lopez-Casero and T. Cadman, 2014: An assessment of the impacts of the REDD+ pilot project on community forests user groups (CFUGs) and their community forests in Nepal. *J Environ Manage*, **136**, 37-46, doi:10.1016/j.jenvman.2014.01.011.
 - Marcogliese, D. J., 2016: The distribution and abundance of parasites in aquatic ecosystems in a changing climate: more than just temperature. *Integr. Comp. Biol.*, **56**(4), 611-619, doi:10.1093/icb/icw036.
 - Marcos-Martinez, R., B. A. Bryan, J. D. Connor and D. King, 2017: Agricultural land-use dynamics: assessing the relative importance of socioeconomic and biophysical drivers for more targeted policy. *Land Use Policy*, **63**, 53-66, doi:10.1016/j.landusepol.2017.01.011.
 - Marín, D., J. Armengol, J. M. Escalona and D. Gramaje, 2021: Challenges of viticulture adaptation to global change: tackling the issue from the roots. *Australian Journal of Grape and Wine Research*, 8-25, doi:10.1111/ajgw.12463.
 - Marini, L. et al., 2020: Crop rotations sustain cereal yields under a changing climate. *Environ. Res. Lett.*, **15**(12), 124011-124011, doi:10.1088/1748-9326/abc651.
 - Markandya, A. and M. González-Eguino, 2019: Integrated Assessment for Identifying Climate Finance Needs for Loss and Damage: A Critical Review. In: Loss and Damage from Climate Change: Concepts, Methods and Policy Options [Mechler, R., L. M. Bouwer, T. Schinko, S. Surminski and J. Linnerooth-Bayer (eds.)]. Springer International Publishing, Cham, pp. 343-362. ISBN 978-3-319-72026-5.
 - Markon, C. et al., 2018: Alaska. In: *In Impacts, Risks, and Adaptation in the United States: Fourth National Climate Assessment, Volume II* [Reidmiller, D. R., C. W. Avery, D. R. Easterling, K. E. Kunkel, K. L. M. Lewis, T. K. Maycock and B. C. Stewart (eds.)]. US Global Change Research Program, Washington, DC, USA, pp. 1185–1241.
 - Marselis, S. M. et al., 2017: Agricultural land displacement and undernourishment. *J. Clean. Prod.*, **161**, 619-628, doi:10.1016/j.jclepro.2017.05.125.
 - Marteau, T. M., G. J. Hollands and P. C. Fletcher, 2012: Changing human behavior to prevent disease: the importance of targeting automatic processes. *Science*, **337**(6101), 1492-1495, doi:10.1126/science.1226918.
 - Martellozzo, F. et al., 2014: Urban agriculture: a global analysis of the space constraint to meet urban vegetable demand. *Environ. Res. Lett.*, **9**(6), 64025, doi:10.1088/1748-9326/9/6/064025.
- Martínez-Lüscher, J. et al., 2016: Sensitivity of grapevine phenology to water availability, temperature and CO2 concentration. *Front. Environ. Sci.*, **4**, doi:10.3389/fenvs.2016.00048.
- Martínez-Paz, J. M., I. Banos-González, J. Martínez-Fernández and M. Á. Esteve-Selma, 2019: Assessment of management measures for the conservation of traditional irrigated lands: The case of the Huerta of Murcia (Spain). *Land Use Policy*, **81**, 382-391, doi:10.1016/j.landusepol.2018.10.050.
- Martin, G. et al., 2020: Potential of multi-species livestock farming to improve the sustainability of livestock farms: a review. *Agric. Syst.*, **181**, 102821, doi:10.1016/j.agsy.2020.102821.

19

20

24

25

26

27

28

32

33

34

35

36

37

38

39

40

41

42

43

44

45

46

47

- Martin, G. and M. Willaume, 2016: A diachronic study of greenhouse gas emissions of French dairy farms according to adaptation pathways. *Agric. Ecosyst. Environ.*, **221**, 50-59, doi:10.1016/j.agee.2016.01.027.
- Martin, M. and E. Molin, 2019: Environmental assessment of an urban vertical hydroponic farming system in Sweden. *Sustainability (Switzerland)*, **11**(15), doi:10.3390/su11154124.
- Martinez-Harms, M. J. et al., 2017: Scenarios for land use and ecosystem services under global change. *Ecosyst. Serv.*, **25**, 56-68, doi:10.1016/j.ecoser.2017.03.021.
- Martinez, M. et al., 2018: Measuring the effects of temperature rise on Mediterranean shellfish aquaculture. Ecol. Indic., **88**, 71-78, doi:10.1016/j.ecolind.2018.01.002.
- Martins, I. M., L. C. Gammage, A. Jarre and M. A. Gasalla, 2019: Different but similar? Exploring vulnerability to climate change in Brazilian and South African small-scale fishing communities.

 Hum. Ecol., 47(4), 515-526, doi:10.1007/s10745-019-00098-4.
- Martins, I. M. and M. A. Gasalla, 2018: Perceptions of climate and ocean change impacting the resources and livelihood of small-scale fishers in the South Brazil bight. *Clim. Change*, **147**(3-4), 441-456, doi:10.1007/s10584-018-2144-z.
- Martos-Sitcha, J. A. et al., 2019: Tissue-Specific Orchestration of Gilthead Sea Bream Resilience to Hypoxia and High Stocking Density. *Frontiers in Physiology*, **10**(840), doi:10.3389/fphys.2019.00840.
 - Marushka, L. et al., 2019: Potential impacts of climate-related decline of seafood harvest on nutritional status of coastal First Nations in British Columbia, Canada. *PLoS One*, **14**(2), e0211473, doi:10.1371/journal.pone.0211473.
- Mase, A. S. and L. S. Prokopy, 2014: Unrealized potential: a review of perceptions and use of weather and climate information in agricultural decision making. *Weather Clim. Soc.*, **6**(1), 47-61, doi:10.1175/Wcas-D-12-00062.1.
 - Masutomi, Y. et al., 2019: Rice grain quality degradation and economic loss due to global warming in Japan. *Environ. res. commun.*, **1**(12), 121003, doi:10.1088/2515-7620/ab52e7.
 - Matiu, M., D. P. Ankerst and A. Menzel, 2017: Interactions between temperature and drought in global and regional crop yield variability during 1961-2014. *PLoS One*, **12**(5), e0178339, doi:10.1371/journal.pone.0178339.
- Mattick, C. S., A. E. Landis, B. R. Allenby and N. J. Genovese, 2015: Anticipatory Life Cycle Analysis of In Vitro Biomass Cultivation for Cultured Meat Production in the United States. *Environ. Sci. Technol.*, 49(19), 11941-11949, doi:10.1021/acs.est.5b01614.
 - Mattos, L. M. et al., 2014: Climate Changes and Potential Impacts on Quality of Fruit and Vegetable Crops. In: *Emerging Technologies and Management of Crop Stress Tolerance* [Ahmad, P. and S. Rasool (eds.)]. Academic, San Diego, CA, USA, London, United Kingdom, and Waltham, MA, USA, pp. 467-486. ISBN 9780128008768.
 - Matzrafi, M., 2019: Climate change exacerbates pest damage through reduced pesticide efficacy. *Pest Manag Sci*, **75**(1), 9-13, doi:10.1002/ps.5121.
 - Matzrafi, M. et al., 2016: Climate change increases the risk of herbicide-resistant weeds due to enhanced detoxification. *Planta*, 244(6), 1217-1227, doi:10.1007/s00425-016-2577-4.
 - Mayer, A. et al., 2019a: Measuring Progress towards a Circular Economy: A Monitoring Framework for Economy-wide Material Loop Closing in the EU28. *Journal of Industrial Ecology*, **23**(1), 62-76, doi:10.1111/jiec.12809.
 - Mayer, D. G., K. A. Chandra and J. R. Burnett, 2019b: Improved crop forecasts for the Australian macadamia industry from ensemble models. *Agric. Syst.*, **173**, 519-523, doi:10.1016/j.agsy.2019.03.018.
 - Mazaris, A. D. and B. Germond, 2018: Bridging the gap between climate change and maritime security: Towards a comprehensive framework for planning. *Sci. Total Environ.*, **635**, 1076-1080, doi:10.1016/j.scitotenv.2018.04.136.
- Mbow, C. et al., 2019: Food security. In: Climate Change and Land: an IPCC special report on climate
 change, desertification, land degradation, sustainable land management, food security, and
 greenhouse gas fluxes in terrestrial ecosystems [Shukla, P. R., J. Skea, E. Calvo Buendia, V.
 Masson-Delmotte, H. O. Pörtner, D. C. Roberts, P. Zhai, R. Slade, S. Connors, R. van Diemen, M.
 Ferrat, E. Haughey, S. Luz, S. Neogi, M. Pathak, J. Petzold, J. Portugal Pereira, P. Vyas, E. Huntley,
 K. Kissick, M. Belkacemi and J. Malley (eds.)], pp. In press.
- Mbow, C. et al., 2014: Achieving mitigation and adaptation to climate change through sustainable agroforestry practices in Africa. *Curr. Opin. Environ. Sustain.*, **6**, 8-14, doi:10.1016/j.cosust.2013.09.002.

6

7

8

9

12

13

14

15

16

17

18

19

20

21

22

23

24

25

26

27

28

29

30

31

32

33

34

35

36

37

38

39

40

41

42

43

44

45

46

49

50

- McCabe, R. M. et al., 2016: An unprecedented coastwide toxic algal bloom linked to anomalous ocean conditions. *Geophys. Res. Lett.*, **43**(19), 10,366-310,376, doi:10.1002/2016GL070023.
- Mccall, M. K., 2016: Beyond "landscape" in REDD plus: the imperative for "territory". *World Dev.*, **85**, 58-72, doi:10.1016/j.worlddev.2016.05.001.
 - McCoy, D. et al., 2017: Large-scale climatic effects on traditional Hawaiian fishpond aquaculture. *PLoS One*, **12**(11), e0187951, doi:10.1371/journal.pone.0187951.
 - McDaniel, M. D., L. K. Tiemann and A. S. Grandy, 2014: Does agricultural crop diversity enhance soil microbial biomass and organic matter dynamics? A meta-analysis. *Ecol. Appl.*, **24**(3), 560-570, doi:10.1890/13-0616.1.
- McDonald, K. S. et al., 2019: Proactive, reactive, and inactive pathways for scientists in a changing world. *Earths Future*, 7(2), 60-73, doi:10.1029/2018ef000990.
 - McDowell, N. G. et al., 2020: Pervasive shifts in forest dynamics in a changing world. *Science*, **368**(6494), doi:10.1126/science.aaz9463.
 - McGill, B. M., S. K. Hamilton, N. Millar and G. P. Robertson, 2018: The greenhouse gas cost of agricultural intensification with groundwater irrigation in a Midwest U.S. row cropping system. *Glob Chang Biol*, **24**(12), 5948-5960, doi:10.1111/gcb.14472.
 - McGrath, D. and L. Costello, 2015: Integrating fishers' ecological knowledge and the ecosystem based mangement of tropical inland fisheries: an Amazon case study. In: *Fishers' knowledge and the ecosystem approach to fisheries: applications, experiences and lessons in Latin America*. [Fischer, J., J. Jorgensen, H. Josupeit, D. Kalikoski and C. M. Lucas (eds.)]. FAO, Rome, pp. 127-148.
 - McGrath, J. M. et al., 2015: An analysis of ozone damage to historical maize and soybean yields in the United States. *Proc Natl Acad Sci U S A*, **112**(46), 14390-14395, doi:10.1073/pnas.1509777112.
 - McHunu, N., G. Lagerwall and A. Senzanje, 2018: Aquaponics in South Africa: Results of a national survey. *Aquaculture Reports*, **12**, 12-19, doi:10.1016/j.aqrep.2018.08.001.
 - McIntyre-Tamwoy, S., M. Fuary and A. Buhrich, 2013: Understanding climate, adapting to change: indigenous cultural values and climate change impacts in North Queensland. *Local Environ.*, **18**(1), 91-109, doi:10.1080/13549839.2012.716415.
 - McIntyre, K. M. et al., 2017: Systematic assessment of the climate sensitivity of important human and domestic animals pathogens in Europe. *Sci Rep*, 7(1), 7134, doi:10.1038/s41598-017-06948-9.
 - McIntyre, P. B., C. A. Reidy Liermann and C. Revenga, 2016: Linking freshwater fishery management to global food security and biodiversity conservation. *Proc Natl Acad Sci U S A*, **113**(45), 12880-12885, doi:10.1073/pnas.1521540113.
 - Mcleod, E. et al., 2018: Raising the voices of Pacific Island women to inform climate adaptation policies. *Mar. Policy*, **93**, 178-185, doi:10.1016/j.marpol.2018.03.011.
 - McMillen, H., T. Ticktin and H. K. Springer, 2017: The future is behind us: traditional ecological knowledge and resilience over time on Hawai'i Island. *Reg. Environ. Change*, **17**(2), 579-592, doi:10.1007/s10113-016-1032-1.
 - McNamara, K. E. and L. Buggy, 2017: Community-based climate change adaptation: a review of academic literature. *Local Environ.*, **22**(4), 443-460, doi:10.1080/13549839.2016.1216954.
 - McNamara, K. E. et al., 2020: An assessment of community-based adaptation initiatives in the Pacific Islands. *Nat. Clim. Change*, **10**(7), 628-639, doi:10.1038/s41558-020-0813-1.
 - McNamara, K. E. and S. S. Prasad, 2014: Coping with extreme weather: communities in Fiji and Vanuatu share their experiences and knowledge. *Clim. Change*, **123**(2), 121-132, doi:10.1007/s10584-013-1047-2.
 - McNeeley, S. M., 2017: Sustainable Climate Change Adaptation in Indian Country. *Weather, Climate, and Society*, **9**(3), 393-404, doi:10.1175/WCAS-D-16-0121.1.
- McNeeley, S. M. et al., 2018: Anatomy of an interrupted irrigation season: Micro-drought at the Wind River Indian Reservation. *Clim. Risk Manag.*, **19**, 61-82, doi:10.1016/j.crm.2017.09.004.
 - McNeeley, S. M., J. M. Friedman, T. A. Beeton and R. D. Thaxton, 2020: Cottonwoods, Water, and People-Integrating Analysis of Tree Rings with Observations of Elders from the Eastern Shoshone and Northern Arapaho Tribes of the Wind River Reservation. Wyoming.
- McNeely, J. A. and G. Schroth, 2006: Agroforestry and biodiversity conservation traditional practices, present dynamics, and lessons for the future. *Biodivers. Conserv.*, **15**(2), 549-554, doi:10.1007/s10531-005-2087-3.
- Meade, E., M. A. Slattery and M. Garvey, 2019: Zoonotic antimicrobial resistance as a result of iatrogenic disease in companion animals case study reports. *J Infect Dis Epidemiol*, **5**, 073, doi:10.23937/2474-3658/1510073.

12

13

14

15

16

17

21

22

23

24

2526

27

28

29

30

31

32

33

34

35

36

37

38

39

40

41

42

43

44

45

46

47

48

49

50

56

- Mechiche-Alami, A., J. Yagoubi and K. A. Nicholas, 2021: Agricultural land acquisitions unlikely to address the food security needs of African countries. *World Dev.*, **141**, doi:10.1016/j.worlddev.2020.105384.
- Medina, A., A. Rodriguez and N. Magan, 2015a: Climate change and mycotoxigenic fungi: impacts on mycotoxin production. *Curr. Opin. Food Sci.*, **5**, 99-104, doi:10.1016/j.cofs.2015.11.002.
- Medina, A., A. Rodriguez, Y. Sultan and N. Magan, 2015b: Climate change factors and Aspergillus flavus: effects on gene expression, growth and aflatoxin production. *World Mycotoxin J.*, **8**(2), 171-179, doi:10.3920/Wmj2014.1726.
- Medina Hidalgo, D. et al., 2020: Sustaining healthy diets in times of change: linking climate hazards, food systems and nutrition security in rural communities of the Fiji Islands. *Reg. Environ. Change*, **20**(3), 73-73, doi:10.1007/s10113-020-01653-2.
 - Megersa, B. et al., 2014: Impacts of climate change and variability on cattle production in southern Ethiopia: Perceptions and empirical evidence. *Agric. Syst.*, **130**, 23-34, doi:10.1016/j.agsy.2014.06.002.
 - Mehrabi, Z. and N. Ramankutty, 2019: Synchronized failure of global crop production. *Nat Ecol Evol*, **3**(5), 780-786, doi:10.1038/s41559-019-0862-x.
 - Mehvar, S. et al., 2019: Climate change-driven losses in ecosystem services of coastal wetlands: A case study in the West coast of Bangladesh. *Ocean Coast. Manage.*, **169**, 273-283, doi:10.1016/j.ocecoaman.2018.12.009.
- Meier, M., J. Fuhrer and A. Holzkamper, 2018: Changing risk of spring frost damage in grapevines due to climate change? A case study in the Swiss Rhone Valley. *Int J Biometeorol*, **62**(6), 991-1002, doi:10.1007/s00484-018-1501-y.
 - Meijer, S. S. et al., 2015: The role of knowledge, attitudes and perceptions in the uptake of agricultural and agroforestry innovations among smallholder farmers in sub-Saharan Africa. *Int. J. Agric. Sustain.*, **13**(1), 40-54, doi:10.1080/14735903.2014.912493.
 - Mekonnen, M. M. and A. Y. Hoekstra, 2010: A global and high-resolution assessment of the green, blue and grey water footprint of wheat. *Hydrol. Earth Syst. Sci.*, **14**(7), 1259-1276, doi:10.5194/hess-14-1259-2010.
 - Mekuyie, M., A. Jordaan and Y. Melka, 2018: Understanding resilience of pastoralists to climate change and variability in the Southern Afar Region, Ethiopia. *Clim. Risk Manag.*, **20**, 64-77, doi:10.1016/j.crm.2018.02.004.
 - Melbourne-Thomas, J. et al., 2021: Poleward bound: adapting to climate-driven species redistribution. *Rev. Fish Biol. Fish.*, doi:10.1007/s11160-021-09641-3.
 - Meldrum, G. et al., 2018: Climate change and crop diversity: farmers' perceptions and adaptation on the Bolivian Altiplano. *Environment Development and Sustainability*, **20**(2), 703-730, doi:10.1007/s10668-016-9906-4.
 - Melillo, J. M. et al., 2017: Long-term pattern and magnitude of soil carbon feedback to the climate system in a warming world. *Science*, **358**(6359), 101-105, doi:10.1126/science.aan2874.
 - Mellin, C. et al., 2016: Forecasting marine invasions under climate change: Biotic interactions and demographic processes matter. *Biol. Conserv.*, **204**, 459-467, doi:10.1016/j.biocon.2016.11.008.
 - Melvin, A. M. et al., 2017: Estimating wildfire response costs in Alaska's changing climate. *Clim. Change*, 141(4), 783-795, doi:10.1007/s10584-017-1923-2.
 - Memmott, P. et al., 2013: Aboriginal Responses to Climate Change in Arid Zone Australia: Regional Understandings and Capacity Building for Adaptation. National Climate Change Adaptation Research Facility,, Gold Coast, Australia.
 - Menchaca, A., P. C. Dos Santos-Neto, A. P. Mulet and M. Crispo, 2020: CRISPR in livestock: from editing to printing. *Theriogenology*, **150**, 247-254, doi:10.1016/j.theriogenology.2020.01.063.
 - Mendenhall, E. et al., 2020: Climate change increases the risk of fisheries conflict. *Mar. Policy*, **117**, doi:10.1016/j.marpol.2020.103954.
 - Mendez, M., G. Flores-Haro and L. Zucker, 2020: The (in)visible victims of disaster: understanding the vulnerability of undocumented Latino/a and indigenous immigrants. *Geoforum*, **116**, 50-62, doi:10.1016/j.geoforum.2020.07.007.
- Menyuka, N. N., M. Sibanda and U. Bob, 2020: Perceptions of the challenges and opportunities of utilising organic waste through urban agriculture in the Durban South Basin. *Int J Environ Res Public Health*, 17(4), doi:10.3390/ijerph17041158.
- Mercure, J. F. et al., 2019: System complexity and policy integration challenges: the Brazilian energy-waterfood nexus. *Renew. Sustain. Energy Rev.*, **105**, 230-243, doi:10.1016/j.rser.2019.01.045.
 - Meredith, M. et al., 2019: Polar Regions. In: *IPCC Special Report on the Ocean and Crysosphere in a Changing Climate* [Pörtner, H. O., D. C. Roberts, V. Vmasson-Delmotte, P. Zhai, M. Tignor, E.

8

12

13

14

25

26

37

38

39

40

41

42

43

44

45

46

47

48

49

50

56

- Poloczanska, K. Mintenbeck, A. Alegría, M. Nicolai, A. Okem, J. Petzold, B. Rama and N. M. Weyer (eds.)], pp. 203-320.
- Meridian Institute, 2020: Food Systems of the Future: A Synthesis of Reports on Food Systems
 Transformation. Global Alliance for the Future of Food, 31 pp. Available at:
- 5 https://futureoffood.org/wp-content/uploads/2020/03/GA-Meridian-Synthesis-Reports-FINAL-2020-6 03-
 - <u>16.pdf?fbclid=IwAR1QWVm77pNWD02MDZ6G2Jq3ayNw2LQyH0GuJLe46ZfXuCkirtCm37wJLaQ</u> (accessed 05/08/2021).
- Merlín-Uribe, Y. et al., 2012: Environmental and socio-economic sustainability of chinampas(raised beds) in Xochimilco, Mexico City. *Int. J. Agric. Sustain.*, **11**(3), 216-233, doi:10.1080/14735903.2012.726128.
 - Merloni, E., L. Camanzi, L. Mulazzani and G. Malorgio, 2018: Adaptive capacity to climate change in the wine industry: a Bayesian network approach. *Wine Econ. Policy*, 7(2), 165-177, doi:10.1016/j.wep.2018.11.002.
- Merow, C. et al., 2017: Climate change both facilitates and inhibits invasive plant ranges in New England. *Proceedings of the National Academy of Sciences of the United States of America*, **114**(16), E3276-E3284, doi:10.1073/pnas.1609633114.
- Merrey, D. J. et al., 2018: Evolving high altitude livelihoods and climate change: a study from Rasuwa District, Nepal. *Food Secur.*, **10**(4), 1055-1071, doi:10.1007/s12571-018-0827-y.
- Mertz, O., A. Mbow, A. Reenberg and A. Diouf, 2009: Farmers' perceptions of climate change and agricultural adaptation strategies in rural Sahel. *Environ. Manag.*, **45**, 804-816.
- Mertz, O. e. a., 2012: Climate variability and environmental stress in the Sudan-Sahel zone of West Africa. *Ambio*, **41**, 380-392.
- Messer, E., 1972: Patterns of "wild" plant consumption in Oaxaca, Mexico. Ecol. Food Nutr., 1(4), 325-332.
 - Metian, M. et al., 2020: Mapping diversity of species in global aquaculture. *Rev. Aquac.*, **12**(2), 1090-1100, doi:10.1111/raq.12374.
- Metternicht, G., 2018: *Land Use and Spatial Planning*. SpringerBriefs in Earth Sciences, Springer International Publishing, Cham.
- Meynard, C. N., M. Lecoq, M. P. Chapuis and C. Piou, 2020: On the relative role of climate change and management in the current desert locust outbreak in East Africa. *Glob Chang Biol*, **26**(7), 3753-3755, doi:10.1111/gcb.15137.
- Meza, I. et al., 2020: Global-scale drought risk assessment for agricultural systems. *Nat. Hazards Earth Syst.*Sci., **20**(2), 695-712, doi:10.5194/nhess-20-695-2020.
- Michael, K., T. Deshpande and G. Ziervogel, 2019: Examining vulnerability in a dynamic urban setting: the case of Bangalore's interstate migrant waste pickers. *Clim. Dev.*, **11**(8), 667-678, doi:10.1080/17565529.2018.1531745.
 - Mie, A. et al., 2017: Human health implications of organic food and organic agriculture: a comprehensive review. *Environ. Health*, **16**, 1-22, doi:10.1186/s12940-017-0315-4.
 - Mier y Terán Giménez Cacho, M. et al., 2018: Bringing agroecology to scale: key drivers and emblematic cases. *Agroecol. Sustain. Food Syst.*, **42**(6), 637-665, doi:10.1080/21683565.2018.1443313.
 - Migliorini, P. et al., 2016: Agronomic and quality characteristics of old, modern and mixture wheat varieties and landraces for organic bread chain in diverse environments of northern Italy. *Eur J Agron*, **79**, 131-141, doi:10.1016/j.eja.2016.05.011.
 - Mikovits, C. et al., 2019: Impacts of global warming on confined livestock systems for growing-fattening pigs: simulation of heat stress for 1981 to 2017 in Central Europe. *Int J Biometeorol*, **63**(2), 221-230, doi:10.1007/s00484-018-01655-0.
 - Mikulewicz, M., 2020: Disintegrating labour relations and depoliticised adaptation to climate change in rural São Tomé and Príncipe. *Area*, area.12630-area.12630, doi:10.1111/area.12630.
 - Milcu, A. I., J. Hanspach, D. Abson and J. Fischer, 2013: Cultural ecosystem services: a literature review and prospects for future research. *Ecol. Soc.*, **18**(3), 44, doi:10.5751/Es-05790-180344.
- Milder, J. C. et al., 2014: Integrated landscape initiatives for African agriculture, development, and conservation: a region-wide assessment. *World Dev.*, **54**, 68-80, doi:10.1016/j.worlddev.2013.07.006.
- Milicevic, D. et al., 2019: Impact of climate change on aflatoxin M1 contamination of raw milk with special focus on climate conditions in Serbia. *J. Sci. Food Agric.*, **99**(11), 5202-5210, doi:10.1002/jsfa.9768.
 - Millan, A., B. Limketkai and S. Guarnaschelli, 2019: Financing the Transformation of Food Systems Under a Changing Climate. CGIAR Research Program on Climate Change, Agriculture and Food Security,

4

5

6

7

8

9

10

11

12

13

14

15

16

17

18

19

20

21

22

23

24

25

26

27

28

29

30

31

32

33

34

35

36

37

38

39

40

41

42

43

46

47

48

- Wageningen, the Netherlands, 32 pp. Available at: <Go to WoS>://WOS:000412300200003 (accessed 16/08/2021).
 - Millan, A., Limketkai B, Guarnaschelli S., 2019: Financing the Transformation of Food Systems Under a Changing Climate. CGIAR Research Program on Climate Change, Agriculture and Food Security (CCAFS), Wageningen, the Netherlands. Available at: https://hdl.handle.net/10568/101132
 - Millennium Ecosystem Assessment, 2005: *Ecosystems and Human Well-being: Synthesis*. Press Island, Washington, D.C., USA, 137 pp. ISBN 1597260401.
 - Miller-Struttmann, N. E. et al., 2015: Functional mismatch in a bumble bee pollination mutualism under climate change. *Science*, **349**(6255), 1541-1544, doi:10.1126/science.aab0868.
 - Miller, J. D., 2016: Mycotoxins in food and feed: a challenge for the twenty-first century. In: *Biology of Microfungi* [Li, D. W. (ed.)]. Springer, Cham, Switzerland, pp. 469-493. ISBN 9783319291352.
 - Miller, K. A., G. R. Munro, U. R. Sumaila and W. W. L. Cheung, 2013: Governing marine fisheries in a changing climate: a game-theoretic perspective. *Can. J. Agric. Econ.*, **61**(2), 309-334, doi:10.1111/cjag.12011.
 - Millet, E. J. et al., 2016: Genome-wide analysis of yield in Europe: allelic effects vary with drought and heat scenarios. *Plant Physiol.*, **172**(2), 749-764, doi:10.1104/pp.16.00621.
 - Mills, E. N., 2018: Implicating "fisheries justice' movements in food and climate politics. *Third World Q.*, **39**(7), 1270-1289, doi:10.1080/01436597.2017.1416288.
 - Mills, G. et al., 2018: Closing the global ozone yield gap: quantification and cobenefits for multistress tolerance. *Glob Chang Biol*, **24**(10), 4869-4893, doi:10.1111/gcb.14381.
 - Milner, S. et al., 2016: Potential impacts on ecosystem services of land use transitions to second-generation bioenergy crops in GB. *GCB Bioenergy*, **8**(2), 317-333, doi:10.1111/gcbb.12263.
 - Minasny, B. and A. B. McBratney, 2018: Limited effect of organic matter on soil available water capacity. *Eur. J. Soil Sci.*, **69**, 39-47, doi:10.1111/ejss.12475.
 - Minet, J. et al., 2017: Crowdsourcing for agricultural applications: a review of uses and opportunities for a farmsourcing approach. *Comput. Electron. Agric.*, **142**, 126-138, doi:10.1016/j.compag.2017.08.026.
 - Mingorría, S., 2018: Violence and visibility in oil palm and sugarcane conflicts: the case of Polochic Valley, Guatemala. *J. Peasant Stud.*, **45**(7), 1314-1340, doi:10.1080/03066150.2017.1293046.
 - Mingorría, S. G., G.; Martín, B; and Corbera, E., 2014: The oil palm boom: socio-economic implications for Q'eqchi' households in the Polochic Valley, Guatemala. *Environment Development and Sustainability*, **16**, 841-871, doi:10.1007/s10668-014-9530-0[sep]
 - Minoli, S. et al., 2019: Global response patterns of major rainfed crops to adaptation by maintaining current growing periods and irrigation. *Earths Future*, 7(12), 1464-1480, doi:10.1029/2018ef001130.
 - Mirás-Avalos, J. M., D. Uriarte, A. N. Lakso and D. S. Intrigliolo, 2018: Modeling grapevine performance with 'VitiSim', a weather-based carbon balance model: water status and climate change scenarios. *Sci. Hortic.*, **240**, 561-571, doi:10.1016/j.scienta.2018.06.065.
 - Mistry, J. and A. Berardi, 2016: Bridging indigenous and scientific knowledge. *Science*, **352**(6291), 1274-1275, doi:10.1126/science.aaf1160.
 - Mitchell, D. C. et al., 2017: Recruitment, methods, and descriptive results of a physiologic assessment of Latino farmworkers: the California heat illness prevention study. *J. Occup. Environ. Med.*, **59**(7), 649-658, doi:10.1097/JOM.000000000000088.
 - Miyan, M. A., 2015: Droughts in Asian least developed countries: vulnerability and sustainability. *Weather Clim. Extrem.*, 7, 8-23, doi:10.1016/j.wace.2014.06.003.
- Mohamad, N. et al., 2019a: Vibriosis in cultured marine fishes: a review. *Aquaculture*, **512**, 734289, doi:10.1016/j.aquaculture.2019.734289.
 - Mohamad, N. et al., 2019b: Environmental factors associated with the presence of Vibrionaceae in tropical cage-cultured marine fishes. *J. Aquat. Anim. Health*, **31**(2), 154-167, doi:10.1002/aah.10062.
 - Mohareb, E. et al., 2017: Considerations for reducing food system energy demand while scaling up urban agriculture. *Environ. Res. Lett.*, **12**(12), 125004, doi:10.1088/1748-9326/aa889b.
- Mok, H.-F. et al., 2014: Strawberry fields forever? Urban agriculture in developed countries: a review. *Agron. Sustain. Dev.*, **34**(1), 21-43, doi:10.1007/s13593-013-0156-7.
- Molitor, D. and J. Junk, 2019: Climate change is implicating a two-fold impact on air temperature increase in the ripening period under the conditions of the Luxembourgish grape growing region. *Oeno One*, 53(3), 409-422, doi:10.20870/oeno-one.2019.53.3.2329.
- Momblanch, A. et al., 2019: Untangling the water-food-energy-environment nexus for global change adaptation in a complex Himalayan water resource system. *Sci. Total Environ.*, **655**, 35-47, doi:10.1016/j.scitotenv.2018.11.045.

10

11

12

13

14

15

16

17

18

19

20

21

22

23

24

25

26

27

28

29

30

31

34

35

36

37

38

39

40

41

42

43

44

45

46

47

- Monsees, H. et al., 2019: Lettuce (Lactuca sativa, variety Salanova) production in decoupled aquaponic systems: same yield and similar quality as in conventional hydroponic systems but drastically reduced greenhouse gas emissions by saving inorganic fertilizer. *PLoS One*, **14**(6), e0218368, doi:10.1371/journal.pone.0218368.
- Montagnini, F. and R. Metzel, 2017: The contribution of agroforestry to Sustainable Development Goal 2: end hunger, achieve food security and improved nutrition, and promote sustainable agriculture. In: *Integrating Landscapes: Agroforestry for Biodiversity Conservation and Food Sovereignty*[Montagnini, F. (ed.)]. Springer, Cham, Switzerland, pp. 11-45. ISBN 9783319693705.
 - Montanchez, I. and V. R. Kaberdin, 2020: Vibrio harveyi: a brief survey of general characteristics and recent epidemiological traits associated with climate change. *Mar. Environ. Res.*, **154**, 104850, doi:10.1016/j.marenvres.2019.104850.
 - Montanchez, I. et al., 2019: Analysis of Vibrio harveyi adaptation in sea water microcosms at elevated temperature provides insights into the putative mechanisms of its persistence and spread in the time of global warming. *Sci Rep*, **9**(1), 289, doi:10.1038/s41598-018-36483-0.
 - Montefrio, M. J. F., 2017: Land control dynamics and social-ecological transformations in upland Philippines. *J. Peasant Stud.*, **44**(4), 770-790, doi:10.1080/03066150.2016.1257988.
 - Monteiro, A. P. A., S. Tao, I. M. T. Thompson and G. E. Dahl, 2016: In utero heat stress decreases calf survival and performance through the first lactation. *J. Dairy Sci.*, **99**(10), 8443-8450, doi:10.3168/jds.2016-11072.
 - Montenegro de Wit, M., 2019: Gene driving the farm: who decides, who owns, and who benefits? *Agroecol. Sustain. Food Syst.*, **43**(9), 1054-1074, doi:10.1080/21683565.2019.1591566.
 - Montenegro de Wit, M., A. R. Kapuscinski and E. Fitting, 2020: Democratizing CRISPR? Stories, practices, and politics of science and governance on the agricultural gene editing frontier. *Elementa: Sci. Anthropocene*, **8**, doi:10.1525/elementa.405.
 - Moor, M. A. et al., 2017: Individual and community factors contributing to anemia among women in rural Baja California, Mexico. *PLoS One*, **12**(11), e0188590, doi:10.1371/journal.pone.0188590.
 - Moore, A. D. and A. Ghahramani, 2014: Climate change and broadacre livestock production across southern Australia. 3. Adaptation options via livestock genetic improvement. *Anim. Prod. Sci.*, **54**(2), 111-124, doi:10.1071/An13052.
 - Moore, F., 2020: The Fingerprint of Anthropogenic Warming on Global Agriculture. *EarthArXiv*, doi:10.31223/x5q30z.
- Moore, F. C. and D. B. Lobell, 2015: The fingerprint of climate trends on European crop yields. *Proc Natl Acad Sci U S A*, **112**(9), 2670-2675, doi:10.1073/pnas.1409606112.
 - Moore, S. E. and H. P. Huntington, 2008: Arctic marine mammals and climate change: impacts and resilience. *Ecol. Appl.*, **18**(2 Suppl), s157-165, doi:10.1890/06-0571.1.
 - Morales-Castilla, I. et al., 2020: Diversity buffers winegrowing regions from climate change losses. *Proc Natl Acad Sci U S A*, **117**(6), 2864-2869, doi:10.1073/pnas.1906731117.
 - Morales, F. et al., 2014: Methodological advances: using greenhouses to simulate climate change scenarios. *Plant Sci.*, **226**, 30-40, doi:10.1016/j.plantsci.2014.03.018.
 - Moreda, T., 2017: Large-scale land acquisitions, state authority and indigenous local communities: insights from Ethiopia. *Third World O.*, **38**(3), 698-716, doi:10.1080/01436597.2016.1191941.
 - Moreda, T., 2018: The right to food in the context of large-scale land investment in Ethiopia. *Third World Q.*, **39**(7), 1326-1347, doi:10.1080/01436597.2018.1460199.
 - Moretti, A., M. Pascale and A. F. Logrieco, 2019: Mycotoxin risks under a climate change scenario in Europe. *Trends Food Sci. Technol.*, **84**, 38-40, doi:10.1016/j.tifs.2018.03.008.
 - Morgan, M. et al., 2015: *Understanding the Gender Dimensions of Adopting Climate-Smart Smallholder Aquaculture Innovations*. Working Paper, CGIAR Research Program on Aquatic Agricultural Systems, Penang, Malaysia, 43 pp. Available at: <Go to WoS>://WOS:000361906400033 (accessed 19/08/2021).
- Moriondo, M. et al., 2015: Modelling olive trees and grapevines in a changing climate. *Environ. Model.*Software, **72**, 387-401, doi:10.1016/j.envsoft.2014.12.016.
- Morita, S., H. Wada and Y. Matsue, 2016: Countermeasures for heat damage in rice grain quality under climate change. *Plant Production Science*, **19**(1), 1-11, doi:10.1080/1343943x.2015.1128114.
- Morrissey, M. T., R. Rasmussen and T. Okada, 2005: Mercury Content in Pacific Troll-Caught Albacore
 Tuna (Thunnus alalunga). *J. Aquat. Food Prod. Technol.*, **13**(4), 41-52,
 doi:10.1300/J030v13n04 04.

- Mortimore, M., 2010: Adapting to drought in the Sahel: lessons for climate change. *Wiley Interdiscip. Rev.:*Clim. Change, 1(1), 134-143, doi:10.1002/wcc.25.
 - Mosberg, M. and S. H. Eriksen, 2015: Responding to climate variability and change in dryland Kenya: the role of illicit coping strategies in the politics of adaptation. *Glob. Environ. Change*, **35**, 545-557, doi:10.1016/j.gloenvcha.2015.09.006.
 - Mosedale, J. R. et al., 2016: Climate change impacts and adaptive strategies: lessons from the grapevine. *Glob Chang Biol*, **22**(11), 3814-3828, doi:10.1111/gcb.13406.
 - Mosedale, J. R., R. J. Wilson and I. M. Maclean, 2015: Climate change and crop exposure to adverse weather: changes to frost risk and grapevine flowering conditions. *PLoS One*, **10**(10), e0141218, doi:10.1371/journal.pone.0141218.
 - Moseley, W., M. Schnurr and R. B. Kerr, 2015: Interrogating the technocratic (neoliberal) agenda for agricultural development and hunger alleviation in Africa. *Afr. Geogr. Rev.*, **34**(1), 1-7, doi:10.1080/19376812.2014.1003308.
 - Moses, J. A., D. S. Jayas and K. Alagusundaram, 2015: Climate change and its implications on stored food grains. *Agricultural Research*, **4**(1), 21-30, doi:10.1007/s40003-015-0152-z.
 - Mosnier, A. et al., 2014: Global food markets, trade and the cost of climate change adaptation. *Food Secur.*, **6**(1), 29-44, doi:10.1007/s12571-013-0319-z.
 - Mottet, A. et al., 2020: Assessing Transitions to Sustainable Agricultural and Food Systems: A Tool for Agroecology Performance Evaluation (TAPE). *Front. Sustain. Food Syst.*, **4**, doi:10.3389/fsufs.2020.579154.
 - Moukrim, S. et al., 2019: Climate change impacts on potential distribution of multipurpose agro-forestry species: Argania spinosa (L.) Skeels as case study. *Agroforestry Systems*, **93**(4), 1209-1219.
 - Moulton, A. A. and M. R. Machado, 2019: Bouncing Forward After Irma and Maria: Acknowledging Colonialism, Problematizing Resilience and Thinking Climate Justice. *J. Extreme Events*, **06**(01), doi:10.1142/s2345737619400037.
 - Mousseau, F., 2015: The untold success story of agroecology in Africa. *Development*, **58**, 341-345, doi:10.1057/s41301-016-0026-0.
 - Mousseau, F. and E. Teare, 2019: Evicted for Carbon Credits: Norway, Sweden, and Finland Displace Ugandan Farmers for Carbon Trading. The Oakland Institute,, Oakland, CA, 15 pp. Available at: https://www.oaklandinstitute.org/evicted-carbon-credits-green-resources (accessed 05/08/2021).
 - Mpandeli, S. et al., 2018: Climate change adaptation through the water-energy-food nexus in Southern Africa. *Int J Environ Res Public Health*, **15**(10), 2306, doi:10.3390/ijerph15102306.
 - Mrabet, R. et al., 2020: Food. In: Climate and Environmental Change in the Mediterranean Basin-Current Situation and Risks fo the Future. First Mediterranean Assessment Report [Cramer, W., J. Guiot and K. Marini (eds.)]. Union for the Mediterranean, Plan Bleu, UNEP/MAP, Marseille, France, pp. 237-264.
 - Msuya, F. E. and A. Q. Hurtado, 2017: The role of women in seaweed aquaculture in the Western Indian Ocean and South-East Asia. *Eur. J. Phycol.*, **52**(4), 482-494, doi:10.1080/09670262.2017.1357084.
 - Mu, J. E., J. M. Antle and J. T. Abatzoglou, 2019: Representative agricultural pathways, climate change, and agricultural land uses: an application to the Pacific Northwest of the USA. *Mitig. Adapt. Strateg. Glob. Change*, **24**(5), 819-837, doi:10.1007/s11027-018-9834-8.
 - Muchane, M. N. et al., 2020: Agroforestry boosts soil health in the humid and sub-humid tropics: a meta-analysis. *Agric. Ecosyst. Environ.*, **295**, 106899, doi:10.1016/j.agee.2020.106899.
 - Muchuru, S. and G. Nhamo, 2019: A review of climate change adaptation measures in the African crop sector. *Clim. Dev.*, **11**(10), 873-885, doi:10.1080/17565529.2019.1585319.
 - Muehe, E. M. et al., 2019: Rice production threatened by coupled stresses of climate and soil arsenic. *Nat Commun*, **10**(1), 4985, doi:10.1038/s41467-019-12946-4.
 - Mueller, B. et al., 2015: Lengthening of the growing season in wheat and maize producing regions. *Weather Clim. Extrem.*, **9**, 47-56, doi:10.1016/j.wace.2015.04.001.
 - Muema, E., J. Mburu, J. Coulibaly and J. Mutune, 2018: Determinants of access and utilisation of seasonal climate information services among smallholder farmers in Makueni County, Kenya. *Heliyon*, **4**(11), e00889, doi:10.1016/j.heliyon.2018.e00889.
- Mukhopadhyay, R., and S.B. Roy, 2017: Traditional knowledge for biodiversity conservation, maintain ecosystem services and livelihood security in the context of climate change: case studies from West Bengal, India. *J. Biodivers.*, **6**, 22-29, doi:10.1080/09766901.2015.11884752.
- Mul, M. et al., 2015: *Water Resources Assessment of the Volta River Basin*. IWMI Working Paper, International Water Management Institute,, Colombo, Sri Lanka. ISBN 9789290908296.

7

8

14

15

16

17

18

19

22

23

24

25

26

27

30

31

32

33

34

35

36

37

38

39

40

41

42

43

44

48 49

50

- Muller, A. et al., 2017: Strategies for feeding the world more sustainably with organic agriculture. *Nat Commun*, **8**(1), 1290, doi:10.1038/s41467-017-01410-w.
- Mulwa, C. K. and M. Visser, 2020: Farm diversification as an adaptation strategy to climatic shocks and implications for food security in northern Namibia. *World Dev.*, **129**, 104906, doi:10.1016/j.worlddev.2020.104906.
 - Munt, D. D., P. Munoz-Rodriguez, I. Marques and J. C. M. Saiz, 2016: Effects of climate change on threatened Spanish medicinal and aromatic species: predicting future trends and defining conservation guidelines. *Isr. J. Plant Sci.*, **63**(4), 309-319, doi:10.1080/07929978.2016.1258257.
- Mupambwa, H. A., M. K. Hausiku, A. D. Nciizah and E. Dube, 2019: The unique Namib desert-coastal region and its opportunities for climate smart agriculture: a review. *Cogent Food Agric.*, **5**(1), 1645258, doi:10.1080/23311932.2019.1645258.
- Murakami H, V. G., Underwood S., 2017: Increasing frequency of extremely severe cyclonic storms over the Arabian Sea. *Nat. Clim. Change*, 7, 885-889, doi:10.1038/s41558-017-0008-6.
 - Muringai, R. T., P. L. Mafongoya and R. Lottering, 2021: Climate Change and Variability Impacts on Sub-Saharan African Fisheries: A Review. *Rev. Fish. Sci. Aquac.*, 1-21, doi:10.1080/23308249.2020.1867057.
 - Muscat, A., E. M. de Olde, I. J. M. de Boer and R. Ripoll-Bosch, 2020: The battle for biomass: A systematic review of food-feed-fuel competition. *Glob. Food Secur.*, **25**, 100330-100330, doi:10.1016/j.gfs.2019.100330.
- Muscat, A. et al., 2021: Food, energy or biomaterials? Policy coherence across agro-food and bioeconomy policy domains in the EU. *Environ. Sci. Policy*, **123**, 21-30, doi:10.1016/J.ENVSCI.2021.05.001.
 - Musinguzi, L. et al., 2016: Fishers' perceptions of climate change, impacts on their livelihoods and adaptation strategies in environmental change hotspots: A case of Lake Wamala, Uganda. *Environment, Development and Sustainability*, **18**(4), 1255-1273.
 - Musinguzi, L., V. Natugonza, J. Efitre and R. Ogutu-Ohwayo, 2018: The role of gender in improving adaptation to climate change among small-scale fishers. *Clim. Dev.*, **10**(6), 566-576, doi:10.1080/17565529.2017.1372262.
- Muzhinji, N. and V. Ntuli, 2021: Genetically modified organisms and food security in Southern Africa: conundrum and discourse. *GM Crops Food*, **12**(1), 25-35, doi:10.1080/21645698.2020.1794489.
 - Mweya, C. N., L. E. G. Mboera and S. I. Kimera, 2017: Climate Influence on emerging risk areas for Rift Valley fever epidemics in Tanzania. *Am. J. Trop. Med. Hyg.*, **97**(1), 109-114, doi:10.4269/ajtmh.16-0444.
 - Myers, B. J. E. et al., 2017a: Global synthesis of the documented and projected effects of climate change on inland fishes. *Rev. Fish Biol. Fish.*, **27**(2), 339-361, doi:10.1007/s11160-017-9476-z.
 - Myers, S. S. et al., 2017b: Climate change and global food systems: potential impacts on food security and undernutrition. *Annu. Rev. Public Health*, **38**(1), 259-277, doi:10.1146/annurev-publhealth-031816-044356.
 - Myers, S. S. et al., 2014: Increasing CO2 threatens human nutrition. *Nature*, **510**(7503), 139-142, doi:10.1038/nature13179.
 - Naah, J. S. N. and B. Braun, 2019: Local agro-pastoralists' perspectives on forage species diversity, habitat distributions, abundance trends and ecological drivers for sustainable livestock production in West Africa. *Sci Rep*, **9**(1), 1707, doi:10.1038/s41598-019-38636-1.
 - Nabuurs, G.-J. et al., 2018: *Climate-Smart Forestry: Mitigation Impacts in Three European Regions* [European Forest Institute (ed.)]. From Science to Policy. ISBN 9789525980530.
- Nadeau, A., G. Cloutier, C. Poitras and A. Aylett, 2019: Racines citoyennes: la communauté locale au coeur de la transition écologique l'impact des initiatives climatiques locales et citoyennes à Montréal. *Can. J. Urban Res.*, **28**(2), 16-31.
 - Nagahama, N. and M. F. Bonino, 2020: Modeling the potential distribution of Valeriana carnosa Sm. in Argentinean Patagonia: a proposal for conservation and in situ cultivation considering climate change projections. *J. Appl. Res. Med. Aromat. Plants*, **16**, 100240, doi:10.1016/j.jarmap.2020.100240.
- Naghipour Borj, A. A., Z. Ostovar and E. Asadi, 2019: The influence of climate change on distribution of an endangered medicinal plant (Fritillaria Imperialis L.) in Central Zagros. *J. Rangel. Sci.*, **9**(2), 159-171.
- Nagoda, S., 2015: New discourses but same old development approaches? Climate change adaptation policies, chronic food insecurity and development interventions in northwestern Nepal. *Global Environ. Change*, **35**, 570-579, doi:10.1016/j.gloenvcha.2015.08.014.

7

8

9

10

11

12

13

14

15

16

17

24

25

29

30

31

32

33

34

35

36

37

38

39

40

41

42

43

44

45

46

47

48 49

- Nagoda, S. and A. J. Nightingale, 2017: Participation and Power in Climate Change Adaptation Policies:
 Vulnerability in Food Security Programs in Nepal. *World Dev.*, **100**, 85-93,
 doi:10.1016/j.worlddev.2017.07.022.
- Naicker, P. R., 2011: The impact of climate change and other factors on zoonotic diseases. *Arch. Clin. Microbiol.*, **2**(6), doi:10:3823/226.
 - Naik, V. et al., 2021: Short-Lived Climate Forcers. In: Climate Change 2021: The Physical Science Basis. Contribution of Working Group I to the Sixth Assessment Report of the Intergovernmental Panel on Climate Change [Masson-Delmotte, V., P. Zhai, A. Pirani, S. L. Connors, C. Péan, S. Berger, N. Caud, Y. Chen, L. Goldfarb, M. I. Gomis, M. Huang, K. Leitzell, E. Lonnoy, J. B. R. Matthews, T. K. Maycock, T. Waterfield, O. Yelekçi, R. Yu and B. Zhou (eds.)]. Cambridge University Press.
 - Najafi, E., I. Pal and R. Khanbilvardi, 2019: Climate drives variability and joint variability of global crop yields. *Sci. Total Environ.*, **662**, 361-372, doi:10.1016/j.scitotenv.2019.01.172.
 - Nakashima, D. J. et al., 2012: Weathering Uncertainty: Traditional Knowledge for Climate Change Assessment and Adaptation [United Nations Educational Scientific and Cultural Organization (ed.)]. United Nations Educational Scientific and Cultural Organization and United Nations University-Traditional Knowledge Initiative,, Paris, France and Darwin, Australia, 120 pp. ISBN 9789230010683.
- Nalau, J., S. Becken and B. Mackey, 2018: Ecosystem-based adaptation: a review of the constraints. *Environ. Sci. Policy*, **89**, 357-364, doi:10.1016/j.envsci.2018.08.014.
- Namgay, K., J. E. Millar, R. S. Black and T. Samdup, 2014: Changes in transhumant agro-pastoralism in Bhutan: a disappearing livelihood? *Hum. Ecol.*, **42**(5), 779-792, doi:10.1007/s10745-014-9684-2.
- Nandal, U. and R. L. Bhardwaj, 2014: The role of underutilized fruits in nutritional and economic security of tribals: a review. *Crit Rev Food Sci Nutr*, **54**(7), 880-890, doi:10.1080/10408398.2011.616638.
 - Nandintsetseg, B. et al., 2021: Risk and vulnerability of Mongolian grasslands under climate change. *Environ. Res. Lett.*, **16**(3), 34035-34035, doi:10.1088/1748-9326/abdb5b.
- Napier, J. A., R. P. Haslam, M. Tsalavouta and O. Sayanova, 2019: The challenges of delivering genetically modified crops with nutritional enhancement traits. *Nat Plants*, **5**(6), 563-567, doi:10.1038/s41477-019-0430-z.
 - Naqvi, S. M. K., K. De, D. Kumar and V. Sejian, 2017: Climate changes, water use and survival during severe water deprivation. In: *Sheep Production Adapting to Climate Change* [Sejian, V., R. Bhatta, J. Gaughan, P. K. Malik, S. M. K. Naqvi and R. Lal (eds.)]. Springer Singapore, Singapore, pp. 173-187. ISBN 9789811047138.
 - Naqvi, S. M. K., D. Kumar, K. De and V. Sejian, 2015: Climate change and water availability for livestock: impact on both quality and quantity. In: *Climate Change Impact on Livestock: Adaptation and Mitigation* [Sejian, V., J. Gaughan, L. Baumgard and C. Prasad (eds.)]. Springer India, New Delhi, pp. 81-95.
 - Narayan, S. et al., 2020: Local adaptation responses to coastal hazards in small island communities: insights from 4 Pacific nations. *Environ. Sci. Policy*, **104**, 199-207, doi:10.1016/j.envsci.2019.11.006.
 - Nardone, A., B. Ronchi, N. Lacetera and U. Bernabucci, 2006: Climatic Effects on Productive Traits in Livestock. *Vet. Res. Commun.*, **30**(S1), 75-81, doi:10.1007/s11259-006-0016-x.
 - Nasi, R., A. Taber and N. Van Vliet, 2011: Empty forests, empty stomachs? Bushmeat and livelihoods in the Congo and Amazon Basins. *Int. For. Rev.*, **13**(3), 355-368, doi:10.1505/146554811798293872.
 - Nasielski, J. et al., 2015: Agroforestry promotes soybean yield stability and N2-fixation under water stress. *Agron. Sustain. Dev.*, **35**(4), 1541-1549, doi:10.1007/s13593-015-0330-1.
 - Naskar, M. et al., 2018: Quantifying climate change induced threats to wetland fisheries: a stakeholder-driven approach. *Environment Development and Sustainability*, **20**(6), 2811-2830, doi:10.1007/s10668-017-0018-6.
 - Nasonova, O. N., Y. M. Gusev, E. M. Volodin and E. E. Kovalev, 2018: Application of the land surface model SWAP and global climate model INMCM4.0 for projecting runoff of northern Russian rivers. 1. Historical simulations. *Water Resour.*, **45**, S73-S84, doi:10.1134/S009780781806026x.
- Nath, A. J., R. Lal, G. W. Sileshi and A. K. Das, 2018: Managing India's small landholder farms for food security and achieving the "4 per Thousand" target. *Sci. Total Environ.*, **634**, 1024-1033, doi:10.1016/j.scitotenv.2018.03.382.
- Nath, A. J. et al., 2021: Quantifying carbon stocks and sequestration potential in agroforestry systems under divergent management scenarios relevant to India's Nationally Determined Contribution. *J. Clean. Prod.*, **281**, doi:10.1016/j.jclepro.2020.124831.

13

14

15

16

17

18

19

23

24

25

26

27

28

29

30

31

32

33

36

37

38

39

51

52

- Nath, T. K. et al., 2016: The sustainable intensification of agroforestry in shifting cultivation areas of Bangladesh. *Agroforest Syst*, **90**, 405-416, doi:10.1007/s10457-015-9863-1.
- National Academies of Sciences Engineering and Medicine, 2016: *Genetically Engineered Crops: Experiences and Prospects*. National Academies Press, Washington, D.C., 420 pp. ISBN 9780309437387.
- Nature climate change Editorials, 2019: Gender in conservation and climate policy. *Nat. Clim. Change*, **9**(4), 255-255, doi:10.1038/s41558-019-0448-2.
- Naughton-Treves, L. and K. Wendland, 2014: Land tenure and tropical forest carbon management. *World Dev.*, **55**, 1-6, doi:10.1016/j.worlddev.2013.01.010.
- Naylor, R. L. et al., 2021: A 20-year retrospective review of global aquaculture. *Nature*, **591**(7851), 551-563, doi:10.1038/s41586-021-03308-6.
 - Ndhlovu, N., O. Saito, R. Djalante and N. Yagi, 2017: Assessing the sensitivity of small-scale fishery groups to climate change in Lake Kariba, Zimbabwe. *Sustainability*, **9**(12), 2209, doi:10.3390/su9122209.
 - Ndi, F. A., 2019: Land grabbing: A gendered understanding of perceptions and reactions from affected communities in Nguti Subdivision of South West Cameroon. *Dev. Policy Rev.*, **37**(3), 348-366, doi:10.1111/dpr.12351.
 - Neale, T., R. Carter, T. Nelson and M. Bourke, 2019: Walking together: a decolonising experiment in bushfire management on Dja Dja Wurrung country. *Cult. Geogr.*, **26**(3), 341-359, doi:10.1177/1474474018821419.
- Neethling, E., G. Barbeau, C. Coulon-leroy and H. Quénol, 2019: Agricultural and Forest Meteorology
 Spatial complexity and temporal dynamics in viticulture: A review of climate-driven scales. *Agric. For. Meteorol*, **276-277**(June), 107618-107618, doi:10.1016/j.agrformet.2019.107618.
 - Negin, B. and M. Moshelion, 2017: The advantages of functional phenotyping in pre-field screening for drought-tolerant crops. *Funct. Plant Biol.*, **44**, 107-118, doi:10.1071/FP16156.
 - Negra, C. et al., 2020: Sustainable agri-food investments require multi-sector co-development of decision tools. *Ecol. Indic.*, **110**, 105851, doi:10.1016/j.ecolind.2019.105851.
 - Nehring, R., A. Miranda and A. Howe, 2017: Making the case for institutional demand: supporting smallholders through procurement and food assistance programmes. *Global Food Security-Agriculture Policy Economics and Environment*, **12**, 96-102, doi:10.1016/j.gfs.2016.09.003.
 - Nelson, G. et al., 2018: Income growth and climate change effects on global nutrition security to midcentury. *Nat. Sustain.*, **1**(12), 773-781, doi:10.1038/s41893-018-0192-z.
 - Nelson, G. C. et al., 2014: Climate change effects on agriculture: economic responses to biophysical shocks. *Proc Natl Acad Sci U S A*, **111**(9), 3274-3279, doi:10.1073/pnas.1222465110.
- Neset, T. S., T. Asplund, J. Kayhko and S. Juhola, 2019a: Making sense of maladaptation: Nordic agriculture stakeholders' perspectives. *Clim. Change*, **153**(1-2), 107-121, doi:10.1007/s10584-019-02391-z.
 - Neset, T. S. et al., 2019b: Maladaptation in Nordic agriculture. *Clim. Risk Manag.*, **23**, 78-87, doi:10.1016/j.crm.2018.12.003.
 - Neumann, R. B., A. L. Seyfferth, J. Teshera-Levye and J. Ellingson, 2017: Soil Warming Increases Arsenic Availability in the Rice Rhizosphere. *Agric. Environ. Lett.*, **2**(1), doi:10.2134/ael2017.02.0006.
- Neuner, S. et al., 2015: Survival of Norway spruce remains higher in mixed stands under a dryer and warmer climate. *Glob Chang Biol*, **21**(2), 935-946, doi:10.1111/gcb.12751.
- Neven, L. G., 2000: Physiological responses of insects to heat. *Postharvest Biol. Technol.*, **21**(1), 103-111, doi:Doi 10.1016/S0925-5214(00)00169-1.
- Newbold, T. et al., 2015: Global effects of land use on local terrestrial biodiversity. *Nature*, **520**(7545), 45-50, doi:10.1038/nature14324.
- Newton, P. et al., 2020: The number and spatial distribution of forest-proximate people globally. *One Earth*, **3**(3), 363-370.
- NGFS, 2020: *Overview of Environmental Risk Analysis by Financial Institutions*. Network for Greening the Financial System / Banque de France. Available at: https://www.ngfs.net/en/communique-de-presse/ngfs-promotes-environmental-risk-analysis-financial-industry.
 - Ngigi, M. W., U. Mueller and R. Birner, 2017: Gender differences in climate change adaptation strategies and participation in group-based approaches: An Intra-household analysis from rural Kenya. *Ecol. Econ.*, **138**, 99-108, doi:10.1016/j.ecolecon.2017.03.019.
- Nguyen, H. Q. et al., 2019a: Farmer adoptability for livelihood transformations in the Mekong Delta: a case in Ben Tre province. *J. Environ. Plan. Manag.*, **62**(9), 1603-1618, doi:10.1080/09640568.2019.1568768.

5

6

7

8

9

10

11

12

15

16

17

18

19

20

21

24

25

26

27

28

29

30

31

32

33

34

35

36

37

38

39

40

41

42

43

49

50

51

- Nguyen, L. A. et al., 2018: Impact of Climate Change on the Technical Efficiency of Striped Catfish,
 Pangasianodon hypophthalmus, Farming in the Mekong Delta, Vietnam. *J. World Aquacult. Soc.*,
 49(3), 570-581, doi:10.1111/jwas.12488.
 - Nguyen, L. A. et al., 2016: A decision tree analysis to support potential climate change adaptations of striped catfish farming in the Mekong Delta, Vietnam. *Tropicultura* **34**, 105-115.
 - Nguyen, Q., M. H. Hoang, I. Oborn and M. van Noordwijk, 2013: Multipurpose agroforestry as a climate change resiliency option for farmers: an example of local adaptation in Vietnam. *Clim. Change*, 117(1-2), 241-257, doi:10.1007/s10584-012-0550-1.
 - Nguyen, T. A. T., K. A. T. Nguyen and C. Jolly, 2019b: Is Super-Intensification the Solution to Shrimp Production and Export Sustainability? *Sustainability*, **11**(19), doi:10.3390/su11195277.
 - Nguyen, T. P. and K. E. Parnell, 2019: Coastal land use planning in Ben Tre, Vietnam: constraints and recommendations. *Heliyon*, **5**(4), e01487, doi:10.1016/j.heliyon.2019.e01487.
- Nhamo, L. et al., 2018: The Water-Energy-Food Nexus: Climate Risks and Opportunities in Southern Africa. *Water*, **10**(5), 567, doi:10.3390/w10050567.
 - Nhat Lam Duyen, T., 2021: A comparative analysis of gender and youth issues in rice production in North, Central, and South Vietnam. *Clim. Dev.*, **13**(2), 115--127, doi:10.1080/17565529.2020.1734771.
 - Nhung, T. T., P. V. Vo, V. V. Nghi and H. Q. Bang, 2019: Salt intrusion adaptation measures for sustainable agricultural development under climate change effects: A case of Ca Mau Peninsula, Vietnam. *Clim. Risk Manag.*, 23, 88-100, doi:10.1016/j.crm.2018.12.002.
 - Nicholson, C. C. and P. A. Egan, 2020: Natural hazard threats to pollinators and pollination. *Glob Chang Biol*, **26**(2), 380-391, doi:10.1111/gcb.14840.
- Nidumolu, U. et al., 2020: Linking climate forecasts to rural livelihoods: Mapping decisions, information networks and value chains. *Weather Clim. Extrem.*, **27**, doi:10.1016/j.wace.2018.06.001.
 - Nie, Z. N. et al., 2016: Benefits, challenges and opportunities of integrated crop-livestock systems and their potential application in the high rainfall zone of southern Australia: A review. *Agric. Ecosyst. Environ.*, **235**, 17-31, doi:10.1016/j.agee.2016.10.002.
 - Niederle, P., A. Loconto, S. Lemeilleur and C. Dorville, 2020: Social movements and institutional change in organic food markets: Evidence from participatory guarantee systems in Brazil and France. *J. Rural Stud.*, **78**, 282-291, doi:10.1016/j.jrurstud.2020.06.011.
 - Nielsen, J. O. and A. Reenberg, 2010: Cultural barriers to climate change adaptation: A case study from Northern Burkina Faso. *Glob. Environ. Change*, **20**(1), 142-152, doi:10.1016/j.gloenvcha.2009.10.002.
 - Niether, W. et al., 2020: Cocoa agroforestry systems versus monocultures: a multi-dimensional metaanalysis. *Environ. Res. Lett.*, **15**(10), doi:10.1088/1748-9326/abb053.
 - Niether, W. et al., 2017: Spatial-temporal soil moisture dynamics under different cocoa production systems. *Catena*, **158**, 340-349, doi:10.1016/j.catena.2017.07.011.
 - Nightingale, A. J., 2017: Power and politics in climate change adaptation efforts: Struggles over authority and recognition in the context of political instability. *Geoforum*, **84**, 11-20, doi:10.1016/j.geoforum.2017.05.011.
 - Nightingale, A. J. et al., 2020: Beyond Technical Fixes: climate solutions and the great derangement. *Clim. Dev.*, **12**(4), 343-352, doi:10.1080/17565529.2019.1624495.
 - Niles, M. T. and M. E. Brown, 2017: A multi-country assessment of factors related to smallholder food security in varying rainfall conditions. *Sci Rep*, 7(1), 16277, doi:10.1038/s41598-017-16282-9.
- Niles, M. T. et al., 2021: Climate impacts associated with reduced diet diversity in children across nineteen countries. *Environ. Res. Lett.*, **16**(1), 015010, doi:10.1088/1748-9326/abd0ab.
- Nkiaka, E., N. R. Nawaz and J. C. Lovett, 2017: Evaluating Global Reanalysis Datasets as Input for Hydrological Modelling in the Sudano-Sahel Region. *Hydrology*, **4**(1), doi:10.3390/hydrology4010013.
 - Nkiaka, E. et al., 2019: Identifying user needs for weather and climate services to enhance resilience to climate shocks in sub-Saharan Africa. *Environ. Res. Lett.*, **14**(12), doi:10.1088/1748-9326/ab4dfe.
 - Nkuba, M. R. et al., 2020: Indigenous Knowledge Systems and Indicators of Rain: Evidence from Rwenzori Region, Western Uganda. *Weather Clim. Soc.*, **12**(2), 213-234, doi:10.1175/Wcas-D-19-0027.1.
- Nolte, K. and M. Ostermeier, 2017: Labour Market Effects of Large-Scale Agricultural Investment:

 Conceptual Considerations and Estimated Employment Effects. *World Dev.*, **98**(2016), 430-446,
 doi:10.1016/j.worlddev.2017.05.012.
- Noongwook, G., H. P. Huntington, J. C. George and N. V. Savoonga, 2007: Traditional knowledge of the bowhead whale (Balaena mysticetus) around St. Lawrence Island, Alaska. *Arctic*, **60**(1), 47-54.

- Norton-Smith, K. et al., 2016: *Climate Change and Indigenous Peoples : A Synthesis of Current Impacts and Experiences.* 1-142 pp.
- Nost, E., 2019: Climate services for whom? The political economics of contextualizing climate data in Louisiana's coastal Master Plan. *Clim. Change*, **157**(1), 27-42, doi:10.1007/s10584-019-02383-z.
- Novikova, A., L. Rocchi and V. Vitunskienė, 2017: Assessing the benefit of the agroecosystem services:
 Lithuanian preferences using a latent class approach. *Land Use Policy*, **68**, 277-286,
 doi:10.1016/j.landusepol.2017.07.051.
- Noya, I. et al., 2019: Water Footprint of Livestock Farming. In: *Environmental Water Footprints*, pp. 21-54. ISBN 978-981-13-2507-6
- 10 978-981-13-2508-3.
- Nuccio, M. L. et al., 2018: Where are the drought tolerant crops? An assessment of more than two decades of plant biotechnology effort in crop improvement. *Plant Sci.*, **273**, 110-119, doi:10.1016/j.plantsci.2018.01.020.
- Nunes, P. A. L. D. and M. L. Loureiro, 2016: Economic valuation of climate-change-induced vinery landscape impacts on tourism flows in Tuscany. *Agric. Econ.*, **47**(4), 365-374, doi:10.1111/agec.12236.
- Nunn, P. D. et al., 2020: Adaptation to Climate Change: Contemporary Challenges and Perspectives. In:

 **Climate Change and Impacts in the Pacific [Kumar, L. (ed.)]. Springer International Publishing,
 Cham, pp. 499-524. ISBN 978-3-030-32877-1
- 20 978-3-030-32878-8.

38

39

40

41

42

46

47

- Nunoo, F. K. E. et al., 2014: Marine Fisheries Catches in Ghana: Historic Reconstruction for 1950 to 2010 and Current Economic Impacts. *Rev. Fish. Sci. Aquac.*, **22**(4), 274-283, doi:10.1080/23308249.2014.962687.
- Nuttall, J. G. et al., 2017: Models of grain quality in wheat-A review. *Field Crops Res.*, **202**, 136-145, doi:10.1016/j.fcr.2015.12.011.
- Nuttall, M., 2009: Living in a world of movement: human resilience to environmental instability in
 Greenland. In: *Anthropology and climate change: from encounters to actions* [Crate, S. A. and M. Nuttall (eds.)]. Routledge, Oxon, England, pp. 292-310.
- Nuttall, M., 2017: Climate, Society and Subsurface Politics in Greenland: Under the Great Ice. Taylor & Francis.
- Nyamushamba, G. B. et al., 2017: Conservation of indigenous cattle genetic resources in Southern Africa's smallholder areas: turning threats into opportunities A review. *Asian-Australas J Anim Sci*, **30**(5), 603-621, doi:10.5713/ajas.16.0024.
- Nyangiwe, N., M. Yawa and V. Muchenje, 2018: Driving forces for changes in geographic range of cattle ticks (Acari: Ixodidae) in Africa: A review. *S. Afr. J. Anim. Sci.*, **48**(5), 829-841, doi:10.4314/sajas.y48i5.4.
 - Nyantakyi-Frimpong, H., 2019: Combining feminist political ecology and participatory diagramming to study climate information service delivery and knowledge flows among smallholder farmers in northern Ghana. *Appl. Geogr.*, **112**, doi:10.1016/j.apgeog.2019.102079.
 - Nyantakyi-Frimpong, H., 2020a: Unmasking difference: intersectionality and smallholder farmers' vulnerability to climate extremes in Northern Ghana. *Gender, Place & Culture*, **27**(11), 1536-1554, doi:10.1080/0966369X.2019.1693344.
- Nyantakyi-Frimpong, H., 2020b: What lies beneath: Climate change, land expropriation, and zaï agroecological innovations by smallholder farmers in Northern Ghana. *Land Use Policy*, **92**(December 2019), 104469-104469, doi:10.1016/j.landusepol.2020.104469.
 - Nyantakyi-Frimpong, H. and R. Bezner-Kerr, 2015: The relative importance of climate change in the context of multiple stressors in semi-arid Ghana. *Glob. Environ. Change*, **32**, 40-56, doi:10.1016/j.gloenvcha.2015.03.003.
- Nyantakyi-Frimpong, H. and R. Bezner Kerr, 2017: Land grabbing, social differentiation, intensified migration and food security in northern Ghana. *J. Peasant Stud.*, **44**(2), 421-444, doi:10.1080/03066150.2016.1228629.
- Nyberg, Y., J. Wetterlind, M. Jonsson and I. Oborn, 2020: The role of trees and livestock in ecosystem service provision and farm priorities on smallholder farms in the Rift Valley, Kenya. *Agric. Syst.*, **181**, 102815-102815, doi:10.1016/j.agsy.2020.102815.
- Nyguyen, K. A. T. and T. Pongthanapanic, 2016: *Aquaculture Insurance in Viet Nam: Experiences from the pilot program.* FAO Fisheries and Aquaculture Circular, **1133**, FAO, Rome, 20 pp.

13

14

15

16

17

18

19

20

21

22

23

24

25

26

27

28

29

30

31

32

33

34

36

37

38

39

40

41

42

43

44

45

46

47

48

51

- Nyland, K. E. et al., 2017: Traditional Inupiat Ice Cellars (Sigluaq) in Barrow, Alaska: Characteristics,
 Temperature Monitoring, and Distribution. *Geographical Review*, **107**(1), 143-158, doi:DOI
 10.1111/j.1931-0846.2016.12204.x.
- Nyong, A., F. Adesina and B. Osman Elasha, 2007: The value of Indigenous knowledge in climate change mitigation and adaptation strategies in the African Sahel. *Mitig. Adapt. Strateg. Glob. Change*, **12**, 787-797.
- Nyoni, N. M. B., S. Grab and E. R. M. Archer, 2019: Heat stress and chickens: climate risk effects on rural poultry farming in low-income countries. *Clim. Dev.*, **11**(1), 83-90, doi:10.1080/17565529.2018.1442792.
- O'Corry-Crowe, G. M., 2009: Beluga whale: Delphinapterus leucas. In: *Encyclopedia of marine mammals*. Elsevier, pp. 108-112.
 - O'Sullivan, C. A. et al., 2019: Strategies to improve the productivity, product diversity and profitability of urban agriculture. *Agric. Syst.*, **174**(December 2018), 133-144, doi:10.1016/j.agsy.2019.05.007.
 - O'Brien, K., 2018: Is the 1.5 C target possible? Exploring the three spheres of transformation. *Curr. Opin. Environ. Sustain.*, **31**, 153-160.
 - O'Brien, K., Eriksen, S. E. H., Inderberg, T. H., and Sygna, L., 2015: Climate change and development: adaptation through transformation. In: *Climate Change Adaptation and Development: Transforming Paradigms and Practices* [T. H. Inderberg, S. H. E. E., K. O'Brien, and L. Sygna (ed.)]. Routledge, New York, NY, pp. 273-289.
 - O'Connell-Milne, S. A., and Christopher D. Hepburn, 2015: A harvest method informed by traditional knowledge maximises yield and regeneration post harvest for karengo (Bangiaceae). *J. Appl. Phycol.*, **27**(447-454).
 - Oates, L., R. Gillard, A. Sudmant and A. Gouldson, 2020: Secure and equal access to land for all: Lessons on land governance and climate resilience from Dar es Salaam, Tanzania. University of Leeds.
 - Oberlack, C. et al., 2016: Sustainable livelihoods in the global land rush? Archetypes of livelihood vulnerability and sustainability potentials. *Global Environ. Change*, **41**, 153-171, doi:10.1016/j.gloenvcha.2016.10.001.
 - Obermeier, W. A. et al., 2016: Reduced CO2 fertilization effect in temperate C3 grasslands under more extreme weather conditions. *Nat. Clim. Change*, 7(2), 137-141, doi:10.1038/nclimate3191.
 - Obersteiner, M. et al., 2016: Assessing the land resource-food price nexus of the Sustainable Development Goals. *Sci Adv*, **2**(9), e1501499, doi:10.1126/sciadv.1501499.
 - OECD, 2020: Climate Change: OECD DAC External Development Finance Statistics. Available at: https://www.oecd.org/dac/financing-sustainable-development/development-finance-topics/climate-change.htm
- Oerke, E. C., 2006: Crop losses to pests. J. Agric. Sci., 144, 31-43, doi:10.1017/S0021859605005708.
 - Ogalleh, S. A., C. R. Vogl, J. Eitzinger and M. Hauser, 2012: Local Perceptions and Responses to Climate Change and Variability: The Case of Laikipia District, Kenya. *Sustainability*, 4(12), 3302-3325, doi:10.3390/su4123302.
 - Ogier, E. et al., 2020: Responding to Climate Change: Participatory Evaluation of Adaptation Options for Key Marine Fisheries in Australia's South East. *Front. Mar. Sci.*, 7, doi:10.3389/fmars.2020.00097.
 - Ogren, W. L. and R. Chollet, 1982: Photorespiration. In: *Photosynthesis* [Govindjee (ed.)]. Academic Press, Cambridge, MA, pp. 191-232.
 - OIV (ed.), OIV Statistical Report on World Vitiviniculture. 2018 World Vitiviniculture Situation, 1-26 pp. ISBN 0008-5472 (Print).
 - Ojea, E., S. E. Lester and D. Salgueiro-Otero, 2020: Adaptation of Fishing Communities to Climate-Driven Shifts in Target Species. *One Earth*, **2**(6), 544-556, doi:10.1016/j.oneear.2020.05.012.
 - Oliver, E. C. J. et al., 2019: Projected Marine Heatwaves in the 21st Century and the Potential for Ecological Impact. *Front. Mar. Sci.*, **6**, doi:10.3389/fmars.2019.00734.
- Oliver, E. C. J. et al., 2018: Longer and more frequent marine heatwaves over the past century. *Nat Commun*, 9(1), 1324, doi:10.1038/s41467-018-03732-9.
 - Olivier, T. et al., 2020: Urbanization and agricultural intensification destabilize animal communities differently than diversity loss. *Nat Commun*, **11**(1), 2686, doi:10.1038/s41467-020-16240-6.
- Ollat, N. and C. V. Leeuwen, 2016: Climate Change Impacts and Adaptations: New Challenges for the Wine Industry * The challenging issue of climate change for sustainable grape and wine production.(May), 2016-2018, doi:10.1017/jwe.2016.3.

5

10

11

12

13

14

15

16

17

18 19

20

21

22

2324

25

26

27

28

29

30

31

32

33

34

35

36

37

38

39

40

41

42

43

44

45

46

53

54

55

56

- Olorunfemi, F., Mayowa Fasona, Grace Oloukoi, Peter Elias, and Vide Adedayo, 2017: Traditional Knowledge in the Use and Management of Forest Ecosystem for Livelihoods and Food Security in Nigerian Savanna. *J. Hum. Ecol.*, **53**, 167-175.
 - Olsen, E. et al., 2019: Ecological Effects and Ecosystem Shifts Caused by Mass Mortality Events on Early Life Stages of Fish. *Front. Mar. Sci.*, **6**, doi:10.3389/fmars.2019.00669.
- Olsson, L. et al., 2019: Land degradation. [Shukla, P. R., J. Skea, E. Calvo Buendia, V. Masson-Delmotte, H. O. Pörtner, D. C. Roberts, P. Zhai, R. Slade, S. Connors, R. van Diemen, M. Ferrat, E. Haughey, S. Luz, S. Neogi, M. Pathak, J. Petzold, J. Portugal Pereira, P. Vyas, E. Huntley, K. Kissick, M. Belkacemi and J. Malley (eds.)], pp. In press-In press.
 - Olwig, M. F., C. Noe, R. Kangalawe and E. Luoga, 2016: Inverting the moral economy: the case of land acquisitions for forest plantations in Tanzania. *Third World Q.*, **6597**(January), doi:10.1080/01436597.2015.1078231.
 - Omari-Motsumi, K., M. Barnett and L. Schalatek, 2019: *Broken Connections and Systemic Barriers;*Overcoming the Challenge of the "Missing Middle" in Adaptation Finance. . Global Commission on Adaptation Background Paper Global Center on Adaptation.
 - Omori, K. et al., 2020: Assessment of paddy fields' damage caused by Cyclone Nargis using MODIS timeseries images (2004–2013). *Paddy Water Environ.*, doi:10.1007/s10333-020-00829-0.
 - Oppenheimer, M. and J. K. Anttila-Hughes, 2016: The Science of Climate Change. *Future Child.*, **26**(1), 11-30.
 - Oppenheimer, M. et al., 2019: Sea Level Rise and Implications for Low-Lying Islands, Coasts and Communities. In: *IPCC Special Report on the Ocean and Cryosphere in a Changing Climate* [Pörtner, H.-O., D. C. Roberts, V. VMasson-Delmotte, P. Zhai, M. Tignor, E. Poloczanska, K. Mintenbeck, A. Alegría, M. Nicolai, A. Okem, J. Petzold, B. Rama and N. M. Weyer (eds.)], pp. 321-445.
 - Orchard, B., 2019: Rethinking Climate Finance Taking Action against Climate Change. Opportunities and Challenges for Financial Players. BlueOrchard, , Zurich, Switzerland. Available at:

 https://www.blueorchard.com/rethinking-climate-finance-taking-action-climate-change-opportunities-challenges-financial-players/.
 - Oremus, K. L. et al., 2020: Governance challenges for tropical nations losing fish species due to climate change. *Nat. Sustain.*, **3**(4), 277-280, doi:10.1038/s41893-020-0476-y.
 - Ortiz-Bobea, A. et al., 2021: Anthropogenic climate change has slowed global agricultural productivity growth. *Nat. Clim. Change*, **11**(4), 306-312, doi:10.1038/s41558-021-01000-1.
 - Ortiz-Bobea, A., E. Knippenberg and R. G. Chambers, 2018: Growing climatic sensitivity of U.S. agriculture linked to technological change and regional specialization. *Sci Adv*, **4**(12), eaat4343, doi:10.1126/sciadv.aat4343.
 - Ortiz-Colón, G. et al., 2018: Assessing climate vulnerabilities and adaptive strategies for resilient beef and dairy operations in the tropics. *Clim. Change*, **146**(1-2), 47-58, doi:10.1007/s10584-017-2110-1.
 - Osabuohien, E. S., U. R. Efobi, R. T. Herrmann and C. M. W. Gitau, 2019: Female labor outcomes and large-scale agricultural land investments: Macro-micro evidencefrom Tanzania. *Land Use Policy*, **82**, 716-728, doi:10.1016/j.landusepol.2019.01.005.
 - Osborne, C. P. et al., 2014: A global database of C4 photosynthesis in grasses. *New Phytol.*, **204**(3), 441-446, doi:10.1111/nph.12942.
 - Osgood, D. et al., 2018: Farmer Perception, Recollection, and Remote Sensing in Weather Index Insurance: An Ethiopia Case Study. *Remote Sens.*, **10**(12), doi:10.3390/rs10121887.
 - Osterhoudt, S., 2018: Remembered resilience: oral history narratives and community resilience in agroforestry systems. *Renew. Agric. Food Syst.*, **33**(3), 252--255, doi:10.1017/S1742170517000679.
- Østhagen, A., J. Spijkers and O. A. Totland, 2020: Collapse of cooperation? The North-Atlantic mackerel
 dispute and lessons for international cooperation on transboundary fish stocks. *Marit. Stud.*, 19(2),
 155-165, doi:10.1007/s40152-020-00172-4.
- Otekunrin, O. A., O. A. Otekunrin, S. Momoh and I. A. Ayinde, 2019: How far has Africa gone in achieving the zero hunger target? Evidence from Nigeria. *Glob. Food Secur.*, **22**, 1--12, doi:10.1016/j.gfs.2019.08.001.
 - Otieno, G. et al., 2018: Social Seed Networks for Climate Change Adaptation in Uganda: Strategies to Improve Access to Genetic Diversity and Information. CCAFS Info note, CGIAR Research Program on Climate Change, Agriculture and Food Security (CCAFS), Wageningen, Netherlands.
 - Otto, I. M. et al., 2017: Social vulnerability to climate change: a review of concepts and evidence. *Reg. Environ. Change*, **17**(6), 1651-1662, doi:10.1007/s10113-017-1105-9.

- Ouedraogo, I. et al., 2018: Closing the Gap between Climate Information Producers and Users: Assessment of Needs and Uptake in Senegal. *Climate*, **6**(1), doi:10.3390/cli6010013.
 - Ouédraogo, M., Y. Dembélé and L. Somé, 2010: Perceptions et stratégies d'adaptation aux changements des précipitations: cas des paysans du Burkina Faso. *Science et changements planétaires/Sécheresse*, **21**, 87-96.
- Ouédraogo, M. et al., 2017: Markets and climate are driving rapid change in farming practices in Savannah West Africa. *Reg. Environ. Change*, **17**(2), 437-449, doi:10.1007/s10113-016-1029-9.
 - Ouma, S., 2014: Situating global finance in the Land Rush Debate: A critical review. *Geoforum*, **57**, 162-166, doi:10.1016/j.geoforum.2014.09.006.
 - Ouyang, F. et al., 2014: Weakening density dependence from climate change and agricultural intensification triggers pest outbreaks: a 37-year observation of cotton bollworms. *Ecol Evol*, **4**(17), 3362-3374, doi:10.1002/ece3.1190.
 - Ovalle-Rivera, O. et al., 2015: Projected shifts in Coffea arabica suitability among major global producing regions due to climate change. *PLoS One*, **10**(4), e0124155, doi:10.1371/journal.pone.0124155.
 - Oviedo, A. F., S. Mitraud, D. G. McGrath and M. Bursztyn, 2016: Implementing climate variability adaptation at the community level in the Amazon floodplain. *Environ. Sci. Policy*, **63**, 151-160.
 - Owusu-Daaku, K. N., 2018: (Mal)Adaptation opportunism: when other interests take over stated or intended climate change adaptation objectives (and their unintended effects). *Local Environ.*, **23**(9), 934-951, doi:10.1080/13549839.2018.1505836.
 - Oxenford, H. A. and I. Monnereau, 2018: Climate change impacts, vulnerabilities and adaptations: Western Central Atlantic marine fisheries. In: *Impacts of Climate Change on Fisheries and Aquaculture:*Synthesis of Current Knowledge, Adaptation and Mitigation Options. Food and Agriculture Organization of the United Nations,, Rome, Italy, pp. 185-206. ISBN 9789251306079.
 - Oyinlola, M. A., G. Reygondeau, C. C. C. Wabnitz and W. W. L. Cheung, 2020: Projecting global mariculture diversity under climate change. *Glob Chang Biol*, doi:10.1111/gcb.14974.
 - Padel, S., L. Levidow and B. Pearce, 2020: UK farmers' transition pathways towards agroecological farm redesign: evaluating explanatory models. *Agroecol. Sustain. Food Syst.*, **44**(2), 139-163, doi:10.1080/21683565.2019.1631936.
 - Paik, S., D. T. P. Le, L. T. Nhu and B. F. Mills, 2020: Salt-tolerant rice variety adoption in the Mekong River Delta: Farmer adaptation to sea-level rise. *PLoS One*, **15**(3), e0229464, doi:10.1371/journal.pone.0229464.
 - Palacios-Abrantes, J., G. Reygondeau, C. C. C. Wabnitz and W. W. L. Cheung, 2020: The transboundary nature of the world's exploited marine species. *Sci Rep*, **10**(1), 17668, doi:10.1038/s41598-020-74644-2.
 - Palahi, M. et al., 2020: Investing in Nature to Transform the Post COVID-19 Economy: A 10-point Action Plan to create a circular bioeconomy devoted to sustainable wellbeing. *The Solutions Journal*, **11**(2).
 - Palhares, J. C. P. and J. R. M. Pezzopane, 2015: Water footprint accounting and scarcity indicators of conventional and organic dairy production systems. *J. Clean. Prod.*, **93**, 299-307, doi:10.1016/j.jclepro.2015.01.035.
 - Palmer, A. et al., 2017: Between Global and Local: Exploring Regional Food Systems from the Perspectives of Four Communities in the U.S. Northeast. *J. Agric. Food Syst. Community Dev.*, 187-205, doi:10.5304/jafscd.2017.074.017.
- Pandey, R. et al., 2017: Agroecology as a Climate Change Adaptation Strategy for Smallholders of Tehri-Garhwal in the Indian Himalayan Region. "16(1), 53-63, doi:10.1007/s11842-016-9342-1.
 - Paneque-Galvez, J. et al., 2018: High overlap between traditional ecological knowledge and forest conservation found in the Bolivian Amazon. *Ambio*, **47**(8), 908-923, doi:10.1007/s13280-018-1040-0.
 - Pang, J., M. H. Ryan, H. Lambers and K. H. Siddique, 2018: Phosphorus acquisition and utilisation in crop legumes under global change. *Curr. Opin. Plant Biol.*, **45**(Pt B), 248-254, doi:10.1016/j.pbi.2018.05.012.
 - Panikkar, B. and B. Lemmond, 2020: Being on Land and Sea in Troubled Times: Climate Change and Food Sovereignty in Nunavut. *Land*, **9**(12), 508, doi:10.3390/land9120508.
- Pant, J. et al., 2014: Can aquaculture benefit the extreme poor? A case study of landless and socially marginalized Adivasi (ethnic) communities in Bangladesh. *Aquaculture*, **418-419**, 1-10, doi:10.1016/j.aquaculture.2013.09.027.

8

11

12

13

14

15

16

17

18

19

20

21

22

23

24

25

26

27

28

29

30

31

32

33

34

35

36

37

38

39

40

41

42

43

- Pantanella, E., 2018: Aquaponics Production, Practices and Opportunities. In: *SUSTAINABLE*AQUACULTURE [Hai, F. I., C. Visvanathan and R. Boopathy (eds.)], pp. 191-248. ISBN 978-3-319-73257-2 978-3-319-73256-5.
- Panthou, G. et al., 2018: Rainfall intensification in tropical semi-arid regions: the Sahelian case. *Environ. Res. Lett.*, **13**(6), doi:10.1088/1748-9326/aac334.
 - Paolotti, L. et al., 2016: Combining livestock and tree crops to improve sustainability in agriculture: a case study using the Life Cycle Assessment (LCA) approach. *J. Clean. Prod.*, **131**, 351-363, doi:10.1016/j.jclepro.2016.05.024.
- Paprocki, K., 2018: Threatening Dystopias: Development and Adaptation Regimes in Bangladesh. *Ann. Am. Assoc. Geogr.*, 108(4), 955-973, doi:10.1080/24694452.2017.1406330.
 - Paprocki, K., 2019: All That Is Solid Melts into the Bay: Anticipatory Ruination and Climate Change Adaptation. *Antipode*, **51**(1), 295-315, doi:10.1111/anti.12421.
 - Paprocki, K. and S. Huq, 2018: Shrimp and coastal adaptation: on the politics of climate justice. *Clim. Dev.*, **10**(1), 1-3, doi:10.1080/17565529.2017.1301871.
 - Parfitt, J., M. Barthel and S. Macnaughton, 2010: Food waste within food supply chains: quantification and potential for change to 2050. *Philosophical Transactions of the Royal Society B: Biological Sciences*, **365**(1554), 3065-3081, doi:10.1098/rstb.2010.0126.
 - Park, C. S. et al., 2019: The global effect of extreme weather events on nutrient supply: a superposed epoch analysis. *Lancet Planet Health*, **3**(10), e429-e438, doi:10.1016/S2542-5196(19)30193-7.
 - Parker, L., C. Bourgoin, A. Martinez-Valle and P. Laderach, 2019: Vulnerability of the agricultural sector to climate change: The development of a pan-tropical Climate Risk Vulnerability Assessment to inform sub-national decision making. *PLoS One*, **14**(3), e0213641, doi:10.1371/journal.pone.0213641.
 - Parker, L. M. et al., 2015: Persistence of Positive Carryover Effects in the Oyster, Saccostrea glomerata, following Transgenerational Exposure to Ocean Acidification. *PLoS One*, **10**(7), e0132276, doi:10.1371/journal.pone.0132276.
 - Parker, R., 2018: Implications of high animal by-product feed inputs in life cycle assessments of farmed Atlantic salmon. *Int. J. Life Cycle Assess.*, **23**(5), 982-994, doi:10.1007/s11367-017-1340-9.
 - Parlee, B. and F. Berkes, 2005: Health of the land, health of the people: a case study on Gwich'in berry harvesting in northern Canada. *EcoHealth*, **2**(2), 127-137.
 - Parodi, A. et al., 2018: The potential of future foods for sustainable and healthy diets. *Nat. Sustain.*, **1**(12), 782-789, doi:10.1038/s41893-018-0189-7.
 - Parraguez-Vergara, E., J. R. Barton and G. Raposo-Quintana, 2016: Impacts of Climate Change in the Andean Foothills of Chile: Economic and Cultural Vulnerability of Indigenous Mapuche Livelihoods. *J. Dev. Soc.*, **32**(4), 454-483, doi:10.1177/0169796x16667874.
 - Partey, S. T. et al., 2020: Gender and climate risk management: evidence of climate information use in Ghana. *Clim. Change*, **158**(1), 61-75, doi:10.1007/s10584-018-2239-6.
 - Parvin, S. et al., 2018: Water availability moderates N2 fixation benefit from elevated [CO2]: A 2-year free-air CO2 enrichment study on lentil (Lens culinaris MEDIK.) in a water limited agroecosystem. *Plant Cell Environ*, 41(10), 2418-2434, doi:10.1111/pce.13360.
 - Parvin, S. et al., 2019: Grain mineral quality of dryland legumes as affected by elevated CO2 and drought: a FACE study on lentil (Lens culinaris) and faba bean (Vicia faba). *Crop & Pasture Science*, **70**(3), 244-253, doi:10.1071/CP18421.
 - Pastor, A. V. et al., 2019: The global nexus of food-trade-water sustaining environmental flows by 2050. *Nat. Sustain.*, **2**(6), 499-507, doi:10.1038/s41893-019-0287-1.
- Paterson, R. R. M. e. a., 2018: Predominant mycotoxin, mycotoxigenic fungi and climate change related to wine. *Food Res. Int.*, **103**, 478-491.
- Paudel, D., K. R. Tiwari, R. M. Bajracharya and N. Raut, 2017: Agroforestry system: an opportunity for carbon sequestration and climate change adaptation in the mid-hills of Nepal *Octa Journal of Environmental Research*, **5**(1).
- Paudyal, B. R. et al., 2019: Gender Integration in Climate Change and Agricultural Policies: The Case of Nepal. *Front. Sustain. Food Syst.*, **3**, doi:10.3389/fsufs.2019.00066.
- Paukert, C. P. et al., 2016: Adapting Inland Fisheries Management to a Changing Climate. *Fisheries*, **41**(7), 374-384, doi:10.1080/03632415.2016.1185009.
- Paul, K. I. et al., 2016: Managing reforestation to sequester carbon, increase biodiversity potential and minimize loss of agricultural land. *Land Use Policy*, **51**, 135-149, doi:10.1016/j.landusepol.2015.10.027.
- Paustian, K. et al., 2016: Climate-smart soils. *Nature*, **532**(7597), 49-57, doi:10.1038/nature17174.

9

10

11

12

13

14

15

16

17

18

19

20

21

22

23

24

25

26

27

28

29

30

31

32

33

34

44

45

46

47

48

49

50

51

52

- Pearce, W., M. Mahony and S. Raman, 2018: Science advice for global challenges: Learning from trade-offs in the IPCC. *Environ. Sci. Policy*, **80**, 125-131, doi:10.1016/j.envsci.2017.11.017.
- Pearse, R., 2017: Gender and climate change. WIREs Climate Change, 8(2), doi:10.1002/wcc.451.
- Peck, M. and J. K. Pinnegar, 2018: Climate change impacts, vulnerabilities and adaptations: North Atlantic and Atlantic Arctic marine fisheries. In: *Impacts of climate change on fisheries and aquaculture:*synthesis of current knowledge, adaptation and mitigation options. [Barange, M., T. Bahri, M. C. M. Beveridge, K. L. Cochrane, S. Funge-Smith and F. Poulain (eds.)]. FAO, Rome, pp. 87-112.
 - Peck, M. A. et al., 2020: Climate Change and European Fisheries and Aquaculture: CERES Project Synthesis Report. University of Hamburg. Available at: http://doi.org/10.25592/uhhfdm.804.
 - Pecl, G. T. et al., 2017: Biodiversity redistribution under climate change: Impacts on ecosystems and human well-being. *Science*, **355**(6332), eaai9214, doi:10.1126/science.aai9214.
 - Pecl, G. T. et al., 2019: Autonomous adaptation to climate-driven change in marine biodiversity in a global marine hotspot. *Ambio*, **48**(12), 1498-1515, doi:10.1007/s13280-019-01186-x.
 - Pelling, M. et al., 2021: Synergies Between COVID-19 and Climate Change Impacts and Responses. *J. Extreme Events*.
 - Pendrill, F. et al., 2019: Agricultural and forestry trade drives large share of tropical deforestation emissions. *Glob. Environ. Change*, **56**, 1-10, doi:10.1016/j.gloenvcha.2019.03.002.
 - Peng, D. L. et al., 2019: Species distribution modelling and seed germination of four threatened snow lotus (Saussurea), and their implication for conservation. *Glob. Ecol. Conserv.*, **17**, e00565, doi:10.1016/j.gecco.2019.e00565.
 - Peng, W. et al., 2020: A review of historical and recent locust outbreaks: Links to global warming, food security and mitigation strategies. *Environ. Res.*, **191**, 110046-110046, doi:10.1016/j.envres.2020.110046.
 - Penney, R., G. Wilson and L. Rodwell, 2017: Managing sino-ghanaian fishery relations: A political ecology approach. *Mar. Policy*, **79**, 46-53, doi:10.1016/j.marpol.2017.02.008.
 - Pentz, B. and N. Klenk, 2020: Understanding the limitations of current RFMO climate change adaptation strategies: the case of the IATTC and the Eastern Pacific Ocean. *Int. Environ. Agreem.: Politics Law Econ.*, **20**(1), 21-39, doi:10.1007/s10784-019-09452-9.
 - Perera, E. et al., 2021: Effects of genetics and early-life mild hypoxia on size variation in farmed gilthead sea bream (Sparus aurata). *Fish Physiol. Biochem.*, **47**(1), 121-133, doi:10.1007/s10695-020-00899-1.
 - Perez-Garcia, J., L. A. Joyce, A. D. McGuire and X. M. Xiao, 2002: Impacts of climate change on the global forest sector. *Clim. Change*, **54**(4), 439-461, doi:Doi 10.1023/A:1016124517309.
 - Pérez-Marin, A. M. et al., 2017: Agroecological and Social Transformations for Coexistence with Semi-Aridity in Brazil. *Sustainability*, **9**(6), doi:10.3390/su9060990.
- Pérez-Urrestarazu, L., J. Lobillo-Eguíbar, R. Fernández-Cañero and V. M. Fernández-Cabanás, 2019:
 Suitability and optimization of FAO's small-scale aquaponics systems for joint production of lettuce
 (Lactuca sativa) and fish (Carassius auratus). *Aquac Eng*, **85**, 129-137,
 doi:10.1016/j.aquaeng.2019.04.001.
- Perez Garcia, J., L. A. Joyce, C. S. Binkley and A. D. McGuire, 1997: Economic impacts of climatic change on the global forest sector: An integrated ecological/economic assessment. *Crit. Rev. Environ. Sci. Technol.*, **27**, 123-138.
- Perfecto, I. et al., 2019: Response of Coffee Farms to Hurricane Maria: Resistance and Resilience from an Extreme Climatic Event. *Sci. Rep.*, **9**(1), 15668-15668, doi:10.1038/s41598-019-51416-1.
 - Peri, M., 2017: Climate variability and the volatility of global maize and soybean prices. *Food Secur.*, **9**(4), 673-683, doi:10.1007/s12571-017-0702-2.
 - Perry, S. J., S. McGregor, A. Sen Gupta and M. H. England, 2017: Future Changes to El Nino-Southern Oscillation Temperature and Precipitation Teleconnections. *Geophys. Res. Lett.*, **44**(20), 10608-10616, doi:10.1002/2017gl074509.
 - Peters, K., L. Breitsameter and B. Gerowitt, 2014: Impact of climate change on weeds in agriculture: a review. *Agron. Sustain. Dev.*, **34**(4), 707-721, doi:10.1007/s13593-014-0245-2.
 - Peterson, C. A., L. W. Bell, P. C. d. F. Carvalho and A. C. M. Gaudin, 2020: Resilience of an Integrated Crop–Livestock System to Climate Change: A Simulation Analysis of Cover Crop Grazing in Southern Brazil. *Front. Sustain. Food Syst.*, **4**, 222-222.
- Petheram, L., A. E. Fleming, N. Stacey and A. Perry, 2013: *Indigenous women's preferences for climate change adaptation and aquaculture development to build capacity in the Northern Territory*.

 National Climate Change Adaptation Research Facility Gold Coast. ISBN 1925039552.

6

7

8

9

10

11

12

18

19

20

21

22

29

30

33

34

35

36

37

38

39

40

41

46

47

- Pezzopane, J. R. M. et al., 2019: Animal thermal comfort indexes in silvopastoral systems with different tree arrangements. *J. Therm. Biol.*, **79**, 103-111, doi:10.1016/j.jtherbio.2018.12.015.
- Phalkey, R. K. et al., 2015: Systematic review of current efforts to quantify the impacts of climate change on undernutrition. *Proc Natl Acad Sci U S A*, **112**(33), E4522-4529, doi:10.1073/pnas.1409769112.
 - Pham, T. T. T. et al., 2021: Guidelines for co-creating climate adaptation plans for fisheries and aquaculture. *Clim. Change*, **164**(3), 62, doi:10.1007/s10584-021-03041-z.
 - Pham, Y., K. Reardon-Smith, S. Mushtaq and G. Cockfield, 2019: The impact of climate change and variability on coffee production: a systematic review. *Clim. Change*, **156**(4), 609-630, doi:10.1007/s10584-019-02538-y.
 - Phanxay, I., H. Isao and Y. Satoshi, 2015: Access to Livelihood Assets under the Influence of a Climate Event in Upland Northern Laos. *Geographical review of Japan series B*, **87**(2), 131-145, doi:10.4157/geogrevjapanb.87.131.
- Phogat, V., J. W. Cox and J. Simunek, 2018: Identifying the future water and salinity risks to irrigated viticulture in the Murray-Darling Basin, South Australia. *Agric. Water Manage.*, **201**, 107-117, doi:10.1016/j.agwat.2018.01.025.
- Pickering, K., R. Plummer, T. Shaw and G. Pickering, 2015: Assessing the adaptive capacity of the Ontario wine industry for climate change adaptation. 13-27.
 - Pietilainen, E. P. and G. Otero, 2019: Power and dispossession in the neoliberal food regime: oil palm expansion in Guatemala. *J. Peasant Stud.*, **46**(6), 1142-1166, doi:10.1080/03066150.2018.1499093.
 - Piggott-McKellar, A. E., K. E. McNamara and P. D. Nunn, 2020: Who defines "good" climate change adaptation and why it matters: a case study from Abaiang Island, Kiribati. *Reg. Environ. Change*, **20**(2), doi:10.1007/s10113-020-01614-9.
- Pingle, U., 1975: Some Studies in Two Tribal Groups of Central India: Part 2: Nutritive importance of foods consumed in two different seasons. *Plant foods for Man*, **1**(3-4), 195-208.
- Pinsky, M. L. et al., 2020: Fish and fisheries in hot water: What is happening and how do we adapt? *Popul. Ecol.*, **63**(1), 17-26, doi:10.1002/1438-390x.12050.
- Pinsky, M. L. et al., 2018: Preparing ocean governance for species on the move. *Science*, **360**(6394), 1189-1191, doi:10.1126/science.aat2360.
 - Pitcher, G. C. et al., 2019: Devastating farmed abalone mortalities attributed to yessotoxin-producing dinoflagellates. *Harmful Algae*, **81**, 30-41, doi:10.1016/j.hal.2018.11.006.
- Pittelkow, C. M. et al., 2014: Productivity limits and potentials of the principles of conservation agriculture.

 Nature, doi:10.1038/nature13809.
 - Planque, B. et al., 2019: A participatory scenario method to explore the future of marine social-ecological systems. *Fish Fish.*, **20**(3), 434-451, doi:10.1111/faf.12356.
 - Platis, D. P. et al., 2019: Energy analysis, and carbon and water footprint for environmentally friendly farming practices in agroecosystems and agroforestry. *Sustainability*, **11**(6), 1664-1664, doi:10.3390/su11061664.
 - Plieninger, T. and M. Schaar, 2008: Modification of land cover in a traditional agroforestry system in spain: processes of tree expansion and regression. *Ecol. Soc.*, **13**(2), art25, doi:10.5751/ES-02521-130225.
 - Plieninger, T., D. van der Horst, C. Schleyer and C. Bieling, 2014: Sustaining ecosystem services in cultural landscapes. *Ecol. Soc.*, **19**(2), art59, doi:10.5751/Es-06159-190259.
- Poesch, M. S. et al., 2016: Climate Change Impacts on Freshwater Fishes: A Canadian Perspective. *Fisheries*, **41**(7), 385-391, doi:10.1080/03632415.2016.1180285.
- Polce, C. et al., 2014: Climate-driven spatial mismatches between British orchards and their pollinators: increased risks of pollination deficits. *Glob Chang Biol*, **20**(9), 2815-2828, doi:10.1111/gcb.12577.
 - Pomeroy, R., J. Parks, K. L. Mrakovcich and C. LaMonica, 2016: Drivers and impacts of fisheries scarcity, competition, and conflict on maritime security. *Mar. Policy*, **67**, 94-104, doi:10.1016/j.marpol.2016.01.005.
- Pongthanapanic, T., K. A. T. Nguyen and C. M. Jolli, 2019: *Risk management practices of small intensive*shrimp farmers in the Mekong Delta of Viet Nam. FAO Fisheries and Aquaculture Circular, **1194**,
 FAO, Rome, 1-20 pp.
- Ponisio, L. C. et al., 2015: Diversification practices reduce organic to conventional yield gap. *Proceedings of the Royal Society B: Biological Sciences*, **282**(1799), 20141396-20141396, doi:10.1098/rspb.2014.1396.
- Ponti, L., A. P. Gutierrez, P. M. Ruti and A. Dell'Aquila, 2014: Fine-scale ecological and economic assessment of climate change on olive in the Mediterranean Basin reveals winners and losers. *Proc Natl Acad Sci U S A*, **111**(15), 5598-5603, doi:10.1073/pnas.1314437111.

20

21

22

23

24

25

26

27

28

29

30

31

32

33

34

35

36

37

38

39

40

41

42

43

44

45

46

47

- Poore, J. and T. Nemecek, 2019: Reducing food's environmental impacts through producers and consumers (vol 363, eaaw9908, 2019). *Science*, **363**(6430), 939-939.
- Popke, J. and K. Rhiney, 2019: Introduction to Special Issue on The Caribbean after Irma and Maria:
 Climate, Development & the Post-Hurricane Context. *J. Extreme Events*, **06**(01),
 doi:10.1142/s2345737619020019.
- Porsani, J., M. A. Caretta and K. Lehtilä, 2019: Large-scale land acquisitions aggravate the feminization of poverty: findings from a case study in Mozambique. *GeoJournal*, **84**(1), 215-236, doi:10.1007/s10708-017-9836-1.
- Porter, J. R. et al., 2019: Invited review: Intergovernmental Panel on Climate Change, agriculture, and food-A case of shifting cultivation and history. *Glob Chang Biol*, **25**(8), 2518-2529, doi:10.1111/gcb.14700.
- Porter, J. R. et al., 2014: Food Security and Food Production Systems. In: Climate Change 2014: Impacts,

 Adaptation, and Vulnerability. Part A: Global and Sectoral Aspects. Contribution of Working Group

 II to the Fifth Assessment Report of the Intergovernmental Panel on Climate Change [Field, C. B.,

 V. R. Barros, D. J. Dokken, K. J. Mach, M. D. Mastrandrea, T. E. Bilir, M. Chatterjee, K. L. Ebi, Y.

 O. Estrada, R. C. Genova, B. Girma, E. S. Kissel, A. N. Levy, S. MacCracken, P. R. Mastrandrea

 and L. L. White (eds.)]. Cambridge University Press, Cambridge, United Kingdom and New York,

 NY, USA, pp. 485-533. ISBN 9781107058071.
 - Postigo, J. C. and K. R. Young, 2021: Preparing for a diminished cryosphere. *Sustainability Science 2021*, 1-4, doi:10.1007/S11625-021-01023-9.
 - Potopová, V. et al., 2017: The impacts of key adverse weather events on the field-grown vegetable yield variability in the Czech Republic from 1961 to 2014. *Int. J. Climatol.*, **37**(3), 1648-1664, doi:10.1002/joc.4807.
 - Potts, S. G. et al., 2010: Global pollinator declines: trends, impacts and drivers. *Trends Ecol. Evol.*, **25**(6), 345-353, doi:10.1016/j.tree.2010.01.007.
 - Potts, S. G. et al., 2016: Safeguarding pollinators and their values to human well-being. *Nature*, **540**(7632), 220-229, doi:10.1038/nature20588.
 - Poulain, F., A. Himes-Cornell and C. Shelton, 2018: Chapter 35: Methods and tools for climate change adaptation in fisheries and aquaculture. In: *Impacts of climate change on fisheries and aquaculture:* synthesis of current knowledge, adaptation and mitigation options. [Barange, M., T. Bahri, M. C. M. Beveridge, K. L. Cochrane, S. Funge-Smith and F. Poulain (eds.)]. FAO, Rome, pp. 535-566.
 - Powell, B. et al., 2014: Wild leafy vegetable use and knowledge across multiple sites in Morocco: a case study for transmission of local knowledge? *Journal of Ethnobiology and Ethnomedicine*, **10**(1), 34.
 - Powell, B. et al., 2015: Improving diets with wild and cultivated biodiversity from across the landscape. *Food Secur.*, 7(3), 535-554, doi:10.1007/s12571-015-0466-5.
 - Pradhan, P. e. a., 2014: Food self-sufficiency across scales: how local can we go? *Environ. Sci. Technol.*, **48**, 9463-9470.
 - Prakoso, V. et al. (eds.), Risk assessment on the vulnerability of freshwater aquaculture to climate change: a case study from West Java, Indonesia. IOP Conference Series: Earth and Environmental Science, IOP Publishing, 012029 pp. ISBN 1755-1315.
 - Pramanik, M. et al., 2018: Predicting climate change impacts on the distribution of the threatened Garcinia indica in the Western Ghats, India. *Clim. Risk Manag.*, **19**, 94-105, doi:10.1016/j.crm.2017.11.002.
 - Prasad, P. V. V., R. Bheemanahalli and S. V. K. Jagadish, 2017: Field crops and the fear of heat stress-Opportunities, challenges and future directions. *Field Crops Res.*, **200**, 114-121, doi:10.1016/j.fcr.2016.09.024.
 - Prestele, R. et al., 2016: Hotspots of uncertainty in land-use and land-cover change projections: a global-scale model comparison. *Glob Chang Biol*, **22**(12), 3967-3983, doi:10.1111/gcb.13337.
 - Pretty, J., 2018: Intensification for redesigned and sustainable agricultural systems. *Science*, **362**(6417), eaav0294, doi:10.1126/science.aav0294.
- Pretty, J. et al., 2018: for sustainable intensification. *Nat. Sustain.*, **1**(August), 441-446, doi:10.1038/s41893-018-0114-0.
- Pretzsch, H. et al., 2018: Wood density reduced while wood volume growth accelerated in Central European forests since 1870. *For. Ecol. Manag.*, **429**, 589-616, doi:10.1016/j.foreco.2018.07.045.
- Prevéy, J. S. et al., 2020: Climate change shifts in habitat suitability and phenology of huckleberry (Vaccinium membranaceum). *Agric. For. Meteorol*, **280**, 107803.
- Prieto, I. et al., 2015: Complementary effects of species and genetic diversity on productivity and stability of sown grasslands. *Nat Plants*, **1**(4), 15033, doi:10.1038/nplants.2015.33.

- Probstl-Haider, U. et al., 2016: Farmers' Preferences for Future Agricultural Land Use Under the
 Consideration of Climate Change. *Environ Manage*, **58**(3), 446-464, doi:10.1007/s00267-016-07204.
 - Prudent, M. et al., 2020: The diversity of soil microbial communities matters when legumes face drought. *Plant Cell Environ*, **43**(4), 1023-1035, doi:10.1111/pce.13712.
 - Puchta, H., 2017: Applying CRISPR/Cas for genome engineering in plants: the best is yet to come. *Curr. Opin. Plant Biol.*, **36**, 1-8, doi:10.1016/j.pbi.2016.11.011.
 - Pulatov, B., M. L. Linderson, K. Hall and A. M. Jonsson, 2015: Modeling climate change impact on potato crop phenology, and risk of frost damage and heat stress in northern Europe. *Agric. For. Meteorol*, **214**, 281-292, doi:10.1016/j.agrformet.2015.08.266.
 - Purcell, C. et al., 2018: Increasing stomatal conductance in response to rising atmospheric CO2. *Ann. Bot.*, **121**(6), 1137-1149, doi:10.1093/aob/mcx208.
 - Purcell, S. W. and R. S. Pomeroy, 2015: Driving small-scale fisheries in developing countries. *Front. Mar. Sci.*, **2**(44), doi:10.3389/fmars.2015.00044.
 - Putkonen, J. and G. Roe, 2003: Rain-on-snow events impact soil temperatures and affect ungulate survival. *Geophys. Res. Lett.*, **30**(4), doi:10.1029/2002gl016326.
 - Pye, O., I. Radjawali and Julia, 2017: Land grabs and the river: eco-social transformations along the Kapuas, Indonesia. *Canadian Journal of Development Studies / Revue canadienne d'études du développement*, **38**(3), 378-394, doi:10.1080/02255189.2017.1298518.
 - Qaim, M., 2016: Genetically modified crops and agricultural development. Palgrave Macmillan, New York City, New York.
 - Qi, R. M. et al., 2016: Temperature effects on soil organic carbon, soil labile organic carbon fractions, and soil enzyme activities under long-term fertilization regimes. *Applied Soil Ecology*, **102**, 36-45, doi:10.1016/j.apsoil.2016.02.004.
 - Quan, S. P. et al., 2019: Adaptation to Climate Change and its Impacts on Wheat Yield: Perspective of Farmers in Henan of China. *Sustainability*, **11**(7), doi:10.3390/su11071928.
 - Quandt, A., H. Neufeldt and J. T. McCabe, 2017: The role of agroforestry in building livelihood resilience to floods and drought in semiarid Kenya. *Ecol. Soc.*, **22**(3), art10, doi:10.5751/Es-09461-220310.
 - Quandt, A., H. Neufeldt and J. T. McCabe, 2019: Building livelihood resilience: what role does agroforestry play? *Clim. Dev.*, **11**(6), 485-500, doi:10.1080/17565529.2018.1447903.
 - Quiller, G. et al., 2017: Heat exposure and productivity in orchards: Implications for climate change research. *Arch Environ Occup Health*, **72**(6), 313-316, doi:10.1080/19338244.2017.1288077.
 - Quiñones-Ruiz, X. F., M. Penker, C. R. Vogl and L. F. Samper-Gartner, 2015: Can origin labels re-shape relationships along international supply chains? The case of Café de Colombia. *International Journal of the Commons*, **9**(1), 416-416, doi:10.18352/ijc.529.
 - Quintas-Soriano, C., A. J. Castro, H. Castro and M. Garcia-Llorente, 2016: Impacts of land use change on ecosystem services and implications for human well-being in Spanish drylands. *Land Use Policy*, **54**, 534-548, doi:10.1016/j.landusepol.2016.03.011.
 - Quiroga, S., C. Suárez, J. Diego Solís and P. Martinez-Juarez, 2020: Framing vulnerability and coffee farmers' behaviour in the context of climate change adaptation in Nicaragua. *World Dev.*, **126**, 104733-104733, doi:10.1016/j.worlddev.2019.104733.
 - Raftopoulos, M. and D. Short, 2019: Implementing free prior and informed consent: the United Nations Declaration on the Rights of Indigenous Peoples (2007), the challenges of REDD+ and the case for the precautionary principle. *International Journal of Human Rights*, **23**(1-2), 87-103, doi:10.1080/13642987.2019.1579990.
 - Rahimi, J. et al., 2020: Will dairy cattle production in West Africa be challenged by heat stress in the future? *Clim. Change*, **161**(4), 665-685, doi:10.1007/s10584-020-02733-2.
 - Rahman, A., M. A. Mojid and S. Banu, 2018: Climate change impact assessment on three major crops in the north-central region of Bangladesh using DSSAT. *International Journal of Agricultural and Biological Engineering*, **11**(4), 135-143, doi:10.25165/j.ijabe.20181104.3331.
 - Rahman, H. M. T. and G. M. Hickey, 2019: What Does Autonomous Adaptation to Climate Change Have to Teach Public Policy and Planning About Avoiding the Risks of Maladaptation in Bangladesh? *Front. Environ. Sci.*, 7, doi:10.3389/fenvs.2019.00002.
 - Rajab, Y. A. et al., 2016: Cacao cultivation under diverse shade tree cover allows high carbon storage and sequestration without yield losses. *PLoS One*, **11**(2), e0149949.

- Ramachandran, A. et al., 2017: Spatiotemporal analysis of projected impacts of climate change on the major C3 and C4 crop yield under representative concentration pathway 4.5: Insight from the coasts of Tamil Nadu, South India. *PLoS One*, **12**(7), e0180706, doi:10.1371/journal.pone.0180706.
 - Ramachandran Nair, P. K., B. Mohan Kumar and V. D. Nair, 2009: Agroforestry as a strategy for carbon sequestration. *J. Plant Nutr. Soil Sci.*, **172**(1), 10-23, doi:10.1002/jpln.200800030.
- Ramírez, F. and J. Kallarackal, 2015: *Responses of fruit trees to global climate change*. Springer. ISBN 3319142003.
- Ramesh, K. et al., 2017: Weeds in a Changing Climate: Vulnerabilities, Consequences, and Implications for Future Weed Management. *Front Plant Sci*, **8**, 95, doi:10.3389/fpls.2017.00095.
 - Ramirez, P. J. B., T. A. Narvaez and E. J. Santos-Ramirez, 2020: Gender-inclusive value chains: the case of seaweed farming in Zamboanga Peninsula, Philippines. *Gender Technology & Development*, **24**(1), 110-130, doi:10.1080/09718524.2020.1728810.
 - Ramos, A. K. et al., 2020: Invisible No More: The Impact of COVID-19 on Essential Food Production Workers. *J. Agromed.*, **25**(4), 378-382, doi:10.1080/1059924X.2020.1814925.
 - Ranasinghe, R. et al., 2021: Climate Change Information for Regional Impact and for Risk Assessment. In: Climate Change 2021: The Physical Science Basis. Contribution of Working Group I to the Sixth Assessment Report of the Intergovernmental Panel on Climate Change [Masson-Delmotte, V., P. Zhai, A. Pirani, S. L. Connors, C. Péan, S. Berger, N. Caud, Y. Chen, L. Goldfarb, M. I. Gomis, M. Huang, K. Leitzell, E. Lonnoy, J. B. R. Matthews, T. K. Maycock, T. Waterfield, O. Yelekçi, R. Yu and B. Zhou (eds.)]. Cambridge University Press.
 - Randriambanona, H., J. R. Randriamalala and S. M. Carrière, 2019: Native forest regeneration and vegetation dynamics in non-native Pinus patula tree plantations in Madagascar. *For. Ecol. Manag.*, 446, 20-28, doi:10.1016/j.foreco.2019.05.019.
 - Ranjan, R., 2020: Protecting warming lakes through climate-adaptive PES mechanisms. *Ecol. Econ.*, **177**, doi:10.1016/j.ecolecon.2020.106782.
 - Ranjitkar, S. et al., 2020: Will heat stress take its toll on milk production in China? . *Climate Change*, 1-16, doi:10.1007/s10584-020-02688-4
 - Rao, N. et al., 2019a: Gendered vulnerabilities to climate change: insights from the semi-arid regions of Africa and Asia. *Clim. Dev.*, **11**(1), 14-26, doi:10.1080/17565529.2017.1372266.
 - Rao, N. et al., 2019b: A qualitative comparative analysis of women's agency and adaptive capacity in climate change hotspots in Asia and Africa. *Nat. Clim. Change*, **9**(12), 964-971, doi:10.1038/s41558-019-0638-y.
 - Rasmussen, L. V. et al., 2018: Social-ecological outcomes of agricultural intensification. *Nat. Sustain.*, **1**(6), 275-282, doi:10.1038/s41893-018-0070-8.
 - Rasul, G. et al., 2019: Food and Nutrition Security in the Hindu Kush Himalaya: Unique Challenges and Niche Opportunities. In: *The Hindu Kush Himalaya Assessment*. Springer International Publishing, Cham, pp. 301-338.
 - Rathore, P., A. Roy and H. Karnatak, 2019: Modelling the vulnerability of Taxus wallichiana to climate change scenarios in South East Asia. *Ecol. Indic.*, **102**, 199-207, doi:10.1016/j.ecolind.2019.02.020.
 - Raven, J. A., C. J. Gobler and P. J. Hansen, 2020: Dynamic CO2 and pH levels in coastal, estuarine, and inland waters: Theoretical and observed effects on harmful algal blooms. *Harmful Algae*, **91**, 101594, doi:10.1016/j.hal.2019.03.012.
 - Ravi, S., D. D. Breshears, T. E. Huxman and P. D'Odorico, 2010: Land degradation in drylands: Interactions among hydrologic-aeolian erosion and vegetation dynamics. *Geomorphology*, **116**(3-4), 236-245, doi:10.1016/j.geomorph.2009.11.023.
 - Ravikumar, A. et al., 2015: Multilevel governance challenges in transitioning towards a national approach for REDD plus: evidence from 23 subnational REDD plus initiatives. *International Journal of the Commons*, **9**(2), 909-931, doi:10.18352/ijc.593.
- Raworth, K., 2017: A Doughnut for the Anthropocene: humanity's compass in the 21st century. *Lancet Planet Health*, **1**(2), e48-e49, doi:10.1016/S2542-5196(17)30028-1.
 - Ray, D. K., J. S. Gerber, G. K. MacDonald and P. C. West, 2015: Climate variation explains a third of global crop yield variability. *Nat Commun*, **6**, 5989, doi:10.1038/ncomms6989.
- Ray, D. K. et al., 2019: Climate change has likely already affected global food production. *PLoS One*, **14**(5), e0217148, doi:10.1371/journal.pone.0217148.
- Raymond-Yakoubian, J. and R. Daniel, 2018: An Indigenous approach to ocean planning and policy in the Bering Strait region of Alaska. *Mar. Policy*, **97**, 101-108, doi:10.1016/j.marpol.2018.08.028.

5

8

9

10

16

17

18

19

20

21

25

26

27

28

29

30

31

32

33

34

35

36

37

38

39

40

41

42

43

44

45

46

47

48 49

- Raymond-Yakoubian, J., B. Raymond-Yakoubian and C. Moncrieff, 2017: The incorporation of traditional knowledge into Alaska federal fisheries management. *Mar. Policy*, **78**, 132-142, doi:10.1016/j.marpol.2016.12.024.
 - Raymundo, R., S. Asseng, D. Cammarano and R. Quiroz, 2014: Potato, sweet potato, and yam models for climate change: A review. *Field Crops Res.*, **166**, 173-185, doi:10.1016/j.fcr.2014.06.017.
- Raymundo, R. et al., 2018: Climate change impact on global potato production. *Eur J Agron*, **100**, 87-98, doi:10.1016/j.eja.2017.11.008.
 - Reed, J., J. van Vianen, J. Barlow and T. Sunderland, 2017: Have integrated landscape approaches reconciled societal and environmental issues in the tropics? *Land Use Policy*, **63**, 481-492, doi:10.1016/j.landusepol.2017.02.021.
- Reed, J. et al., 2016: Integrated landscape approaches to managing social and environmental issues in the tropics: learning from the past to guide the future. *Glob Chang Biol*, **22**(7), 2540-2554, doi:10.1111/gcb.13284.
- Reeves, M. C. et al., 2020: An Assessment of Production Trends on the Great Plains from 1984 to 2017. *Rangeland Ecol. Manage.*, doi:10.1016/j.rama.2020.01.011.
 - Refatti, J. P. et al., 2019: High [CO2] and Temperature Increase Resistance to Cyhalofop-Butyl in Multiple-Resistant Echinochloa colona. *Front Plant Sci*, **10**, 529, doi:10.3389/fpls.2019.00529.
 - Reich, P. B., S. E. Hobbie, T. D. Lee and M. A. Pastore, 2018: Unexpected reversal of C3 versus C4 grass response to elevated CO2 during a 20-year field experiment. *Science*, **360**(6386), 317-320.
 - Reid, G. K. et al., 2019: Climate change and aquaculture: considering biological response and resources. *Aquaculture Environment Interactions*, **11**, 569-602, doi:10.3354/aei00332.
- Reid, R. S., M. E. Fernandez-Gimenez and K. A. Galvin, 2014: Dynamics and Resilience of Rangelands and Pastoral Peoples Around the Globe. *Annual Review of Environment and Resources*, *Vol* 39, 39, 217-242, doi:10.1146/annurev-environ-020713-163329.
 - Reimer, J. R., H. Caswell, A. E. Derocher and M. A. Lewis, 2019: Ringed seal demography in a changing climate. *Ecol. Appl.*, **29**(3), e01855, doi:10.1002/eap.1855.
 - Reisman, E., 2019: The great almond debate: A subtle double movement in California water. *Geoforum*, **104**, 137-146, doi:10.1016/j.geoforum.2019.04.021.
 - Renard, D. and D. Tilman, 2019: National food production stabilized by crop diversity. *Nature*, **571**(7764), 257-260, doi:10.1038/s41586-019-1316-y.
 - Renaud, F. G. et al., 2015: Resilience and shifts in agro-ecosystems facing increasing sea-level rise and salinity intrusion in Ben Tre Province, Mekong Delta. *Clim. Change*, **133**(1), 69-84, doi:10.1007/s10584-014-1113-4.
 - Renner, S. S. and C. M. Zohner, 2018: Climate Change and Phenological Mismatch in Trophic Interactions Among Plants, Insects, and Vertebrates. *Annual Review of Ecology, Evolution, and Systematics, Vol* 49, 49, 165-182, doi:10.1146/annurev-ecolsys-110617-062535.
 - Renwick, L. L. R. et al., 2020: Maize-Pigeonpea Intercropping Outperforms Monocultures Under Drought. *Front. Sustain. Food Syst.*, **4**, 253-253.
 - Reo, N. J. and A. K. Parker, 2013: Re-thinking colonialism to prepare for the impacts of rapid environmental change. In: *Climate Change and Indigenous Peoples in the United States*. Springer, pp. 163-174.
 - Reppin, S. et al., 2019: Contribution of agroforestry to climate change mitigation and livelihoods in Western Kenya. *Agroforestry Systems*, **94**(1), 203-220, doi:10.1007/s10457-019-00383-7.
 - Resco, P., A. Iglesias, I. Bardaji and V. Sotes, 2016: Exploring adaptation choices for grapevine regions in Spain. *Reg. Environ. Change*, **16**(4), 979-993, doi:10.1007/s10113-015-0811-4.
 - Resosudarmo, I. A. P. et al., 2014: Does tenure security lead to REDD+ project effectiveness? Reflections from five emerging sites in Indonesia. *World Dev.*, **55**, 68-83, doi:10.1016/j.worlddev.2013.01.015
 - Rességuier, L. D., S. Mary, R. L. Roux and T. Petitjean, 2020: Temperature Variability at Local Scale in the Bordeaux Area. Relations With Environmental Factors and Impact on Vine Phenology. 11(May), 1-20, doi:10.3389/fpls.2020.00515.
- Reverter, M. et al., 2020: Moving towards more sustainable aquaculture practices: a meta analysis on the potential of plant enriched diets to improve fish growth, immunity and disease resistance. *Rev. Aquac.*, **13**(1), 537-555, doi:10.1111/raq.12485.
- Revi, A. et al., 2014: Urban Areas. In: Climate Change 2014: Impacts, Adaptation, and Vulnerability. Part

 A: Global and Sectoral Aspects. Contribution of Working Group II to the Fifth Assessment Report of
 the Intergovernmental Panel on Climate Change [Field, C. B., V. R. Barros, D. J. Dokken, K. J.
 Mach, M. D. Mastrandrea, T. E. Bilir, M. Chatterjee, K. L. Ebi, Y. O. Estrada, R. C. Genova, B.
 - Girma, E. S. Kissel, A. N. Levy, S. MacCracken, P. R. Mastrandrea and L. L. White (eds.)].

4

5

8

9

13

14

15

16

17

18

21

22

23

24

25

26

27

28

29

30

31

32

33

34

35

36

37

38

39

40

41

42

43

44

45

46

47

48

49

50

51

- 1 Cambridge University Press, Cambridge, United Kingdom and New York, NY, USA, pp. 535-612. ISBN 9781107058071.
 - Reyer, C. P. O. et al., 2017: Are forest disturbances amplifying or canceling out climate change-induced productivity changes in European forests? *Environ Res Lett*, **12**(3), 034027, doi:10.1088/1748-9326/aa5ef1.
- Reyes-García, V., L Aceituno-Mata, L Calvet-Mir, T Garnatje, E Gómez-Baggethun, J J Lastra, R Ontillera, 2014: Resilience of traditional knowledge systems. *Global Environ. Change*, **24**, 223-231.
 - Reyes-García, V. et al., 2019: Dietary transitions among three contemporary hunter-gatherers across the tropics. *Food Secur.*, **11**(1), 109-122.
- Reyes-Garcia, V. et al., 2016: Local indicators of climate change: The potential contribution of local knowledge to climate research. *Wiley Interdiscip Rev Clim Change*, **7**(1), 109-124, doi:10.1002/wcc.374.
 - Reyes-Garcia, V. et al., 2019: A collaborative approach to bring insights from local observations of climate change impacts into global climate change research. *Curr. Opin. Environ. Sustain.*, **39**(1-8), 1-8, doi:10.1016/j.cosust.2019.04.007.
 - Rhiney, K., A. Eitzinger, A. D. Farrell and S. D. Prager, 2018: Assessing the implications of a 1.5 degrees C temperature limit for the Jamaican agriculture sector. *Reg. Environ. Change*, **18**(8), 2313-2327, doi:10.1007/s10113-018-1409-4.
- Rhoné, B. et al., 2020: Pearl millet genomic vulnerability to climate change in West Africa highlights the need for regional collaboration. *Nat. Commun.*, **11**(1), 5274, doi:10.1038/s41467-020-19066-4.
 - Ribot, J., 2014: Cause and response: vulnerability and climate in the Anthropocene. *J. Peasant Stud.*, **41**(5), 667-705, doi:10.1080/03066150.2014.894911.
 - Ricciardi, V. et al., 2018: How much of the world's food do smallholders produce? *Glob. Food Secur.*, **17**(June), 64-72, doi:10.1016/j.gfs.2018.05.002.
 - Richards, C. and K. Lyons, 2016: The new corporate enclosures: Plantation forestry, carbon markets and the limits of financialised solutions to the climate crisis. *Land Use Policy*, **56**, 209-216, doi:10.1016/j.landusepol.2016.05.013.
 - doi:10.1016/j.landusepol.2016.05.013.

 Richards, G., J. Frehs and E. a. Myers, 2019: Commentary The Climate Change and Health Adaptation Program: Indigenous Climate Leaders' Championing Adaptation Efforts. *Health Promotion and Chronic Disease Prevention in Canada*, 39(4), 127--130, doi:10.24095/hpcdp.39.4.03.
 - Richardson, K. J. et al., 2018: Food security outcomes under a changing climate: impacts of mitigation and adaptation on vulnerability to food insecurity. *Clim. Change*, **147**(1-2), 327-341, doi:10.1007/s10584-018-2137-y.
 - Ricker-Gilbert, J. and J. Chamberlin, 2018: Transaction Costs, Land Rental Markets, and Their Impact on Youth Access to Agriculture in Tanzania. *Land Economics*, **94**(4), 541--555, doi:10.3368/le.94.4.541.
 - Rigolot, C. et al., 2017: Interactions between intervention packages, climatic risk, climate change and food security in mixed crop-livestock systems in Burkina Faso. *Agric. Syst.*, **151**, 217-224, doi:10.1016/j.agsv.2015.12.017.
 - Rinaldi, L. et al., 2015: Sheep and Fasciola hepatica in Europe: the GLOWORM experience. *Geospat Health*, **9**(2), 309-317, doi:10.4081/gh.2015.353.
 - Rivera-Ferre, M. G. et al., 2016: Re-framing the climate change debate in the livestock sector: mitigation and adaptation options. *Wiley Interdiscip. Rev.: Clim. Change*, 7(6), 869-892, doi:10.1002/wcc.421.
 - Robalino, J., J. Jimenez and A. Chacon, 2015: The Effect of Hydro-Meteorological Emergencies on Internal Migration. *World Dev.*, **67**, 438-448, doi:10.1016/j.worlddev.2014.10.031.
 - Robinson, B. E., M. B. Holland and L. Naughton-Treves, 2014: Does secure land tenure save forests? A meta-analysis of the relationship between land tenure and tropical deforestation. *Glob. Environ. Change*, **29**, 281-293, doi:10.1016/j.gloenvcha.2013.05.012.
 - Robinson, C. et al., 2016a: Participatory mapping to negotiate indigenous knowledge used to assess environmental risk. *Sustain. Sci.*, **11**(1), 115-126, doi:10.1007/s11625-015-0292-x.
 - Robinson, C. J. et al., 2016b: Indigenous benefits and carbon offset schemes: An Australian case study. *Environ. Sci. Policy*, **56**, 129-134, doi:10.1016/j.envsci.2015.11.007.
- Robinson, L. M. et al., 2015: Rapid assessment of an ocean warming hotspot reveals "high" confidence in potential species' range extensions. *Glob. Environ. Change*, **31**, 28-37, doi:10.1016/j.gloenvcha.2014.12.003.
- Robinson, T. P. et al., 2011: Global livestock production systems. FAO and ILRI.

12

13

14

15

16

17

18

19

36

37

- Rochedo, P. R. R. et al., 2018: The threat of political bargaining to climate mitigation in Brazil. *Nat. Clim. Change*, **8**(8), 695-+, doi:10.1038/s41558-018-0213-y.
- Rockström, J. et al., 2017: Sustainable intensification of agriculture for human prosperity and global sustainability. *Ambio*, **46**(1), 4-17, doi:10.1007/s13280-016-0793-6.
- Rode, J., E. Gomez-Baggethun and T. Krause, 2015: Motivation crowding by economic incentives in conservation policy: A review of the empirical evidence. *Ecol. Econ.*, **117**, 270-282, doi:10.1016/j.ecolecon.2014.11.019.
- Rodríguez-de-Francisco, J. C. et al., 2021: Post-conflict transition and REDD+ in Colombia: Challenges to reducing deforestation in the Amazon. *For Policy Econ*, **127**(August 2019), 102450-102450, doi:10.1016/j.forpol.2021.102450.
 - Rodríguez, A. et al., 2019: Agricultural and Forest Meteorology Implications of crop model ensemble size and composition for estimates of adaptation e ff ects and agreement of recommendations. **264**(March 2018), 351-362, doi:10.1016/j.agrformet.2018.09.018.
 - Rodriguez-Llanes, J. M., S. Ranjan-Dash, A. Mukhopadhyay and D. Guha-Sapir, 2016: Flood-Exposure is Associated with Higher Prevalence of Child Undernutrition in Rural Eastern India. *Int J Environ Res Public Health*, **13**(2), 210, doi:10.3390/ijerph13020210.
 - Roesch-McNally, G. E., J. G. Arbuckle and J. C. Tyndall, 2018: Barriers to implementing climate resilient agricultural strategies: The case of crop diversification in the U.S. Corn Belt. *Global Environ*. *Change*, **48**, 206-215, doi:10.1016/j.gloenvcha.2017.12.002.
- Rogelj, J. et al., 2018: Mitigation Pathways Compatible with 1.5°C in the Context of Sustainable
 Development. [Masson-Delmotte, V., P. Zhai, H. O. Pörtner, D. Roberts, J. Skea, P. R. Shukla, A.
 Pirani, W. Moufouma-Okia, C. Péan, R. Pidcock, S. Connors, J. B. R. Matthews, Y. Chen, X. Zhou,
 M. I. Gomis, E. Lonnoy, T. Maycock, M. Tignor and T. Waterfield (eds.)], pp. In press-In press.
 ISBN 9789291691517.
- Rojas-Downing, M. M., A. P. Nejadhashemi, T. Harrigan and S. A. Woznicki, 2017: Climate change and livestock: Impacts, adaptation, and mitigation. *Clim. Risk Manag.*, **16**, 145-163, doi:10.1016/j.crm.2017.02.001.
- Rojas, M., F. Lambert, J. Ramirez-Villegas and A. J. Challinor, 2019: Emergence of robust precipitation changes across crop production areas in the 21st century. *Proc Natl Acad Sci U S A*, **116**(14), 6673-6678, doi:10.1073/pnas.1811463116.
- Rolo, V. and G. Moreno, 2019: Shrub encroachment and climate change increase the exposure to drought of Mediterranean wood-pastures. *Sci. Total Environ.*, **660**, 550-558, doi:10.1016/j.scitotenv.2019.01.029.
- Romeo, D., E. B. Vea and M. Thomsen (eds.), Environmental Impacts of Urban Hydroponics in Europe: A
 Case Study in Lyon. Procedia CIRP, 2018, 540-545 pp.
 - Roncoli, C. et al., 2009: From accessing to assessing forecasts: an end-to-end study of participatory climate forecast dissemination in Burkina Faso (West Africa). *Clim. Change*, **92**(3-4), 433-460, doi:10.1007/s10584-008-9445-6.
- Roncoli, C., A. C. Tod and O. Ben, 2016: Fielding climate change in cultural anthropology. *Climate and Culture*, 87-115.
- Rondeau, R. J., K. L. Decker and G. A. Doyle, 2018: Potential Consequences of Repeated Severe Drought for Shortgrass Steppe Species. *Rangeland Ecol. Manage.*, **71**(1), 91-97, doi:10.1016/j.rama.2017.07.002.
- Rosa-Schleich, J., J. Loos, O. Musshoff and T. Tscharntke, 2019: Ecological-economic trade-offs of Diversified Farming Systems A review. *Ecol. Econ.*, **160**, 251-263, doi:10.1016/j.ecolecon.2019.03.002.
- Rosa, L. et al., 2021: Energy implications of the 21st century agrarian transition. *Nat. Commun.*, **12**(1), 2319-2319, doi:10.1038/s41467-021-22581-7.
- Rose, J. B. and F. Wu, 2015: Waterborne and Foodborne Diseases. In: *Climate Change and Public Health*. Oxford University Press, pp. 157-172.
- Rosegrant, M. W., M. M. Dey, R. Valmonte-Santos and O. L. Chen, 2016: Economic impacts of climate change and climate change adaptation strategies in Vanuatu and Timor-Leste. *Mar. Policy*, **67**, 179-188, doi:10.1016/j.marpol.2015.12.010.
- Rosenstock, T. S. et al., 2014: Agroforestry with N2-fixing trees: sustainable development's friend or foe? *Curr. Opin. Environ. Sustain.*, **6**, 15-21, doi:10.1016/j.cosust.2013.09.001.

- Rosenzweig, C. et al., 2014: Assessing agricultural risks of climate change in the 21st century in a global gridded crop model intercomparison. *Proc Natl Acad Sci U S A*, **111**(9), 3268-3273, doi:10.1073/pnas.1222463110.
 - Rosenzweig, C. et al., 2020: Climate change responses benefit from a global food system approach. *Nat. Food*, **1**(2), 94-97, doi:10.1038/s43016-020-0031-z.
- Rosenzweig, C. et al., 2018: Coordinating AgMIP data and models across global and regional scales for 1.5 degrees C and 2.0 degrees C assessments. *Philos Trans A Math Phys Eng Sci*, **376**(2119), 20160455, doi:10.1098/rsta.2016.0455.
 - Rosimo, M., Dalusag, J., Gonsalves, J. and Vidallo, R., 2018: Incorporating a Gender Dimension in a Participatory Community-Based Project: A Case Study in Guinayangan Quezon Province, Philippines. In: *Gender dimension of climate change research in agriculture (Case studies in Southeast Asia)* [Rola-Rubzen, T. R. P. a. M. (ed.)]. CGIAR Research Program on Climate Change, Agriculture and Food Security (CCAFS), Wageningen, the Netherlands, pp. 157-179.
 - Rosol, R., S. Powell-Hellyer and H. M. Chan, 2016: Impacts of decline harvest of country food on nutrient intake among Inuit in Arctic Canada: impact of climate change and possible adaptation plan. *Int J Circumpolar Health*, **75**, 31127, doi:10.3402/ijch.v75.31127.
 - Ross, N., A. Agostini and M. Frick, 2016: *Agricultural sectors in nationally determined contributions* (NDCs): priority areas for international support. FAO. Available at: FAO: http://www.fao.org/3/a-i6400e.pdf.
 - Ross, P. and C. W. Mason, 2020: "We Hardly Have Any Moose Around Here Anymore": Climate Change and the Barriers to Food Security in the Dehcho Region, Northwest Territories, *Arctic*, **73**(3), 368-385, doi:10.14430/arctic71082.
 - Rossa, A., Flubacher, M., Cristobal, L., Ramos, H., & Lechthaler, F., 2020: Towards More Resilient Food Systems for Smallholder Farmers in the Peruvian Altiplano: The Potential of Community-Based Climate Services. In: *Handbook of Climate Services*. Springer, Cham., pp. 327-351.
 - Rossi, R. and A. Miola, 2017: Adaptation measures in Intended Nationally Determined Contributions from Small Island Developing States and Least Developed Countries An analysis of communicated costs and information exhaustiveness. Publications Office of the European Union, Luxembourg.
 - Rotz, S. et al., 2019: Automated pastures and the digital divide: How agricultural technologies are shaping labour and rural communities. *J. Rural Stud.*, **68**, 112-122, doi:10.1016/j.jrurstud.2019.01.023.
 - Roudier, P. et al., 2016: Assessing the benefits of weather and seasonal forecasts to millet growers in Niger. *Agric. For. Meteorol*, **223**, 168-180, doi:10.1016/j.agrformet.2016.04.010.
 - Roudier, P. et al., 2014: The role of climate forecasts in smallholder agriculture: Lessons from participatory research in two communities in Senegal. *Clim. Risk Manag.*, **2**, 42-55, doi:10.1016/j.crm.2014.02.001.
 - Roue, M. a. N., D., 2018: Indigenous and local knowledge and science: from validation to knowledge coproduction. *The International Encyclopedia of Anthropology*, 1-11.
 - Roupsard, O. et al., 2020: How far does the tree affect the crop in agroforestry? New spatial analysis methods in a Faidherbia parkland. *Agriculture, Ecosystems & Environment*, **296**, doi:10.1016/j.agee.2020.106928.
 - Roux, M.-J., R. F. Tallman and Z. A. Martin, 2019: Small-scale fisheries in Canada's Arctic: Combining science and fishers knowledge towards sustainable management. *Mar. Policy*, **101**, 177-186, doi:10.1016/j.marpol.2018.01.016.
 - Rowland, D. et al., 2017: Forest foods and healthy diets: quantifying the contributions. *Environ. Conserv.*, 44(2), 102-114, doi:10.1017/S0376892916000151.
- Roxy, M. et al., 2017: A threefold rise in widespread extreme rain events over central India. Nature communications. *Nat. Commun.*, **3**(1), 1-1.
 - Roxy, M. K., K. Ritika, P. Terray and S. Masson, 2014: The Curious Case of Indian Ocean Warming. *J. Clim.*, **27**(22), 8501-8509, doi:10.1175/Jcli-D-14-00471.1.
- Roy, J. et al., 2018: Sustainable Development, Poverty Eradication and Reducing Inequalities. In: Global
 Warming of 1.5°C. An IPCC Special Report on the impacts of global warming of 1.5°C above preindustrial levels and related global greenhouse gas emission pathways, in the context of
 strengthening the global response to the threat of climate change, sustainable development, and
 efforts to eradicate poverty.
 - RRI, 2018a: A global baseline of carbon storage in collective lands: Indigenous and local community contributions to climate change mitigation. RRI, Washington, DC, USA, 12 pp.

21

22

23

24

25

35

36

37

38

39

- RRI, 2018b: *Uncertainty and opportunity: The status of forest carbon rights and governance frameworks in over half of the world's tropical forests.* RRI, Washington, DC, USA, 23 pp.
- Ruane, A. C., 2014: Carbon-Temperature-Water change analysis for peanut production under climate change: A prototype for the AgMIP Coordinated Climate-Crop Modeling Project (C3 MP). *Global Change Biol.*, **20**, 394-407.
- Ruane, A. C. et al., 2018: Biophysical and economic implications for agriculture of +1.5 degrees and +2.0 degrees C global warming using AgMIP Coordinated Global and Regional Assessments. *Clim. Res.*, **76**(1), 17-39, doi:10.3354/cr01520.
- Ruane, A. C. et al., 2021: Strong regional influence of climatic forcing datasets on global crop model ensembles. *Agric. For. Meteorol*, **300**, 108313.
- Ruane, A. C. et al., 2017: An AgMIP framework for improved agricultural representation in IAMs. *Environ Res Lett*, **12**(12), 125003, doi:10.1088/1748-9326/aa8da6.
- Rubio, I., U. Ganzedo, A. J. Hobday and E. Ojea, 2020a: Southward re-distribution of tropical tuna fisheries activity can be explained by technological and management change. *Fish Fish (Oxf)*, **21**(3), 511-521, doi:10.1111/faf.12443.
- Rubio, N. R., N. Xiang and D. L. Kaplan, 2020b: Plant-based and cell-based approaches to meat production.

 Nat. Commun., 11(1), doi:10.1038/s41467-020-20061-y.
- Rufino, M. C. et al., 2013: Transitions in agro-pastoralist systems of East Africa: Impacts on food security and poverty. *Agric. Ecosyst. Environ.*, **179**, 215-230, doi:10.1016/j.agee.2013.08.019.
 - Ruiz-Vera, U. M. et al., 2013: Global warming can negate the expected CO2 stimulation in photosynthesis and productivity for soybean grown in the Midwestern United States. *Plant Physiol.*, **162**(1), 410-423, doi:10.1104/pp.112.211938.
 - Ruiz Meza, L. E., 2015: Adaptive capacity of small-scale coffee farmers to climate change impacts in the Soconusco region of Chiapas, Mexico. *Clim. Dev.*, **7**(2), 100-109, doi:10.1080/17565529.2014.900472.
- Rumbach, A. and D. Foley, 2014: Indigenous Institutions and Their Role in Disaster Risk Reduction and Resilience: Evidence from the 2009 Tsunami in American Samoa. *Ecol. Soc.*, **19**(1), 1-10, doi:10.5751/Es-06189-190119.
- Ruml, M. et al., 2016: Response of grapevine phenology to recent temperature change and variability in the wine-producing area of Sremski Karlovci, Serbia. *J. Agric. Sci.*, **154**(2), 186-206, doi:10.1017/S0021859615000453.
- Ruoso, L. E. et al., 2015: Reading Ecosystem Services at the Local Scale through a Territorial Approach: the Case of Peri-Urban Agriculture in the Thau Lagoon, Southern France. *Ecol. Soc.*, **20**(3), art11, doi:10.5751/Es-07694-200311.
 - Rushton, J. et al., 2018: *Interactions between intensifying livestock production for food and nutrition security, and increased vulnerability to AMR and zoonoses*. CGIAR Independent Science & Partnership Council (ISPC) Secretariat, Rome.
 - Rybråten, S., M. Bjørkan, G. K. Hovelsrud and B. P. Kaltenborn, 2018: Sustainable coasts? Perceptions of change and livelihood vulnerability in Nordland, Norway. *Local Environ.*, **23**(12), 1156-1171, doi:10.1080/13549839.2018.1533931.
- Ryngaert, C., 2017: Climate Change Mitigation Techniques and International Law: Assessing the Externalities of Reforestation and Geoengineering. *Ratio Juris*, **30**(3), 273-289, doi:10.1111/raju.12154.
- Sachs, J. D. et al., 2019: Six Transformations to achieve the Sustainable Development Goals. *Nat. Sustain.*, **2**(9), 805-814, doi:10.1038/s41893-019-0352-9.
- Sae-Lim, P., A. Kause, H. A. Mulder and I. Olesen, 2017: Breeding and genetics symposium: Climate change and selective breeding in aquaculture. *J. Anim. Sci.*, **95**(4), 1801-1812, doi:10.2527/jas.2016.1066.
- Sah Akwen, N., 2017: Chapter 10 "Not Migrating After All": Young Farmers and Climate Change
 Adaptation in Cameroon. In: *Beyond Agricultural Impacts* [Zinyengere, N., T. F. Theodory, M.
 Gebreyes and C. I. Speranza (eds.)]. Academic Press, pp. 193-220. ISBN 978-0-12-812624-0.
- Sainger, M. et al., 2015: GM crops for developing world in the era of climate change: For increase of farmer's income, poverty alleviation, nutrition and health. In: *Genetic Manipulation in Plants for Mitigation of Climate Change* [P., J., S. R. and D. O. (eds.)], Springer, New Delhi.
- Sainsbury, N. C. et al., 2019: The challenges of extending climate risk insurance to fisheries. *Nat. Clim. Change*, **9**(12), 896-897, doi:10.1038/s41558-019-0645-z.

8

11

12

13

14

15

16

17

18

19

20

21

22

23

24

25

26

27

28

29

30

31

32

33

34

35

36

37

38

39

40

41

42

43

44

45

48

49

50

51

52

53

- Sainz, J. F. et al., 2019: Spatial Planning of Marine Aquaculture Under Climate Decadal Variability: A Case Study for Mussel Farms in Southern California. *Front. Mar. Sci.*, **6**(JUN), 253-253, doi:10.3389/fmars.2019.00253.
- Saki, M., M. Tarkesh Esfahani and S. Soltani, 2018: A scenario-based modeling of climate change impacts on the aboveground net primary production in rangelands of central Iran. *Environmental Earth Sciences*, 77(19), doi:10.1007/s12665-018-7864-x.
 - Sakkhamduang, J., K. Miwa and M. Mihara, 2017: Resin trees: A vital source of the Phnong people's livelihood in transition in Cambodia. *Satoyama Initiative Thematic Review*, **3**, 58.
- Sala, E. et al., 2018: The economics of fishing the high seas. *Sci Adv*, **4**(6), eaat2504, doi:10.1126/sciadv.aat2504.
 - Salack, S. et al., 2016: Global warming induced hybrid rainy seasons in the Sahel. *Environ. Res. Lett.*, **11**(10), doi:10.1088/1748-9326/11/10/104008.
 - Salack, S. et al., 2015: Crop-climate ensemble scenarios to improve risk assessment and resilience in the semi-arid regions of West Africa. *Clim. Res.*, **65**, 107-121, doi:10.3354/cr01282.
 - Salazar-Parra, C. e. a., 2015: Carbon balance, partitioning and photosynthetic acclimation in fruit-bearing grapevine (Vitis vinifera L. cv. Tempranillo) grown under simulated climate change (elevated CO2, elevated temperature and moderate drought) scenarios in temperature gradient gre. *J. Plant Physiol.*, **174**, 97-109.
 - Salazar, C., M. Jaime, Y. Figueroa and R. Fuentes, 2018: Innovation in small-scale aquaculture in Chile. *Aquacult. Econ. Manage.*, **22**(2), 151-167, doi:10.1080/13657305.2017.1409293.
 - Salick, J., Z. D. Fang and A. Byg, 2009: Eastern Himalayan alpine plant ecology, Tibetan ethnobotany, and climate change. *Glob. Environ. Change*, **19**(2), 147-155, doi:10.1016/j.gloenvcha.2009.01.008.
 - Salih, A. A. M., M. Baraibar, K. K. Mwangi and G. Artan, 2020: Climate change and locust outbreak in East Africa. *Nat. Clim. Change*, **10**(7), 584-585, doi:10.1038/s41558-020-0835-8.
 - Sambaraju, K. R., A. L. Carroll and B. H. Aukema, 2019: Multiyear weather anomalies associated with range shifts by the mountain pine beetle preceding large epidemics. *For. Ecol. Manag.*, **438**, 86-95, doi:10.1016/j.foreco.2019.02.011.
 - Samberg, L. H. et al., 2016: Subnational distribution of average farm size and smallholder contributions to global food production. *Environ. Res. Lett.*, **11**(12), doi:10.1088/1748-9326/11/12/124010.
 - Sánchez-Rodríguez, A. R. et al., 2019: Extreme flood events at higher temperatures exacerbate the loss of soil functionality and trace gas emissions in grassland. *Soil Biol. Biochem.*, **130**, 227-236, doi:10.1016/j.soilbio.2018.12.021.
 - Sanchez, A. C., P. E. Osborne and N. Haq, 2011: Climate change and the African baobab (Adansonia digitata L.): the need for better conservation strategies. *Afr. J. Ecol.*, **49**(2), 234-245, doi:10.1111/j.1365-2028.2011.01257.x.
 - Sánchez, Y., 2019: Index for the calculation of future wine areas according to climate change application to the protected designation of origin "Sierra de Salamanca" (Spain). *Ecol. Indic*.
 - Sanderman, J., T. Hengl and G. J. Fiske, 2017: Soil carbon debt of 12,000 years of human land use. *Proc Natl Acad Sci U S A*, **114**(36), 9575-9580, doi:10.1073/pnas.1706103114.
 - Sanford, G. R. et al., 2021: Perenniality and diversity drive output stability and resilience in a 26-year cropping systems experiment. *Field Crops Res.*, **263**, doi:10.1016/j.fcr.2021.108071.
 - Sango, I. and N. Godwell, 2015: Climate change trends and environmental impacts in the Makonde Communal Lands, Zimbabwe. S. Afr. J. Sci., 111(7-8), 78-83.
 - Sanogo, K. et al., 2017: Farmers' perceptions of climate change impacts on ecosystem services delivery of parklands in southern Mali. *Agroforestry Systems*, **91**(2), 345-361, doi:10.1007/s10457-016-9933-z.
- Sanogo, S. et al., 2015: Spatio-temporal characteristics of the recent rainfall recovery in West Africa. *Int. J. Climatol.*, **35**(15), 4589-4605, doi:10.1002/joc.4309.
 - Santillan, D. et al., 2019: Vineyards in transition: A global assessment of the adaptation needs of grape producing regions under climate change. *Sci. Total Environ.*, **657**, 839-852, doi:10.1016/j.scitotenv.2018.12.079.
 - Santo, R. E. et al., 2020: Considering Plant-Based Meat Substitutes and Cell-Based Meats: A Public Health and Food Systems Perspective. *Front. Sustain. Food Syst.*, **4**, doi:10.3389/fsufs.2020.00134.
 - Santo, R. E., A. Palmer and B. Kim, 2016: *Vacant Lots to Vibrant Plots: A review of the benefits and limitations of urban agriculture*. Baltimore, MD, USA, 35-35 pp.
- Santos-Fita, D., E. J. Naranjo and J. L. Rangel-Salazar, 2012: Wildlife uses and hunting patterns in rural communities of the Yucatan Peninsula, Mexico. *J Ethnobiol Ethnomed*, **8**(1), 38, doi:10.1186/1746-4269-8-38.

9

10

11

12

13

14

15

16

17

18

21

22

23

24

25

26

27

28

29

30

31

32

33

34

35

36

37

38

39

40

41

42

43

44

45

46

47

48 49

50

51

- Santos, J. A., R. Costa and H. Fraga, 2017: Climate change impacts on thermal growing conditions of main fruit species in Portugal. *Clim. Change*, **140**(2), 273-286, doi:10.1007/s10584-016-1835-6.
- Santoso, M. V. et al., 2021: A Nutrition-Sensitive Agroecology Intervention in Rural Tanzania Increases
 Children's Dietary Diversity and Household Food Security But Does Not Change Child
 Anthropometry: Results from a Cluster-Randomized Trial. *The Journal of Nutrition*,
 doi:10.1093/jn/nxab052.
- 7 SAPEA, 2020: A sustainable food system for the European Union.
 - Sara, G. et al., 2018: Predicting shifting sustainability trade-offs in marine finfish aquaculture under climate change. *Glob Chang Biol*, **24**(8), 3654-3665, doi:10.1111/gcb.14296.
 - Sarmiento Barletti, J. P., A. M. Larson, C. Hewlett and D. Delgado, 2020: Designing for engagement: A Realist Synthesis Review of how context affects the outcomes of multi-stakeholder forums on land use and/or land-use change. *World Dev.*, **127**, doi:10.1016/j.worlddev.2019.104753.
 - Saronga, N. J. et al., 2016: "I eat two meals per day" impact of climate variability on eating habits among households in Rufiji district, Tanzania: a qualitative study. *Agric. Food Secur.*, **5**(1), 14, doi:10.1186/s40066-016-0064-6.
 - Satgé, F. et al., 2019: Unraveling the impacts of droughts and agricultural intensification on the Altiplano water resources. *Agric. For. Meteorol*, **279**(April), 107710-107710, doi:10.1016/j.agrformet.2019.107710.
- Scanes, E. et al., 2020: Heatwaves alter survival of the Sydney rock oyster, Saccostrea glomerata. *Mar. Pollut. Bull.*, **158**, 111389, doi:10.1016/j.marpolbul.2020.111389.
 - Scelza, B. A., D. W. Bird and R. B. Bird, 2014: Bush tucker, shop tucker: production, consumption, and diet at an Aboriginal outstation. *Ecol Food Nutr*, **53**(1), 98-117, doi:10.1080/03670244.2013.772513.
 - Schaefer, A. M., M. D. Hanisak, M. McFarland and J. M. Sullivan, 2019: Integrated observing systems: An approach to studying harmful algal blooms in south Florida. *Journal of Operational Oceanography*, **12**(sup2), S187-S198, doi:10.1080/1755876x.2019.1606879.
 - Schafleitner, R., 2016: Adaptation Of Potato (Solanum Tuberosum) and Tomato (S. Lycopersicum) to Climate Change. In: *Applied Mathematics and Omics to Assess Crop Genetic Resources for Climate Change Adaptive Traits*. CRC Press. ISBN 9781315369006.
 - Schartup, A. T. et al., 2019: Climate change and overfishing increase neurotoxicant in marine predators. *Nature*, **572**(7771), 648-650, doi:10.1038/s41586-019-1468-9.
 - Schauberger, B., S. Rolinski, S. Schaphoff and C. Müller, 2019a: Global historical soybean and wheat yield loss estimates from ozone pollutino considering water and temperature as modifying effects. *Agric. For. Meteorol*, **265**, 1-15.
 - Schauberger, G. et al., 2019b: Global warming impact on confined livestock in buildings: efficacy of adaptation measures to reduce heat stress for growing-fattening pigs. *Clim. Change*, **156**(4), 567-587, doi:10.1007/s10584-019-02525-3.
 - Scheben, A., Y. Yuan and D. Edwards, 2016: Advances in genomics for adapting crops to climate change. *Current Plant Biology*, **6**, 2-10, doi:10.1016/j.cpb.2016.09.001.
 - Scheelbeek, P. F. D. et al., 2018: Effect of environmental changes on vegetable and legume yields and nutritional quality. *Proc Natl Acad Sci U S A*, **115**(26), 6804-6809, doi:10.1073/pnas.1800442115.
 - Scheidel, A. and C. Work, 2018: Forest plantations and climate change discourses: New powers of 'green' grabbing in Cambodia. *Land Use Policy*, 77, 9-18, doi:10.1016/j.landusepol.2018.04.057.
 - Schelhaas, M.-J. et al., 2015: Alternative forest management strategies to account for climate change-induced productivity and species suitability changes in Europe. *Reg. Environ. Change*, **15**(8), 1581-1594, doi:10.1007/s10113-015-0788-z.
 - Schewe, J. et al., 2019: State-of-the-art global models underestimate impacts from climate extremes. *Nat Commun*, **10**(1), 1005, doi:10.1038/s41467-019-08745-6.
 - Schipanski, M. E. et al., 2016: Realizing Resilient Food Systems. *Bioscience*, **66**(7), 600-610, doi:10.1093/biosci/biw052.
 - Schirpke, U., A. Alizinger, G. Leitinger and E. Tasser, 2019: Change from agricultural to touristic use: Effects on the aesthetic value of landscapes over the last 150 years. *Landscape Urban Plann.*, **187**, 23-35, doi:10.1016/j.landurbplan.2019.03.004.
- Schleicher, J. et al., 2019: Protecting half of the planet could directly affect over one billion people. *Nat. Sustain.*, **2**(12), 1094-1096, doi:10.1038/s41893-019-0423-y.
- Schmidt, L. M. et al., 2019: The Biorefinery Approach. [Kaltschmitt, M. (ed.)]. Springer New York, New York, NY, pp. 1383-1412. ISBN 978-1-4939-7813-7.

5

6

7

8

9

10

11

12

13

14

15

16

17

18

21

22

23

24

25

29

30 31

32

33

34

35

36

37

38

39

40

41

42

43

46

47

- Schmidt, M. and O. Pearson, 2016: Pastoral livelihoods under pressure: Ecological, political and socioeconomic transitions in Afar (Ethiopia). *J. Arid Environ.*, **124**, 22-30, doi:10.1016/j.jaridenv.2015.07.003.
 - Schnurr, M., 2019: *Africa's gene revolution: Genetically modified crops and the future of african agriculture*. McGill-Queen's University Press.
 - Schoneveld, G. C., 2017: Host country governance and the African land rush: 7 reasons why large-scale farmland investments fail to contribute to sustainable development. *Geoforum*, **83**, 119-132, doi:10.1016/j.geoforum.2016.12.007.
 - Schott, S. et al., 2020: Operationalizing knowledge coevolution: towards a sustainable fishery for Nunavummiut. *Arctic Science*, **6**(3), 208-228, doi:10.1139/as-2019-0011.
 - Schreyer, F., C. Bunn and F. Castro-Llanos, 2018: The economic case for climate action in West-African cocoa production. Adapting cocoa production in Ghana to climate change is a smart investment. Inaction will result in income losses to farmers and the economy.
 - Schroeder, H. and N. C. Gonzalez, 2019: Bridging knowledge divides: The case of indigenous ontologies of territoriality and REDD. *For Policy Econ*, **100**, 198-206, doi:10.1016/j.forpol.2018.12.010.
 - Schroth, G. et al., 2015: Winner or loser of climate change? A modeling study of current and future climatic suitability of Arabica coffee in Indonesia. *Reg. Environ. Change*, **15**(7), 1473-1482, doi:10.1007/s10113-014-0713-x.
- Schroth, G. et al., 2016: Vulnerability to climate change of cocoa in West Africa: Patterns, opportunities and limits to adaptation. *Sci. Total Environ.*, **556**, 231-241, doi:10.1016/j.scitotenv.2016.03.024.
 - Schuldt, B. et al., 2020: A first assessment of the impact of the extreme 2018 summer drought on Central European forests. *Basic Appl. Ecol.*, **45**, 86-103, doi:10.1016/j.baae.2020.04.003.
 - Schulte, L. A. et al., 2017: Prairie strips improve biodiversity and the delivery of multiple ecosystem services from corn-soybean croplands. *Proc Natl Acad Sci U S A*, **114**(42), 11247-11252, doi:10.1073/pnas.1620229114.
- Schultz, H. R. and G. V. Jones, 2010: This article was downloaded by: [Schultz, Hans] Climate Change and Viticulture: Research Needs for Facing the Future.(June 2014), doi:10.1080/09571264.2010.530098.
 - Schulze-Sylvester, M. and A. Reineke, 2019: Elevated CO2 levels impact fitness traits of vine mealybug (Planococcus ficus Signoret), but not its parasitoid Leptomastix dactylopii Howard. *Agronomy*, **9**, 326.
 - Schwendenmann, L. et al., 2010: Effects of an experimental drought on the functioning of a cacao agroforestry system, Sulawesi, Indonesia. *Global Change Biol.*, **16**(5), 1515-1530, doi:10.1111/j.1365-2486,2009.02034.x.
 - Scoville-Simonds, M., H. Jamali and M. Hufty, 2020: The Hazards of Mainstreaming: Climate change adaptation politics in three dimensions. *World Dev.*, **125**, 104683, doi:10.1016/j.worlddev.2019.104683.
 - Scurrah, M., R. Ccanto and M. Bonierbale, 2019: Participatory varietal selection in the Andes; Farmer involvement in selecting potatoes with traits from wild relatives. In: *Farmers and Plant Breeding* [Westengen, O. T. and T. Winge (eds.)]. Routledge, London. ISBN 9780429507335.
 - Searchinger T, B. M., Campbell B, Carter R, Thornton P., 2019b: Food security and livelihoods of small-scale producers. In: *Adapt Now: A Global Call for Leadership on Climate Resilience*. GCA, Rotterdam.
- Searchinger, T. et al., 2019: *Creating a Sustainable Food Future*. World Resources Institute, Washington, DC, 556-556 pp.
 - Searchinger, T., Waite, R., Hanson, C., Ranganathan, J., Dumas, P., & Matthews, E, 2019a: *Creating a sustainable food future: a menu of solutions to feed nearly 10 billion people by 2050*. World Resources Institute. Available at: https://wrr-food.wri.org/.
- Searchinger, T. D., S. Wirsenius, T. Beringer and P. Dumas, 2018: Assessing the efficiency of changes in land use for mitigating climate change. *Nature*, **564**(7735), 249-253, doi:10.1038/s41586-018-0757-z.
- Secretan, P. A. D. et al., 2007: Guidelines to meet insurance and other risk management needs in developing aquaculture in Asia. In: *FAO Fisheries Technical Paper*. FAO, Rome, pp. 53-78.
- Seddon, N. et al., 2020: Understanding the value and limits of nature-based solutions to climate change and other global challenges. *Philos Trans R Soc Lond B Biol Sci*, **375**(1794), 20190120, doi:10.1098/rstb.2019.0120.

8

9

10

11

12

13

14

15

16

17

20

21

22

23

24

25

31

32

33

34

35

36

37

38

39

40 41

47

48

- Segnon, A., 2019: Exploring agrobiodiversity-based climate change adaptation in semi-arid areas of West Africa: a case study in Mali. University of Ghana, Accra, Ghana.
- Segnon, A. C., E. G. Achigan-Dako, O. G. Gaoue and A. Ahanchede, 2015: Farmer's Knowledge and Perception of Diversified Farming Systems in Sub-Humid and Semi-Arid Areas in Benin. *Sustainability*, 7(6), 6573-6592, doi:10.3390/su7066573.
- 6 Seidel, P., 2014: Extreme weather and plant pests: extreme knowledge gap. Gesunde Pflanzen, 66, 93-101.
 - Seidl, R. et al., 2016: The sensitivity of current and future forest managers to climate-induced changes in ecological processes. *Ambio*, **45**(4), 430-441, doi:10.1007/s13280-015-0737-6.
 - Seidl, R., K. Albrich, D. Thom and W. Rammer, 2018: Harnessing landscape heterogeneity for managing future disturbance risks in forest ecosystems. *J Environ Manage*, **209**, 46-56, doi:10.1016/j.jenvman.2017.12.014.
 - Seidl, R. et al., 2020: Globally consistent climate sensitivity of natural disturbances across boreal and temperate forest ecosystems. *Ecography*, **43**(7), 967-978, doi:10.1111/ecog.04995.
 - Sejian, V. et al., 2018: Review: Adaptation of animals to heat stress. *Animal*, **12**(s2), s431-s444, doi:10.1017/S1751731118001945.
 - Sekine, Y., 2021: Emerging 'agrarian climate justice' struggles in Myanmar. *J. Peasant Stud.*, doi:10.1080/03066150.2020.1839054.
- Selby, J., 2019: Climate change and the Syrian civil war, Part II: The Jazira's agrarian crisis. *Geoforum*, **101**, 260-274, doi:10.1016/j.geoforum.2018.06.010.
 - Sellberg, M. M., A. V. Norström, G. D. Peterson and L. J. Gordon, 2020: Using local initiatives to envision sustainable and resilient food systems in the Stockholm city-region. *Glob. Food Secur.*, **24**, 100334-100334, doi:10.1016/j.gfs.2019.100334.
 - Selmar, D. and M. Kleinwachter, 2013: Influencing the product quality by deliberately applying drought stress during the cultivation of medicinal plants. *Industrial Crops and Products*, **42**, 558-566, doi:10.1016/j.indcrop.2012.06.020.
- Semenza, J. C. and J. E. Suk, 2018: Vector-borne diseases and climate change: a European perspective. *FEMS Microbiol. Lett.*, **365**(2), doi:10.1093/femsle/fnx244.
- Senapati, S. and V. Gupta, 2017: Vulnerability to Climate Change. In: *Natural Resources Management*, pp. 1393-1416. ISBN 9781522508038
- 30 9781522508045.
 - Sendzimir, J., C. P. Reij and P. Magnuszewski, 2011: Rebuilding Resilience in the Sahel: Regreening in the Maradi and Zinder Regions of Niger. *Ecol. Soc.*, **16**(3), doi:10.5751/Es-04198-160301.
 - Seneviratne, S. I. et al., 2021: Weather and Climate Extreme Events in a Changing Climate. In: Climate Change 2021: The Physical Science Basis. Contribution of Working Group I to the Sixth Assessment Report of the Intergovernmental Panel on Climate Change [Masson-Delmotte, V., P. Zhai, A. Pirani, S. L. Connors, C. Péan, S. Berger, N. Caud, Y. Chen, L. Goldfarb, M. I. Gomis, M. Huang, K. Leitzell, E. Lonnoy, J. B. R. Matthews, T. K. Maycock, T. Waterfield, O. Yelekçi, R. Yu and B. Zhou (eds.)]. Cambridge University Press.
 - Senf, C., J. Müller and R. Seidl, 2019: Post-disturbance recovery of forest cover and tree height differ with management in Central Europe. *Landsc. Ecol.*, **34**(12), 2837-2850, doi:10.1007/s10980-019-00921-9.
- Serrasolses, G. et al., 2016: A Matter of taste: local explanations for the consumption of wild food pants in the Catalan pyrenees and the Balearic islands. *Econ. Bot.*, **70**(2), 176-189, doi:10.1007/s12231-016-9343-1.
- Settele, J., J. Bishop and S. G. Potts, 2016: Climate change impacts on pollination. *Nat Plants*, **2**(7), 16092, doi:10.1038/nplants.2016.92.
 - Settele, J. et al., 2014: Terrestrial and inland water systems. *Climate Change 2014: Impacts, Adaptation, and Vulnerability, Pt A: Global and Sectoral Aspects*, 271-359, doi:10.1017/CBO9781107415379.009.
 - Seufert, V. and N. Ramakutty, 2017: Many shades of gray The context-dependent performance of organic agriculture. *Science Advances*, **3**(e1602638).
- agriculture. Science Advances, **3**(e1602638).

 Seymour, F. and N. L. Harris, 2019: Reducing tropical deforestation. Science, **365**(6455), 756-757, doi:10.1126/science.aax8546.
- Shackleton, R., C. Shackleton, S. Shackleton and J. Gambiza, 2013: Deagrarianisation and forest revegetation in a biodiversity hotspot on the Wild Coast, South Africa. *PLoS One*, **8**(10), e76939, doi:10.1371/journal.pone.0076939.

12

13

16

17

18

24

25

26

27

28

29

30

31

32

33

34

35

36

37

38

39

40

41

42

43

44

45

46

- Shaffer, L. J., 2014: Making sense of local climate change in rural Tanzania through knowledge coproduction. *Journal of Ethnobiology*, **34**(3), 315-334, doi:10.2993/0278-0771-34.3.315.
- Shaffril, H. A. M., A. Abu Samah and J. L. D'Silva, 2017: Climate change: Social adaptation strategies for fishermen. *Mar. Policy*, **81**, 256-261, doi:10.1016/j.marpol.2017.03.031.
- Shaffril, H. A. M., S. E. Krauss and S. F. Samsuddin, 2018: A systematic review on Asian's farmers' adaptation practices towards climate change. *Sci. Total Environ.*, **644**, 683-695, doi:10.1016/j.scitotenv.2018.06.349.
- Shakhramanyan, N. G., U. A. Schneider and B. A. McCarl, 2013: US agricultural sector analysis on pesticide externalities the impact of climate change and a Pigovian tax. *Clim. Change*, **117**(4), 711-723, doi:10.1007/s10584-012-0585-3.
 - Shannak, S. d., D. Mabrey and M. Vittorio, 2018: Moving from theory to practice in the water–energy–food nexus: An evaluation of existing models and frameworks. *Water-Energy Nexus*, **1**(1), 17-25, doi:10.1016/j.wen.2018.04.001.
- Sharma, J. et al., 2017: Vulnerability of Forests in India: A National Scale Assessment. *Environ Manage*, **60**(3), 544-553, doi:10.1007/s00267-017-0894-4.
 - Sharps, K. et al., 2020: Yield Constraint Score (YCS) for the effect of five crop stresses on global production of four staple food crops, NERC Environmental Information Data Centre. Available at: https://doi.org/10.5285/d347ed22-2b57-4dce-88e3-31a4d00d4358.
- Shayegh, S., V. Manoussi and S. Dasgupta, 2020: Climate change and development in South Africa: the impact of rising temperatures on economic productivity and labour availability. *Clim. Dev.*, 1-11, doi:10.1080/17565529.2020.1857675.
- Sheahan, M. and C. B. Barrett, 2017: Review: Food loss and waste in Sub-Saharan Africa. *Food Policy*, **70**, 1-12, doi:10.1016/j.foodpol.2017.03.012.
 - Shen, T., H. Yu and Y. Z. Wang, 2021: Assessing the impacts of climate change and habitat suitability on the distribution and quality of medicinal plant using multiple information integration: Take Gentiana rigescens as an example. *Ecol. Indic.*, **123**, 107376, doi:10.1016/j.ecolind.2021.107376.
 - Shen, Y. L. and X. G. Liu, 2015: Phenological changes of corn and soybeans over U.S. by bayesian change-point model. *Sustainability*, 7(6), 6781-6803, doi:10.3390/su7066781.
 - Shepherd, C. J., O. Monroig and D. R. Tocher, 2017: Future availability of raw materials for salmon feeds and supply chain implications: The case of Scottish farmed salmon. *Aquaculture*, **467**, 49-62, doi:10.1016/j.aquaculture.2016.08.021.
 - Shete, M. and M. Rutten, 2015: Impacts of large-scale farming on local communities' food security and income levels Empirical evidence from Oromia Region, Ethiopia. *Land Use Policy*, **47**, 282-292, doi:10.1016/j.landusepol.2015.01.034.
 - Shi, W. et al., 2016: Ocean acidification increases cadmium accumulation in marine bivalves: a potential threat to seafood safety. *Sci Rep*, **6**, 20197, doi:10.1038/srep20197.
 - Shiferaw, B. et al., 2014: Managing vulnerability to drought and enhancing livelihood resilience in sub-Saharan Africa: Technological, institutional and policy options. *Weather Clim. Extrem.*, **3**, 67-79, doi:10.1016/j.wace.2014.04.004.
 - Shimoda, S., H. Kanno and T. Hirota, 2018: Time series analysis of temperature and rainfall-based weather aggregation reveals significant correlations between climate turning points and potato (Solanum tuberosum L) yield trends in Japan. *Agric. For. Meteorol*, **263**, 147-155, doi:10.1016/j.agrformet.2018.08.005.
 - Shindell, D., G. Faluvegi, P. Kasibhatla and R. Van Dingenen, 2019: Spatial patterns of crop yield change by emitted pollutant. *Earths Future*, 7(2), 101-112, doi:10.1029/2018EF001030.
 - Shindell, D. T., 2016: Crop yield changes induced by emissions of individual climate-altering pollutants. *Earths Future*, **4**(8), 373-380, doi:10.1002/2016ef000377.
- Shukla, R. et al., 2019: Climate change perception: an analysis of climate change and risk perceptions among farmer types of Indian Western Himalayas. *Clim. Change*, **152**(1), 103-119, doi:10.1007/s10584-018-2314-z.
- Sibhatu, K. T. and M. Qaim, 2018: Review: Meta-analysis of the association between production diversity, diets, and nutrition in smallholder farm households. *Food Policy*, 77, 1-18, doi:10.1016/j.foodpol.2018.04.013.
- Sida, T. S., F. Baudron, H. Kim and K. E. Giller, 2018: Climate-smart agroforestry: Faidherbia albida trees buffer wheat against climatic extremes in the Central Rift Valley of Ethiopia. *Agric. For. Meteorol*, 248, 339-347, doi:10.1016/j.agrformet.2017.10.013.

5

6

7

8

9

10

11

12

13

14

15

16

17

20

21

22

23

24

25

26

27

28

29

30

31

32

33

34

35

36

37

38

39

40

41

42

43

44

- Siegner, A., J. Sowerwine and C. Acey, 2018: Does Urban Agriculture Improve Food Security? Examining the Nexus of Food Access and Distribution of Urban Produced Foods in the United States: A Systematic Review. *Sustainability*, **10**(9), 8-12, doi:10.3390/su10092988.
 - Silanikove, N. and N. Koluman, 2015: Impact of climate change on the dairy industry in temperate zones: Predications on the overall negative impact and on the positive role of dairy goats in adaptation to earth warming. *Small Rumin. Res.*, **123**(1), 27-34, doi:10.1016/j.smallrumres.2014.11.005.
 - Silas, M. O. et al., 2020: Adaptive capacity and coping strategies of small-scale coastal fisheries to declining fish catches: Insights from Tanzanian communities. *Environ. Sci. Policy*, **108**, 67-76, doi:10.1016/j.envsci.2020.03.012.
 - Silva, J. G. et al., 2020: Are medicinal plants an alternative to the use of synthetic pharmaceuticals in animal healthcare in the Brazilian semi-arid? *Ethnobotany Research and Applications*, **19**, 1-20.
 - Silwal, P., L. Roberts, H. G. Rennie and M. J. Lexer, 2019: Adapting to climate change: an assessment of local adaptation planning processes in forest-based communities in Nepal. *Clim. Dev.*, **11**(10), 886-898, doi:10.1080/17565529.2019.1586634.
 - Simelton, E., B. V. Dam and D. Catacutan, 2015: Trees and agroforestry for coping with extreme weather events: experiences from northern and central Viet Nam. *Agroforestry Systems*, **89**(6), 1065-1082, doi:10.1007/s10457-015-9835-5.
- Sinclair, F. et al., 2019: *The Contribution of Agroecological Approaches to Realizing Climate-Resilient Agriculture*. Available at: www.gca.org.
 - Singano, C. D. et al., 2020: What does global warming mean for stored-grain protection? Options for Prostephanus truncatus (Horn) control at increased temperatures. *J. Stored Prod. Res.*, **85**, 101532-101532, doi:10.1016/j.jspr.2019.101532.
 - Singh, C., 2018: Is participatory watershed development building local adaptive capacity? Findings from a case study in Rajasthan, India. *Environ. Dev.*, **25**, 43-58, doi:10.1016/j.envdev.2017.11.004.
 - Singh, C. and R. Basu, 2020: Moving in and out of vulnerability: Interrogating migration as an adaptation strategy along a rural-urban continuum in India. *Geogr. J.*, **186**(1), 87-102, doi:10.1111/geoj.12328.
 - Singh, G. G., N. Hilmi and J. R. a. Bernhardt, 2019: Climate impacts on the ocean are making the Sustainable Development Goals a moving target travelling away from us. *People and Nature*, **1**(3), 317--330, doi:10.1002/pan3.26.
 - Singh, K. et al., 2017: Mapping regional risks from climate change for rainfed rice cultivation in India. *Agric Syst*, **156**, 76-84, doi:10.1016/j.agsy.2017.05.009.
 - Singh, P. K. and H. Chudasama, 2021: Pathways for climate change adaptations in arid and semi-arid regions. *J. Clean. Prod.*, **284**, 124744-124744, doi:10.1016/J.JCLEPRO.2020.124744.
 - Singh, R. B., 2000: Environmental consequences of agricultural development: a case study from the Green Revolution state of Haryana, India. *Agric. Ecosyst. Environ.*, **82**(1-3), 97-103, doi:10.1016/S0167-8809(00)00219-X.
 - Singh, R. P. et al., 2020: Varietal replacement rate: Prospects and challenges for global food security. *Global Food Security-Agriculture Policy Economics and Environment*, **25**, doi:10.1016/j.gfs.2019.100324.
 - Sissoko, K. e. a., 2011: Agriculture, livelihoods and climate change in teh West African Sahel. *Reg. Environ. Change*, **11**, 119-125.
 - Sita, K. et al., 2017: Food Legumes and Rising Temperatures: Effects, Adaptive Functional Mechanisms Specific to Reproductive Growth Stage and Strategies to Improve Heat Tolerance. *Front Plant Sci*, **8**, 1658, doi:10.3389/fpls.2017.01658.
 - Skibiel, A. L. et al., 2018: In Utero Heat Stress Alters the Offspring Epigenome. *Sci Rep*, **8**(1), 14609, doi:10.1038/s41598-018-32975-1.
- Slenning, B. D., 2010: Global climate change and implications for disease emergence. *Vet. Pathol.*, **47**(1), 28-33, doi:10.1177/0300985809354465.
- Sloat, L. L. et al., 2018: Increasing importance of precipitation variability on global livestock grazing lands.

 Nat. Clim. Change, **8**(3), 214-+, doi:10.1038/s41558-018-0081-5.
- Smalås, A. et al., 2019: Climate warming is predicted to enhance the negative effects of harvesting on high latitude lake fish. *J. Appl. Ecol.*, **57**(2), 270-282, doi:10.1111/1365-2664.13535.
- Smale, D. A. et al., 2019: Marine heatwaves threaten global biodiversity and the provision of ecosystem services. *Nat. Clim. Change*, **9**(4), 306-+, doi:10.1038/s41558-019-0412-1.
- Small, G. E., R. McDougall and G. S. Metson, 2019: Would a sustainable city be self-sufficient in food production? *International Journal of Design & Nature and Ecodynamics*, **14**(3), 178-194, doi:10.2495/dne-v14-n3-178-194.

13

14

15

16

21

22

23

27

28

29

30

31

35

36

37

38

39

40

41

51

- Smith, E. et al., 2019a: Contribution of wild foods to diet, food security, and cultural values amidst climate 1 change. Journal of Agriculture Food Systems and Community Development, 9(B), 191-214, 2 doi:10.5304/jafscd.2019.09B.011. 3
- Smith, L. C. and L. Haddad, 2015: Reducing Child Undernutrition: Past Drivers and Priorities for the Post-4 MDG Era. World Dev., **68**, 180-204, doi:10.1016/j.worlddev.2014.11.014. 5
- Smith, L. G., G. J. D. Kirk, P. J. Jones and A. G. Williams, 2019b: The greenhouse gas impacts of converting 6 food production in England and Wales to organic methods. *Nat Commun.* **10**(1), 4641, 7 doi:10.1038/s41467-019-12622-7. 8
- Smith, M. E. and S. Bernard, 2020: Satellite Ocean Color Based Harmful Algal Bloom Indicators for 9 Aquaculture Decision Support in the Southern Benguela. Front. Mar. Sci., 7, 10 doi:10.3389/fmars.2020.00061. 11
 - Smith, M. R. and S. S. Myers, 2018: Impact of anthropogenic CO2 emissions on global human nutrition. Nat. Clim. Change, 8(9), 834-+, doi:10.1038/s41558-018-0253-3.
 - Smith, P. et al., 2020a: Which practices co-deliver food security, climate change mitigation and adaptation, and combat land degradation and desertification? Glob Chang Biol, 26(3), 1532-1575, doi:10.1111/gcb.14878.
- Smith, P. et al., 2019c: IPCC SRCCL Chapter 6: Interlinkages between Desertification, Land Degradation, 17 Food Security and GHG fluxes: synergies, trade-offs and Integrated Response Options. In: Climate 18 Change and Land: an IPCC special report on climate change, desertification, land degradation, 19 sustainable land management, food security, and greenhouse gas fluxes in terrestrial ecosystems. 20
 - Smith, P. et al., 2018: Impacts on terrestrial biodiversity of moving from a 2 C to a 1.5 C target. Philosophical Transactions of the Royal Society A: Mathematical, Physical and Engineering Sciences, 376(2119), 20160456.
- Smith, R. A. J. and K. Rhiney, 2016: Climate (in)justice, vulnerability and livelihoods in the Caribbean: The 24 case of the indigenous Caribs in northeastern St. Vincent. Geoforum, 73, 22-31, 25 doi:10.1016/j.geoforum.2015.11.008. 26
 - Smith, S. D. et al., 2000: Elevated CO2 increases productivity and invasive species success in an arid ecosystem. Nature, 408(6808), 79-82, doi:10.1038/35040544.
 - Smith, W. et al., 2020b: Towards an improved methodology for modelling climate change impacts on cropping systems in cool climates. Sci. Total Environ., 728, 138845, doi:10.1016/j.scitotenv.2020.138845.
- Snapp, S. S., C. M. Cox and B. G. Peter, 2019: Multipurpose legumes for smallholders in sub-Saharan 32 Africa: Identification of promising 'scale out' options. Global Food Security-Agriculture Policy 33 Economics and Environment, 23, 22-32, doi:10.1016/j.gfs.2019.03.002. 34
 - Snapp, S. S. et al., 2021; Agroecology and climate change rapid evidence review: Performance of agroecological approaches in low- and middle- income countries. Wageningen, The Netherlands, 63-63 pp.
 - Sohn, J. A., S. Saha and J. Bauhus, 2016: Potential of forest thinning to mitigate drought stress: A metaanalysis. For. Ecol. Manag., 380, 261-273, doi:10.1016/j.foreco.2016.07.046.
 - Sohngen, B., R. Mendelsohn and R. Sedjo, 2001: A global model of climate change impacts on timber markets. J. Agric. Resour. Econ., 26(2), 326-343.
- Solecki, W., M. Pelling and M. Garschagen, 2017: Transitions between risk management regimes in cities. 42 Ecol. Soc., 22. Sommerfeld, A. et al., 2018: Patterns and drivers of recent disturbances across the temperate forest biome. 43
- 44 Nat. Commun., 9. 45
- Sonenshine, D. E., 2018: Range Expansion of Tick Disease Vectors in North America: Implications for 46 Spread of Tick-Borne Disease. Int J Environ Res Public Health, 15(3), 478, 47 doi:10.3390/ijerph15030478. 48
- Song, Y. et al., 2019: A 20-year journey: Participatory breeding of maize in South-West China. [Westengen, 49 O. T. and T. Winge (eds.)]. Routledge, London and New York, pp. 119-134. 50
 - Sonwa, D. J. et al., 2017a: Drivers of climate risk in African agriculture. Clim. Dev., 9(5), 383-398, doi:10.1080/17565529.2016.1167659.
- Sonwa, D. J. et al., 2017b: Structure and composition of cocoa agroforests in the humid forest zone of 53 Southern Cameroon. Agroforestry Systems, 91(3), 451-470, doi:10.1007/s10457-016-9942-y. 54
- Sorensen, N. N., A. D. Lassen, H. Loje and I. Tetens, 2015: The Danish Organic Action Plan 2020: 55 assessment method and baseline status of organic procurement in public kitchens. Public Health 56 Nutr, 18(13), 2350-2357, doi:10.1017/S1368980015001421. 57

- Soroye, P., T. Newbold and J. Kerr, 2020: Climate change contributes to widespread declines among bumble bees across continents. *Science*, **367**(6478), 685-688, doi:10.1126/science.aax8591.
- Sotelo, S. et al., 2020: Pronosticos AClimateColombia: A system for the provision of information for climate risk reduction in Colombia. *Comput. Electron. Agric.*, **174**, doi:10.1016/j.compag.2020.105486.
 - Soto, D. et al., 2019: Salmon farming vulnerability to climate change in southern Chile: understanding the biophysical, socioeconomic and governance links. *Rev. Aquac.*, **11**(2), 354-374, doi:10.1111/raq.12336.
 - Soto, D. et al., 2021: Scientific warnings could help to reduce farmed salmon mortality due to harmful algal blooms. *Mar. Policy*, **132**, 104705, doi:10.1016/j.marpol.2021.104705.
 - Soto, D. et al., 2018: Chapter 21: Climate change and aquaculture: vulnerability and adaptation options. In: *Impacts of climate change on fisheries and aquaculture: synthesis of current knowledge, adaptation and mitigation options.* [Barange, M., T. Bahri, M. C. M. Beveridge, K. L. Cochrane, S. Funge-Smith and F. Poulain (eds.)]. FAO, Rome pp. 465-490.
 - Soto Golcher, C. and I. J. Visseren-Hamakers, 2018: Framing and integration in the global forest, agriculture and climate change nexus. *Environment and Planning C: Politics and Space*, **36**(8), 1415-1436, doi:10.1177/2399654418788566.
 - Soumya, K. V., C. M. Shackleton and S. R. Setty, 2019: Impacts of gum-resin harvest and Lantana camara invasion on the population structure and dynamics of Boswellia serrata in the Western Ghats, India. *For. Ecol. Manag.*, **453**, 117618, doi:10.1016/j.foreco.2019.117618.
 - Sousa-Silva, R. et al., 2016: Adaptation of forest management to climate change as perceived by forest owners and managers in Belgium. *For. Ecosyst.*, **3**(1), 22, doi:10.1186/s40663-016-0082-7.
 - Sousa-Silva, R. et al., 2018: Adapting forest management to climate change in Europe: Linking perceptions to adaptive responses. *For Policy Econ*, **90**, 22-30, doi:10.1016/j.forpol.2018.01.004.
 - Souther, S. and J. B. McGraw, 2014: Synergistic effects of climate change and harvest on extinction risk of American ginseng. *Ecol. Appl.*, **24**(6), 1463-1477, doi:10.1890/13-0653.1.
 - Sovacool, B. K., 2021: Who are the victims of low-carbon transitions? Towards a political ecology of climate change mitigation. *Energy Research & Social Science*, **73**, 101916, doi:10.1016/j.erss.2021.101916.
 - Sovacool, B. K., B. O. Linner and M. E. Goodsite, 2015: COMMENTARY: The political economy of climate adaptation. *Nat. Clim. Change*, **5**(7), 616-618, doi:10.1038/nclimate2665.
 - Sowman, M. and S. Raemaekers, 2018: Socio-ecological vulnerability assessment in coastal communities in the BCLME region. *J. Mar. Syst.*, **188**, 160-171, doi:10.1016/j.jmarsys.2018.01.008.
 - Specht, K. et al., 2019: How Will We Eat and Produce in the Cities of the Future? From Edible Insects to Vertical Farming—A Study on the Perception and Acceptability of New Approaches. *Sustainability*, **11**(16), 1-22, doi:10.3390/su11164315.
 - Spellman, K. V. and N. Y. Swenson, 2012: Assessing the vulnerability of Western Alaska ecosystems and subsistence resources to nonnative plant invasion. *Report for University of Alaska Fairbanks Contribution to Western Alaska LCC Cooperative Project*, **23**.
 - Spijkers, J. and W. J. Boonstra, 2017: Environmental change and social conflict: the northeast Atlantic mackerel dispute. *Reg. Environ. Change*, **17**(6), 1835-1851, doi:10.1007/s10113-017-1150-4.
 - Spijkers, J. et al., 2018: Marine fisheries and future ocean conflict. *Fish Fish.*, **19**(5), 798-806, doi:10.1111/faf.12291.
 - Spires, M., S. Shackleton and G. Cundill, 2014: Barriers to implementing planned community-based adaptation in developing countries: a systematic literature review. *Clim. Dev.*, **6**(3), 277-287, doi:10.1080/17565529.2014.886995.
 - Springmann, M. et al., 2018: Options for keeping the food system within environmental limits. *Nature*, **562**(7728), 519-525, doi:10.1038/s41586-018-0594-0.
 - Springmann, M. et al., 2016: Global and regional health effects of future food production under climate change: a modelling study. *Lancet*, **387**(10031), 1937-1946, doi:10.1016/S0140-6736(15)01156-3.
 - Srivastava, P., R. Singh, S. Tripathi and A. S. Raghubanshi, 2016: An urgent need for sustainable thinking in agriculture An Indian scenario. *Ecol. Indic.*, **67**, 611-622, doi:10.1016/j.ecolind.2016.03.015.
 - Ssegane, H. and M. C. Negri, 2016: An Integrated Landscape Designed for Commodity and Bioenergy Crops for a Tile-Drained Agricultural Watershed. *Journal of Environmental Quality*, **45**(5), 1588-1596, doi:10.2134/jeq2015.10.0518.
- Ssegane, H., M. C. Negri, J. Quinn and M. Urgun-Demirtas, 2015: Multifunctional landscapes: Site characterization and field-scale design to incorporate biomass production into an agricultural system. *Biomass Bioenergy*, **80**, 179-190, doi:10.1016/j.biombioe.2015.04.012.

9

10

11

12

21

22

23

24

25

26

27

28

29

30

31

32

33

34

40

41

42

44

45

46

47

48

49

55

- Stanimirova, R. et al., 2019: Sensitivity of Global Pasturelands to Climate Variation. *Earths Future*, 7(12), 1353-1366, doi:10.1029/2019ef001316.
- Stark, F. et al., 2018: Crop-livestock integration determines the agroecological performance of mixed farming systems in Latino-Caribbean farms. *Agron. Sustain. Dev.*, **38**(1), 4-4, doi:10.1007/s13593-017-0479-x.
- Stefan, L. et al., 2021: Positive Effects of Crop Diversity on Productivity Driven by Changes in Soil Microbial Composition. *Frontiers in Microbiology*, **12**, 808-808.
 - Steffen, W. et al., 2015: Sustainability. Planetary boundaries: guiding human development on a changing planet. *Science*, **347**(6223), 1259855, doi:10.1126/science.1259855.
 - Stehfest, K. M. et al., 2017: Response of Atlantic salmon Salmo salar to temperature and dissolved oxygen extremes established using animal-borne environmental sensors. *Sci Rep*, 7(1), 4545, doi:10.1038/s41598-017-04806-2.
- Steiner A, A. G., Andersen I, Bomba K, Bonilla JP, Campbell A, Dongyu Q, Echeverria R, Gandhi R,
 Hedegaard C, Holdorf D, Ishii N, Quinn K, Ruter B, Sunga I, Sukhdev P, Verghese S, Voegele J,
 Winters P, Campbell B, Dinesh D, Huyer S, Jarvis A, Loboguerrero Rodriguez AM, Millan A,
 Thornton P, Wollenberg L, Zebiak S., 2020: *Actions to transform food systems under climate*change. CGIAR Research Program on Climate Change, Agriculture and Food Security (CCAFS),
 Wageningen, The Netherlands.
- Stemkovski, M. et al., 2020: Bee phenology is predicted by climatic variation and functional traits. *Ecol. Lett.*, **23**(11), 1589-1598, doi:10.1111/ele.13583.
 - Stephen, K., 2018: Societal Impacts of a Rapidly Changing Arctic. *Curr. Clim. Change Rep.*, **4**(3), 223-237, doi:10.1007/s40641-018-0106-1.
 - Stevens-Rumann, C. S. and P. Morgan, 2019: Tree regeneration following wildfires in the western US: a review. *Fire Ecology*, **15**(1), doi:10.1186/s42408-019-0032-1.
 - Steward, P. R., C. Thierfelder, A. J. Dougill and I. Ligowe, 2019: Conservation agriculture enhances resistance of maize to climate stress in a Malawian medium-term trial. *Agriculture, Ecosystems & Environment*, 277, 95-104, doi:10.1016/J.AGEE.2018.07.009.
 - Stewart-Koster, B. et al., 2017: Expert based model building to quantify risk factors in a combined aquaculture-agriculture system. *Agric. Syst.*, **157**, 230-240, doi:10.1016/j.agsy.2017.08.001.
 - Stewart-Sinclair, P. J., K. S. Last, B. L. Payne and T. A. Wilding, 2020: A global assessment of the vulnerability of shellfish aquaculture to climate change and ocean acidification. *Ecol Evol*, **10**(7), 3518-3534, doi:10.1002/ece3.6149.
 - Stien, A. et al., 2012: Congruent responses to weather variability in high arctic herbivores. *Biol. Lett.*, **8**(6), 1002-1005, doi:10.1098/rsbl.2012.0764.
- Stocker, T. F. et al., 2013: Technical Summary. In: Climate Change 2013: The Physical Science Basis.
 Contribution of Working Group I to the Fifth Assessment Report of the Intergovernmental Panel on
 Climate Change [Stocker, T. F., D. Qin, G. K. Plattner, M. Tignor, S. K. Allen, J. Boschung, A.
 Nauels, Y. Xia, V. Bex and P. M. Midgley (eds.)]. Cambridge University Press, Cambridge, United
 Kingdom and New York, NY, USA, pp. 33-115. ISBN 9781107057991.
 - Stoeckl, N. et al., 2017: Socioeconomic Impacts of Changes to Marine Fisheries and Aquaculture that are Brought About Through Climate Change. In: *Climate Change Impacts on Fisheries and Aquaculture*. John Wiley & Sons, Ltd, Chichester, UK, pp. 925-958. ISBN 9781119154051
- 43 9781119154044.
 - Stoltz, A. D., M. Shivlani and R. Glazer, 2021: Fishing Industry Perspectives on Sea-Level Rise Risk and Adaptation. *Water*, **13**(8), 1124, doi:10.3390/w13081124.
 - Stone, G., 2017: Dreading CRISPR: GMO's, honest brokers, and mertonian transgressions. *Geographical Review*, **107**, 584-591.
 - Stone, G. D. and D. Glover, 2017: Disembedding grain: Golden Rice, the Green Revolution, and heirloom seeds in the Philippines. *Agric. Hum. Values*, **34**(1), 87-102, doi:10.1007/s10460-016-9696-1.
- Stoorvogel, J. J., M. Bakkenes, B. J. E. Brink and A. J. A. M. Temme, 2017: To what extent did we change our soils? A global comparison of natural and current conditions. *Land Degradation & Development*, **28**(7), 1982-1991, doi:10.1002/ldr.2721.
- Stranden, I. et al., 2019: Genomic selection strategies for breeding adaptation and production in dairy cattle under climate change. *Heredity (Edinb)*, **123**(3), 307-317, doi:10.1038/s41437-019-0207-1.
 - Stringer, L. C. et al., 2020: Adaptation and development pathways for different types of farmers. *Environ. Sci. Policy*, **104**, 174-189, doi:10.1016/j.envsci.2019.10.007.

4

5

6

7

8

9

10

11

12

13

14

15

16

17

18

19

20

21

22

23

24

25

26

27

28

29

30

31

32

3334

35

36

37

38

39

40

41

44

45

46

- Stuart-Smith, J. et al., 2018: Southernmost records of two Seriola species in an Australian ocean-warming hotspot. *Marine Biodiversity*, **48**(3), 1579-1582, doi:10.1007/s12526-016-0580-4.
 - Styles, D. et al., 2016: Climate regulation, energy provisioning and water purification: Quantifying ecosystem service delivery of bioenergy willow grown on riparian buffer zones using life cycle assessment. *Ambio*, **45**(8), 872-884, doi:10.1007/s13280-016-0790-9.
 - Sudo, K., K. Watanabe, N. Yotsukura and M. Nakaoka, 2020: Predictions of kelp distribution shifts along the northern coast of Japan. *Ecol. Res.*, **35**(1), 47-60, doi:10.1111/1440-1703.12053.
 - Sugden, F. et al., 2014: Agrarian stress and climate change in the Eastern Gangetic Plains: Gendered vulnerability in a stratified social formation. *Glob. Environ. Change*, **29**, 258-269, doi:10.1016/j.gloenvcha.2014.10.008.
 - Sugiura, T., 2019: Three climate change adaptation strageties for fruit production In: *Climate Smart Agriculture for the Small-Scale Farmers in the Asian and Pacific Region* [Shirato, Y. and A. Hasebe (eds.)]. National Agriculture and Food Research Organization (NARO) Tsukuba, Japan pp. 277. ISBN 9784908914027.
 - Sugiura, T., H. Ogawa, N. Fukuda and T. Moriguchi, 2013: Changes in the taste and textural attributes of apples in response to climate change. *Sci Rep*, **3**, 2418, doi:10.1038/srep02418.
 - Sugiura, T., M. Shiraishi, S. Konno and A. Sato, 2018: Prediction of Skin Coloration of Grape Berries from Air Temperature. *Horticulture Journal*, **87**(1), 18-25, doi:10.2503/hortj.OKD-061.
 - Suhl, J. et al., 2018: An innovative suction filter device reduces nitrogen loss in double recirculating aquaponic systems. *Aquac Eng*, **82**, 63-72, doi:10.1016/j.aquaeng.2018.06.008.
 - Sullivan, J. and B. Rosenberg, 2018: "Losing Your Land You Feel Like You're Losing Your Identity, Like You're Experiencing Slow Death": An Interview With Chief Thomas Dardar-Houma Nation. *New Solut*, **28**(3), 501-514, doi:10.1177/1048291118795155.
 - Sullivan, M. J. P. et al., 2020: Long-term thermal sensitivity of Earth's tropical forests. *Science*, **368**(6493), 869, doi:10.1126/science.aaw7578.
 - Sulser, T. et al., 2021a: Climate change and hunger: Estimating costs of adaptation in the agrifood system. Food policy report, International Food Policy Research Institute (IFPRI), (IFPRI), I. F. P. R. I., Washington, DC
 - Sulser, T. B. et al., 2021b: Disability-adjusted life years due to chronic and hidden hunger under food system evolution with climate change and adaptation to 2050. *The American Journal of Clinical Nutrition*, doi:10.1093/ajcn/nqab101.
 - Sultan, B., D. Defrance and T. Iizumi, 2019: Evidence of crop production losses in West Africa due to historical global warming in two crop models. *Sci Rep*, **9**(1), 12834, doi:10.1038/s41598-019-49167-0.
 - Sultan, B. and M. Gaetani, 2016: Agriculture in West Africa in the Twenty-First Century: Climate Change and Impacts Scenarios, and Potential for Adaptation. *Front Plant Sci*, **7**, 1262, doi:10.3389/fpls.2016.01262.
 - Sultan, B. et al., 2020: Current needs for climate services in West Africa: Results from two stakeholder surveys. *Clim. Serv.*, **18**, 100166-100166, doi:10.1016/j.cliser.2020.100166.
 - Sultana, M. N., M. M. Uddin, B. G. Ridoutt and K. J. Peters, 2014: Comparison of water use in global milk production for different typical farms. *Agric. Syst.*, **129**, 9-21, doi:10.1016/j.agsy.2014.05.002.
- Sumaila, U. R. et al., 2019: Benefits of the Paris Agreement to ocean life, economies, and people. *Sci Adv*, 5(2), eaau3855, doi:10.1126/sciadv.aau3855.
 - Sumaila, U. R. et al., 2020: Illicit trade in marine fish catch and its effects on ecosystems and people worldwide. *Science Advances*, **6**(9), eaaz3801, doi:10.1126/sciadv.aaz3801.
 - Sumby, J., M. Haward, E. A. Fulton and G. T. Pecl, 2021: Hot fish: The response to climate change by regional fisheries bodies. *Mar. Policy*, **123**, 104284, doi:10.1016/j.marpol.2020.104284.
- Sun, Q. et al., 2019: Global heat stress on health, wildfires, and agricultural crops under different levels of climate warming. *Environ. Int.*, **128**, 125-136, doi:10.1016/j.envint.2019.04.025.
- Sun, T. et al., 2021: Current rice models underestimate yield losses from short term heat stresses. *Global Change Biol.*, **27**(2), 402-416.
- Sun, W. et al., 2020: Climate drives global soil carbon sequestration and crop yield changes under conservation agriculture. *Glob Chang Biol*, **26**(6), 3325-3335, doi:10.1111/gcb.15001.
- Sunderlin, W. D., A. M. Larson and J. P. S. Barletti, 2018: Land and carbon tenure. In: *Transforming REDD+: Lessons and new directions* [Angelsen, A., C. Martius, V. De Sy, A. E. Duchelle, A. M. Larson and T. T. Pham (eds.)]. CIFOR, Bogor, Indonesia, pp. 93-102.

5

6

7

8

9

10

11

12

13

14

15

16

17

18

21

22

23

24

25

26

27

31

32

33

34

35

36

37

38

39

40

41

47

48

49

50

- Susaeta, A. and P. Lal, 2018: Impacts of Climate Change and Bioenergy Markets on the Profitability of Slash
 Pine Pulpwood Production in the Southeastern United States. *Forests*, **9**(10), 656,
 doi:10.3390/f9100656.
 - Sweetman, C. et al., 2014: Metabolic effects of elevated temperature on organic acid degradation in ripening Vitis vinifera fruit. *J. Exp. Bot.*, **65**(20), 5975-5988, doi:10.1093/jxb/eru343.
 - Swinburn, B. A. et al., 2019: The global syndemic of obesity, undernutrition, and cliamte change: The Lancet Commission report. *The Lancet*, **393**, 791-846.
 - Sylvester, O. and M. Little, 2020: "I came all this way to receive training, am I really going to be taught by a woman?" Factors that support and hinder women's participation in agroecology in Costa Rica. *Agroecol. Sustain. Food Syst.*, 1-24, doi:10.1080/21683565.2020.1811830.
 - Szewczyk, W., J. C. C. Martinez, I. Mongelli and A. S. Ramirez, 2018: *JRC PESETA III Project: Economic integration and spillover analysis*. Joint Research Centre (Seville site). Available at: https://ideas.repec.org/p/ipt/iptwpa/jrc113810.html.
 - Tadesse, G., B. Algieri, M. Kalkuhl and J. von Braun, 2014: Drivers and triggers of international food price spikes and volatility. *Food Policy*, **47**, 117-128, doi:10.1016/j.foodpol.2013.08.014.
 - Tahvanainen, V., J. Miina, M. Kurttila and K. Salo, 2016: Modelling the yields of marketed mushrooms in Picea abies stands in eastern Finland. *For. Ecol. Manag.*, **362**, 79-88, doi:10.1016/j.foreco.2015.11.040.
- Talor, K., 2015: Improving substantive and procedural protections for indigenous rights in REDD projects:
 Possible lessons from Brazil. *Journal of Sustainable Development Law and Policy*, **5**.
 - Tambo, J. A. and T. Abdoulaye, 2013: Smallholder farmers' perceptions of and adaptations to climate change in the Nigerian savanna. *Reg. Environ. Change*, **13**(2), 375-388, doi:10.1007/s10113-012-0351-0.
 - Tamburini, G. et al., 2020: Agricultural diversification promotes multiple ecosystem services without compromising yield. *Science Advances*, **6**(45), eaba1715-eaba1715, doi:10.1126/sciadv.aba1715.
 - Tamene, L. et al., 2019: Soil structural degradation and nutrient limitations across land use categories and climatic zones in Southern Africa. *Land Degradation & Development*, **30**(11), 1288-1299, doi:10.1002/ldr.3302.
- Tamm, O., S. Maasikamae, A. Padari and T. Tamm, 2018: Modelling the effects of land use and climate change on the water resources in the eastern Baltic Sea region using the SWAT model. *Catena*, **167**, 78-89, doi:10.1016/j.catena.2018.04.029.
 - Tan, K. and H. Zheng, 2020: Ocean acidification and adaptive bivalve farming. *Sci. Total Environ.*, **701**, 134794, doi:10.1016/j.scitotenv.2019.134794.
 - Tan, Q., Y. Liu, L. Dai and T. Pan, 2021: Shortened key growth periods of soybean observed in China under climate change. *Sci Rep*, 11(1), 8197, doi:10.1038/s41598-021-87618-9.
 - Tankari, M. R., 2020: Rainfall variability and farm households' food insecurity in Burkina Faso: nonfarm activities as a coping strategy. *Food Secur.*, **12**(3), 567-578, doi:10.1007/s12571-019-01002-0.
 - Tanner, T. et al., 2014: Political Economy of Climate Compatible Development: Artisanal Fisheries and Climate Change in Ghana. *IDS Working Papers*, **2014**(446), 1-30, doi:10.1111/j.2040-0209.2014.00446.x.
 - Tao, F. et al., 2020: Why do crop models diverge substantially in climate impact projections? A comprehensive analysis based on eight barley crop models. *Agric. For. Meteorol*, **281**, 107851.
- Tao, F. et al., 2017: Designing future barley ideotypes using a crop model ensemble. *Eur J Agron*, **82**, 144-162, doi:10.1016/j.eja.2016.10.012.
- Tao, F. et al., 2016: Historical data provide new insights into response and adaptation of maize production systems to climate change/variability in China. *Field Crops Res.*, **185**, 1-11, doi:10.1016/j.fcr.2015.10.013.
 - Tarchiani, V. et al., 2017: Smallholder Farmers Facing Climate Change in West Africa: Decision-Making between Innovation and Tradition. *J. Innov. Econ.*, **3**(24), 151-176, doi:10.3917/jie.pr1.0013.
 - Taremwa, N. K., Damascene Gashumba, Anastase Butera, and Thimmaiyah Ranganathan, 2017: Climate Change Adaptation in Rwanda through Indigenous Knowledge Practice. *Journal of Social Sciences*, **46**, 165-175.
- Tate, R. D., K. Benkendorff, R. Ab Lah and B. P. Kelaher, 2017: Ocean acidification and warming impacts the nutritional properties of the predatory whelk, Dicathais orbita. *J. Exp. Mar. Biol. Ecol.*, **493**, 7-13, doi:10.1016/j.jembe.2017.03.006.
- Tavenner, K. et al., 2019: Intensifying Inequality? Gendered Trends in Commercializing and Diversifying Smallholder Farming Systems in East Africa. *Front. Sustain. Food Syst.*, **3**, doi:10.3389/fsufs.2019.00010.

- Taye, Z. M. et al., 2016: Meteorological conditions and site characteristics driving edible mushroom production in Pinus pinaster forests of Central Spain. *Fungal Ecology*, **23**, 30-41, doi:10.1016/j.funeco.2016.05.008.
 - Taylor, D. et al., 2016: Environmental change and Rift Valley fever in eastern Africa: projecting beyond HEALTHY FUTURES. *Geospat Health*, **11**(1 Suppl), 387, doi:10.4081/gh.2016.387.
- Taylor, M., 2016: Risky Ventures: Financial Inclusion, Risk Management and the Uncertain Rise of Index-Based Insurance. In: *Pisking Capitalism, Research in Political Economy* pp. 237-266.
 - Taylor, M., 2017: Climate-smart agriculture: what is it good for? *The Journal of Peasant Studies*, **45**(1), 89-107, doi:10.1080/03066150.2017.1312355.
 - Taylor, M. and S. Bhasme, 2020: Between deficit rains and surplus populations: The political ecology of a climate-resilient village in South India. *Geoforum*, doi:10.1016/j.geoforum.2020.01.007.
 - Taylor, R. L. et al., 2018: Demography of the Pacific walrus (Odobenus rosmarus divergens) in a changing Arctic. *Mar. Mamm. Sci.*, **34**(1), 54-86, doi:10.1111/mms.12434.
 - Teigiserova, D. A., L. Hamelin and M. Thomsen, 2020: Towards transparent valorization of food surplus, waste and loss: Clarifying definitions, food waste hierarchy, and role in the circular economy. *Sci. Total Environ.*, **706**, 136033, doi:10.1016/j.scitotenv.2019.136033.
 - Tejada, L. and S. Rist, 2018: Seeing land deals through the lens of the 'land–water nexus': the case of biofuel production in Piura, Peru. *J. Peasant Stud.*, **45**(7), 1247-1271, doi:10.1080/03066150.2016.1259220.
 - Tesfaye, A. et al., 2019: Estimating the economic value of climate services for strengthening resilience of smallholder farmers to climate risks in Ethiopia: A choice experiment approach. *Ecol. Econ.*, **162**, 157-168, doi:10.1016/j.ecolecon.2019.04.019.
 - Teslić, N. et al., 2019: Future climatic suitability of the Emilia-Romagna (Italy) region for grape production. *Reg. Environ. Change*, **19**(2), 599-614, doi:10.1007/s10113-018-1431-6.
 - Teslic', N. et al., 2017: Climatic shifts in high quality wine production areas, Emilia Romagna, Italy, 1961-2015. *Clim. Res.*, **73**(3), 195-206, doi:10.3354/er01468.
 - Tester, P. A., R. W. Litaker and E. Berdalet, 2020: Climate change and harmful benthic microalgae. *Harmful Algae*, **91**, 101655, doi:10.1016/j.hal.2019.101655.
 - Tewari, J. C., K. Pareek, K. Shiran and M. M. Roy, 2017: Non timber tree products: alternative source of livelihood in man-crop/grasslivestock-tree/shrub continuum of arid regions. *MOJ Ecology & Environmental Science*, **2**, 1-7.
 - Thamo, T. et al., 2017: Climate change impacts and farm-level adaptation: Economic analysis of a mixed cropping-livestock system. *Agric. Syst.*, **150**, 99-108, doi:10.1016/j.agsy.2016.10.013.
 - Thapa, L. B., H. Thapa and B. G. Magar, 2015: Perception, trends and impacts of climate change in Kailali District, Far West Nepal. *International Journal of Environment*, **4**, 62-76.
 - Theusme, C. et al., 2021: Climate change vulnerability of confined livestock systems predicted using bioclimatic indexes in an arid region of Mexico. *Sci. Total Environ.*, **751**, 141779, doi:10.1016/j.scitotenv.2020.141779.
 - Thiault, L. et al., 2019: Escaping the perfect storm of simultaneous climate change impacts on agriculture and marine fisheries. *Sci Adv*, 5(11), eaaw9976, doi:10.1126/sciadv.aaw9976.
 - Thilsted, S. H. et al., 2016: Sustaining healthy diets: The role of capture fisheries and aquaculture for improving nutrition in the post-2015 era. *Food Policy*, **61**, 126-131, doi:10.1016/j.foodpol.2016.02.005.
 - Thom, D. and R. Seidl, 2016: Natural disturbance impacts on ecosystem services and biodiversity in temperate and boreal forests. *Biol. Rev. Camb. Philos. Soc.*, **91**(3), 760-781, doi:10.1111/brv.12193.
 - Thomaier, S. et al., 2015: Farming in and on urban buildings: Present practice and specific novelties of Zero-Acreage Farming (ZFarming). *Renew. Agric. Food Syst.*, **30**(1), 43-54, doi:10.1017/S1742170514000143.
 - Thomas, E., C. Alcázar Caicedo, J. Loo and R. Kindt, 2014: The distribution of the Brazil nut (Bertholletia excelsa) through time: from range contraction in glacial refugia, over human-mediated expansion, to anthropogenic climate change. *Bol do Mus Para Emilio Goeldi Ciências Nat*, **9**, 267-291.
 - Thomas, K. A., 2020: Shifting baselines of disaster mitigation. *Clim. Dev.*, **12**(2), 147-150, doi:10.1080/17565529.2019.1605875.
- Thomas, P. and U. Buntgen, 2019: A risk assessment of Europe's black truffle sector under predicted climate change. *Sci. Total Environ.*, **655**, 27-34, doi:10.1016/j.scitotenv.2018.11.252.
- Thomas, Y., C. Cassou, P. Gernez and S. Pouvreau, 2018: Oysters as sentinels of climate variability and climate change in coastal ecosystems. *Environ. Res. Lett.*, **13**(10), doi:10.1088/1748-9326/aae254.

8

9

10

11

12

13

14

15

18

19

20

21

22

25

26

27

28

29

30

31

32

33

34

35

36

37

38

39

40

41

42

43

47

48 49

50

51

54

- Thompson-Hall, M., E. R. Carr and U. Pascual, 2016: Enhancing and expanding intersectional research for climate change adaptation in agrarian settings. *Ambio*, **45**(S3), 373-382, doi:10.1007/s13280-016-0827-0.
- Thompson, W. et al., 2018: Automatic Responses of Crop Stocks and Policies Buffer Climate Change Effects on Crop Markets and Price Volatility. *Ecol. Econ.*, **152**, 98-105, doi:10.1016/j.ecolecon.2018.04.015.
 - Thomsen, J. et al., 2017: Naturally acidified habitat selects for ocean acidification-tolerant mussels. *Sci Adv*, **3**(4), e1602411, doi:10.1126/sciadv.1602411.
 - Thornton, P. et al., 2018: Agriculture in a changing climate: Keeping our cool in the face of the hothouse. *Outlook on Agriculture*, **47**(4), 283-290, doi:10.1177/0030727018815332.
 - Thornton, P. e. a., 2018: Is agricultural adaptation to global change in lower—income countries on track to meet the future food production challenge? . *Global Environ. Change*, **52**, 37-48.
 - Thornton, P. K. and M. Herrero, 2014: Climate change adaptation in mixed crop -livestock systems in developing countries. *Global Food Security-Agriculture Policy Economics and Environment*, **3**(2), 99-107, doi:10.1016/j.gfs.2014.02.002.
- Thornton, P. K. and M. Herrero, 2015: Adapting to climate change in the mixed crop and livestock farming systems in sub-Saharan Africa. *Nat. Clim. Change*, **5**(9), 830-836, doi:10.1038/Nclimate2754.
 - Thornton, P. K., M. Herrero and R. B. Boone, 2019: *Altered grazing systems: Pastoralism to conventional agriculture*. Cambridge University Press, 257-275 pp.
 - Thornton, P. K., G. C. Nelson, D. Mayberry and M. Herrero, 2021: Increases in extreme heat stress in domesticated livestock species during the twenty-first century. *Global Change Biol.*, doi:10.1111/gcb.15825.
- Thornton, T. F. and C. Comberti, 2017: Synergies and trade-offs between adaptation, mitigation and development. *Clim. Change*, **140**(1), 5-18, doi:10.1007/s10584-013-0884-3.
 - Tian, X. et al., 2016: Global Climate Change Impacts on Forests and Markets. *Environ. Res. Lett.*, **11**(035011).
 - Tibesigwa, B., M. Visser and J. Turpie, 2017: Climate change and South Africa's commercial farms: an assessment of impacts on specialised horticulture, crop, livestock and mixed farming systems. *Environment Development and Sustainability*, **19**(2), 607-636, doi:10.1007/s10668-015-9755-6.
 - Tiemann, L. K. et al., 2015: Crop rotational diversity enhances belowground communities and functions in an agroecosystem. *Ecol. Lett.*, **18**(8), 761-771, doi:10.1111/ele.12453.
 - Tigchelaar, M., D. S. Battisti and J. T. Spector, 2020: Work Adaptations Insufficient to Address Growing Heat Risk for U.S. Agricultural Workers. *Environ Res Lett*, **15**(9), 094035-094035, doi:10.1088/1748-9326/ab86f4.
 - Tilahun, M. et al., 2015: Rural Households' Demand for Frankincense Forest Conservation in Tigray, Ethiopia: A Contingent Valuation Analysis. *Land Degradation & Development*, **26**(7), 642-653, doi:10.1002/ldr.2207.
 - Tilbrook, B. et al., 2019: An Enhanced Ocean Acidification Observing Network: From People to Technology to Data Synthesis and Information Exchange. *Front. Mar. Sci.*, **6**(JUN), doi:10.3389/fmars.2019.00337.
 - Tiller, R. and R. Richards, 2018: Ocean futures: Exploring stakeholders' perceptions of adaptive capacity to changing marine environments in Northern Norway. *Mar. Policy*, **95**, 227-238, doi:10.1016/j.marpol.2018.04.001.
- Tillotson, M. D. et al., 2019: Artificial selection on reproductive timing in hatchery salmon drives a phenological shift and potential maladaptation to climate change. *Evol Appl*, **12**(7), 1344-1359, doi:10.1111/eva.12730.
 - Tirado, C., 2015: Addressing the challenges of climate change to food security, safety, and nutrition. In: *Global Climate Change and Human Health: From Science to Practice* [Sons, J. W. (ed.)], pp. 267.
 - Titz, A. and S. S. Chiotha, 2019: Pathways for Sustainable and Inclusive Cities in Southern and Eastern Africa through Urban Green Infrastructure? *Sustainability*, **11**(10), 2729-2729, doi:10.3390/su11102729.
- To, H. and R. Q. Grafton, 2015: Oil prices, biofuels production and food security: past trends and future challenges. *Food Secur.*, 7(2), 323-336, doi:10.1007/s12571-015-0438-9.
 - Tom-Dery, D., F. Eller, C. Reisdorff and K. Jensen, 2018: Shea (Vitellaria paradoxa CF Gaertn.) at the crossroads: current knowledge and research gaps. *Agroforestry Systems*, **92**(5), 1353-1371.

- Toniello, G. et al., 2019: 11,500 y of human-clam relationships provide long-term context for intertidal management in the Salish Sea, British Columbia. *Proc Natl Acad Sci U S A*, **116**(44), 22106-22114, doi:10.1073/pnas.1905921116.
 - Toomey, L., P. Fontaine and T. Lecocq, 2020: Unlocking the intraspecific aquaculture potential from the wild biodiversity to facilitate aquaculture development. *Rev. Aquac.*, **12**(4), 2212-2227, doi:10.1111/raq.12430.
 - Toreti, A. et al., 2020: Narrowing uncertainties in the effects of elevated CO2 on crops. *Nat. Food*, **1**(12), 775-782, doi:10.1038/s43016-020-00195-4.
 - Torres-Vitolas, C. A. et al., 2019: The Socio-Ecological Dynamics of Food Insecurity among Subsistence-Oriented Indigenous Communities in Amazonia: a Qualitative Examination of Coping Strategies among Riverine Communities along the Caqueta River, Colombia. *Hum. Ecol.*, 47(3), 355-368, doi:10.1007/s10745-019-0074-7.
 - Torres, J. M. and J. A. Casey, 2017: The centrality of social ties to climate migration and mental health. *BMC Public Health*, **17**(1), 600, doi:10.1186/s12889-017-4508-0.
 - Toth, G. G. et al., 2017: Malawi's energy needs and agroforestry: adoption potential of woodlots. *Hum. Ecol.*, **45**(6), 735-746, doi:10.1007/s10745-017-9944-z.
 - Totin, E. et al., 2018: Institutional Perspectives of Climate-Smart Agriculture: A Systematic Literature Review. *Sustainability*, **10**(6), 1990, doi:10.3390/su10061990.
 - Toufique, K. A. and B. Belton, 2014: Is Aquaculture Pro-Poor? Empirical Evidence of Impacts on Fish Consumption in Bangladesh. *World Dev.*, **64**, 609-620, doi:10.1016/j.worlddev.2014.06.035.
 - Toure, A., B. Diekkruger, A. Mariko and A. S. Cisse, 2017: Assessment of Groundwater Resources in the Context of Climate Change and Population Growth: Case of the Klela Basin in Southern Mali. *Climate*, **5**(3), 45-45, doi:10.3390/cli5030045.
 - Toussaint, P. and A. Martínez Blanco, 2020: A human rights-based approach to loss and damage under the climate change regime. *Clim. Policy*, **20**(6), 743-757, doi:10.1080/14693062.2019.1630354.
 - Trainer, V. L. et al., 2020: Pelagic harmful algal blooms and climate change: Lessons from nature's experiments with extremes. *Harmful Algae*, **91**, 101591, doi:10.1016/j.hal.2019.03.009.
 - Tramel, S., 2018: Convergence as political strategy: social justice movements, natural resources and climate change. *Third World Q.*, **39**(7), 1290-1307, doi:10.1080/01436597.2018.1460196.
 - Tran, L. and K. Brown, 2019: The importance of ecosystem services to smallholder farmers in climate change adaptation: learning from an ecosystem-based adaptation pilot in Vietnam. *Agroforestry Systems*, **93**(5), 1949-1960, doi:10.1007/s10457-018-0302-y.
 - Tran, N. et al., 2020: Profitability and perceived resilience benefits of integrated shrimp-tilapia-seaweed aquaculture in North Central Coast, Vietnam. *Mar. Policy*, **120**, 104153, doi:10.1016/j.marpol.2020.104153.
 - Traore, B. et al., 2013: Effects of climate variability and climate change on crop production in southern Mali. *Eur J Agron*, **49**, 115-125, doi:10.1016/j.eja.2013.04.004.
 - Traore, B. et al., 2015: Climate Variability and Change in Southern Mali: Learning from Farmer Perceptions and on-Farm Trials. *Exp. Agric.*, **51**(4), 615-634, doi:10.1017/S0014479714000507.
 - Triguero-Mas, M. et al., 2015: Natural outdoor environments and mental and physical health: relationships and mechanisms. *Environ. Int.*, 77, 35-41, doi:10.1016/j.envint.2015.01.012.
 - Trisos, C. H., C. Merow and A. L. Pigot, 2020: The projected timing of abrupt ecological disruption from climate change. *Nature*, **580**(7804), 496-501, doi:10.1038/s41586-020-2189-9.
 - Troell, M. et al., 2017: Seafood from a changing Arctic. *Ambio*, **46**(Suppl 3), 368-386, doi:10.1007/s13280-017-0954-2.
- Troell, M. et al., 2014: Does aquaculture add resilience to the global food system? *Proc Natl Acad Sci U S A*, 111(37), 13257-13263, doi:10.1073/pnas.1404067111.
 - Trouche, G., K. Vom Brocke, L. Temple and M. Guillet, 2016: *Analyse de l'impact des programmes de sélection participative du sorgo conduits au Burkina Faso de 1995 à 2015*. Montpellier, France, 205.-205. pp. Available at: http://agritrop.cirad.fr/5809.
 - Tschakert, P. et al., 2017: Climate change and loss, as if people mattered: values, places, and experiences. *Wiley Interdiscip. Rev.: Clim. Change*, **8**(5), 1-19, doi:10.1002/wcc.476.
 - Tschakert, P. et al., 2016: Micropolitics in collective learning spaces for adaptive decision making. *Global Environ. Change*, **40**, 182-194, doi:10.1016/j.gloenvcha.2016.07.004.
- Tseng, Y.-H., R. Ding and X.-m. Huang, 2017: The warm Blob in the northeast Pacific—the bridge leading to the 2015/16 El Niño. *Environ. Res. Lett.*, **12**(5), 054019, doi:10.1088/1748-9326/aa67c3.

5

6

7

8

9

10

11

12

13

14

15

16

17

18

19

20

21

22

23

24

25

26

27

28

29

30

31

32

33

34

35

36

37

38

39

40

41

42

43

44

45

46

47

48 49

50

- Tsikata, D. and J. A. Yaro, 2014: When a Good Business Model is Not Enough: Land Transactions and Gendered Livelihood Prospects in Rural Ghana. *Feminist Economics*, **20**(1), 202-226, doi:10.1080/13545701.2013.866261.
 - Turhan, E., C. Zografos and G. Kallis, 2015: Adaptation as biopolitics: Why state policies in Turkey do not reduce the vulnerability of seasonal agricultural workers to climate change. *Global Environ. Change*, **31**, 296-306, doi:10.1016/j.gloenvcha.2015.02.003.
 - Turner, C. et al., 2018: Concepts and critical perspectives for food environment research: A global framework with implications for action in low- and middle-income countries. *Global Food Security-Agriculture Policy Economics and Environment*, **18**, 93-101, doi:10.1016/j.gfs.2018.08.003.
 - Turner, M. G., K. H. Braziunas, W. D. Hansen and B. J. Harvey, 2019: Short-interval severe fire erodes the resilience of subalpine lodgepole pine forests. *Proc Natl Acad Sci U S A*, **116**(23), 11319-11328, doi:10.1073/pnas.1902841116.
 - Turner, M. G. et al., 2020: Climate change, ecosystems and abrupt change: science priorities. *Philos Trans R Soc Lond B Biol Sci*, **375**(1794), 20190105, doi:10.1098/rstb.2019.0105.
 - Turner, N. J. and H. Clifton, 2009: "It's so different today": Climate change and indigenous lifeways in British Columbia, Canada. *Glob. Environ. Change*, **19**(2), 180-190, doi:10.1016/j.gloenvcha.2009.01.005.
 - Turnhout, E. et al., 2017: Envisioning REDD plus in a post-Paris era: between evolving expectations and current practice. *Wiley Interdiscip. Rev.: Clim. Change*, **8**(1), e425, doi:10.1002/wcc.425.
 - Turnock, S. T. et al., 2018: The impact of future emission policies on tropospheric ozone using a parameterised approach. *Atmospheric Chemistry and Physics*, **18**(12), 8953-8978, doi:10.5194/acp-18-8953-2018.
 - Tyler, N. J. C., 2010: Climate, snow, ice, crashes, and declines in populations of reindeer and caribou (Rangifer tarandus L.). *Ecol. Monogr.*, **80**(2), 197-219, doi:Doi 10.1890/09-1070.1.
 - Ubilava, D., 2018: The Role of El Nino Southern Oscillation in Commodity Price Movement and Predictability. *Am. J. Agric. Econ.*, **100**(1), 239-263, doi:10.1093/ajae/aax060.
 - Ubilava, D. and M. Abdolrahimi, 2019: The El Nino impact on maize yields is amplified in lower income teleconnected countries. *Environ. Res. Lett.*, **14**(5), doi:10.1088/1748-9326/ab0cd0.
 - Uchiyama, T., F. J. Mueter and G. H. Kruse, 2020: Multispecies biomass dynamics models reveal effects of ocean temperature on predation of juvenile pollock in the eastern Bering Sea. *Fish. Oceanogr.*, **29**(1), 10-22, doi:10.1111/fog.12433.
 - Ujiie, K. et al., 2019: How elevated CO2 affects our nutrition in rice, and how we can deal with it. *PLoS One*, **14**(3), e0212840, doi:10.1371/journal.pone.0212840.
 - UK, T. G. F. S. P., 2015: Extreme weather and resilience of the global food system. Final Project Report from the UK-US Taskforce on Extreme Weather and Global Food System Resilience, London, UK. .
 - ul Haq, S., I. Boz and P. Shahbaz, 2021: Adoption of climate-smart agriculture practices and differentiated nutritional outcome among rural households: a case of Punjab province, Pakistan. *Food Secur.*, doi:10.1007/s12571-021-01161-z.
 - Ulrichs, M., R. Slater and C. Costella, 2019: Building resilience to climate risks through social protection: from individualised models to systemic transformation. *Disasters*, **43**(S3), S368-S387, doi:10.1111/disa.12339.
 - UN, 2018: The World's Cities in 2018 Data Booklet (ST/ESA/SER.A/417). United Nations.
 - UNDRR, 2019: United Nations Office for Disaster Risk Reduction 472-472 pp. ISBN 9789210041805.
 - UNDRR (United Nations Office for Disaster Risk Reduction Regional Office for Asia and Pacific), 2020: COVID-19 Brief: Combating the dual challenges of climate-related disasters and COVID-19.

 Available at: https://www.undrr.org/publication/undrr-asia-pacific-covid-19-brief-combating-dual-challenges-climate-related-disasters.
 - UNEP, 2016: *The Adaptation Finance Gap Report*. UNEP,, Programme, U. N. E., Nairobi, Kenya Available at: https://climateanalytics.org/media/agr2016.pdf.
 - UNEP, 2019: *Emissions Gap Report 2019*. Nairobi. Available at: https://www.unenvironment.org/resources/emissions-gap-report-2019.
- 52 UNEP, 2021: *Adaptation Gap Report 2020*. Nairobi. Available at: https://www.unep.org/resources/adaptation-gap-report-2020.
- UNFCCC, 2013: Best Practices and Available Tools for the Use of Indigenous and Traditional Knowledge and Practices for Adaptation, and the Application of Gender-Sensitive Approaches and Tools for Understanding and Assessing Impacts, Vulnerability and Adaptation to Climate Change. United Nations, 62 pp. Available at: https://unfccc.int/documents/7927 (accessed 26/07/2021).

- UNFCCC, 2018: Summary and recommendations by the Standing Committee on Finance on the 2018
 Biennial Assessment and Overview of Climate Finance Flows. Available at:
 https://unfccc.int/sites/default/files/resource/51904 UNFCCC BA 2018 Summary Final.pdf.
- 4 UNHRC, 2017: Human Rights and Climate Change.
 - Upgupta, S. et al., 2015: Climate change impact and vulnerability assessment of forests in the Indian Western Himalayan region: A case study of Himachal Pradesh, India. *Clim. Risk Manag.*, **10**, 63-76, doi:10.1016/j.crm.2015.08.002.
 - Uson, M. A. M., 2017: Natural disasters and land grabs: the politics of their intersection in the Philippines following super typhoon Haiyan. *Can. J. Dev. Stud.*, **38**(3), 414-430, doi:10.1080/02255189.2017.1308316.
 - Uyttendaele, M., C. Liu and N. Hofstra, 2015: Special issue on the impacts of climate change on food safety. *Food Res. Int.*, **68**, 1-6, doi:10.1016/j.foodres.2014.09.001.
 - Vaara, M., O. Saastamoinen and M. Turtiainen, 2013: Changes in wild berry picking in Finland between 1997 and 2011. *Scand. J. For. Res.*, **28**(6), 586-595, doi:10.1080/02827581.2013.786123.
 - Vaillancourt, J. P. and N. H. Ogden, 2016: Emergence of infectious diseases associated with climate change: rural and urban challenges. *Environnement Risques & Sante*, **15**(4), 312-316, doi:10.1684/ers.2016.0889.
 - Valdivia, R. O. et al., 2015: Representative agricultural pathways and scenarios for regional integrated assessment of climate change impacts, vulnerability, and adaptation. *Handbook of Climate Change and Agroecosystems*, **3**, 101-156.
 - Valencia, V., H. Wittman and J. Blesh, 2019: Structuring markets for resilient farming systems. *Agron. Sustain. Dev.*, **39**(2), 25-25, doi:10.1007/s13593-019-0572-4.
 - Valverde, P. et al., 2015: Climate change impacts on irrigated agriculture in the Guadiana river basin (Portugal). *Agric. Water Manage.*, **152**, 17-30, doi:10.1016/j.agwat.2014.12.012.
 - van Berkel, D. B. and P. H. Verburg, 2014: Spatial quantification and valuation of cultural ecosystem services in an agricultural landscape. *Ecol. Indic.*, **37**, 163-174, doi:10.1016/j.ecolind.2012.06.025.
 - Van der Fels-Klerx, H. J., L. C. Vermeulen, A. K. Gavai and C. Liu, 2019: Climate change impacts on aflatoxin B1 in maize and aflatoxin M1 in milk: A case study of maize grown in Eastern Europe and imported to the Netherlands. *PLoS One*, 14(6), e0218956, doi:10.1371/journal.pone.0218956.
 - van der Gaast, K., E. van Leeuwen and S. Wertheim-Heck, 2020: City-Region Food Systems and Second Tier Cities: From Garden Cities to Garden Regions. *Sustainability*, **12**(6), doi:10.3390/su12062532.
 - van der Werf, H. M. G., M. T. Knudsen and C. Cederberg, 2020: Towards better representation of organic agriculture in life cycle assessment. *Nat. Sustain.*, **3**(6), 419-425, doi:10.1038/s41893-020-0489-6.
 - van Dijk, M., T. Morley, M. L. Rau and Y. Saghai, 2021: A meta-analysis of projected global food demand and population at risk of hunger for the period 2010–2050. *Nat. Food*, **2**(7), 494-501, doi:10.1038/s43016-021-00322-9.
 - Van Dingenen, R. C., M; Janssens-Maenhout, G; Guizzardi, D; Dentener, F, 2018: *Global trends of methane emissions and their impacts on ozone concentrations*. JRC Science for Policy Report, Office for Official Publications of the European Union, Luxembourg.
 - van Dorst, R. M. et al., 2018: Warmer and browner waters decrease fish biomass production. *Glob Chang Biol*, **25**(4), 1395-1408, doi:10.1111/gcb.14551.
 - van Gameren, V. and E. Zaccai, 2015: Private forest owners facing climate change in Wallonia: Adaptive capacity and practices. *Environ. Sci. Policy*, **52**, 51-60, doi:10.1016/j.envsci.2015.05.004.
 - van Keulen, H. and H. Schiere (eds.), New Directions for a Diverse Planet. 4th Int. Crop Science Congress, Brisbane, Australia, Crop Science Society of America. ISBN 9781920842215.
 - van Leeuwen, C. and P. Darriet, 2016: The impact of climate change on viticulture and wine quality. *Journal of Wine Economics*, **11**, 150-167.
 - van Leeuwen, C. and A. Destrac-Irvine, 2017: Modified grape composition under climate change conditions requires adaptations in the vineyard. *Oeno One*, **51**, 147.
 - van Noordwijk, M. et al., 2018: SDG synergy between agriculture and forestry in the food, energy, water and income nexus: reinventing agroforestry? *Curr. Opin. Environ. Sustain.*, **34**, 33-42, doi:10.1016/j.cosust.2018.09.003.
- Van Wijk, M. et al., 2014: Farm household models to analyse food security in a changing climate: A review. *Glob. Food Secur.*, **3**(2), 77-84.
- van Zeist, W.-J. et al., 2020: Are scenario projections overly optimistic about future yield progress? *Global Environ. Change*, **64**, doi:10.1016/j.gloenvcha.2020.102120.

6

7

8

9

10

11

12

13

18

19

20

21 22

25

26

27

28

29

30

31

32

33

34

35

36

37

38

39

40

41

42

49

50

51

- van Zonneveld, M., M.-S. Turmel and J. Hellin, 2020: Decision-Making to Diversify Farm Systems for Climate Change Adaptation. *Front. Sustain. Food Syst.*, **4**, doi:10.3389/fsufs.2020.00032.
- Vanclay, F., 2017: Principles to gain a social licence to operate for green initiatives and biodiversity projects. *Curr. Opin. Environ. Sustain.*, **29**, 48-56, doi:10.1016/j.cosust.2017.11.003.
 - Vandergeten, E. et al., 2016: Agricultural outsourcing or land grabbing: a meta-analysis. *Landsc. Ecol.*, **31**(7), 1395-1417, doi:10.1007/s10980-016-0365-y.
 - Vannuccini, S. et al., 2018: Chapter 3: Understanding the impacts of climate change for fisheries and aquaculture: global and regional supply and demand trends and prospects. In: *Impacts of climate change on fisheries and aquaculture: synthesis of current knowledge, adaptation and mitigation options.* [Kalikoski, D. C., S. Jentoft, A. Charles, D. Salazar Herrera, K. Cook, C. Béne and E. H. Allison (eds.)]. FAO, Rome, pp. 41-61.
 - Vanos, J., D. J. Vecellio and T. Kjellstrom, 2019: Workplace heat exposure, health protection, and economic impacts: A case study in Canada. *Am. J. Ind. Med.*, **62**(12), 1024-1037, doi:10.1002/ajim.22966.
- Varshney, R. K., C. Ojiewo and E. Monyo, 2019: A decade of Tropical Legumes projects: Development and adoption of improved varieties, creation of market-demand to benefit smallholder farmers and empowerment of national programmes in sub-Saharan Africa and South Asia. *Plant Breed*, **138**(4), 379-388, doi:10.1111/pbr.12744.
 - Varshney, R. K. et al., 2018: Can genomics deliver climate-change ready crops? *Curr. Opin. Plant Biol.*, **45**(Pt B), 205-211, doi:10.1016/j.pbi.2018.03.007.
 - Vasconcelos, V. V., P. M. Hannam, S. A. Levin and J. M. Pacheco, 2020: Coalition-structured governance improves cooperation to provide public goods. *Sci Rep*, **10**(1), 9194, doi:10.1038/s41598-020-65960-8.
- Vaughan, C., Dessai, S., & Hewitt, C., 2018: Surveying climate services: What can we learn from a bird'seye view? . *Weather, Climate, and Society*, **10**, 373-395.
 - Vaughan, C. et al., 2019: Evaluating agricultural weather and climate services in Africa: Evidence, methods, and a learning agenda. *Wiley Interdiscip. Rev.: Clim. Change*, **10**(4), doi:10.1002/wcc.586.
 - Veldman, J. W. et al., 2015: Where Tree Planting and Forest Expansion are Bad for Biodiversity and Ecosystem Services. *Bioscience*, **65**(10), 1011-1018, doi:10.1093/biosci/biv118.
 - Veldwisch, G. J., J. Franco and L. Mehta, 2018: Water grabbing: Practices of contestation and appropriation of water resources in the context of expanding global capital. *Water Justice*, 59-70, doi:10.1017/9781316831847.004.
 - Velenturf, A. P. M. et al., 2019: Circular economy and the matter of integrated resources. *Sci. Total Environ.*, **689**, 963-969, doi:10.1016/j.scitotenv.2019.06.449.
 - Venkatesh Mannar, M. G., R. Micha and I. E. Group, 2020: 2020 Global Nutrition Report: Action on equity to end malnutrition. Bristol, UK.
 - Verdolini, E., C. Bak, J. Ruet and A. Venkatachalam, 2018: Innovative green-technology SMEs as an opportunity to promote financial de-risking. *Economics-the Open Access Open-Assessment E-Journal*, 12, doi:10.5018/economics-ejournal.ja.2018-14.
 - Verheecke-Vaessen, C. et al., 2019: Interacting climate change environmental factors effects on Fusarium langsethiae growth, expression of Tri genes and T-2/HT-2 mycotoxin production on oat-based media and in stored oats. *Fungal Biol*, **123**(8), 618-624, doi:10.1016/j.funbio.2019.04.008.
 - Verkerk, P. J. et al., 2020: Climate-Smart Forestry: the missing link. Elsevier B.V., 102164-102164 pp.
- Verma, M., T. Hertel and N. Diffenbaugh, 2014: Market-oriented ethanol and corn-trade policies can reduce climate-induced US corn price volatility. *Environ. Res. Lett.*, **9**(6), 064028, doi:10.1088/1748-9326/9/6/064028.
- Vermeulen, S. J. et al., 2018: Transformation in Practice: A Review of Empirical Cases of Transformational
 Adaptation in Agriculture Under Climate Change. *Front. Sustain. Food Syst.*, **2**,
 doi:10.3389/fsufs.2018.00065.
 - Verschuur, J., S. Li, P. Wolski and F. E. L. Otto, 2021: Climate change as a driver of food insecurity in the 2007 Lesotho-South Africa drought. *Sci. Rep.*, **11**(1), 3852-3852, doi:10.1038/s41598-021-83375-x.
 - Vianna, G. M. S., D. Zeller and D. Pauly, 2020: Fisheries and Policy Implications for Human Nutrition. *Curr Environ Health Rep*, 7(3), 161-169, doi:10.1007/s40572-020-00286-1.
- Vidal-González, P. and B. Nahhass, 2018: The use of mobile phones as a survival strategy amongst nomadic populations in the Oriental region (Morocco). *GeoJournal*, **83**, 1079-1090, doi:10.1007/s10708-017-9823-6

- Vijge, M. J., M. Brockhaus, M. Di Gregorio and E. Muharrom, 2016: Framing national REDD plus benefits, monitoring, governance and finance: A comparative analysis of seven countries. *Glob. Environ.*Change, 39, 57-68, doi:10.1016/j.gloenvcha.2016.04.002.
- Villasante, S. et al., 2015: Are provisioning ecosystem services from rural aquaculture contributing to reduce hunger in Africa? *Ecosyst. Serv.*, **16**, 365-377, doi:10.1016/j.ecoser.2015.07.003.
- Vinyeta, K., F. K. Lake and K. Norgaard, 2016: *Vulnerabilities of Traditional Foods and Cultural Use Species*.
- Vira, B., C. Wildburger and S. Mansourian, 2016: Forests and Food: Addressing Hunger and Nutrition
 Across Sustainable Landscapes. Open Book Publishers. ISBN 978-1-78374-193-9
- 10 978-1-78374-194-6
- 11 978-1-78374-195-3
- 12 978-1-78374-196-0
- 13 978-1-78374-197-7.

26

31

- Visch, W. et al., 2019: Underpinning the Development of Seaweed Biotechnology: Cryopreservation of Brown Algae (Saccharina latissima) Gametophytes. *Biopreserv Biobank*, **17**(5), 378-386, doi:10.1089/bio.2018.0147.
- Vitasse, Y. et al., 2018: Increase in the risk of exposure of forest and fruit trees to spring frosts at higher elevations in Switzerland over the last four decades. *Agric. For. Meteorol*, **248**, 60-69, doi:10.1016/j.agrformet.2017.09.005.
- Vitt, R. et al., 2017: Modelled performance of energy saving air treatment devices to mitigate heat stress for confined livestock buildings in Central Europe. *Biosys. Eng.*, **164**, 85-97, doi:10.1016/j.biosystemseng.2017.09.013.
- Vogel, E. et al., 2019: The effects of climate extremes on global agricultural yields. *Environ. Res. Lett.*, 14(5), doi:10.1088/1748-9326/ab154b.
 - Voggesser, G. et al., 2013: Cultural impacts to tribes from climate change influences on forests. In: *Climate change and indigenous peoples in the United States*. Springer, pp. 107-118.
- Vogliano, C. et al., 2021: Progress towards SDG 2: Zero hunger in melanesia A state of data scoping review. *Glob. Food Secur.*, **29**, 100519, doi:10.1016/j.gfs.2021.100519.
- Von Lampe, M. et al., 2014: Why do global long term scenarios for agriculture differ? An overview of the AgMIP global economic model intercomparison. *Agric. Econ.*, **45**(1), 3-20.
 - Voss-Fels, K. and R. J. Snowdon, 2016: Understanding and utilizing crop genome diversity via high-resolution genotyping. *Plant Biotechnol. J.*, **14**, 1086-1094, doi:10.1111/pbi.12456.
- Voss, R. C., 2021: On- and non-farm adaptation in Senegal: understanding differentiation and drivers of farmer strategies. *Clim. Dev.*, 1--15, doi:10.1080/17565529.2021.1881424.
- Waha, K. et al., 2013: Adaptation to climate change through the choice of cropping system and sowing date in sub-Saharan Africa. *Glob. Environ. Change*, **23**(1), 130-143, doi:10.1016/j.gloenvcha.2012.11.001.
- Waha, K. et al., 2018: Agricultural diversification as an important strategy for achieving food security in Africa. *Glob Chang Biol*, **24**(8), 3390-3400, doi:10.1111/gcb.14158.
- Wako, G., M. Tadesse and A. Angassa, 2017: Camel management as an adaptive strategy to climate change by pastoralists in southern Ethiopia. *Ecological Processes*, **6**, 26, doi:10.1186/s13717-017-0093-5.
- Waldbusser, G. G. et al., 2015: Ocean Acidification Has Multiple Modes of Action on Bivalve Larvae. *PLoS One*, **10**(6), e0128376, doi:10.1371/journal.pone.0128376.
- Waldron, A. et al., 2017: Agroforestry can enhance food security while meeting other sustainable development goals. *Trop. Conserv. Sci*, **10**, 194008291772066-194008291772066, doi:10.1177/1940082917720667.
- Wallbott, L., 2014: Indigenous Peoples in UN REDD plus Negotiations: "Importing Power" and Lobbying for Rights through Discursive Interplay Management. *Ecol. Soc.*, **19**(1), doi:10.5751/Es-06111-190121.
- Walsh, M. G., A. W. de Smalen and S. M. Mor, 2018: Climatic influence on anthrax suitability in warming northern latitudes. *Sci Rep*, **8**(1), 9269, doi:10.1038/s41598-018-27604-w.
- Wang, C. J., Z. X. Zhang and J. Z. Wan, 2019a: Vulnerability of global forest ecoregions to future climate change. *Glob. Ecol. Conserv.*, **20**, e00760, doi:10.1016/j.gecco.2019.e00760.

7

8

9

10

11

12

13

14

15

16

17

18

21

22

23

24

25

26

27

28

29

30

31

32

33

34

35

36

37

38

39

40

41

42

43

44

45

46

47

- Wang, G. J. et al., 2020a: A Unique Feature of the 2019 Extreme Positive Indian Ocean Dipole Event. *Geophys. Res. Lett.*, **47**(18), doi:10.1029/2020GL088615.
- Wang, J. et al., 2019b: Changes in grain protein and amino acids composition of wheat and rice under shortterm increased [CO2] and temperature of canopy air in a paddy from East China. *New Phytol.*, 222(2), 726-734, doi:10.1111/nph.15661.
 - Wang, J. et al., 2020b: Global warming effects on climate zones for wine grape in Ningxia region, China. *Theoretical and Applied Climatology*, **140**(3-4), 1527-1536, doi:10.1007/s00704-020-03170-y.
 - Wang, W. L. et al., 2018: Elevated CO2 cannot compensate for japonica grain yield losses under increasing air temperature because of the decrease in spikelet density. *Eur J Agron*, **99**, 21-29, doi:10.1016/j.eja.2018.06.005.
 - Wang, X. and H. Li, 2020: Assessing grapevine phenological models under Chinese climatic conditions Assessing grapevine phenological models under Chinese climatic conditions.(April 2021), doi:10.20870/oeno-one.2020.54.3.3195.
 - Warnatzsch, E. A. and D. S. a. Reay, 2020: Climate Change Impact on Aflatoxin Contamination Risk in Malawi's Maize Crops. *Front. Sustain. Food Syst.*, **4**, doi:10.3389/fsufs.2020.591792.
 - Warren, R. et al., 2018: The implications of the United Nations Paris Agreement on climate change for globally significant biodiversity areas. *Clim. Change*, **147**(3), 395-409, doi:10.1007/s10584-018-2158-6.
- Wartenberg, A. C. et al., 2020: Soil fertility and Theobroma cacao growth and productivity under commonly intercropped shade-tree species in Sulawesi, Indonesia. *Plant Soil*, **453**(1), 87-104.
 - Waryszak, P., T. I. Lenz, M. R. Leishman and P. O. Downey, 2018: Herbicide effectiveness in controlling invasive plants under elevated CO2: Sufficient evidence to rethink weeds management. *J Environ Manage*, **226**, 400-407, doi:10.1016/j.jenvman.2018.08.050.
 - Watkiss, P., 2015: A review of the economics of adaptation and climate-resilient development. Working Paper, No. 205, Grantham Research Institute on Climate Change and the Environment
 - Watson, C. et al., 2015: *Finance for reducing disaster risk: 10 things to know.* Available at: http://www.undp.org/content/undp/en/.
 - Watson, E. E., H. H. Kochore and B. H. Dabasso, 2016a: Camels and Climate Resilience: Adaptation in Northern Kenya. *Hum. Ecol.*, 44(6), 701-713, doi:10.1007/s10745-016-9858-1.
 - Watson, J. R., F. Armerin, D. H. Klinger and B. Belton, 2018: Resilience through risk management: cooperative insurance in small-holder aquaculture systems. *Heliyon*, 4(9), e00799, doi:10.1016/j.heliyon.2018.e00799.
 - Watson, S. et al., 2016b: Dietary exposure to aflatoxin and micronutrient status among young children from Guinea. *Mol. Nutr. Food Res.*, **60**(3), 511-518, doi:10.1002/mnfr.201500382.
 - Watts, N. et al., 2021: The 2020 report of The Lancet Countdown on health and climate change: responding to converging crises. *Lancet*, **397**(10269), 129-170, doi:10.1016/S0140-6736(20)32290-X.
 - Watts, N. et al., 2018: The Lancet Countdown on health and climate change: from 25 years of inaction to a global transformation for public health. *Lancet*, **391**(10120), 581-630, doi:10.1016/S0140-6736(17)32464-9.
 - Weatherdon, L. V. et al., 2016: Observed and Projected Impacts of Climate Change on Marine Fisheries, Aquaculture, Coastal Tourism, and Human Health: An Update. *Front. Mar. Sci.*, **3**(APR), doi:10.3339/fmars.2076.00048.
 - Webber, H. et al., 2018: Diverging importance of drought stress for maize and winter wheat in Europe. *Nat Commun*, **9**(1), 4249, doi:10.1038/s41467-018-06525-2.
 - Webber, S., 2017: Circulating climate services: Commercializing science for climate change adaptation in Pacific Islands. *Geoforum*, **85**(November 2016), 82-91, doi:10.1016/j.geoforum.2017.07.009.
 - Webster, C. R., M. A. Jenkins and S. Jose, 2006: Woody invaders and the challenges they pose to forest ecosystems in the eastern United States. *J. For.*, **104**(7), 366-374, doi:10.1093/jof/104.7.366.
- Weerakoon, D. K. and S. Wijesundara (eds.), 2012: *The National Red List 2012 of Sri Lanka; Conservation*Status of the Fauna and Flora, Ministry of the Environment,, Colombo, Sri Lanka, 452 pp. ISBN 9789550033553.
- WEF, 2017: The Global Risks Report 2017. World Economic Forum, 78 pp.
- Wegner, K. et al., 2016: Effects of temperature and temperature-humidity index on the reproductive performance of sows during summer months under a temperate climate. *Anim Sci J*, **87**(11), 1334-1339, doi:10.1111/asj.12569.

- Weidner, T. and A. D. Yang, 2020: The potential of urban agriculture in combination with organic waste valorization: Assessment of resource flows and emissions for two european cities. *J. Clean. Prod.*, **244**, doi:10.1016/j.jclepro.2019.118490.
 - Wein, E. E., M. M. R. Freeman and J. C. Makus, 1996: Use of and preference for traditional foods among the Belcher Island Inuit. *Arctic*, **49**(3), 256-264.
 - Weindl, I. et al., 2017: Livestock production and the water challenge of future food supply: Implications of agricultural management and dietary choices. *Glob. Environ. Change*, **47**, 121-132, doi:10.1016/j.gloenvcha.2017.09.010.
 - Weindl, I. et al., 2015: Livestock in a changing climate: production system transitions as an adaptation strategy for agriculture. *Environ. Res. Lett.*, **10**(9), 094021, doi:10.1088/1748-9326/10/9/094021.
 - Weinreb, A., G. Stecklov and A. Arslan, 2020: Effects of changes in rainfall and temperature on age- and sex-specific patterns of rural-urban migration in sub-Saharan Africa. *Population and Environment*, 42(2), 219--254, doi:10.1007/s11111-020-00359-1.
 - Weitz, N., C. Strambo, E. Kemp-Benedict and M. Nilsson, 2017: Closing the governance gaps in the water-energy-food nexus: Insights from integrative governance. *Glob. Environ. Change*, **45**, 165-173, doi:10.1016/j.gloenvcha.2017.06.006.
 - Wells, M. L. et al., 2020: Future HAB science: Directions and challenges in a changing climate. *Harmful Algae*, **91**, 101632, doi:10.1016/j.hal.2019.101632.
 - Weltzien, E. et al., 2019: Long-term collaboration between farmers' organizations and plant breeding programmes: Sorghum and pearl millet in West Africa. [Westengen, O. T. and T. Winge (eds.)]. Routledge, London and New York, pp. 29-48.
 - Wenndt, A. J., H. K. Sudini, P. Pingali and R. Nelson, 2021: Farmer research networks enable community-based mycotoxin management in rural Indian villages. *Agric. Syst.*, **192**, 103192, doi:10.1016/j.agsy.2021.103192.
 - Wesche, S. D. and H. M. Chan, 2010: Adapting to the impacts of climate change on food security among Inuit in the Western Canadian Arctic. *EcoHealth*, 7(3), 361-373, doi:10.1007/s10393-010-0344-8.
 - West, T. A. P., 2016: Indigenous community benefits from a de-centralized approach to REDD plus in Brazil. *Clim. Policy*, **16**(7), 924-939, doi:10.1080/14693062.2015.1058238.
 - Westengen, O. T. and T. Berg, 2016: Crop Adaptation to Climate Change in SSA: The Role of Genetic Resources and Seed Systems. In: *Climate Change and Multi-Dimensional Sustainability in African Agriculture*. Springer International Publishing, Cham, pp. 327-343.
 - Westengen, O. T. and A. K. Brysting, 2014: Crop adaptation to climate change in the semi-arid zone in Tanzania: the role of genetic resources and seed systems. *Agric. Food Secur.*, **3**(1), 3-3, doi:10.1186/2048-7010-3-3.
 - Westengen, O. T., R. Haug, P. Guthiga and E. Macharia, 2019: Governing Seeds in East Africa in the Face of Climate Change: Assessing Political and Social Outcomes. *Front. Sustain. Food Syst.*, **3**, doi:10.3389/fsufs.2019.00053.
 - Westengen, O. T. et al., 2018: A climate for commerce: the political agronomy of conservation agriculture in Zambia. *Agric. Hum. Values*, **35**(1), 255-268, doi:10.1007/s10460-017-9820-x.
 - Westmeijer, G. et al., 2019: Mechanistic niche modelling to identify favorable growth sites of temperate macroalgae. *Algal Research-Biomass Biofuels and Bioproducts*, **41**, doi:10.1016/j.algal.2019.101529.
 - Westoby, R., K. E. McNamara, R. Kumar and P. D. Nunn, 2020: From community-based to locally led adaptation: Evidence from Vanuatu. *Ambio*, **49**(9), 1466-1473, doi:10.1007/s13280-019-01294-8.
 - Weyant, C. et al., 2018: Anticipated burden and mitigation of carbon-dioxide-induced nutritional deficiencies and related diseases: A simulation modeling study. *PLoS Med*, **15**(7), e1002586, doi:10.1371/journal.pmed.1002586.
- WFP-FSIN, 2020: *Global Report on Food Crises: Joint Analysis for Better Decisions*. United Nations World Food Programme, Food Security Information Network.
- White, D., 2014: A perfect storm? Indigenous rights within a national REDD+ readiness process in Peru. *Mitig. Adapt. Strateg. Glob. Change*, **19**, 657-676, doi:10.1007/s11027-013-9523-6
- White, J. C. et al., 2017: A nationwide annual characterization of 25 years of forest disturbance and recovery for Canada using Landsat time series. *Remote Sens. Environ.*, **194**, 303-321, doi:10.1016/j.rse.2017.03.035.
- White, J. T. and C. Bunn, 2017: Growing in Glasgow: Innovative practices and emerging policy pathways for urban agriculture. *Land Use Policy*, **68**(August), 334-344, doi:10.1016/j.landusepol.2017.07.056.

8

9

10

11

13

14

15

16

17

18

19

20

21

22

23

24

25

26

27

28

29

30

31

32

33

34

35

36

37

38

39

40

41

42

43

44

45

46

47

48 49

50

- Whitfield, S., J. L. Dixon, B. P. Mulenga and H. Ngoma, 2015: Conceptualising farming systems for agricultural development research: Cases from Eastern and Southern Africa. *Agric. Syst.*, **133**, 54-62, doi:10.1016/j.agsy.2014.09.005.
- Whitmee, S. et al., 2015: Safeguarding human health in the Anthropocene epoch: report of The Rockefeller Foundation—Lancet Commission on planetary health. *The Lancet*, **386**(10007), 1973-2028, doi:10.1016/s0140-6736(15)60901-1.
 - Whitney, C. K., T. Conger, N. C. Ban and R. McPhie, 2020: Synthesizing and communicating climate change impacts to inform coastal adaptation planning. *FACETS*, **5**(1), 704-737, doi:10.1139/facets-2019-0027.
 - WHO, 2013: WHO traditional medicine strategy: 2014-2023. World Health Organization. ISBN 9241506091.
- WHO, 2021: The Global Health Observatory.
 - Wichelns, D., 2017: The water-energy-food nexus: Is the increasing attention warranted, from either a research or policy perspective? *Environ. Sci. Policy*, **69**, 113-123, doi:10.1016/j.envsci.2016.12.018.
 - Widianingsih, N. N., L. H. Schmidt and I. Theilade, 2019: Jernang (Daemonorops spp.) commercialization and its role for rural incomes and livelihoods in Southern Sumatra, Indonesia. *Forests, Trees and Livelihoods*, **28**(3), 143-159.
 - Wiebe, K. et al., 2015: Climate change impacts on agriculture in 2050 under a range of plausible socioeconomic and emissions scenarios. *Environ. Res. Lett.*, **10**(8), 085010, doi:10.1088/1748-9326/10/8/085010.
 - Wiesmeier, M. et al., 2019: Soil organic carbon storage as a key function of soils A review of drivers and indicators at various scales. *Geoderma*, **333**, 149-162, doi:10.1016/j.geoderma.2018.07.026.
 - Wijngaard, R. R. et al., 2017: The Impact of Climate Change on Metal Transport in a Lowland Catchment. *Water Air Soil Pollut*, **228**(3), 107, doi:10.1007/s11270-017-3261-4.
 - Wild, C. P., J. D. Miller and J. D. Groopman (eds.), 2015: *Mycotoxin Control in Low- and Middle-Income Countries*, IARC World Group Reports, International Agency for Research on Cancer,, Lyon, France, 66 pp. ISBN 9789283225102.
 - Wilkes, A. et al., 2017: Is cross-breeding with indigenous sheep breeds an option for climate-smart agriculture? *Small Rumin. Res.*, **147**, 83-88, doi:10.1016/j.smallrumres.2016.12.036.
 - Willett, W. et al., 2019: Food in the Anthropocene: the EAT-Lancet Commission on healthy diets from sustainable food systems. *Lancet*, **393**(10170), 447-492, doi:10.1016/S0140-6736(18)31788-4.
 - Williams, A. et al., 2016: Soil Water Holding Capacity Mitigates Downside Risk and Volatility in US Rainfed Maize: Time to Invest in Soil Organic Matter? *PLoS One*, **11**(8), e0160974-e0160974, doi:10.1371/journal.pone.0160974.
 - Williams, A. et al., 2018: A regionally-adapted implementation of conservation agriculture delivers rapid improvements to soil properties associated with crop yield stability. *Sci. Rep.*, **8**(1), 8467-8467, doi:10.1038/s41598-018-26896-2.
 - Williams, A. et al., 2015: Quantifying the response of cotton production in eastern Australia to climate change. *Clim. Change.* **129**(1-2), 183-196, doi:10.1007/s10584-014-1305-v.
 - Williams, P. H. and J. L. Osborne, 2009: Bumblebee vulnerability and conservation world-wide. *Apidologie*, 40(3), 367-387, doi:10.1051/apido/2009025.
 - Williamson, B., 2021: Cultural Burning in NSW: Challenges and Opportunities for Policy Makers and Aboriginal Peoples. CAEPR Working Paper, Canberra, ACT: Australian National University, Centre for Aboriginal Economic Policy Research (CAEPR).
 - Wilson, M. J. et al., 2015: Invasive slug pests and their parasites-temperature responses and potential implications of climate change. *Biol. Fertil. Soils*, **51**(6), 739-748, doi:10.1007/s00374-015-1022-3.
 - Winans, K., A. Kendall and H. Deng, 2017: The history and current applications of the circular economy concept. *Renewable and Sustainable Energy Reviews*, **68**, 825-833, doi:10.1016/j.rser.2016.09.123.
 - Winkler, J. A. et al., 2018: Potential impacts of climate change on storage conditions for commercial agriculture: an example for potato production in Michigan. *Clim. Change*, **151**(2), 275-287, doi:10.1007/s10584-018-2301-4.
- Witasari, A. I., 2016: Trust Building to Coordinate Collective Action in Reforestation Program. *Manajemen Hutan Tropika*, **22**(3), 192-201, doi:10.7226/jtfm.22.3.192.
- Wolde, A., T. Amsalu and M. M. Alemu, 2016: Social and Economic Impacts of Community Managed Reforestation and Natural Regeneration of Forestry Development, the Case of Humbo District, Ethiopia. *Environment and Natural Resources Research*, **6**(4), 36, doi:10.5539/enrr.v6n4p36.

- Wolz, K. J. et al., 2018: Frontiers in alley cropping: Transformative solutions for temperate agriculture. *Glob Chang Biol*, **24**(3), 883-894, doi:10.1111/gcb.13986.
 - Wood, S. A. and F. Baudron, 2018: Soil organic matter underlies crop nutritional quality and productivity in smallholder agriculture. *Agric. Ecosyst. Environ.*, **266**, 100-108, doi:10.1016/j.agee.2018.07.025.
 - Woodard, J. D., B. Sherrick, J. Coppess and D. J. Muth, 2019: *The Role of the Banking and Financing Sector in Encouraging Conservation Practices and Organic Transitions* Meridian Institute. Available at: https://foodandagpolicy.org/wp-content/uploads/sites/4/2019/09/2019-March-Role-of-Banking-and-Finance-in-Encouraging-Conservation-Practices.pdf.
 - Woodworth-Jefcoats, P. A., J. L. Blanchard and J. C. Drazen, 2019: Relative Impacts of Simultaneous Stressors on a Pelagic Marine Ecosystem. *Front. Mar. Sci.*, **6**, doi:10.3389/fmars.2019.00383.
 - Woolf, D., D. Solomon and J. Lehmann, 2018: Land restoration in food security programmes: synergies with climate change mitigation. *Clim. Policy*, **18**(10), 1260-1270, doi:10.1080/14693062.2018.1427537.
 - Woolway, R. I. and S. C. Maberly, 2020: Climate velocity in inland standing waters. *Nat. Clim. Change*, **10**(12), 1124-1129, doi:10.1038/s41558-020-0889-7.
 - Work, C., V. Rong, D. Song and A. Scheidel, 2019: Maladaptation and development as usual? Investigating climate change mitigation and adaptation projects in Cambodia. *Clim. Policy*, **19**(sup1), S47-S62, doi:10.1080/14693062.2018.1527677.
 - World Bank, 2010: *Economics of adaptation to climate change Synthesis report*. World Bank Washington, D.C. Available at: http://documents.worldbank.org/curated/en/646291468171244256/Economics-of-adaptation-to-climate-change-Synthesis-report.
 - World Bank, 2013: Fish to 2030: Prospects for Fisheries and Aquaculture. Agriculture and Environmental Services Discussion Paper No. 3, 1, World Bank, World Bank Group, Washington DC, USA, 80 pp. Available at: http://documents.worldbank.org/curated/en/458631468152376668/Fish-to-2030-prospects-for-fisheries-and-aquaculture (accessed 14/06/2021).
 - World Bank, 2016: Forest Action Plan Fy16-20. 1, World Bank, World Bank Group, Washington D.C., USA, 89 pp. Available at: https://documents-worldbank.org/en/publication/documents-reports/documentdetail/240231467291388831/forest-action-plan-fy16-20 (accessed 14/06/2021).
 - World Bank, 2018: Realigning Agricultural Support to Promote Climate-Smart Agriculture. Agriculture Global Practice Note, 1, World Bank, World Bank Group, Washington D.C., USA, 4 pp. Available at: https://documents.worldbank.org/en/publication/documents-reports/documentdetail/734701543906677048/realigning-agricultural-support-to-promote-climate-smart-agriculture (accessed 14/06/2021).
 - World Bank, 2019: *The World Governance Indicators*. Available at: https://info.worldbank.org/governance/wgi/.
 - World Bank, 2020: *The World Development Indicators: GDP (current US\$)*. Available at: https://data.worldbank.org/indicator/NY.GDP.MKTP.CD.
 - Wreford, A. and C. F. E. Topp, 2020: Impacts of climate change on livestock and possible adaptations: A case study of the United Kingdom. *Agric. Syst.*, **178**, 102737, doi:10.1016/j.agsy.2019.102737.
 - WRI, 2018: Creating a Sustainable Food Future: A Menu of Solutions to Feed Nearly 10 Billion People by 2050. World Resources Institute. Available at: https://www.wri.org/publication/creating-sustainable-food-future.
 - Wu, J., 2016: The distributions of Chinese yak breeds in response to climate change over the past 50 years. *Anim Sci J*, **87**(7), 947-958, doi:10.1111/asj.12526.
 - Wu, J. G., 2015: The response of the distributions of Asian buffalo breeds in China to climate change over the past 50 years. *Livestock Science*, **180**, 65-77, doi:10.1016/j.livsci.2015.07.005.
- Wu, K. S., Y. R. He, Q. J. Chen and Y. M. Zheng, 2020: Analysis on the damage and recovery of typhoon disaster based on UAV orthograph. *Microelectronics Reliability*, 107, doi:10.1016/j.microrel.2019.06.029.
 - Xiang, J., A. Hansen, D. Pisaniello and P. Bi, 2016: Workers' perceptions of climate change related extreme heat exposure in South Australia: a cross-sectional survey. *BMC Public Health*, **16**, 549, doi:10.1186/s12889-016-3241-4.
- Xin, Y. and F. Tao, 2019: Optimizing genotype-environment-management interactions to enhance productivity and eco-efficiency for wheat-maize rotation in the North China Plain. *Sci. Total Environ.*, **654**, 480-492, doi:10.1016/j.scitotenv.2018.11.126.
- Xinhua, Y. et al., 2017: *Fishery and aquaculture insurance in China*. FAO Fisheries and Aquaculture Circular, **1139**, FAO, Rome, 1-30 pp.

8

9

10

11

12

13

14

15

18

19

24

25 26

29

30

31

32

33

36

37

38

39

40

41

42

43

44

45

48

- Xu, H. Q. et al., 2019: Future increases in irrigation water requirement challenge the water-food nexus in the northeast farming region of China. *Agric. Water Manage.*, **213**, 594-604, doi:10.1016/j.agwat.2018.10.045.
- Xu, J. et al., 2008: Understanding land use, livelihoods, and health transitions among Tibetan nomads: a case from Gangga Township, Dingri County, Tibetan Autonomous Region of China. *EcoHealth*, **5**(2), 104-114, doi:10.1007/s10393-008-0173-1.
 - Yamamoto, T. et al., 2018: Application and development of genome editing technologies to the Solanaceae plants. *Plant Physiol. Biochem.*, **131**, 37-46, doi:10.1016/j.plaphy.2018.02.019.
 - Yan, Y. J. et al., 2017: Range shifts in response to climate, change of Ophiocordyceps sinensis, a fungus endemic to the Tibetan Plateau. *Biol. Conserv.*, **206**, 143-150, doi:10.1016/j.biocon.2016.12.023.
 - Yang, G., J. Roy, S. D. Veresoglou and M. C. Rillig, 2021: Soil biodiversity enhances the persistence of legumes under climate change. *New Phytol.*, **229**(5), 2945-2956, doi:10.1111/nph.17065.
 - Yang, J. et al., 2018: Quantifying the Sustainability of Water Availability for the Water-Food-Energy-Ecosystem Nexus in the Niger River Basin. *Earths Future*, **6**(9), 1292-1310, doi:10.1029/2018EF000923.
- Yang, X. F. et al., 2012: Climate change effects fruiting of the prize matsutake mushroom in China. *Fungal Diversity*, **56**(1), 189-198, doi:10.1007/s13225-012-0163-z.
 - Yang, Y. M. et al., 2014: Prediction of cotton yield and water demand under climate change and future adaptation measures. *Agric. Water Manage.*, **144**, 42-53, doi:10.1016/j.agwat.2014.06.001.
- Yeboah, T. et al., 2020: Hard work and hazard: Young people and agricultural commercialisation in Africa. *J. Rural Stud.*, **76**, 142--151, doi:10.1016/j.jrurstud.2020.04.027.
- Yengoh, G. T. and F. A. Armah, 2016: Land access constraints for communities affected by large-scale land acquisition in Southern Sierra Leone. *GeoJournal*, **81**(1), 103-122, doi:10.1007/s10708-014-9606-2.
 - Yengoh, G. T., F. A. Armah and K. Steen, 2015: Women's Bigger Burden: Disparities in Outcomes of Large Scale Land Acquisition in Sierra Leone. *Gender Issues*, **32**(4), 221-244, doi:10.1007/s12147-015-9140-7.
- Yeni, F. and H. Alpas, 2017: Vulnerability of global food production to extreme climatic events. *Food Res. Int.*, **96**(27-39), 27-39, doi:10.1016/j.foodres.2017.03.020.
 - Yetty, Y., B. Hariyadi and P. Murni, 2013: Studi Etnobotani Jernang (Daemonorops spp.) pada Masyarakat Desa Lamban Sigatal dan Sepintun Kecamatan Pauh Kabupaten Sarolangun Jambi. *Biospecies*, **6**(1).
 - Yi, Y. J., X. Cheng, Z. F. Yang and S. H. Zhang, 2016: Maxent modeling for predicting the potential distribution of endangered medicinal plant (H. riparia Lour) in Yunnan, China. *Ecol. Eng.*, **92**, 260-269, doi:10.1016/j.ecoleng.2016.04.010.
- Yi, Y. J. et al., 2018: The influence of climate change on an endangered riparian plant species: The root of riparian Homonoia. *Ecol. Indic.*, **92**, 40-50, doi:10.1016/j.ecolind.2017.05.004.
 - Yokohata, T. et al., 2020: MIROC-INTEG-LAND version 1: a global biogeochemical land surface model with human water management, crop growth, and land-use change. 4713-4747.
 - York, L., C. Heffernan, C. Rymer and N. Panda, 2017: A deterministic evaluation of heat stress mitigation and feed cost under climate change within the smallholder dairy sector. *Animal*, **11**(5), 900-909, doi:10.1017/S1751731116002706.
 - Young, H. and M. A. Ismail, 2019: Complexity, continuity and change: livelihood resilience in the Darfur region of Sudan. *Disasters*, **43 Suppl 3**(S3), S318-S344, doi:10.1111/disa.12337.
 - Young, N. and M. Liston, 2010: (Mis)managing a risk controversy: the Canadian salmon aquaculture industry's responses to organized and local opposition. *J. Risk Res.*, **13**(8), 1043-1065, doi:10.1080/13669877.2010.514429.
- Young, T. et al., 2019: Adaptation strategies of coastal fishing communities as species shift poleward. *ICES J. Mar. Sci.*, **76**(1), 93-103, doi:10.1093/icesjms/fsy140.
 - Yousefi, A. et al., 2020: Biometric indices of wild pistachio (Pistacia atlantica Desf.) trees under resin extraction in Western Iran. *Agroforestry Systems*, **94**(5), 1977-1988.
- Yu, H. et al., 2019: Targeted Gene Disruption in Pacific Oyster Based on CRISPR/Cas9 Ribonucleoprotein Complexes. *Mar Biotechnol (NY)*, **21**(3), 301-309, doi:10.1007/s10126-019-09885-v.
- Zabaniotou, A., 2018: Redesigning a bioenergy sector in EU in the transition to circular waste-based Bioeconomy-A multidisciplinary review. *J. Clean. Prod.*, **177**, 197-206, doi:10.1016/j.jclepro.2017.12.172.
- Zabel, F. et al., 2021: Large potential for crop production adaptation depends on available future varieties. *Glob Chang Biol*, doi:10.1111/gcb.15649.

14

20

21

22

23

24

25

26

27

31

32

33

34

35

50

51

- Zahra, W. et al., 2020: Economic Importance of Medicinal Plants in Asian Countries. In: *Bioeconomy for Sustainable Development*. Springer, pp. 359-377.
- Zaidi, S. S. et al., 2019: New plant breeding technologies for food security. *Science*, **363**(6434), 1390-1391, doi:10.1126/science.aav6316.
- Zalesny, R. S. et al., 2019: Positive water linkages of producing short rotation poplars and willows for bioenergy and phytotechnologies. *Wiley Interdisciplinary Reviews: Energy and Environment*, **8**(5), doi:10.1002/wene.345.
- Zampieri, M., A. Ceglar, F. Dentener and A. Toreti, 2017: Wheat yield loss attributable to heat waves, drought and water excess at the global, national and subnational scales. *Environ. Res. Lett.*, **12**(6), doi:10.1088/1748-9326/aa723b.
- Zandalinas, S. I. et al., 2018: Plant adaptations to the combination of drought and high temperatures. *Physiol. Plant.*, **162**(1), 2-12, doi:10.1111/ppl.12540.
 - Zander, K. K. et al., 2015: Heat stress causes substantial labour productivity loss in Australia. *Nat. Clim. Change*, **5**(7), 647-+, doi:10.1038/Nclimate2623.
- Zavaleta, C. et al., 2018: Multiple non-climatic drivers of food insecurity reinforce climate change maladaptation trajectories among Peruvian Indigenous Shawi in the Amazon. *PLoS One*, **13**(10), e0205714, doi:10.1371/journal.pone.0205714.
- Zellweger, F. et al., 2020: Forest microclimate dynamics drive plant responses to warming. *Science*, **368**(6492), 772-775, doi:10.1126/science.aba6880.
 - Zenger, K. R. et al., 2018: Genomic Selection in Aquaculture: Application, Limitations and Opportunities With Special Reference to Marine Shrimp and Pearl Oysters. *Front Genet*, **9**(693), 693, doi:10.3389/fgene.2018.00693.
 - Zhang, L. et al., 2016: Ethnobotanical study of traditional edible plants used by the Naxi people during droughts. *J Ethnobiol Ethnomed*, **12**(1), 39, doi:10.1186/s13002-016-0113-z.
 - Zhang, S., F. L. Tao and Z. Zhang, 2014: Rice reproductive growth duration increased despite of negative impacts of climate warming across China during 1981-2009. *Eur J Agron*, **54**, 70-83, doi:10.1016/j.eja.2013.12.001.
- Zhang, S. Z. et al., 2017a: Effects of elevated CO2 concentration and temperature on some physiological characteristics of cotton (Gossypium hirsutum L.) leaves. *Environ. Exp. Bot.*, **133**, 108-117, doi:10.1016/j.envexpbot.2016.10.001.
 - Zhang, Y., A. A. Malzahn, S. Sretenovic and Y. Qi, 2019: The emerging and uncultivated potential of CRISPR technology in plant science. *Nat Plants*, **5**(8), 778-794, doi:10.1038/s41477-019-0461-5.
 - Zhang, Y., Y. Wang and H. Niu, 2017b: Spatio-temporal variations in the areas suitable for the cultivation of rice and maize in China under future climate scenarios. *Sci. Total Environ.*, **601-602**, 518-531, doi:10.1016/j.scitotenv.2017.05.232.
- Zhang, Y. Q. W., B. A. McCarl, Y. B. Luan and U. Kleinwechter, 2018: Climate change effects on pesticide usage reduction efforts: a case study in China. *Mitig. Adapt. Strateg. Glob. Change*, **23**(5), 685-701, doi:10.1007/s11027-017-9755-y.
- Zhao, C. et al., 2017: Temperature increase reduces global yields of major crops in four independent estimates. *Proc Natl Acad Sci U S A*, **114**(35), 9326-9331, doi:10.1073/pnas.1701762114.
- Zhao, C. et al., 2019: A SIMPLE crop model. Eur J Agron, 104, 97-106, doi:10.1016/j.eja.2019.01.009.
- Zhao, Q. et al., 2018: Modeling impacts of climate change on the geographic distribution of medicinal plant <i>Fritillaria cirrhosa</i> D. Don. *Plant Biosystems An International Journal Dealing with all Aspects of Plant Biology*, **152**, 349-355, doi:10.1080/11263504.2017.1289273.
- Zhao, Z. et al., 2020: Potential distribution of Notopterygium incisum Ting ex H. T. Chang and its predicted responses to climate change based on a comprehensive habitat suitability model. *Ecol Evol*, **10**(6), 3004-3016, doi:10.1002/ece3.6117.
- Zhou, X. et al., 2014: Nutrient removal by prairie filter strips in agricultural landscapes. *Journal of Soil and Water Conservation*, **69**(1), 54-64, doi:10.2489/jswc.69.1.54.
 - Zhu, C. et al., 2018a: Carbon dioxide (CO2) levels this century will alter the protein, micronutrients, and vitamin content of rice grains with potential health consequences for the poorest rice-dependent countries. *Sci Adv*, **4**(5), eaaq1012, doi:10.1126/sciadv.aaq1012.
- Zhu, P. et al., 2018b: The important but weakening maize yield benefit of grain filling prolongation in the US Midwest. *Glob Chang Biol*, **24**(10), 4718-4730, doi:10.1111/gcb.14356.
- Zickfeld, K. et al., 2013: Long-Term Climate Change Commitment and Reversibility: An EMIC Intercomparison. *J. Clim.*, **26**(16), 5782-5809, doi:10.1175/Jcli-D-12-00584.1.

- Ziervogel, G., 2019: Building transformative capacity for adaptation planning and implementation that works for the urban poor: Insights from South Africa. *Ambio*, **48**(5), 494-506, doi:10.1007/s13280-018-1141-9.
 - Zimová, S. et al., 2020: Reducing rotation age to address increasing disturbances in Central Europe: Potential and limitations. *For. Ecol. Manag.*, **475**, doi:10.1016/j.foreco.2020.118408.
 - Zin, W. Y. L., P. Teartisup and P. Kerdseub, 2019: Evaluating Traditional Knowledge on Climate Change (TKCC): A Case Study in the Central Dry Zone of Myanmar. *Environment and Natural Resources Journal*, **17**(2), 1--29, doi:10.32526/ennrj.17.2.2019.09.
 - Zinsstag, J. et al., 2018: Climate change and One Health. *FEMS Microbiol. Lett.*, **365**(11), doi:10.1093/femsle/fny085.
 - Ziska, L. H., 2003: Evaluation of the growth response of six invasive species to past, present and future atmospheric carbon dioxide. *J. Exp. Bot.*, **54**(381), 395-404, doi:10.1093/jxb/erg027.
 - Ziska, L. H., 2014: Increasing minimum daily temperatures are associated with enhanced pesticide use in cultivated soybean along a latitudinal gradient in the mid-western United States. *PLoS One*, **9**(2), e98516, doi:10.1371/journal.pone.0098516.
 - Ziska, L. H., 2016: The role of climate change and increasing atmospheric carbon dioxide on weed management: Herbicide efficacy. *Agric. Ecosyst. Environ.*, **231**, 304-309, doi:10.1016/j.agee.2016.07.014.
- Ziska, L. H., 2020: Climate Change and the Herbicide Paradigm: Visiting the Future. *Agronomy*, **10**(12), doi:10.3390/agronomy10121953.
 - Ziska, L. H. and L. L. McConnell, 2016: Climate Change, Carbon Dioxide, and Pest Biology: Monitor, Mitigate, Manage. *J. Agric. Food Chem.*, **64**(1), 6-12, doi:10.1021/jf506101h.
 - Ziska, L. H. et al., 2016: Rising atmospheric CO2 is reducing the protein concentration of a floral pollen source essential for North American bees. *Proc Biol Sci*, **283**(1828), 20160414, doi:10.1098/rspb.2016.0414.
 - Zomer, R. J. et al., 2016: Global Tree Cover and Biomass Carbon on Agricultural Land: The contribution of agroforestry to global and national carbon budgets. *Sci Rep*, 6, 29987, doi:10.1038/srep29987.
 - Zoomers, E. B. and K. Otsuki, 2017: Addressing the impacts of large-scale land investments: Re-engaging with livelihood research. *Geoforum*, **83**, 164-171, doi:10.1016/j.geoforum.2017.01.009.
 - Zougmoré, R. et al., 2016: Toward climate-smart agriculture in West Africa: a review of climate change impacts, adaptation strategies and policy developments for the livestock, fishery and crop production sectors. *Agric. Food Secur.*, **5**(1), doi:10.1186/s40066-016-0075-3.
 - Zouré, C. et al., 2019: Modelling the water balance on farming practices at plot scale: Case study of Tougou watershed in Northern Burkina Faso. *CATENA*, **173**, 59-70, doi:10.1016/j.catena.2018.10.002.
 - Zumpf, C. et al., 2017: Yield and Water Quality Impacts of Field-Scale Integration of Willow into a Continuous Corn Rotation System. *Journal of Environmental Quality*, **46**(4), 811-818, doi:10.2134/jeq2017.02.0082.

