# WG III contribution to the Sixth Assessment Report

List of corrigenda to be implemented

The corrigenda listed below will be implemented in the Chapter during copy-editing.

# **CHAPTER 1**

Document (Chapter, Annex, Supp. Material)	Page (Based on the final pdf FGD version)	Line	Detailed information on correction to make
Chapter 1	Front page	Contributing	Alexandre Koberle is a LA, also listed as CA, needs to be removed
		Authors	from CA list. And CA list needs to be in alphabetical order.

# **Chapter 1: Introduction and Framing**

_	
$^{\prime}$	
,	
_	

1

- 3 Coordinating Lead Authors: Michael Grubb (United Kingdom) and Chukwumerije Okereke (Nigeria/
- 4 United Kingdom)
- 5 Lead Authors: Jun Arima (Japan), Valentina Bosetti (Italy), Ying Chen (China), James Edmonds (the
- 6 United States of America), Shreekant Gupta (India), Alexandre Koberle (Brazil), Snorre Kverndokk
- 7 (Norway), Arunima Malik (Australia), Linda Sulistiawati (Indonesia)
- 8 **Contributing Authors**: Diana Ürge-Vorsatz (Hungary), Lilia Caiado Couto (Brazil), Felix Creutzig
- 9 (Germany), Dipak Dasgupta (India), Kirsten Halsnaes (Denmark), Siir Kilkis (Turkey), Alexandre
- 10 Koberle (Brazil), Silvia Kreibiehl (Germany), Kennedy Mbeva (Kenya), Jan Minx (Germany) Peter
- Newman (Australia), Matthew Paterson (United Kingdom), Robert Lempert (the United States of
- 12 America), Jonathan Köhler (Germany), Jeremy Webb (New Zealand), Kate Ricke (the United States of
- 13 America)
- Review Editors: Ismail Elgizouli Idris (the Sudan), Jason Lowe (United Kingdom)
- 15 Chapter Scientists: Lilia Caiado Couto (Brazil), Ben Hinder (United Kingdom), Vimla Kanhye
- 16 (Mauritius)
- 17 **Date of Draft**: 27/11/2021

18

**1-**1

# **Table of Contents**

1

2

3	Chapter 1 Intr	oduction and Framing	1-1
4	Executive S	Summary	1-4
5	1.1 Intro	oduction	1-6
6	1.2 Prev	vious Assessments	1-7
7	1.2.1	Key findings from Previous Assessment Reports	1-7
8	1.2.2	Developments in Climate Science, Impacts and Risk	1-9
9	1.3 The	Multilateral Context, Emission Trends and Key Developments	
10	1.3.1	The 2015 Agreements	1-10
11	1.3.2	Global and regional emissions	1-13
12	1.3.3	Some Other Key Trends and Developments	1-17
13	Cross-ch	apter Box 1: The COVID-19 crisis: lessons, risks and opportunities for mitigation	1-17
14	1.4 Driv	vers and Constraints of Climate Mitigation and System Transitions/Transformation.	1-22
15	1.4.1	Services, sectors and urbanisation	1-22
16	1.4.2	Trade, consumption and leakage	1-23
17	1.4.3	Technology	1-24
18	1.4.4	Technology	1-26
19	1.4.5	Political economy	1-28
20	1.4.6	Equity and fairne s	1-29
21	1.4.7	Social innovation and behaviour change	1-29
22	1.4.8	Policy impacts	1-30
23	1.4.9	Legal framework and institutions	1-31
24	1.4.10	International cooperation	1-32
25	1.5 Emi	ssion Scenarios and Illustrative Mitigation Pathways (IMPs)	1-34
26	1.6 Ach	ieving mitigation in the context of sustainable development	1-38
27	1.61	The Climate Change and Development Connection	1-38
28	1.6.2	Concepts and frameworks for integrating climate mitigation and development:	1-39
29	1.6.3	Climate Mitigation, Equity and the Sustainable Development Goals (SDGs)	1-41
30	1.7 Four	Analytic Frameworks for understanding mitigation response strategies	1-44
31	1.7.1	Aggregated approaches: economic efficiency and global dynamics of mitigation	1-44
32	1.7.2	Ethical approaches	1-47
33	1.7.3	Transition and transformation processes	1-49
34	1.7.4	Approaches from psychology and politics of changing course	1-52
35	1.8 Feas	sibility and multi-dimensional assessment of mitigation	1-55
36	1.8.1	Building on the SR1.5 assessment framework: feasibility and enabling conditions.	1-55

.2 Illustrations of multi-dimensional assessment: lock-in, policies and Just Transition 1-5
Governing climate change1-59
Conclusions
Knowledge gaps1-62
Roadmap to the Report1-60
ently Asked Questions (FAQs)1-64
ences1-60
.6
1

#### **1 Executive Summary**

2

3 4

5

6

7

8

9

10

11

12

13

14

15

16

17

18

19

20

21

22

23

24

25

26

27

28

29

30

31

32

33

34

35

36 37

38 39

40

41

42

43

44

45

46

47

Global greenhouse gas (GHG) emissions continued to rise to 2019: the aggregate reductions implied by current Nationally Determined Contributions (NDCs) to 2030 would still make it impossible to limit warming to 1.5°C with no or limited overshoot, and would only be compatible with likely limiting warming below 2°C if followed by much steeper decline, hence limiting warming to either level implies accelerated mitigation actions at all scales (robust evidence, high agreement). Since the IPCC's Fifth Assessment Report (AR5), important changes that have emerged include the specific objectives established in the Paris Agreement of 2015 (for temperature, adaptation and finance), rising climate impacts, and higher levels of societal awareness and support for climate action. The growth of global GHG emissions has slowed over the past decade, and delivering the updated NDCs to 2030 would turn this into decline, but the implied global emissions by 2030 exceed pathways consistent with 1.5°C by a large margin, and are near the upper end of the range of modelled pathways which keep temperatures likely below 2°C. Continuing investments in carbon-inten ive activities at scale will heighten the multitude of risks associated with climate change and impede societal and industrial transformation towards low carbon development. Meeting the long-term temperature objective in the Paris Agreement therefore implies a rapid turn to an accelerating decline of GHG emissions towards 'net zero', which is implausible without urgent and ambitious action at all scales. The unprecedented COVID-19 pandemic has had far-reaching impacts on the global economic and social system, and recovery will present both challenges and opportunities for climate mitigation. {1.2, 1.3, 1.5, 1.6, Chapters 3 and 4}.

While there are some trade-offs, effective and equitable climate policies are largely compatible with the broader goal of sustainable development and effor s to eradicate poverty as enshrined in the 17 Sustainable Development Goals (SDGs) (robust evidence, high agreement). Climate mitigation is one of many goals that societies pursue in the context of sustainable development, as evidenced by the wide range of the SDGs. Climat mitigation has synergies and/or trade-offs with many other SDGs. There has been a strong relationship between development and GHG emissions, as historically both per capita and absolute emissions have risen with industrialisation. However, recent evidence shows countries can grow their economies while reducing emissions. Countries have different priorities in achieving the SDGs and reducing emissions as informed by their respective national conditions and capabilities. Given the differences in GHG emissions contributions, degree of vulnerabilities and impacts, as well as capacities within and between nations, equity and justice are important considerations for effective climate policy and for securing national and international support for deep decarbonisation Achieving sustainable global development and eradicating poverty as enshrined in the 17 SDGS wou d involve effective and equitable climate policies at all levels from local to global scale. Failure to address questions of equity and justice over time can undermine social cohesion and stability. International co-operation can enhance efforts to achieve ambitious global climate mitigation in the context of sustainable development. {1.4, 1.6, Chapters 2, 3, 4, 5, 13 and 17}.

The transition to a low carbon economy depends on a wide range of closely intertwined drivers and constraints, including policies and technologies where notable advances over the past decade have opened up new and large-scale opportunities for deep decarbonisation, and for alternative development pathways which could deliver multiple social and developmental goals (robust evidence, medium agreement). Drivers for and constraints against low carbon societal transition comprise economic and technological factors (the means by which services such as food, heating and shelter are provided and for whom, the emissions intensity of traded products, finance, and investment), socio-political issues (political economy, equity and fairness, social innovation and behaviour change), and institutional factors (legal framework and institutions, and the quality of international cooperation). In addition to being deeply intertwined all the factors matter to varying degrees, depending on prevailing

social, economic, cultural and political context. They often exert both push and pull forces at the same time, within and across different scales. The development and deployment of innovative technologies and systems at scale are important for achieving deep decarbonisation. In recent years, the cost of several low carbon technologies has declined sharply, alongside rapid deployment. Over twenty countries have also sustained emission reductions, and many more have accelerated energy efficiency and/or land-use improvements. Overall, however the global contribution is so far modest, at a few billion tonnes (tCO<sub>2</sub>e) of avoided emissions annually. {1.3, 1.4, Chapters 2, 4,13,14}.

Accelerating mitigation to prevent dangerous anthropogenic interference within the climate system will require the integration of broadened assessment frameworks and tools that combine multiple perspectives, applied in a context of multi-level governance (robust evidence, medium agreement). Analysing a challenge on the scale of fully decarbonising our economies entails integration of multiple analytic frameworks. Approaches to risk assessment and resilience, established across IPCC Working Groups, are complemented by frameworks for probing the challenges in implementing mitigation. Aggregate Frameworks include cost-effectiveness analysis towards given objectives, and cost-benefit analysis, both of which have been developing to take fuller account of advances in understanding risks and innovation, the dynamics of emitting systems and of climate impacts, and welfare economic theory including growing consensus on long term discounting. Ethical frameworks consider the fairness of processes and outcomes which can help ameliorate distributional impacts across income groups, countries and generations. Transition and transformation fram works explain and evaluate the dynamics of transitions to low-carbon systems arising from interactions amongst levels, with inevitable resistance from established socio-technical structures Psychological, behavioural and political frameworks outline the constraints (and opportunities) arising from human psychology and the power of incumbent interests. A comprehen ive understandi g of climate mitigation must combine these multiple frameworks. Together with established risk frameworks, collectively these help to explain potential synergies and trade-offs in mitigation, imply a need for a wide portfolio of policies attuned to different actors and levels of decision-making, and underpin 'just transition' strategies in diverse contexts. {1.2.2, 1.7, 1.8}.

The speed, direction and depth of any transition will be determined by choices in the, environmental, technological, economic, socio-cultural and institutional realms (robust evidence, high agreement). Transitions in specific systems can be gradual or rapid and disruptive. The pace of a transition can be impeded by 'lock-in' generated by existing physical capital, institutions, and social norms. The interaction between power, politics and economy is central in explaining why broad commitments do not always ranslate to urgent action. At the same time, attention to and support for climate policies and low carbon societal transition has generally increased, as the impacts have become more salient. Both public and private financing and financial structures strongly affect the scale and balance of high and low carbon investments. COVID-19 has strained public finances, and integrating climate finance into ongoing recovery strategies, nationally and internationally, can accelerate the diffusion of low carbon technologies and also help poorer countries to minimise future stranded assets. Societal & behavioural norms, regulations and institutions are essential conditions to accelerate low carbon transitions in multiple sectors, whilst addressing distributional concerns endemic to any major transition. {1.3.3, Cross-Chapter Box 1 in this chapter, 1.4, 1.8, Chapters 2-4 and 15}.

Achieving the global transition to a low-carbon, climate-resilient and sustainable world requires purposeful and increasingly coordinated planning and decisions at many scales of governance including local, subnational, national and global levels (robust evidence, high agreement). Accelerating mitigation globally would imply strengthening policies adopted to date, expanding the effort across options, sectors, and countries, and broadening responses to include more diverse actors and societal processes at multiple – including international – levels. Effective governance of climate change entails strong action across multiple jurisdictions and decision-making levels, including regular

1-5 Total pages: 106

evaluation and learning. Choices that cause climate change as well as the processes for making and implementing relevant decisions involve a range of non-nation state actors such as cities, businesses, and civil society organisations. At global, national and subnational levels, climate change actions are interwoven with and embedded in the context of much broader social, economic and political goals. Therefore, the governance required to address climate change has to navigate power, political, economic, and social dynamics at all levels of decision making. Effective climate-governing institutions, and openness to experimentation on a variety of institutional arrangements, policies and programmes can play a vital role in engaging stakeholders and building momentum for effective climate action. {1.4, 1.9, Chapters 8, 15, 17}.

#### 1.1 Introduction

This Report (WGIII) aims to assess new literature on climate mitigation including implications for global sustainable development. In this Sixth Assessment Cycle the IPCC has also published three Special Reports<sup>1</sup> all of which emphasise the rising threat of climate change and the implications for more ambitious mitigation efforts at all scales. At the same time, the Paris Agreement (PA) and the UN 2030 Agenda for Sustainable Development with its 17 Sustainable Development Goals (SDGs), both adopted in 2015, set out a globally agreed agenda within which climate mitigation efforts must be located. Along with a better understanding of the physica science basis of climate change (AR6 WGI), and vulnerabilities, impacts, and adaptation (AR6 WGII), the landscape of climate mitigation has evolved substantially since Fifth Assessment Report (AR5).

Since AR5, (IPCC 2014a) climate mitigation policies around the world have grown in both number and shape (Chapter 13). However, while the average rate of annual increase of CO<sub>2</sub> emissions has declined (Section 1.3.2) GHG emissions globally continued to rise, underlining the urgency of the mitigation challenge (Chapters 2, 3). Over twenty countries have cut absolute emissions alongside sustained economic growth, but the scale of mitigation action across countries remains varied and generally much slower than the pace required to meet the goals of the Paris Agreement (Section 1.3.2 in this chapter and Section 2.7 2 in Chapter 2). Per-capita GHG emissions between countries even at similar stages of economic development (based on GDP per capita) vary by a factor of three (Figure 1.6) and by more than two on consumption basis (Section 2.3 in Chapter 2).

The Special Report on 1.5°C underlined that humanity is now living with the "unifying lens of the Anthropocene" (SR 1.5 IPCC 2018a 52 & 53), that requires a sharpened focus on the impact of human activity on the climate system and the planet more broadly given 'planetary boundaries' (Steffen et al. 2015) including interdependencies of climate change and biodiversity (Dasgupta 2021). Recent literature assessed by WGs I and II of this AR6 underlines the urgency of climate action as cumulative CO<sub>2</sub> emissions, along with other greenhouses gases, drives the temperature change. Across AR6, global temperature changes are defined relative to the period 1850-1900, as in SR1.5 and collaboration with WGI enabled the use of AR6-calibrated emulators to assure consistency across the three Working Groups. The remaining 'carbon budgets' (see Annex I) associated with 1.5°C and 2°C temperature targets equate to about one (for 1.5°C) to three (for 2°C) decades of current emissions, as from 2020, but with significant variation depending on multiple factors including other gases (Figure 2.7 in Chapter

FOOTNOTE<sup>1</sup> These are the 'Special Report on the impacts of global warming of 1.5°C above pre-industrial levels and related global greenhouse gas emission pathways, in the context of strengthening the global response to the threat of climate change, sustainable development, and efforts to eradicate poverty' (hereafter SR1.5, 2018) (IPCC 2018b); the 'Special Report on Climate Change and Land' (SRCCL) (IPCC 2019c); and the 'Special Report on the Ocean and Cryosphere in a Changing Climate' (SROCC) (IPCC 2019b).

- 1 2; Cross-Working Group Box 1 in Chapter 3). For an outline of the WGIII approach to mitigation
- 2 scenarios, emission pathways implied by the Paris goals, and timing of peak and 'net zero' (Annex I
- and FAQ 1.3), see Section 1.5, and Chapter 3.
- 4 Strong differences remain in responsibilities for, and capabilities to, take climate action within and
- 5 between countries. These differences, as well as differences in the impact of climate change, point to
- 6 the role of collective action in achieving urgent and ambitious global climate mitigation in the context
- 7 of sustainable development, with attention to issues of equity and fairness as highlighted in several
- 8 chapters of the report (Chapters 4, 5, 14, 15, 17).
- 9 Innovation and industrial development of key technologies in several relevant sectors have transformed
- prospects for mitigation at much lower cost than previously assessed (Chapters 2 and 6-12). Large
- reductions in the cost of widely-available renewable energy technologies, along with energy efficient
- technologies and behavioural changes (Chapters 5 and 9–11), can enable societies to provide services
- with much lower emissions. However, there are still significant differences in the ability to access and
- 14 utilise low carbon technologies across the world (Chapter 4, 15, 16). New actors, including cities,
- businesses, and numerous non-state transnational alliances have emerged as important players in the
- 16 global effort to tackle climate change (Chapters 13–16).
- Along with continued development of concepts, models and technologies, there have been numerous
- insights from both the successes and failures of mitigation action that can inform future policy design
- and climate action. However, to date, policies and investmen s are still clearly inadequate to put the
- world in line with the PA's aims (Chapters 13, 15).
- 21 The greater the inertia in emission trends and carbon intensive investments, the more that CO<sub>2</sub> will
- continue to accumulate (Hilaire et al. 2019; IPCC 2019a). Overall, the literature points to the need for
- 23 a more dynamic consideration of intertwined challenges concerning the transformation of key GHG
- 24 emitting systems: to minimise the trade-offs, and maximise the synergies, of delivering deep
- decarbonisation whilst enhancing sustainable development.
- 26 This Chapter introduces readers to the AR6 WGIII Report and provides an overview of progress and
- 27 challenges, in three parts. Part A, introduces the climate mitigation challenge, provides key findings
- and developments since previous assessment, and reviews the main drivers for, and constraints against
- 29 accelerated climate action. Part B provides an assessment of the key frameworks for understanding the
- 30 climate mitigation challenge covering broad approaches like sustainable development and more specific
- economic, political and ethical framings. Part C briefly highlights the role of governance for steering
- 32 and coordinating efforts to acc lerate globally effective and equitable climate mitigation, notes the gaps
- in knowledge that have been identified in the process of assessment and provides a road map to the rest
- of the Report.

36

37

## 1.2 Previous Assessments

#### 1.2.1 Key findings from Previous Assessment Reports

- 38 Successive WGIII IPCC Assessments have emphasised the importance of climate mitigation along with
- 39 the need to consider broader societal goals especially sustainable development. Key insights from AR5
- and the subsequent three Special Reports (IPCC 2019b, 2018b, 2019c) are summarised below.
- 41 AR5 projected that in baseline scenarios (i.e. based on prevailing trends without explicit additional
- 42 mitigation efforts), Agriculture, Forestry and Other Land Uses (AFOLU) would be the only sector
- where emissions could fall by 2100, with some CO<sub>2</sub> removal (IPCC 2014b, p. 17). Direct CO<sub>2</sub> emissions
- 44 from energy were projected to double or even triple by 2050 (IPCC 2014b, p. 20) due to global

- 1 population and economic growth, resulting in global mean surface temperature increases in 2100 from
- 2 3.7°C to 4.8°C compared to pre-industrial levels. AR5 noted that mitigation effort and the costs
- 3 associated with ambitious mitigation differ significantly across countries, and in 'globally cost-
- effective' scenarios, the biggest reductions (relative to projections) occur in the countries with the 4
- 5 highest future emissions in the baseline scenarios (IPCC 2014b, p. 17). Since most physical capital (e.g.
- power plants, buildings, transport infrastructure) involved in GHG emissions is long-lived, the timing 6
- 7 of the shift in investments and strategies will be crucial (IPCC 2014b, p. 18).
- 8 A key message from recent Special Reports is the urgency to mitigate GHG emissions in order to avoid
- 9 rapid and potentially irreversible changes in natural and human systems (IPCC 2019b, 2018b, 2019a).
- 10 Successive IPCC reports have drawn upon increasing sophistication of modelling tools to project
- 11 emissions in the absence of ambitious decarbonisation action, as well as the emission pathways that
- 12 meet long term temperature targets. The SR1.5 examined pathways limiting warming to 1.5°C,
- 13 compared to historical baseline of 1850-1900, finding that "in pathways with no or limited overshoot
- 14 of 1.5°C, global net anthropogenic CO<sub>2</sub> emissions decline by about 45% from 2010 levels by 2030,
- 15 reaching net zero around 2050" (2045-2055 interquartile range); with 'overshoot' referring to higher
- 16 temperatures, then brought down by 2100 through 'net negative' emissions It found this would require
- rapid and far-reaching transitions in energy, land, urban and infrastructure (including transport and 17
- 18 buildings), and industrial systems (high confidence) (IPCC 2018b).
- 19 SR1.5 found that the Nationally Determined Contributions (NDCs) as declared under the Paris
- 20 Agreement (PA) would not limit warming to 1.5 C; despite ignificant updates to NDCs in 2020/21,
- 21 this remains the case though delivery of these more ambition NDCs would somewhat enhance the
- 22 prospects for staying below 2°C (Section 1.3.3)
- 23 AR5 WGIII and the Special Reports analysed economic costs associated with climate action. The
- 24 estimates vary widely depending on the assumptions made as to how ordered the transition is,
- 25 temperature target, technology availability, the metric or model used, among others (Chapter 6).
- 26 Modelled direct mitigation costs of pathways to 1.5°C, with no/limited overshoot, span a wide range,
- 27 but were typically 3-4 times higher than in pathw ys to 2°C (high confidence), before taking account
- 28 of benefits, including significant reduction in loss of life and livelihoods, and avoided climate impacts
- 29 (IPCC 2018b).
- 30 Successive IPCC Reports highlight a strong connection between climate mitigation and sustainable
- 31 development. Clim te mitigation and adaptation goals have synergies and trade-offs with efforts to
- 32 achieve susta nable development, including poverty eradication. A comprehensive assessment of
- 33 climate policy therefore involves going beyond a narrow focus on specific mitigation and adaptation
- 34 options to incorporate climate issues into the design of comprehensive strategies for equitable
- 35 sustainable development. At the same time, some climate mitigation policies can run counter to
- sustainable development and eradicating poverty, which highlights the need to consider trade-offs 36
- 37 alongside benefits. Examples include synergies between climate policy and improved air quality,
- 38 reducing premature deaths and morbidity (IPCC 2014b Fig SPM.6; AR6 WG1 sections 6.6.3 and 6.7.3),
- 39 but there would be trade-offs if policy raises net energy bills, with distributional implications. The 40
- Special Report on Climate Change and Land (SRCCL) also emphasises important synergies and trade-41 offs, bringing new light on the link between healthy and sustainable food consumption and emissions
- 42
- caused by the agricultural sector. Land-related responses that contribute to climate change adaptation
- 43 and mitigation can also combat desertification and land degradation and enhance food security (IPCC
- 44 2019a).
- 45 Previous ARs have detailed the contribution of various sectors and activities to global GHG emissions.
- 46 When indirect emissions (mainly from electricity, heat and other energy conversions) are included, the
- 47 four main consumption (end-use) drivers are industry, AFOLU, buildings and transport (Chapter 2,

- Figure 2.14), though the magnitude of these emissions can vary widely between countries. These –
- 2 together with the energy and urban systems which feed and shape end-use sectors define the sectoral
- 3 chapters in this AR6 WGIII report.
- 4 Estimates of emissions associated with production and transport of internationally traded goods were
- 5 first presented in AR5 WGIII, which estimated the 'embodied emission transfers' from upper-middle-
- 6 income countries to industrialised countries through trade at about 10 percent of CO<sub>2</sub> emissions in each
- 7 of these groups (IPCC 2014a Fig TS.5). The literature on this and discussion on their accounting has
- 8 grown substantially since then (Chapters 2 & 8).
- 9 The atmosphere is a shared global resource and an integral part of the "global commons". In the
- depletion/restoration of this resource, myriad actors at various scales are involved, for instance,
- 11 individuals, communities, firms and states. Inter alia, international cooperation to tackle ozone
- depletion and acid rain offer useful examples. AR5 noted that greater cooperation would ensue if
- policies are perceived as fair and equitable by all countries along the spectrum of economic
- development-implying a need for equitable sharing of the effort. A key takeaway from AR5 is that
- climate policy involves value judgement and ethics. (IPCC 2014a Box TS 1 "People and countries have
- 16 rights and owe duties towards each other. These are matters of justice, equity, o fairness. They fall
- within the subject matter of moral and political philosophy, jurisprudence, and economics." p. 37).
- International cooperation and collective action on climate change alongside local, national, regional and
- 19 global policies will be crucial to solve the problem, and this report notes cooperatie approaches beyond
- simple 'global commons' framings (Chapters 13, 14).
- 21 AR5 (all Working Group Reports) also underlined that climate policy inherently involves risk and
- 22 uncertainty (in nature, economy, society and individuals). To help evaluate responses, there exists a rich
- suite of analytical tools, for example, cost-benefit analysis, cost-effectiveness analysis, multi-criteria
- 24 analysis, expected utility theory and catastrophe and risk models. All have pros and cons, and have been
- 25 further developed in subsequent literature and AR6 (next section).
- Recent Assessments (IPCC 2014a, 2018b) began to consider the role of individual behavioural choices
- and cultural norms in driving en rgy and food patterns. Notably, SR1.5 (Section 4.4.3 in Chapter 4)
- outlined emerging evidence on the potential for changes in behaviour, lifestyle and culture to contribute
- 29 to decarbonisation (an lower the cost); for the first time, AR6 devotes a whole chapter (Chapter 5) to
- 30 consider these and other underlying drivers of energy demand, food choices and social aspects.

#### 1.2.2 Developments in Climate Science, Impacts and Risk

- 32 The assessment of the Physical Science Basis (IPCC WGI AR6) documents sustained and widespread
- changes in the atmosphere, cryosphere, biosphere and ocean, providing unequivocal evidence of a world
- 34 that has warmed, associated with rising atmospheric CO<sub>2</sub> concentrations reaching levels not experienced
- in at least the last 2 million years. Aside from temperature, other clearly discernible, human-induced
- 36 changes beyond natural variations include declines in Arctic Sea ice and glaciers, thawing of
- permafrost, and a strengthening of the global water cycle (WG1 SPM A.2, B.3 and B.4). Oceanic
- changes include rising sea level, acidification, deoxygenation, and changing salinity (WG1 SPM B.3).
- 39 Over land, in recent decades, both frequency and severity have increased for hot extremes but decreased
- 40 for cold extremes; intensification of heavy precipitation is observed in parallel with a decrease in
- 41 available water in dry seasons, along with an increased occurrence of weather conditions that promote
- 42 wildfires.

31

- 43 In defining the objective of international climate negotiations as being to 'prevent dangerous
- 44 anthropogenic interference' (Article 2 UNFCCC 1992), the UNFCCC underlines the centrality of risk
- 45 framing in considering the threats of climate change and potential response measures. Against the
- background of 'unequivocal' (AR4) evidence of human-induced climate change, and the growing

1-9 Total pages: 106

- 1 experience of direct impacts, the IPCC has sought to systematise a robust approach to risk and risk
- 2 management.
- 3 In AR6 the IPCC employs a common risk framing across all three working groups and provides
- 4 guidance for more consistent and transparent usage (AR6 WGI Cross-Chapter Box 3 in Chapter 1; AR6
- 5 WGII 1.4.1; IPCC risk guidance). AR6 defines risk as "the potential for adverse consequences for
- 6 human or ecological systems, recognising the diversity of values and objectives associated with such
- 7 systems" (Annex I), encompassing risks from both potential impacts of climate change and human
- 8 responses to it (Reisinger et al. 2020). The risk framing includes steps for identifying, evaluating, and
- 9 prioritising current and future risks; for understanding the interactions among different sources of risk;
- 10 for distributing effort and equitable sharing of risks; for monitoring and adjusting actions over time
- while continuing to assess changing circumstances; and for communications among analysts, decision-
- makers, and the public.
- 13 Climate change risk assessments face challenges including a tendency to mis-characterise risks and pay
- insufficient attention to the potential for surprises (Weitzman 2011; Aven and Renn 2015 Stoerk et al.
- 15 2018). Concepts of resilience and vulnerability provide overlapping alternative entry points to
- understanding and addressing the societal challenges caused and exacerbat d by climate change (AR6,
- 17 WGII, Chapter 1.2.1).
- 18 AR6 WGII devotes a full chapter (17) to 'Decision-Making Options for Managing Risk', detailing the
- analytic approaches and drawing upon the *Cynefin* classification of Known, Knowable, Complex and
- 20 Chaotic systems (17.3.1). With deep uncertainty, risk management often aims to identify specific
- 21 combinations of response actions and enabling institutions that increase the potential for favourable
- 22 outcomes despite irreducible uncertainties (AR6 WGII Chapter 17 Cross-Chapter Box DEEP; also
- 23 (Marchau et al. 2019; Doukas and Nikas 2020).
- 24 Literature trying to quantify the cost of climate damages has continued to develop. Different
- 25 methodologies systematically affect outcomes, with recen estimates based on empirical approaches –
- 26 econometric measurements based on actual impacts 'categorically higher than estimates from other
- 27 approaches' (Cross-Working Group Box ECONOMIC in WGII Chapter 16, Section 16.6.2). This, along
- with other developments strengthen foundations for calculating a 'social cost of carbon'. This informs
- 29 a common metric for comparing different risks and estimating benefits compared to the costs of GHG
- 30 reductions and other risk reducing options (Section 1.7.1); emissions mitigation itself also involves
- 31 multiple uncertain ies, which alongside risks can also involve potential opportunities (Section 1.7.3).
- 32 Simultaneously, the literature increasingly emphasises the importance of multi-objective risk
- assessment and management (e.g., representative key risks in WGII Chapter 16), which may or may
- not corre ate with any single estimate of economic value (AR6 WGII 1.4.1; IPCC risk guidance). Given
- 35 the deep uncertainties and risks, the goals established (notably in the Paris Agreement and SDGs) reflect
- 36 negotiated outcomes informed by the scientific assessment of risks.

38

### 1.3 The Multilateral Context, Emission Trends and Key Developments

- 39 Since AR5, there have been notable multilateral efforts which help determine the context for current
- 40 and future climate action. This section summarises key features of this evolving context.

#### 41 **1.3.1** The 2015 Agreements

- In 2015 the world concluded four major agreements that are very relevant to climate action. These
- 43 include: the Paris Agreement under the 1992 United Nations Framework Convention on Climate

1-10 Total pages: 106

- 1 Change (UNFCCC), the UN agreements on Disaster Risk Reduction (Sendai) and Finance for
- 2 Development (Addis Ababa), and the Sustainable Development Goals (SDGs).
- 3 The Paris Agreement (PA). The Paris Agreement aims to "hold the increase in the global average
- 4 temperature to well below 2°C above pre-industrial levels and pursuing efforts to limit the temperature
- 5 increase to 1.5°C above pre-industrial levels" (UNFCCC 2015), alongside goals for adaptation (IPCC
- 6 WGII), and 'aligning financial flows' (below), so as "to strengthen the global response to the threat of
- 7 climate change, in the context of sustainable development and efforts to eradicate poverty."
- 8 The Paris Agreement is predicated on encouraging progressively ambitious climate action from all
- 9 countries on the basis of Nationally Determined Contributions (Rajamani 2016; Clémençon 2016). The
- NDC approach requires countries to set their own level of ambitions for climate change mitigation but
- within a collaborative and legally binding process to foster ambition towards the agreed goals (Falkner
- 12 2016a; Bodansky 2016). The PA entered into force in November 2016 and as of February 2021 it has
- 13 190 Parties (out of 197 Parties to the UNFCCC).
- 14 The PA also underlines "the principle of common but differentiated responsibilities and respective
- capabilities, in the light of different national circumstances" (PA Article 2 para 2), and correspondingly
- that "developed country Parties should continue taking the lead by undertaking economy-wide absolute
- 17 emission reductions". It states that developing country Par ies should continue enhancing their
- 18 mitigation efforts, and are encouraged to move over time towards economy-wide emission reduction or
- 19 limitation targets in the light of different national circumstances.
- 20 The Paris Agreement's mitigation goal implies "to achieve a balance between anthropogenic emissions
- 21 by sources and removals by sinks of greenhouse gases in the second half of this century" (PA Article 4
- 22 para 1). The Paris Agreement provides for 5-yearly stocktakes in which Parties have to take collective
- 23 stock on progress towards achieving its purposes and its long-term goal in the light of equity and
- 24 available best science (PA Article 14). The first global stocktake is scheduled for 2023. (PA Article 14
- 25 para 3).
- 26 The Paris Agreement aims to make 'finance flows con istent with a pathway towards low greenhouse
- 27 gas emissions and climate-resilient development' (PA Article 2.1C). In keeping with the acknowledged
- 28 context of global sustainable development and poverty eradication, and the corresponding aims of
- 29 aligning finance and agreed differentiating principles as indicated above, "...the developed country
- 30 parties are to assist developing country parties with financial resources" (PA Article 9). The Green
- 31 Climate Fund (GCF), an operating entity of the UNFCCC Financial Mechanism to finance mitigation
- 32 and adaptation efforts in developing countries (GCF 2020), was given an important role in serving the
- 33 Agreement and supporting PA goals.. The GCF gathered pledges worth USD 10.3 billion, from
- developed and developing countries, regions, and one city (Paris) (Antimiani et al. 2017; Bowman and
- 35 Minas 2019). Financing has since increased but remains short of the goal to mobilise USD100 billion
- 36 by 2020 (Chapter 15).
- 37 Initiatives contributing to the Paris Agreement goals include the Non-State Actor Zone for Climate
- 38 Action (NAZCA or now renamed as Global Climate Action) portal, launched at COP20 (December
- 39 2014) in Lima, Peru, to support city-based actions for mitigating climate change (Mead 2015) and
- 40 Marrakech Partnership for Global Climate Action which is a UNFCCC-backed series of events intended
- 41 to facilitate collaboration between governments and the cities, regions, businesses and investors that
- 42 must act on climate change.
- 43 Details of the Paris Agreement, evaluation of the Kyoto Protocol, and other key multilateral
- 44 developments since AR5 relevant to climate mitigation including the CORSIA aviation agreement
- 45 adopted under ICAO, the IMO shipping strategy, and the Kigali Amendment to the Montreal Protocol
- on HFCs, are discussed in Chapter 14.

- 1 SDGs. In September 2015, the UN endorsed a universal agenda – 'Transforming our World: the 2030 2 Agenda for Sustainable Development'. The agenda adopted 17 non-legally-binding SDGs and 169 3 targets to support people, peace, prosperity, partnerships and the planet. While climate change is 4 explicitly listed as SDG13, the pursuit of the implementation of the UNFCCC is relevant for a number 5 of other goals including SDG 7 (clean energy for all), 9 (sustainable industry), and 11 (sustainable 6 cities), 12 (responsible consumption and production) as well as those relating to life below water (14) 7 and on land (15) (Biermann et al. 2017). Mitigation actions could have multiple synergies and trade-8 offs across the SDGs (Chapter 17; Pradhan et al. 2017) and their net effects depend on the pace and 9 magnitude of changes, the specific mitigation choices and the management of the transition. This 10 suggests that mitigation must be pursued in the broader context of sustainable development as explained 11 in Section 1.6
- 12 Finance. The Paris Agreement's finance goal (above) reflects a broadened focus, beyond the costs of 13 climate adaptation and mitigation, to recognising that a structural shift towards low carbon climate-14 resilient development pathways requires large scale investments that engage the wider financial system 15 (15.1 and 15.2.4). The SR1.5C report estimated that 1.5°C pathways would require increased investment 16 of 0.5-1% of global GDP between now and 2050, which is up to 2.5% of global savings / investment 17 over the period. For low- and middle-income countries, SDG-compatible infrastructure investments in the most relevant sectors are estimated to be around 4-5% of their GDP, and 'infrastructure investment 18 19 paths compatible with full decarbonisation in the second half of the century n ed not cost more than 20 more-polluting alternatives' (Rozenberg and Fay 2019).
- The parallel 2015 UN Addis Ababa Conference on Finance for Development, and its resulting Action Agenda, aims to 'address the challenge of financing ... to end poverty and hunger, and to achieve sustainable development in its three dimensions through promoting inclusive economic growth, protecting the environment, and promoting social inclusion.' The Conference recognises the significant potential of regional co-operation and provides a forum for discussing the solutions to common challenges faced by developing countries (15.6.4)
- 27 Alongside this, private and blended climate finance is increasing but is still short of projected 28 requirements consistent with Paris Agreement goals (15.3.2.1). The financing gap is particularly acute 29 for adaptation projects, especially in vulnerable developing countries. From a macro-regulatory 30 perspective, there is gro ing recognition that substantial financial value may be at risk from changing 31 regulation and technology in a low-carbon transition, with potential implications for global financial 32 stability (15.6.3). To date, the most significant governance development is the Financial Stability 33 Board's Task Force on Climate-related Financial Disclosure (TCFD) and its recommendations that 34 investors and companies consider climate change risks in their strategies and capital allocation, so 35 investors can make informed decisions (TCFD 2018), welcomed by over 500 financial institutions and 36 companies as signatories, albeit with patchy implementation (1.4. 4; 15.6.3).
- 37 Talanoa Dialogue and Just Transition. As mandated at Paris COP21 and launched at COP23, the 38 'Talanoa Dialogue' (UNFCCC 2018a) emphasised holistic approaches across multiple economic 39 sectors for climate change mitigation. At COP24 also, the Just Transition Silesia Declaration, focusing 40 on the need to consider social aspects in designing policies for climate change mitigation was signed 41 by 56 heads of state (UNFCCC 2018b). This underlined the importance of aiming for a 'just transition' 42 in terms of reducing emissions, at the same time preserving livelihoods and managing economic risks 43 for countries and communities that rely heavily on emissions-intensive technologies for domestic 44 growth (Markkanen and Anger-Kraavi 2019), and for maintaining ecosystem integrity through nature-45 based solutions.

1-12 Total pages: 106

#### 1.3.2 Global and regional emissions

Global GHG emissions have continued to rise since AR5, though the average rate of emissions growth slowed, from 2.4% (from 2000-2010) to 1.3% for 2010-2019 (Figure 1.1). After a period of exceptionally rapid growth from 2000 as charted in AR5, global fossil-fuel- and industry-related (FFI) CO<sub>2</sub> emissions almost plateaued between 2014 and 2016 (while the global economy continued to expand (World Bank 2020), but increased again over 2017-19, the average annual growth rate for all GHGs since 2014 being around 0.8%% yr<sup>-1</sup> (IPCC/EDGAR emissions database). Important driving factors include population and GDP growth, as illustrated in panels (b) and (c) respectively. The pause in emissions growth reflected interplay of strong energy efficiency improvements and low-carbon technology deployment, but these did not expand fast enough to offset the continued pressures for overall growth at global level (UNEP 2018a; IEA 2019a). However, since 2013/14, the decline in global emissions intensity (GHG/GDP) has accelerated somewhat, and global emissions growth has averaged slightly slower than population growth (Figure 1.1d), which if sustained would imply a peak of global CO<sub>2</sub> (GHG) emissions per-capita, at about 5tCO<sub>2</sub>/person (/7tCO<sub>2</sub>e/person) respectively.

3

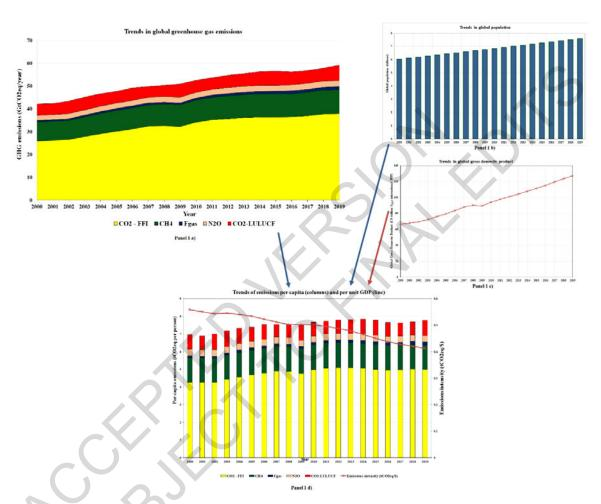


Figure 1 1: Glob 1 emission trends since 2000 by groups of gases: absolute, per-capita, and intensity

Note: Shows  $CO_2$  from fossil fuel combustion and industrial processes (FFI);  $CO_2$  from Agriculture, Forestry and Other Land use (AFOLU); methane (CH<sub>4</sub>); nitrous oxide (N<sub>2</sub>O); fluorinated gases (F-gases). Gases reported in Gt  $CO_2$ eq converted based on AR6 global warming potentials with 100-year time horizon (GWP-100).

- 1 Due to its much shorter lifetime, methane has disproportionate impact on near-term temperature, and is
- 2 estimated to account for almost a third of the warming observed to date (AR6 WG1 SPM; WG-III Chapter
- 3 2, Figure 2.4). Methane reductions could be particularly important in relation to near- and medium-term
- 4 temperatures, including through counteracting the impact of reducing short-lived aerosol pollutants which
- 5 have an average cooling effect.<sup>2</sup>
- 6 The land-use component of CO<sub>2</sub> emissions has different drivers and particularly large uncertainties (Chapter
- 7 2, Figures 2.2, 2.5), hence is shown separately. Also, compared to AR5, new evidence showed that the
- 8 AFOLU CO<sub>2</sub> estimates by the global models assessed in this report are not necessarily comparable with
- 9 national GHG inventories, due to different approaches to estimate the 'anthropogenic' CO2 sink Possible
- ways to reconcile these discrepancies are discussed in Chapter 7.
- Regional trends have varied. Emissions from most countries continued to grow, but in absolute terms, 32
- 12 countries reduced energy-and-industry-CO<sub>2</sub> emissions for at least a decade, and 24 reduced overall GHG
- 13 (CO<sub>2</sub>-eq) emissions over the same period, but only half of them by more than 10% over the period in each
- case (Chapter 2).<sup>3</sup> In total, developed country emissions barely changed from 2010, whilst those from the
- rest of the world grew.
- Figure 1.2 shows the distribution of regional CO<sub>2</sub> (GHG emissions) (a) per capita and (b) per GDP based
- on purchasing power parity (GDP<sub>ppp</sub>) of different country groupings in 2019. Plotted against population and
- 18 GDP respectively, the area of each block is proportional to the region's emissions. Compared to the
- equivalent presentations in 2004 (AR4, SPM 3) and 2010 (AR5, Figure 1.8), East Asia now forms
- substantially the biggest group, whilst at about 8(/10tCO<sub>2</sub>eq) per person, its emissions per-capita remain
- about half that of north America. In contrast a third of the world's population, in southern Asia and Africa,
- 22 emit on average under 2 (2.5tCO<sub>2</sub>eq) per person, little more than in the previous Assessments. Particularly
- for these regions there continue to be substantial differences in the GDP, life expectancy and other measures
- of wellbeing (see Figure 1 6).

FOOTNOTE<sup>2</sup> Indeed, cooling effects of anthropogenic aerosols (organic carbon, black carbon, sulphates, nitrates), which are also important compon nts of local air pollution (Myhre et al. 2013; WGI SPM D1.7) may in global average be of similar magnitude to warming from methane at present. Mitigation which reduces such aerosol masking could thereby increase global t mperatures, and reducing methane emissions would offset this much more rapidly than reducing CO<sub>2</sub> becaus of its relatively short lifetime, with the combined effects which could counterbalance each other (WGI SPM D1.7). Methane is thus particularly important in determining whether or when 1.5C is reached for example.

FOOTNOTE 3 With some exclusions for countries which were very small or undergoing economic collapse: Energy-and Industry-CO2 emissions in 2018 were below 2010 levels in 32 developed countries, but only in 24 when including other GHGs. Reductions were by less than 10% in half these countries. Data from Chapter 2: see (2.2.3) and Figure 2.11 for panel of countries that have sustained territorial emission reductions longer than 10 years, as analysed in Lamb et al. (2021), and decomposition analysis of national trends in Xia et al. (2021). The previously rising trend of 'outsourced/embodied emissions' associated with goods imported into developed countries peaked in 2006, but detailed data on this are only available EEI-CO2, to 2018 (Section 2.3 in Chapter 2). See Chapter 3 for reduction rates associated with 1.5 and 2°C.

1-15 Total pages: 106

Total pages: 106

6

7

8 9

10

11

12

13

14

15

16

17

18

19

20

- 1 Emissions per unit GDP are much less diverse than per-capita, and have also converged significantly.
- 2 Poorer countries tend to show higher energy/emissions per unit GDP partly because of higher reliance on
- basic industries, and this remains the case, though in general their energy/GDP has declined faster.
- 4 Many developed country regions are net importers of energy-intensive goods, and emissions are affected
- 5 by the accounting of such 'embodied emissions'. Panels (c) and (d) show results (only available for CO<sub>2</sub>,
  - to 2018) on the basis of consumption-footprints which include emissions embodied in traded goods. This
  - makes modest changes to the relative position of different regions (for further discussion see Chapter 2).

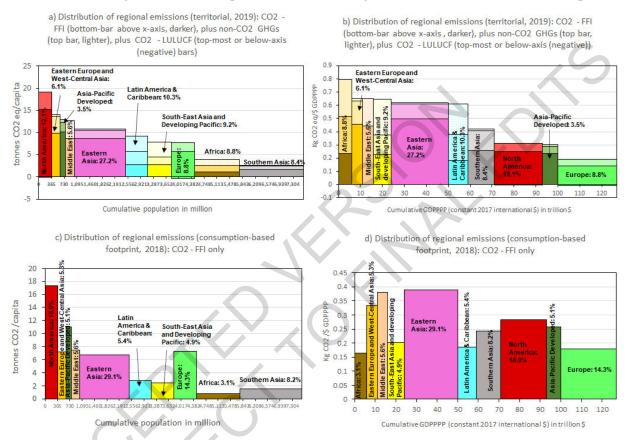


Figure 1.1: Distribution of regional GHG emissions for 10 broad global regions according to territorial accounting (panels a & b, GHG emissions) and consumption-based accounting (panels c & d, CO<sub>2</sub>-FFI emissions only).

GHG missions are categorised into: Fossil fuel and industry (CO<sub>2</sub>-FFI), Land use, land use change, forestry (CO<sub>2</sub>-LULUCF) nd other greenhouse gases (methane, nitrous oxide, Fgas - converted to 100-year global warming potentials). Per-capita GHGs for territorial (panel a) and CO<sub>2</sub>-FFI emissions vs population for consumption-based accounting (panel c). Panels b & d: GHG emissions per unit GDPppp vs GDPppp, weighted with purchasing power parity for territorial accounting (panel b), CO<sub>2</sub>-FFI emissions per unit GDPppp for consumption-based accounting (panel d). The area of the rectangles refers to the total emissions for each regional category, with the height capturing per-capita emissions (panels a and c) or emissions per unit GDPppp (panels b and d), and the width proportional to the population of the regions and GDPppp. Emissions from international aviation and shipping (2.4% of the total GHG emissions) are not included.

- While extreme poverty has fallen in more than half of the world's economies in recent years, nearly one-
- 2 fifth of countries faced poverty rates above 30% in 2015 (below USD1.90 a day), reflecting large income
- 3 inequality (Laborde Debucquet and Martin 2017; Rozenberg and Fay 2019). Diffenbaugh and Burke (2019)
- 4 find that global warming already has increased global economic inequality, even if between-country
- 5 inequalities have decreased over recent decade. The distributional implications between regional groups
- of different in the 'shared socioeconomic pathways (SSPs)' diverge according to the scenario (Frame et al.
- 7 2019).

- 8 An important recent development has been commitments by many countries, now covering a large majority
- 9 of global emissions, to reach net zero CO<sub>2</sub> or greenhouse gas emissions (Chapter 3).<sup>4</sup> Furthermore, globally,
- net zero targets (whether CO<sub>2</sub> or GHG) have been adopted by about 823 cities and 101 regions (Chapter 8).

#### 1.3.3 Some Other Key Trends and Developments

- 12 The COVID-19 pandemic profoundly impacted economy and human s ciety, globally and within
- countries. As detailed in Cross-Chapter Box 1, some of its impacts will be long lasting, permanent even,
- and there are also lessons relevant to climate change. The direct impact on emi sions projected for rest of
- 15 this decade are modest, but the necessity for economic recovery packages creates a central role for
- 16 government-led investment, and may change the economic fundamentals involved for some years to come.
- 17 The COVID-19 aftermath consequently also changes the economic context for mitigation (Sections 15.2
- and 15.4 in Chapter 15). Many traditional forms of economic analysis (expressed as general equilibrium)
- 19 assume that available economic resources are fully employed, with limited scope for beneficial economic
- 20 'multiplier effects' of government-led investment. After COVID-19 however, no country is in this state.
- Very low interest rates amplify opportunities for large-scale investments which could bring 'economic
- 22 multiplier' benefits, especially if they help to build the industries and infrastructures for further clean
- growth (Hepburn et al. 2020). However, the capability to mobilise low interest finance vary markedly across
- 24 countries and large public debts including bringing some developing countries close to default undermine
- both the political appetite and feasibility of large-scale clean investments. In practice the current orientation
- of COVID-19 recovery packages is very varied, pointing to a very mixed picture about whether or not
- countries are exploiting this opportunity (Cross-Chapter Box 1).

2829

30

#### START CROSS-CHAPTER BOX 1 HERE

#### Cross-chapter Box 1 The COVID-19 crisis: lessons, risks and opportunities for mitigation

- 31 Author : Diana Ürge-Vorsatz (Hungary), Lilia Caiado Couto (Brazil), Felix Creutzig (Germany), Dipak
- 32 Dasgupta (India), Michael Grubb (United Kingdom), Kirsten Halsnaes (Denmark), Siir Kilkis (Turkey),
- 33 Alexandre Koberle (Brazil), Silvia Kreibiehl (Germany), Jan Minx (Germany), Peter Newman (Australia),
- 34 Chukwumerije Okereke (Nigeria/ United Kingdom)
- 35 The COVID-19 pandemic triggered the deepest global economic contraction as well as CO<sub>2</sub> emission
- reductions since the Second World War (Section 2.2.2.1 in Chapter 2; AR6 WGI Box 6.1 in Chapter 6) (Le
- 37 Quéré et al. 2020b;). While emissions and most economies are expected to rebound in 2021-2022 (IEA
- 38 2021), some impacts of the pandemic (eg. aspects of economy, finance and transport-related emission

FOOTNOTE<sup>4</sup> Continually updated information on net-zero commitments is available at https://www.zerotracker.net

1-17 Total pages: 106

- drivers) may last far longer. COVID-19 pushed more than 100 million people back into extreme poverty,
- 2 and reversed progress towards some other SDGs including health, life expectancy and child literacy (UN
- 3 DESA 2021). Health impacts and the consequences of deep economy-wide shocks may last many years
- 4 even without significant future recurrence (Section 15.6.3 in Chapter 15). These changes, as well as the
- 5 pandemic response actions, bring both important risks as well as opportunities for accelerating mitigation
- 6 (Chapters 1, 5, 10 and 15).
- 7 Lessons. Important lessons can be drawn from the pandemic to climate change including the value of
- 8 forward-looking risk management, the role of scientific assessment, preparatory action and international
- 9 process and institutions (1.3, Chapter 5). There had been long-standing warnings of pandemic risks, and
- 10 precursors with both pandemic and climate risks being identified by social scientists as 'uncomfortable
- knowledge', or 'unknown knowns' which tend to be marginalised in practical policy (Rayner 2012;
- 12 Sarewitz 2020). This echoes long-standing climate literature on potential 'high impact' events, including
- those *perceived* as low probability (Dietz 2011; Weitzman 2011). The costs of preparatory action, mainly
- in those countries that had suffered from earlier pandemics were negligible i comparison, suggesting the
- importance not just of knowledge but its effective communication and embodiment in society (Chapter 5).
- 16 (Klenert et al. 2020) offer five early lessons for climate policy concerning: the co t of delay; the bias in
- 17 human judgement; the inequality of impacts; the need for multiple forms of international cooperation; and
- finally, 'transparency in value judgements at the science-policy interface'
- 19 **Emissions and behavioural changes.** Overall, global CO<sub>2</sub> FFI emissions declined by about 5.8% (5.1% to
- 20 6.3%) from 2019 to 2020, or about 2.2 (1.8-2.4) GtCO<sub>2</sub> in total (Section 2.2.2 in Chapter 2). Analysis from
- 21 previous economic crises suggest significant rebound in emissions without policy-induced structural shifts
- 22 (2.2.2.1; Figure 2.5) (Jaeger et al. 2020). Initial projections suggest the COVID aftermath may reduce
- emissions by 4-5% over 2025 2030 (Shan and Et.al 2020; Reilly et al. 2021), below a 'no-pandemic'
- 24 baseline The long-term impacts on behaviour, technology and associated emissions remain to be seen, but
- 25 may be particularly significant in transport lockdowns reduced mobility-related emissions, alongside two
- 26 major growth areas: electronic communications replacing many work and personal travel requirements
- 27 (Section 4.4.3.4 in Chapter 4 and Chapter 10); and, revitalised local active transport and e-micromobility
- 28 (Earley and Newman 2021. Temporary 'clear skies' may also have raised awareness of the potential
- 29 environment and health co-benefits of reduced fossil fuel use particularly in urban areas (Section 8.7 in
- 30 Chapter 8), with evidence also indicating that air pollution itself amplified vulnerability to COVID-19 (Wu
- et al. 2020; Gudka et al. 2020). The significant impacts on passenger aviation are projected to extend not
- 32 just through behavioural changes, but also fleet changes from retiring older planes, and reduced new orders
- indicating expectations of reduced demand and associated GHG emissions until 2030 (Section 5.1.2 in
- Chapter 5 and Section 10.5 in Chapter 10; AR6 WGI Box 6.1 in Chapter 6). However, air cargo has
- recovered more rapidly (IATA 2020), possibly enhanced by online ordering.
- 36 **Fiscal, growth and inequality impacts.** Aspects of the global and regional economic crises from COVID-
- 37 19 may prevail much longer than the crisis itself, potentially compromising mitigation. Most countries have
- 38 undertaken unprecedented levels of short-term public expenditures. The IMF projects sovereign debt to
- 39 GDP to have increased by 20% in advanced economies and 10% in emerging economies by the end of 2021
- 40 (IMF 2020). This is likely to slow economic growth, and may squeeze financial resources for mitigation
- 41 and relevant investments for many years to come (15.2.3, 15.6.3). COVID-19 further lowered interest rates
- 42 which should facilitate low carbon investment, but pandemic responses have increased sovereign debt
- 43 across countries in all income bands (IMF 2021), and particularly in some developing economies and
- regions has caused debt distress (Bulow et al. 2021) widening the gap in developing countries' access to

1-18 Total pages: 106

- capital (Hourcade et al. 2021b) (Section 15.6.3 in Chapter 15). After decades of global progress in reducing
- 2 poverty, COVID-19 has pushed hundreds of millions of people below poverty thresholds and raises the
- 3 spectre of intersecting health and climate crises that are devastating for the most vulnerable (5.1.2 Box 5.1).
- 4 Like those of climate change, pandemic impacts fall heavily on disadvantaged groups, exacerbate the
- 5 uneven distribution of future benefits, amplify existing inequities, and introduce new ones. Increased
- 6 poverty also hinders efforts towards sustainable low-carbon transitions (1.6).
- 7 Impacts on profitability and investment. COVID-19-induced demand reduction in electricity
- 8 disproportionally affected coal power plants, whilst transport reduction most affected oil (IEA 2020a). This
- 9 accelerated pre-existing decline in the relative profitability of most fossil fuel industries (Ameli et al. 2021)
- 10 Renewables were the only energy sector to increase output (IEA 2020a). Within the context of a wider
- 11 overall reduction in energy investment this prompted a substantial relative shift towards low carbon
- investment particularly by the private sector (IEA 2020b; Rosembloom and Markard 2020; 15.2.1, 15.3.1,
- 13 15.6.1).
- 14 Post-pandemic recovery pathways provide an opportunity to attract finance into accelerated and
- transformative low-carbon public investment (15.2, 15.6.3). In most countries, COVID-19 has increased
- unemployment and/or state-supported employment. There is a profound difference between short-term
- 17 'bail-outs' to stem unemployment, and the orientation of new public investment. The public debt is mirrored
- by large pools of private capital. During deep crises like that of the COVID-19, economic multipliers of
- stimulus packages can be high (Hepburn et al., 2020), so much so that fi cal injections can then generate
- 20 multipliers from 1.5 to 2.5, weakening the alleged crowding-out effect of public stimulus (Auerbach and
- 21 Gorodnichenko 2012; Blanchard and Leigh 2013; Section 15.2.3 in Ch. pter 15).
- 22 Recovery packages are motivated by assessm nts that investing in can boost the macroeconomic
- effectiveness ('multipliers') of public spending, crowd-in and revive private investment (Hepburn et al.
- 24 2020). There are clear reasons why a low-carbon re ponse can create more enduring jobs, better aligned to
- 25 future growth sectors: by also crowding-in and reviving private investment (e.g. from capital markets and
- 26 institutional investors, including the growing profile of Environment and Social Governance (ESG) and
- 27 green bond markets (156)) this can boost the effectiveness of public spending (IMF 2020). Stern and
- 28 Valero (Stern and Valero 2021) argue that investment in low-carbon innovation and its diffusion,
- 29 complemented by investments in sustainable infrastructure, are key to shape environmentally sustainable
- 30 and inclusive growth in the aftermath of the COVID-19 pandemic crisis. This would be the case both for
- 31 high-income economies on the global innovation frontier, and to promote sustainable development in
- 32 poorer economies.
- 33 A study with a global gen ral equilibrium model (Liu et al. 2021) finds that because the COVID-19
- 34 economic aftermath combines negative impacts on employment and consumption, a shift from employment
- and consumption taxes to carbon or other resource- related taxes would enhance GDP by 1.7% in 2021
- 36 relative to 'no policy , in addition to reducing CO<sub>2</sub> and other pollutants. A post-Keynesian model of wider
- 37 'green recovery' policies (Pollitt et al. 2021) finds a short-run benefit of around 3.5% GDP (compared to
- 38 'no policy'), and even c. 1% above a recovery boosted by cuts in consumption taxes, the latter benefit
- 39 sustained through 2030 outperforming an equivalent conventional stimulus package while reducing global
- 40  $CO_2$  emissions by 12%.
- 41 **Orientation of recovery packages.** The large public spending on supporting or stimulating economies,
- 42 exceeding USD12tn by October 2020, dwarfs clean energy investment needs and hence could either help
- 43 to solve the combined crises, or result in high-carbon lock-in (Andrijevic et al. 2020). The short-term 'bail-

1-19 Total pages: 106

- 1 outs' to date do not foster climate resilient long-term investments and have not been much linked to climate
- 2 action, (Sections 15.2.3 and 15.6.3 in Chapter 15): in the G20 counties, 40% of energy-related support
- 3 spending went to the fossil fuel industry compared to 37% on low-carbon energy (EPT 2020). Recovery
- 4 packages are also at risk of being 'colourless' (Hepburn et al., 2020) though some countries and regions
- 5 have prioritised green stimulus expenditures for example as part of 'Green New Deal' (Rochedo et al. 2021;
- 6 Section 13.9.6 in Chapter 13 and Section 15.6.3 in Chapter 15).
- 7 Integrating analyses. The response to COVID-19 also reflects the relevance of combining multiple
- 8 analytic frameworks spanning economic efficiency, ethics and equity, transformation dynamics, and
- 9 psychological and political analyses (Section 1.7). As with climate impacts, not only has the global burden
- 10 of disease been distributed unevenly, but capabilities to prevent and treat disease were asymmetrical and
- those in greatest vulnerability often had the least access to human, physical, and financial resources (Ruger
- and Horton 2020). 'Green' versus 'brown' recovery has corresponding distributional consequences
- between these and 'green' producers, suggesting need for differentiated policies with international
- coordination (Le Billon et al. 2021). This illustrates the role of 'just tran ition' approaches to global
- responses including the value of integrated, multi-level governance (Section 1.7 in this Chapter, Section
- 4.5 in Chapter 4 and Section 17.1 in Chapter 17).
- 17 Crises and opportunities: the wider context for mitigation and transformation. The impacts of
- 18 COVID-19 have been devastating in many ways, in many countries, and may distract political and financial
- 19 capacity away from efforts to mitigate climate change. Yet, studies of previous post-shock periods suggest
- 20 that waves of innovation that are ready to emerge can be accelerated by crises, which may prompt new
- behaviours, weaken incumbent ('meso-level') syst ms, and prompt rapid reforms (Section 1.6.5; Roberts
- and Geels 2019a). Lessons from the collective effort to 'flatten the curve' during the pandemic, illustrating
- 23 aspects of science-society interactions for public health in many countries, may carry over to climate
- 24 mitigation, and open new opportunities (Sec ion 5.1.2 in Chapter 5). COVID-19 appears to have accelerated
- 25 the emergence of renewable power, electromobility and digitalisation (Newman 2020; Sectiopn 5.1.2 in
- 26 Chapter 5, Section 6.3 in Chapter 6 Section 10.2 in Chapter 10). Institutional change is often very slow but
- 27 major economic dislocation can create significant opportunities for new ways of financing and enabling
- 28 'leapfrogging' investment to happen (Section 10.8 in Chapter 10). Given the unambiguous risks of climate
- change, and consequent stranded asset risks from new fossil fuel investments (Box 6.11), the most robust
- 30 recoveries are likely to be those which emerge on lower carbon and resilient pathways (Obergassel et al.
- 31 2020). Noting the critical global post-COVID-19 challenge as the double-impact of heightened credit risk
- in developing countries, along w th indebtedness in developed countries, (Hourcade et al. 2021a) estimate
- that a 'multilateral' sovereign guarantee structure to underwrite low carbon investments could leverage
- projects up to 15 times its value, contributing to shifting development pathways consistent with the SDGs
- and Pa is goals.
- 36 COVID- 19 can thus be taken as a reminder of the urgency of addressing climate change, a warning of the
- 37 risk of future stranded assets (Rempel and Gupta 2021; and Chapter 17), but also an opportunity for a
- 38 cleaner recovery.

#### END CROSS-CHAPTER BOX 1 HERE

40

39

- In addition to developments in climate science, emissions, the international agreements in 2015, and the
- 42 recent impact of COVID-19, a few other key developments have strong implications for climate mitigation.

1-20 Total pages: 106

- 1 Cheaper Renewable Energy Technologies: Most striking, the cost of solar PV has fallen by a factor of 5-
- 2 10 in the decade since the IPCC Special Report on Renewable Energy (IPCC 2011a) and other data inputting
- 3 to the AR5 assessments, The SR1.5 reported major cost reductions, the IEA (2020) World Energy Outlook
- 4 described PV as now 'the cheapest electricity in history' for projects that 'tap low cost finance and high
- 5 quality resources.' Costs and deployment both vary widely between different countries (chapter 6, 9, 12)
- 6 but costs are still projected to continue falling (Vartiainen et al. 2020). Rapid technological developments
- 7 have occurred in many other low-carbon technologies including batteries and electric vehicles (see 1.4.3),
- 8 IT and related control systems, with progress also where electrification is not possible (Chapters 2, 6, 11)
- 9 *Civil society pressures for stronger action.* Civic engagement increased leading up to the Paris Agreement
- 10 (Bäckstrand and Lövbrand 2019) and after. Youth movements in several countries show young people's
- awareness about climate change, evidenced by the school strikes for the climate (Hagedorn et al 2019;
- Buettner 2020; Walker 2020; Thackeray et al. 2020). Senior figures across many religions (Francis 2015;
- 13 IFEES 2015) stressed the duty of humanity to protect future generations and the natural world, and warned
- about the inequities of climate change. Growing awareness of local environmental problems such as air
- pollution in Asia and Africa (Karlsson et al. 2020), and the threat to indigenous people righ s and existence
- has also fuelled climate activism (Etchart 2017). Grass-root movements (Ch on and Urpelainen 2018;
- 17 Fisher et al. 2019), build political pressure for accelerating climate change mitigation, as does increasing
- climate litigation (Setzer and Vanhala 2019; Chapters 13 and 14)
- 19 Climate policies also encounter resistance. However there are multiple ources of resistance to climate
- action in practice. Corporations and trade associations oft in lobby against measures they deem detrimental
- 21 (Section 1.4.6). The emblematic 'yellow vest' movement in France wa triggered by higher fuel cost as a
- result of CO<sub>2</sub> tax hike (Lianos 2019; Driscoll 2021), though it had broader aspect of income inequality and
- other social issues. There is often mismatch between concerns on climate change and people's willingness
- to pay for mitigation. For example, whilst most Americans believe climate change is happening, 68% said in a survey they would oppose climate policies that added just USD10/month to electricity bills (EPIC et
- 26 al. 2019), and worry about energy cost can eclipse those about climate change elsewhere (Poortinga et al.
- 27 2018; Chapter 13).
- 28 Global trends contrary to multilateral cooperation. State-centred politics and geopolitical/geo-economic
- 29 tensions seem to have become more prominent across many countries and issues (WEF 2019). In some
- 30 cases, multilateral cooperation could be threatened by trends such as rising populism, nationalism,
- 31 authoritarianism and growing protectionism (Abrahamsen et al. 2019), making it more difficult to tackle
- 32 global challenges including protecting the environment (Schreurs 2016; Parker et al. 2017; WEF 2019).
- 33 Transnational alliances. Partly countering this trend, cities, businesses, a wide range of other non-state
- 34 actors also have emerged with important international networks to foster mitigation. City-based examples
- 35 include the Cities Alliance in addressing climate change, Carbon Neutral Cities Alliance, the Covenant of
- Mayors (chapter 8); there are numerous other alliances and networks such as those in finance (chapter 15),
- technology (chapter 16), amongst many others (chapters 13, 14).
- Finally, under the Paris Agreement process, during 2020/21, many countries strengthened their Nationally
- 39 Determined Contributions (NDCs). Including updates until October 2021, these would imply global GHG
- 40 emissions declining by 2030 to between 1-4% below 2019 levels (unconditional NDCs), or 4-10% (for
- 41 NDCs conditional on international support), See Table 4.3 in Chapter 4). This is a significant change but
- would still not be compatible with 1.5°C pathways, and even if delivered in full, to *likely* stay below 2°C,
- emissions would have to fall very rapidly after 2030 (Section 3.2.5).

1-21 Total pages: 106

- 1 Thus, developments since AR5 highlight the complexity of the mitigation challenge. There is no far-sighted,
- 2 globally optimising decision-maker and indeed climate policymaking at all levels is subject to conflicting
- 3 pressures in multiple ways. The next section overviews the drivers and constraints.

5

6

# 1.4 Drivers and Constraints of Climate Mitigation and System Transitions/Transformation

- 7 This section provides brief assessment of key factors and dynamics that drive, shape and or limit climate
- 8 mitigation in (i) *Economic factors*: which include sectors and services; trade and leakage; finance and
- 9 investment; and technological innovation; (ii) Socio-political issues; which include political economy;
- social innovation and equity and fairness; and (iii) *Institutional factors*, which comprise policy, legal
- 11 frameworks and international co-operation.
- 12 AR 5 introduced six "enabling conditions" for shifting development pathways which are presented in
- 13 Chapter 4 of this report and some of which overlap with the driv rs reviewed here However, the
- terminology of drivers and constraints have been chosen here to reflect the fact that each of these factors
- can serve as an enabling condition or a constraint to ambitious clim te action depending on the context and
- how they are deployed. Often one sees the factors exerting both push and pull forces at the same time in
- the same and across different scales. For example, financ and investments can serve as a barrier or an
- enabler to climate action (Battiston et al. 2021). Similarly political economy factors can align in favour of
- 19 ambitious climate action or act in ways that inhibit strong co-operation and low carbon transition. The other
- 20 key insight from the assessment of the system drivers and constraints undertaken below is that none of the
- 21 factors or conditions by themselves is more or less important than the others. In addition to being deeply
- intertwined all the factors matter in different measures with each exacting more or less force depending on
- prevailing social, economic, cultural and political context. Often achieving accelerated mitigation would
- 24 require effort to bring several of the factors in alignment in and across multiple levels of political or
- 25 governance scales.

#### 26 1.4.1 Services, sectors and urbanisation

- Human activities drive emissions primarily through the demand for a wide range of services such as food,
- shelter, heating/cooling, goods, travel, communication, and entertainment. This demand is fulfilled by
- 29 various activiti s often grouped into sectors such as agriculture, industry and commerce. The literature
- 30 uses a wide range of sectoral definitions to organize data and analysis (Chapter 2). Energy sectors are
- 31 typically organised into primary energy producers, energy transformation processes (such as power
- 32 generation, fuel refining), and major energy users such as buildings, industry, transport (Chapters 2, 5).
- 33 Other research (Chapter 8) organizes data around interacting urban and rural human activities. Land-based
- activities can be organized into agriculture, forestry, and other land use (AFOLU), or land use, land use
- 35 change and forestry (LULUCF) (Chapter 7). Each set of sectoral definitions and analysis offers its own
- 36 insights.
- 37 Sectoral perspectives help to identify and understand the drivers of emissions, opportunities for emissions
- 38 mitigation, and interactions with resources, other goals and other sectors, including the co-evolution of
- 39 systems across scales (Moss et al. 2016; Kyle et al. 2016; Mori et al. 2017; IPBES 2019). Interactions
- between sectors and agents pursuing multiple goals is a major theme pervading this assessment.

1-22 Total pages: 106

- 1 The 'nexus' between energy, water, and land all key contributors to human well-being also helps to
- provide, regulate and support ecosystem and cultural services (Bazilian et al. 2011; Ringler et al. 2013;
- 3 Smajgl et al. 2016; Albrecht et al. 2018; D'Odorico et al. 2018; Brouwer et al. 2018; Van Vuuren et al.
- 4 2019), with important implications for cities in managing new systems of transformation (Chapter 8;
- 5 Thornbush et al. 2013; Wolfram et al. 2016) . Other important nexus' shaping our planet's future (Fajardy
- 6 et al. 2018) include agriculture, forestry, land use and ecosystem services (Chazdon 2008; Keesstra et al.
- 7 2018; Nesshöver et al. 2017; Torralba et al. 2016; Settele et al. 2016).
- 8 Historically, energy-related GHG emissions were considered a by-product of the increasing scale of human
- 9 activity, driven by population size, economic activity and technology. That simple notion has evolved
- greatly over time to become much more complex and diverse, with increasing focus on the provision of
- energy services (Garrett et al. 2020; Bardi et al. 2019; Cullen and Allwood 2010; Brockway et al. 2019))
- 12 The demand for agricultural products has historically driven conversion of natural lands (land use change).
- 13 AFOLU along with food processing account for 21-37% of total net anthropogenic GHG emissions
- 14 (SRCCL SPM A3).<sup>5</sup>
- 15 Continued growth in population and income are expected to continue driving up demand for goods and
- services (Chapters 2, 3 & 5), with an important role for urbanisation which is proceeding at an
- 17 unprecedented speed and scale. In the last decade, the urban population grew by 70 million people each
- year, or about 1.3 million people per week, with urban area expanding by about 102 km² per day (Chapter
- 8). Urban areas account for most (45-87%) of the global carbon footprint (8 1) and the strong and positive
- 20 correlation between urbanisation and incomes means higher consumption from urban lifestyles will
- 21 continue driving direct and indirect GHG emissions Cities provide conduit to many of the services such as
- transportation, housing, water, food, medical care, recreation and oth r services and urban carbon emissions
- are driven not only by population and income but also by form and structure of urban areas (8.1, 8.3, 8.4,
- 24 8.5, 8.6). This creates opportunities for decarbonization through urban planning and purposeful
- 25 "experimentation" (Newman et al. 2017 Chapter 8)
- 26 Human needs and wants evolve over time making the transition toward climate and sustainable
- 27 development goals either more or less difficult. For example, changes in the composition of goods
- consumed, such as, shifting diets toward a more vegetarian balance, can reduce land-use emissions without
- compromising the quality of life (Stehfest et al. 2009; van Vuuren et al. 2018; van den Berg et al. 2019;
- Hargreaves et al. 2021; Gough 2017; SRCCL SPM B2.3).
- 31 Human behavior and choices, in luding joint achievement of wider social goals, will play an important part
- 32 in enabling or hindering climate mitigation and sustainable development (Shi et al. 2016), for example
- 33 shifting passenger transportation preferences in ways that combine climate, health and sustainable
- development goals (Rom nello et al. 2021).

#### 1.4.2 Trade, consumption and leakage

- 36 Emissions associated with international trade account for 20-33 % of global emissions, as calculated using
- 37 multi-regional input-output analysis (Wiedmann and Lenzen 2018). Whether international trade drives
- 38 increase or decrease in global GHG emissions depends on emissions intensity of traded products as well as
- 39 the influence of trade on relocation of production, with studies reaching diverse conclusions about the net
- 40 effect of trade openness on CO<sub>2</sub> emissions (Section 2.4.5). Tariff reduction of low carbon technologies

FOOTNOTE<sup>5</sup> AFOLU accounted for about 13% of CO2, 44% of CH4 and 82% of N2O global anthropogenic GHG emissions in 2007-2016 (SRCCL SPM A3).

1-23 Total pages: 106

- 1 could facilitate effective mitigation (de Melo and Vijil 2014; WTO 2016; Ertugrul et al. 2016; Islam et al.
- 2 2016).
- 3 The magnitude of carbon leakage (Annex I) caused by unilateral mitigation in a fragmented climate policy
- 4 world depends on trade and substitution patterns of fossil fuels and the design of policies (see Box 5.4.
- 5 AR5), but its potential significance in trade-exposed energy-intensive sectors (Naegele and Zaklan 2019;
- 6 Carbone and Rivers 2017; Bauer et al. 2013) can make it an important constraint on policy. See Section
- 7 13.6.6.1 in Chapter 13 for channels and evidence. Akimoto et al. (2018) argue that differences in marginal
- 8 abatement cost of NDCs could cause carbon leakage in energy-intensive, trade-exposed sectors, and could
- 9 weaken effective global mitigation.
- 10 Policy responses to cope with carbon leakage include border carbon adjustment (BCAs) and differentiated
- carbon taxes (Liu et al. 2020). Some BCA options focusing on levelling the cost of carbon paid by
- consumers on products could be designed in line with WTO (Ismer et al. 2016) while others may not be
- 13 (Mehling et al. 2019). All proposals could involve difficulty of tracing and verifying the c rbon content of
- inputs (Onder 2012; Denis-Ryan et al. 2016). An international consensus and certification practice on the
- 15 carbon content would help to overcome WTO compatibility (Holzer 2014). See chapter 13, and (Mehling
- et al. 2019) on context of trade law and the PA.
- 17 Official inventories report territorial emissions, which do not consider the impacts embodied in imports of
- goods. Global supply chains undoubtedly lead to a growth in trade volumes (Federico and Tena-Junguito
- 19 2017), alternative methods have been suggested to account for emissions associated with international trade,
- such as shared responsibility (Lenzen et al. 2007), technology adjusted consumption based accounting
- 21 (Kander et al. 2015), value added-based responsibility (Piñero et al. 2019) and exergy-based responsibility
- 22 based on thermodynamics (Khajehpour et al. 2019). Consumption-based emissions (i.e. attribution of
- 23 emissions related to domestic consumption and imports to final destination) are not officially reported in
- 24 global emissions datasets but data has improved (Afionis et al. 2017; Tukker and Dietzenbacher 2013). This
- 25 analysis have been used extensively for consumption-based accounting of emissions, and other
- 26 environmental impacts (Malik et al. 2019; Wiedmann and Lenzen 2018). chapter 2.3).
- 27 Increasing international trade has resulted in a general shifting of fossil-fuel driven emissions-intensive
- production from developed to developing countries (Arto and Dietzenbacher 2014; Malik and Lan 2016),
- and between developing countries (Zhang et al. 2019). High-income developed countries thus tend to be
- 30 net importers of emissions, whereas low/middle income developing countries net-exporters (Peters et al.
- 2011; Figure 1.2c, d). This trend is shifting, with a growth in trade between non-OECD countries (Meng et
- 32 al. 2018; Zhang et al. 2019), and a decline in emissions intensity of traded goods (Wood et al. 2020b).
- 33 The Pari Agreement primarily deals with national commitments relating to domestic emissions and
- removals, hence emissions from international aviation and shipping are not covered. Aviation and shipping
- accounted for approximately 2.7% of greenhouse gas emissions in 2019 (before COVID-19); see Chapter
- 36 10.5.2 for discussion. In addition to CO<sub>2</sub> emissions, aircraft-produced contrail cirrus clouds and emissions
- of black carbon and short-lived aerosols (e.g. sulphates) from shipping are especially harmful for the Arctic
- of black carbon and short-fived aerosofs (e.g. surphates) from shipping are especially narmful for the Arc
- 38 (10.8, Box 10.6).

#### 1.4.3 Technology

- 40 The rapid developments in technology over the past decade enhance potential for transformative changes,
- 41 in particular to help deliver climate goals simultaneously with other SDGs.

1-24 Total pages: 106

The fall in renewable energy costs alongside rapid growth in capacity (Figure 1.3; Figure X in Chapter 2) has been accompanied by varied progress in many other technology areas such electric vehicles, fuel cells for both stationary and mobile applications (Dodds 2019), thermal energy (chapter 6) and battery and other storage technologies (Chapters 6, 9, 12; Freeman et al. 2017). Nuclear contributions may be enhanced by new generations of reactors, e.g., Generation III, and small modular reactors (Knapp and Pevec 2018; see also Chapter 6).



Figure 1.2: Cost reductions and adoption in solar PV and wind energy

Source: (IRENA 2020a,b), with fossil fuel LCOE indicated as shaded blue at USD 50-177/MWh (IRENA 2020b)

Large-scale hydrogen developments could provide a complementary energy channel with long-term storage. Like electricity, hydrogen (H<sub>2</sub>) is an energy vector with multiple potential applications, including in industrial processes such as steel and non-metallic materials production (Chapter 11), for long-range transportation (Chapter 10), and low-temperature heating in buildings (Chapter 9). Emissions depend on how it is produced, and deploying H<sub>2</sub> delivery infrastructure economically is a challenge when the future scale of hydrogen demand is so uncertain (Chapter 6). H<sub>2</sub> from natural gas with CO<sub>2</sub> capture and storage (CCS) may help to kick star the H<sub>2</sub> economy (Sunny et al. 2020).

CO<sub>2</sub>-based fuels and feedstocks such as synthetic methane, methanol, diesel, jet fuel and other hydrocarbons, potentially from carbon capture and utilisation (CCU), represent drop-in solutions with limited new infrastructure nee s (Artz et al. 2018; Bobeck et al. 2019; Yugo and Soler 2019); Chapter 10. Deployment and development of CCS technologies (with large-scale storage of captured CO<sub>2</sub>) have been much slower than projected in previous Assessments (Page et al. 2019; IEA 2019b; see also Chapter 11).

Potential constraints on new energy technologies may include their material requirements, notably rare earth materials for elec ronics or lithium for batteries (Wanger 2011; Flexer et al. 2018), stressing the importance of re yeling (Rosendahl and Rubiano 2019; IPCC 2011b). Innovation is enabling greater recycling and re-u e of energy-intensive materials (Shemi et al. 2018) and introducing radically new and more environmentally friendly materials, however, still not all materials can be recycled (Allwood 2014).

By sequestering carbon in biomass and soils, soil carbon management, and other terrestrial strategies could offset hard-to-reduce emissions in other sectors. However, large-scale bioenergy deployment could increase risks of desertification, land degradation, and food insecurity (IPCC 2019a), and higher water withdrawals (Hasegawa et al. 2018; Fuhrman et al. 2020), though this may be at least partially offset by innovation in agriculture, diet shifts and plant-based proteins contributing to meeting demand for food, feed, fibre and, bioenergy (or BECCS with CCS) (Chapters 5, 7; Köberle et al. 2020; Havlik et al. 2014; Popp et al. 2017).

- 1 A broad class of more speculative technologies propose to counteract effects of climate change by removing
- 2 CO<sub>2</sub> from the atmosphere (CDR), or directly modify the Earth's energy balance at a large scale (SRM).
- 3 CDR technologies include ocean iron fertilisation, enhanced weathering and ocean alkalinisation (Council
- 4 2015a), along with Direct Air Capture with Carbon Storage (DACCS). They could potentially draw down
- 5 atmospheric CO<sub>2</sub> much faster than the Earth's natural carbon cycle, and reduce reliance on biomass-based
- 6 removal (Realmonte et al. 2019; Köberle 2019), but some present novel risks to the environment and
- 7 DACCS is currently more expensive than most other forms of mitigation (Fuss et al. 2018; Cross-chapter
- 8 box 8 in Chapter 12). Solar radiation modification (SRM) could potentially cool the planet rapidly at low
- 9 estimated direct costs by reflecting incoming sunlight (Council 2015b), but entails uncertain side effects
- and thorny international equity and governance challenges (Netra et al. 2018; Florin et al. 2020; National
- Academies of Sciences 2021) (Chapter 14). Understanding the climate response to SRM remains subject
- to large uncertainties (AR6 WG1). Some literature uses the term "geoengineering" for both CDR or SRM
- when applied at a planetary scale (Shepherd 2009; GESAMP 2019). In this report, CDR and SRM are
- discussed separately reflecting their very different geophysical characteristics.
- 15 Large improvements in information storage, processing, and communication technologies, including
- artificial intelligence, will affect emissions. They can enhance energy-efficient control, reduce transaction
- 17 cost for energy production and distribution, improve demand-side management (R za and Khosravi 2015),
- and reduce the need for physical transport (Smidfelt Rosqvist and Winslott Hiselius 2016; see Chapters 5,
- 19 6, 9-11). However, data centres and related IT system (including blockchain) are electricity-intensive and
- 20 will raise demand for energy (Avgerinou et al. 2017) cryptocurrencies may be a major global source of
- 21  $CO_2$  if the electricity production is not decarbonised (Mora et al. 2018) and there is also a concern that
- 22 information technologies can compound and exacerbate current inequalities (Chapter 16; Box 2). IT may
- affect broader patterns of work and leisure (Boppart and Krusell 2020), and the emissions intensity of how
- 24 people spend their leisure time will become more important (see Chapters 5, 9). Because higher efficiency
- 25 tends to reduces costs, it often involves some 'rebound' offsetting at least some of the emission savings
- 26 (Belkhir and Elmeligi 2018; Sudbury and Hutchinson 2016; Cohen and Cavoli 2019).
- 27 Technology can enable both emissions reductions and/or increased emissions (Chapter 16). Governments
- 28 play an important role in mo t major innovations, in both 'technology-push' (Mazzucato 2013) and induced
- 29 by 'demand-pull' (Grubb et al. 2021a), so policy is important in determining its pace, direction, and
- 30 utilisation (Roberts and Geels 2019a; Sections 1.7.1, 1.7.3). Overall, the challenge will be to enhance the
- 31 synergies and minimise the trade-offs and rebounds, including taking account of ethical and distributional
- dimensions (Gonella et al. 2019)

#### 1.4.4 Finance and investment

- Finance is both an enabler and constraint on mitigation, and since AR5, attention to the financial sector's
- 35 role in mitigation has grown. This is partly in the context of the Paris Agreement finance articles and Green
- 36 Climate Fund the pledge to mobilise USD100bn/yr by 2020, and the Addis Abbaba Action Agenda
- 37 (Section 1.3.1). However there is a persistent but uncertain gap in mitigation finance (Cui and Huang
- 38 2018); (Table 15.15.1), even though tracked climate finance overwhelmingly goes toward mitigation
- 39 compared to adaptation (UNEP 2020; 15.3; Working Group II). Green bond issuance has increased recently
- 40 in parallel with efforts to reform the international financial system by supporting development of local
- 41 capital markets (15.6.4).

33

- 42 Climate finance is a multi-actor, multi-objective domain that includes central banks, commercial banks,
- asset managers, underwriters, development banks, and corporate planners. Climate change presents both

1-26 Total pages: 106

1 risks and opportunities for the financial sector. The risks include physical risks related to the impacts of 2 climate change itself; transition risks related to the exposure to policy, technology and behavioural changes 3 in line with a low-carbon transition; and liability risks from litigation for climate-related damages (Box 4 15.2). These could potentially lead to stranded assets (the loss of economic value of existing assets before 5 the end of their useful lifetimes (Bos and Gupta 2019; Section 6.7 in Chapter 6, Section 15.6.3 in Chapter 6 15). Such risks continue to be underestimated by financial institutions (Section 15.6.1 in Chapter 15). The 7 continuing expansion of fossil fuel infrastructure and insufficient transparency on how these are valued 8 raises concerns that systemic risk may be accumulating in the financial sector in relation to a potential low-9 carbon transition that may already be under way (Battiston et al. 2017; Section 15.6.3 in Chapter 15). The 10 Financial Stability Board's TCFD recommendations on transparency aim to ensure that investors and 11 companies consider climate change risks in their strategies and capital allocation (TCFD 2018) This is 12 helping "investors to reassess core assumptions" and may lead to "significant" capital reallocation (Fink 13 2020). However, metrics and indicators of assets risk exposure are inadequate (Campiglio et al 2018; 14 Monasterolo 2017) and transparency alone is insufficient to drive the required asset reallocation in the 15 absence of clear regulatory frameworks (Chenet et al. 2021; Ameli et al. 2020). A coalition of Central Banks 16 have formed the Network for Greening the Financial Sector, to support and advance the transformation of 17 the financial system (Allen et al. 2020; NGFS 2020), with some of them conducting Climate-related 18 institutional stress tests

Governments cannot singlehandedly fund the transition (Section 15.6.7 in Chapter 15), least of all in lowincome developing countries with large sovereign debt and poor access to global financial markets. Longterm sources of private capital are required to close the financing gap across sectors and geographies (Section 15.6.7 in Chapter 15). Future investment need are greatest in emerging and developing economies (Section 15.5.2 In Chapter 15) which already face higher cost of capital, hindering capacity to finance a transition (Buhr et al. 2018; Ameli et al. 2020). Requisite North-South financial flows are impeded by both geographic and technological risk premiums (Iyer et al. 2015), and the Covid-19 pandemic has further compromised the ability of developing and emerging economies to finance development activities or attract additional climate finance from developed countries (Cross-Chapter Box 1 in this chapter; Section 15.6.3 in Chapter 15). Climate-related investments in developing countries also suffer from structural barriers such as sovereign risk and xchange rate volatility (Farooquee and Shrimali 2016; Guzman et al. 2018) which affect not only climate-related investment but investment in general (Yamahaki et al. 2020) including in needed infrastructure development (Gray and Irwin 2003). A GCF report notes the paradox that USD14 trillion of negative-yielding debt in OECD countries might be expected to flow to much larger low-carbon, climate-resilient investment opportunities in developing countries, but "this is not happening" (Hourcade et al. 202 b).

There is often a disconnect between stated national climate ambition and finance flows, and overseas direct investment (ODI) from donor countries may be at odds with national climate pledges such as NDCs. One report found funds supported by foreign State-Owned Enterprises into 56 recipient countries in Asia and Africa in 2014 2017 went mostly to fossil fuel-based projects not strongly aligned with low-carbon priorities of recipient countries' NDCs (Zhou et al. 2018). Similarly, Steffen and Schmidt (2019) found that even within Multilateral Development Banks, 'public- and private-sector branches differ considerably', with public-sector lending used mainly in non-renewable and hydropower projects. Political leadership is therefore essential to steer financial flows to support low carbon transition (15.6). Voituriez er al. (2019) identify significant mitigation potential if financing countries simply applied their own environmental standards to their overseas investments.

4445

19 20

21

22

23

24

25

26

27

28

29

30

31 32

33

34

35

36 37

38

39

40

41 42

43

#### 1 1.4.5 Political economy

- 2 The politics of interest (most especially economic interest) of key actors at subnational, national and global
- 3 level can be important determinants of climate (in)action (O'Hara 2009; Lo 2010; Tanner and Allouche
- 4 2011; Sovacool et al. 2015; Clapp et al. 2018; Lohmann 2017; Newell and Taylor 2018; Lohmann 2019).
- 5 Political economy approaches can be crudely divided into "economic approaches to politics", and those
- 6 used by other social scientists (Paterson and P-Laberge 2018). The former shows how electoral concerns
- 7 lead to weak treaties (Battaglini and Harstad 2016) and when policy negotiations cause status-quo biases
- 8 and the use of inefficient policy instruments (Austen-Smith et al. 2019) or delays and excessive
- 9 harmonization (Harstad 2007). The latter emphasises the central role of structures of power, production,
- and a commitment to economic growth and capital accumulation in relation to climate action, given the
- historically central role of fossil fuels to economic development and the deep embedding of fossil energy
- in daily life (Malm 2015; Huber 2012; Di Muzio 2015; Newell and Paterson 2010).
- 13 The economic centrality of fossil fuels raises obvious questions regarding the possibility of decarbonisation.
- Economically, this is well understood as a problem of decoupling But the constraint is lso political, in
- 15 terms of the power of incumbent fossil fuel interests to block initiatives towards decarbonisation (Newell
- and Paterson 2010; Geels 2014; Jones and Levy 2009). The effects of climate policy are key considerations
- in deciding the level of policy ambition and direction and strategies of states (Alam et al. 2013; Ibikunle
- and Okereke 2014; Lo 2010), regions (Goldthau and Sitter 2015); and business actors (Wittneben et al.
- 19 2012) and there is a widespread cultural assumption that continued fossil fuel use is central to this (Strambo
- and Espinosa 2020). Decarbonisation strategies are often centred around projects to develop new sources
- 21 of economic activity: carbon markets creating new commodities to trade profit from (Newell and Paterson
- 22 2010); the investment generated in new urban infrastructure (Whitehead 2013); innovations in a range of
- new energy technologies (Fankhauser et al. 2013; Lachapelle et al. 2017; Meckling and Nahm 2018).
- One factor limiting the ambition of climate policy has been the ability of incumbent industries to shape
- 25 government action on climate change (Newell and Paterson 1998; Breetz et al. 2018; Jones and Levy 2009;
- Geels 2014). Incumbent industries are often more concentrated than those benefiting from climate policy
- and lobby more effectively to prevent los es than those who would gain (Meng and Rode 2019). Drawing
- 28 upon wider networks (Brulle 2014), campaigns by oil and coal companies against climate action in the US
- and Australia are perhaps the most well-known and largely successful of these (Brulle et al. 2020; Stokes
- 30 2020; Mildenberger 2020; Pearse 2017) although similar dynamics have been demonstrated for example in
- 31 Brazil and South Africa (Hochstetler 2020), Canada (Harrison 2018), Norway, or Germany (Fitzgerald et
- 32 al. 2019) In other contexts, resistance by incumbent companies is more subtle but nevertheless has
- weakened policy design on emissions trading systems (Rosembloom and Markard 2020), and limited the
- development of alternative fuelled automobiles (Wells and Nieuwenhuis 2012; Levy and Egan 2003).
- 35 The interaction of politics, power and economics is central in explaining why countries with higher per-
- 36 capita emissions, which logically have more opportunities to reduce emissions, in practice often take the
- 37 opposite stance, and conversely, why some low-emitting countries may find it easier to pursue climate
- 38 action because they have fewer vested interests in high-carbon economies. These dynamics can arise from
- 39 the vested interest of State-owned Enterprises (Polman 2015; Wright and Nyberg 2017; Wittneben et al.
- 40 2012), the alignment and coalitions of countries in climate negotiations (Gupta 2016; Okereke and Coventry
- 41 2016), and the patterns of opposition to or support for climate policy among citizens (Swilling et al. 2016;
- 42 Ransan-Cooper et al. 2018; Turhan et al. 2019; Baker 2015; Heffron and McCauley 2018).

1-28 Total pages: 106

#### 1 **1.4.6** Equity and fairness

2 Equity and fairness can serve as both driver and barrier to climate mitigation at different scales of 3 governance. Literature regularly highlights equity and justice issues as critical components in local politics 4 and international diplomacy regarding all SDG, such as goals for no poverty, zero hunger, gender equality, 5 affordable clean energy, reducing inequality, but also for climate action (Goal 13) (Marmot and Bell 2018; Spijkers 2018). Equity issues help explain why it has proved hard to reach more substantive global 6 7 agreements, as it is hard to agree on a level of greenhouse gas mitigation (or emissions) and how to distribute 8 mitigation efforts among countries (Kverndokk 2018) for several reasons. First, an optimal trade-off 9 between mitigation costs and damage costs of climate change depends on ethical considerations, and 10 simulations from integrated assessment models using different ethical parameters producing different 11 optimal mitigation paths, see (IPCC 2018b and Section 3.6.1.2 in Chapter 3). Second, treaties that are 12 considered unfair may be hard to implement (Liu et al. 2017; Klinsky et al. 2017). Lessons from 13 experimental economics show that people may not accept a distribution that is consider d unfair, even if 14 there is a cost of not accepting (Gampfer 2014). As equity issues are important for reaching deep 15 decarbonisation, the transition towards a sustainable development (Okerek 2018; Evans and Phelan 2016; Heffron and McCauley 2018) depends on taking equity seriously in climate policies and international 16 17 negotiations (Martinez et al. 2019; Okereke and Coventry 2016; Klinsky et al. 2017)

18 Climate change and climate policies affect countries and people differently Low-income countries tend to 19 be more dependent on primary industries (agriculture, fisheries, etc.) han richer countries, and their 20 infrastructure may be less robust to tackle more severe weather conditions. Within a country, the burdens 21 may not be equally distributed either, due to policy measures implemented and from differences in 22 vulnerability and adaptive capacity following from e.g. income and wealth distribution, race and gender. 23 For instance, unequal social structures can result in women being more vulnerable to the effects of climate 24 change compared to men, especially in poor countries (Jost et al. 2016; Rao et al. 2019; Arora-Jonsson 25 2011). Costs of mitigation also differ acro's countries. Studies show there are large disparities of economic impacts of NDCs across regions, and also between relatively similar countries when it comes to the level 26 27 of development, due to large differences in marginal abatement cost for the emission reduction goal of 28 NDCs (Akimoto et al. 2018; Fujimori et al. 2016; Edmonds et al. 2019; Hof et al. 2017). Equalizing the 29 burdens from climate policies may give more support for mitigation policies (Maestre-Andrés et al. 2019).

- Taking equity into account in designing an international climate agreement is complicated as there is no single universally ac epted equity criterion, and countries may strategically choose a criterion that favours them (Lange et al. 2007, 2010) Still, several studies analyse the consequences of different social preferences in designing climate agreements, such as for instance inequality aversion, sovereignty and altruism (Anthoff et 1. 2010; Kverndokk et al. 2014).
- 34 altruishi (Allthori et 1. 2010, Kverhuokk et al. 2014).
- International transfers from rich to poor countries to support mitigation and adaptation activities may help equalizing burdens as agreed upon in the UNFCCC (1992; Chapters 14 and 15) such that they may be
- 37 motivated by strategic as well as equity reasons (Kverndokk 2018; see also 1.4.4).

#### 1.4.7 Social innovation and behaviour change

38

- 39 Social and psychological factors affect both perceptions and behaviour (Whitmarsh et al. 2021; Weber
- 40 2015). Religion, values, culture, gender, identity, social status and habits strongly influence individual
- behaviours and choices and therefore, sustainable consumption (Section 1.6.3.1 in this chapter and Section
- 42 5.2 in Chapter 5). Identities can provide powerful attachments to consumption activities and objects that
- 43 inhibit shifts away from them (Stoll-Kleemann and Schmidt 2017; Ruby et al. 2020; Brekke et al. 2003;

1-29 Total pages: 106

- 1 Bénabou and Tirole 2011). Consumption is a habit-driven and social practice rather than simply a set of
- 2 individual decisions, making shifts in consumption harder to pursue (Evans et al. 2012; Shove and Spurling
- 3 2013; Kurz et al. 2015; Warde 2017; Verplanken and Whitmarsh 2021). Finally, shifts towards low-carbon
- 4 behaviour are also inhibited by social-psychological and political dynamics that cause individuals to ignore
- 5 the connections from daily consumption practices to climate change impacts (Norgaard 2011; Brulle and
- 6 Norgaard 2019).
- As a notable example, plant-based alternatives to meat could reduce emissions from diets (Willett et al.
- 8 2019; Eshel et al. 2019) however, diets are deeply entrenched in cultures and identities and hard to change
- 9 (Fresco 2015; Mylan 2018). Changing diets also raises cross-cultural ethical issues, in addition to meat's
- 10 role in providing nutrition (Plumwood 2004). Henceforth, some behaviours that are harder to change will
- only be transformed by the transition itself: triggered by policies, the transition will bring about
- technologies that, in turn, will entrench new sustainable behaviours.
- 13 Behaviour can be influenced through a number of mechanisms besides economic policy and regulation,
- such as information campaigns, advertising and 'nudging'. Innovations and infrastructure also impact
- behaviour, as with bicycle lanes to reduce road traffic. Wider social innovations also have indirect impacts.
- 16 Education is increasing across the world, and higher education will have impacts on fertility, consumption
- and the attitude towards the environment (Osili and Long 2008; McCrary and Royer 2011; Hamilton 2011).
- Reducing poverty and improvements in health and reproductive choice will also have implications for
- 19 fertility, energy use and consumption globally. Finally social capital and the ability to work collectively
- 20 may have large consequences for mitigation and the ability to adapt to climate change (Adger 2009; Section
- 21 4.3.5 in IPCC 2014a).

#### 22 1.4.8 Policy impacts

- 23 Transformation to different systems will hinge on conscious policy to change the direction in which energy,
- land-use, agriculture and other key sectors develop (Bata lle et al. 2016; Chapters 13, 16). Policy plays a
- central role in in land-related sys ems (Chapter 7), urban development (Chapter 8), improving energy
- efficiency in buildings (Chapter 9) and transport / mobility (Chapter 10), and decarbonising industrial
- 27 systems (Chapter 11).
- Policy has been and will be central not only because greenhouse gas emissions are almost universally under-
- 29 priced in market economies (Stern and Stiglitz 2017; World Bank 2019), and because of inadequate
- 30 economic incentives to innovation (Jaffe et al. 2005) but also due to various delay mechanisms (Karlsson
- and Gilek 2020) and multiple sources of path-dependence and lock-in to existing systems (Section 1.8.2),
- 32 including "Infrastructure developments and long-lived products that lock societies into GHG-intensive
- emission pathways may be difficult or very costly to change, reinforcing the importance of early action
- for ambitious mitigation (robust evidence, high agreement)." (AR5 p.18).
- 35 Many hundreds of policies have been introduced explicitly to mitigate GHG emissions, improve energy
- 36 efficiency or land use, or to foster low carbon industries and innovation, with demonstrable impact. The
- 37 role of policy to date has been most evident in energy efficiency (Sections 5.4 and 5.6 in Chapter 5) and
- 38 electricity (Chapter 6). The IPCC Special Report on Renewable Energy already found that "Government
- 39 policies play a crucial role in accelerating the deployment of RE technologies", (IPCC 2011a, p. 24). Policy
- packages since then have driven rapid expansion in renewables capacity and cost reductions (eg. through
- the German *Energiewende*), and emission reductions from electricity (most dramatically with the halving
- of CO<sub>2</sub> emissions from UK power sector, driven by multiple policy instruments and regulatory changes),
- as detailed in Chapter 6 (Section 6.7.5).

1-30 Total pages: 106

- 1 Chapter 13 charts the international evolution of policies and many of the lessons drawn. Attributing the
- 2 overall impact on emissions is complex, but an emerging literature of several hundred papers indicates
- 3 impacts on multiple drivers of emissions. Collectively, policies are likely to have curtailed global emissions
- 4 growth by several GtCO<sub>2</sub>e annually already by the mid-2010s (see Cross-Chapter Box 10 in Chapter 14).
- 5 This suggests initial evidence that policy has driven some decoupling (e.g. Figure 1.1d) and started to 'bend
- 6 the curve' of global emissions, but more specific attribution to observed trends is not as yet possible.<sup>6</sup>
- 7 However, some policies (e.g. subsidies to fossil fuel production or consumption), increase emissions; whilst
- 8 others (e.g. investment protection) may constrain efforts at mitigation. Also, wider economic and
- 9 developmental policies have important direct and indirect impacts on emissions. Policy is thus both a driver
- and a constraint on mitigation.
- 11 Synergies and trade-offs arise partly because of the nexus of GHG emissions with other adverse impacts
- 12 (e.g. local air pollution) and critical resources (e.g. water and food) (Conway et al. 2015; Andrews Speed
- and Dalin 2017), which also imply interacting policy domains.
- 14 The literature shows increasing emphasis on policy packages, including those spanning the different levels
- of niche/behaviour; existing regimes governing markets and public actors; and strategic and landscape
- levels (Section 1.7.3). Chapters 13, 16, and 17 appraise policies for transformation in the context of
- sustainable development, indicating the importance of policy as a driver at multiple levels and across many
- actors, with potential for benefits as well as costs at many levels.
- 19 National-level legislation may be particularly important to the credibility and long-term stability of policy
- 20 to reduce the risks, and hence cost, of finance (Chapters 13, 15) and for encouraging private sector
- 21 innovation at scale (Chapter 16), for example if it offers greater stability and mid-term predictability for
- carbon prices; Nash and Steurer (2019) find that seven national Climate Change Acts in European countries
- all act as 'living policy processes, though to varying extents'.
- 24 The importance of policy at multiple levels does not lessen the importance of international policy, for
- 25 reasons including long-term stability equity, and scope, but examples of effective implementation policy
- at international levels remain fewer and governance weaker (Chapter 14).

#### 1.4.9 Legal framework and institutions

27

- 28 Institutions are rules and norms held in common by social actors that guide, constrain and shape human
- 29 interaction (IPCC 2018b). Institutions can be formal, such as laws and policies, or informal, such as norms
- 30 and conventions, Institutions can both facilitate or constrain climate policy-making and implementation in
- 31 multiple ways. Institutions set the economic incentives for action or inaction on climate change at national,
- 32 regional nd individual level (Dorsch and Flachsland 2017; Sullivan 2017).

FOOTNOTE <sup>6</sup> Linking estimated policy impacts to trends is complex, and as yet very tentative. An important factor is that many mitigation policies involve investments in low carbon or energy efficient technology, the savings from which persist. As a purely illustrative example: the annual increase in global emissions during 2000-2010 averaged around 1GtCO<sub>2</sub>e yr<sup>-1</sup>, but with large fluctuations. If policies by 2010 reduced the *annual increase* in that year by 100MtCO<sub>2</sub>e (0.1GtCO<sub>2</sub>e) below what it would otherwise have been, this is hard to discern. But if these savings sustain, and in each subsequent year, policies cut another 100MtCO<sub>2</sub>e off the annual increase compared to the previous year, global emissions after a decade would be around 5GtCO<sub>2</sub>e yr<sup>-1</sup> below what they would have been without any such policies, and on average close to stabilising. However each step would be difficult to discern in the noise of annual fluctuations.

1-31 Total pages: 106

- 1 Institutions entrench specific political decision-making processes, often empowering some interests over
- 2 others, including powerful interest groups who have vested interest in maintaining the current high carbon
- 3 economic structures (Engau et al. 2017; Okereke and Russel 2010; Wilhite 2016); see also 1.4.6 and Chapter
- 4 13 on the sub national and national governance challenges including coordination, mediating politics and
- 5 strategy setting.
- 6 Some suggest that societal transformation towards low a carbon future requires new politics that involves
- 7 thinking in intergenerational time horizons, as well as new forms of partnerships between private and public
- 8 actors (Westman and Broto 2018), and associated institutions and social innovations to increase
- 9 involvement of non-state actors in climate governance (Fuhr et al. 2018). However literature is divided as
- 10 to how much democratisation of climate politics, with greater emphasis on equity and community
- participation, would advance societal transformation in the face of climate change (Stehr 2005), or may
- 12 actually hinder radical climate action in some circumstances (Povitkina 2018).
- 13 Since 2016, the number of climate litigation cases has increased rapidly UN Environment's "Global
- 14 Climate Litigation Report: 2020 Status Review" (UNEP 2020) noted that between March 2017 and 1 July
- 15 2020, the number of cases nearly doubled with at least 1,550 cl mate cases filed in 8 countries. Several
- important cases such as Urgenda Foundation v. The State of the Netherlands ("Urgenda") and Juliana et al
- 17 v. United States ("Juliana") have had ripple effects, inspiring other similar cases (Lin and Kysar 2020).
- Numerous international climate governance initiatives engage national and subnational governments,
- 19 NGOs and private corporations, constituting a "regime complex" (Keohane and Victor 2011; Raustiala and
- 20 Victor 2004). They may have longer-run and second-order effects if commitments are more precise and
- binding (Kahler 2017). However, without targets, incentives, defined baseline or monitoring, reporting, and
- verification, they are not likely to fill the "mitigat on gap" (Michaelowa and Michaelowa 2017).

#### 23 **1.4.10 International cooperation**

- 24 Tackling climate change is often mentioned as an important reason for strong international co-operation in
- 25 the 21st century (Bodansky et al. 2017; Cramton et al. 2017b; Keohane and Victor 2016; Falkner 2016).
- 26 Mitigation costs are borne by countries taking action, while the benefits of reduced climate change are not
- 27 limited to them, being in economic terms "global and non-excludable". Hence anthropogenic climate
- change is typically seen as a global commons problem (Wapner and Elver 2017; Falkner 2016). Moreover,
- 29 the belief that mitigation will raise energy cost and may adversely affect competitiveness creates incentives
- for free riding, where states avoid taking their fair share of action (Barrett 2005; Keohane and Victor 2016).
- 31 International cooperation has the potential to address these challenges through collective action (Tulkens,
- 32 2019) and international institutions offer opportunity for actors to engage in meaningful communication,
- and exchange of ide's about potential solutions (Cole 2015). International cooperation is also vital for the
- 34 creation and diffusion of norms and the framework for stabilising expectations among actors (Pettenger
- 35 2016).
- 36 Some key roles of the UNFCCC have been detailed by its former heads (Kinley et al. 2021). In addition to
- 37 specific agreements (most recently the PA) it has enhanced transparency through reporting and data, and
- 38 generated or reinforced several important norms for global climate action including the principles of equity,
- 39 common but differentiated responsibility and respective capabilities, and the precautionary principles for
- 40 maintaining global cooperation among states with unevenly distributed emissions sources, climate impacts,
- and varying mitigation cost across countries (Keohane and Victor, 2016). In addition to formal negotiations,
- 42 the annual Conference of Parties have increased awareness, and motivated more ambitious actions,
- 43 sometimes through for example the formation of 'coalitions of the willing'. It provides a structure for

1-32 Total pages: 106

- 1 measuring and monitoring action towards a global goal (Milkoreit and Haapala 2019). International
- 2 cooperation (including the UNFCCC) can also promote technology development and transfer and capacity
- 3 building; mobilise finance for mitigation and adaptation, and help address concerns on climate justice (Chan
- 4 et al. 2018; Okereke and Coventry 2016; see Chapters 14-16).
- 5 A common criticism of international institutions is their limited (if any) powers to enforce compliance
- 6 (Zahar 2017). As a global legal institution, the PA has little enforcement mechanism (Sindico 2015), but
- 7 enforcement is not a necessary condition for an instrument to be legally binding (Bodansky 2016; Rajamani
- 8 2016). In reality implementation of specific commitments tends to be high once countries have ratified and
- 9 a Treaty or an Agreement is in force (Bodansky 2016; Rajamani 2016). Often, the problem is not so much
- 10 of 'power to enforce compliance or sanction non-compliance', but the level of ambition (Chapter 14).
- However, whilst in most respects a driver, international cooperation has also been characterised as
- 12 'organised hypocrisy' where proclamations are not matched with corresponding action (Egnell 2010).
- 13 Various reasons for inadequate progress after 30 years of climate negotiations, have been identified
- 14 (Stoddard et al. 2021). International cooperation can also seem to be a barrier to ambitious action when
- 15 negotiation is trapped in 'relative-gains' calculus, seek to game the regime or gain leverage over one
- another (Purdon 2017), or where states lower ambition to the '1 ast common dominator' to accommodate
- participation of the least ambitious states (Falkner 2016) Geden (2016) and Dubash (2020) offer more
- 18 nuanced assessments.
- 19 International collaboration works best if an agreement can be made self-reinforcing with incentives for
- 20 mutual gains and joint action (Keohane and Victor 2016; Barrett 2016), but the structure of the climate
- 21 challenge makes this hard to achieve. The evidence from the Montreal Protocol on ozone depleting
- substances and from the Kyoto Protocol on GHGs is that legally binding targets have been *effective* in that
- participating Parties complied with them (Albrecht and Parker 2019; Shishlov et al. 2016), and (for Kyoto)
- 24 these account for most of the countries that have sustained emission reductions for at least the past 10-15
- years (Section 1.3.2; Section 2.2 in Chapter 2) However, such binding commitments may deter
- 26 participation if there are no clear incentives to sustain participation and especially if other growing emitters
- are omitted by design, as with the Kyoto Protocol. Consequently the US refused to ratify (and Canada
- withdrew), particularly on the grounds that developing countries had no targets; with participation in
- 29 Kyoto's second period commitments declining further, the net result was limited global progress in
- 30 emissions under Kyoto (Scavenius and Rayner 2018; Bodansky 2016; Okereke and Coventry 2016) despite
- 31 full legal compliance in both commitment periods (chapter 14).
- 32 The nego iation of the Paris Agreement was thus done in the context of serious questions about how best
- 33 to structure international climate cooperation to achieve better results. This new agreement is designed to
- 34 side-step the fractious bargaining which characterised international climate cooperation (Marcu 2017). It
- 35 contains a mix of hard, soft and non-obligations, the boundaries between which are blurred, but each of
- which plays a distinct and valuable role (Rajamani 2016). The provisions of the PA could encourage flexible
- 37 responses to changing conditions, but limit assurances of ambitious national commitments and their
- fulfilment (Pickering et al. 2018). The extent to which this new arrangement will drive ambitious climate
- 39 policy in the long run remains to be seen (Chapter 14).
- 40 Whilst the PA abandoned common accounting systems and timeframes, outside the UNFCCC many other
- 41 platforms and metrics for comparing mitigation efforts have emerged (Aldy 2015). Countries may assess
- 42 others' efforts in determining their actions through multiple platforms including Climate Change
- 43 Cooperation Index (C3-I), Climate Change Performance Index (CCPI) 'Climate Laws, Institutions and

1-33 Total pages: 106

- 1 Measures Index' (CLIMI) (Bernauer and Böhmelt 2013) and Energy Transition Index (Singh et al. 2019).
- 2 International cooperative initiatives between and among non-state (e.g., business, investors, civil society)
- and subnational (e.g., city, state) actors have also been emerging, taking the forms of public-private
- 4 partnerships, private sector governance initiatives, NGO transnational initiatives, and subnational
- 5 transnational initiatives (Bulkeley and Schroeder 2012; Hsu et al. 2018). Literature is mostly positive about
- 6 the role of these transnational initiatives in facilitating climate action across scales although criticism and
- 7 caution about their accountability and effectiveness remain (Chan et al. 2016; Roger et al. 2017; Widerberg
- 8 and Pattberg 2017; Michaelowa and Michaelowa 2017; Chapter 14).

10

# 1.5 Emissions Scenarios and Illustrative Mitigation Pathways (IMPs)

- 11 Scenarios are a powerful tool for exploring an uncertain future world against the background of alternative
- 12 choices and development. Scenarios can be constructed using both narrative and quantitative methods.
- When these two methods are combined they provide complementary information and insights. Quantitative
- and narrative models are frequently used to represent scenarios to explore choices and challenges. The
- 15 IPCC has a long history of assessing scenarios (Nakicenovic et al. 2000; van Vuuren et al. 2011, 2014; see
- also section 1.6 of AR6 WGI for a history of scenarios within the IPCC). This WGIII assessment employs
- 17 a wide range of qualitative and quantitative scenarios including quantitative scenarios developed through a
- wide and heterogeneous set of tools ranging from spreadsheets to complex computational models (Annex
- 19 III provides further discussion and examples of computational models).
- The concept of an **illustrative pathway (IP)** was introduced in IPCC Special Report on 1.5 (IPCC 2018b)
- 21 to highlight a subset of the quantitative scenarios, drawn from a larger pool of published literature, with
- specific characteristics that would help represent some of the key findings emerging from the assessment
- 23 in terms of different strategies, ambitions and options available to achieve the Paris goals.
- 24 Integrated Assessment Models (IAMs) are the primary tools for quantitatively evaluating the technological
- and macro-economic implications of decarbonisation, particularly for global long-term pathways. They
- 26 broadly divide into 'stylized aggregate benefit-cost models', and more complex, 'detailed process' IAMs
- 27 (Weyant 2017), often mirroring the benefit-cost and cost-effective approaches outlined in 1.7.1, with more
- detailed classification in eg. Nikas et al. (2019). IAMs embody a number of structural and socio-
- 29 demographic assumptions and include multiple modelling approaches, ranging from economic optimising
- 30 behaviour to simulation (See Annex III). Detailed process models can include energy system models used
- 31 to analyse decarbonisation and net zero' scenarios by international agencies (eg. IEA 2020a).
- 32 Calculating cost-effective trajectories towards given goals typically involves detailed process IAMs. Often
- 33 these calculate the dyn mic portfolio of technologies consistent with a given climate target. Some track
- 34 records of technology forecasting in IAMs are outlined in Chapters 2.5.4, and Box 16.1. Climate targets
- may be imposed in models in a variety of ways that include, but are not limited to, constraints on emissions
- or cumulated emissions (carbon budgets), and the pricing of emissions. The time-path of mitigation costs
- 37 calculated through these models may be translated into 'shadow prices' that (like the social-cost-of-carbon)
- 38 offer a benchmark to assess the cost-effectiveness of investments, as used by some governments and
- 39 companies (1.8.2).
- 40 Scenarios in the IPCC and AR6. For AR6, WG III received submissions of more than 2500 model-based
- 41 scenarios published in the scientific literature. Such scenarios, which explore different possible evolutions
- of future energy and land use (with or without climate policy) and associated emissions, are made available

1-34 Total pages: 106

1 through an interactive AR6 scenario database. The main characteristics of pathways in relation to 'net zero' 2

emissions and remaining 'carbon budgets' are summarised in Box 3.5 in Chapter 3. The warming

3 contribution of CO<sub>2</sub> is very closely related to cumulative CO<sub>2</sub> emissions, but the remaining 'carbon budget'

4 for a given warming depends strongly inter alia on emissions of other GHGs; for targets below 2°C this

may affect the corresponding 'carbon budget' by c. +/- 220GtCO<sub>2</sub>, compared to central estimates of around

500GtCO<sub>2</sub> (for 1.5°C) and 1350GtCO<sub>2</sub> (for 2°C) (AR6 WGI, Table SPM.2; Cross-Working Group Box 1

7 in Chapter 3).

5

6

8

9

10

11 12

13

14

16

17 18

19

20

21

22

23

24

Pathways and 'net zero'. The date at which the world needs aggregate emissions to reach net zero for Parisconsistent temperature goals depends both on progress in reducing non-CO<sub>2</sub> GHG emissions and near-term progress in reducing CO<sub>2</sub> emissions. Faster progress in the near term extends the date at which net zero must be reached, while conversely, slower near-term progress brings the date even closer to the present. Some of the modelled 1.5°C pathways with limited overshoot cut global CO<sub>2</sub> emissions in half until 2030, which allows for a more gradual decline thereafter, reaching net zero CO<sub>2</sub> after 2050; also, net zero GHGs occurs later, with remaining emissions of some non-CO<sub>2</sub> GHGs compensated by 'net n gative' CO<sub>2</sub> (see

15 Annex I and FAQ 1.3, and Cross-Chapter Box 3 in Chapter 3).

Drawing from the scenarios database, five Illustrative Mitigation Pathways' (IMPs) were defined for this report (Figure 3.5 in Chapter 3 and Table 1.1). These are introduced here, with a more complete description and discussion provided in Section 3.2.5 of Chapter 3 These IMPs were chosen to illustrate key themes with respect to mitigation strategies across the entire WG III assessment The IMPs embody both a storyline, which describes in narrative form the key socio-e onomic characteristics of that scenario, and a quantitative illustration providing numerical values that are internally consistent and comparable across chapters of this report. Quantitative IMPs can be associated directly with specific human activities and provide a quantitative point of reference that links activities in different parts of socioeconomic systems. Some parts of the report draw on these quantitative scenarios, whilst others use only the narratives. No assessment of the likelihood of each IMP has been made (as they reflect both human choice and deep uncertainty).

25 26

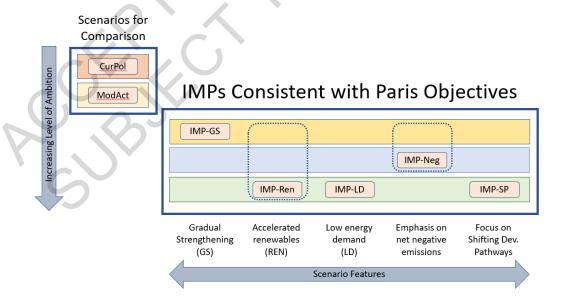


Figure 1.3 Illustrative Mitigation Pathways (IMPs) used in AR6 - illustration of key features and levels of ambition

2 3 4

5

6

7

8

9

10

11

1

The IMPs are organized around two dimensions: the level of ambition consistent with meeting Paris goals and the scenario features (Figure 1.4). The IMPs explore different pathways potentially consistent with meeting the long-term temperature goals of the Paris Agreement. As detailed in Section 3.2.5 of Chapter 3 and Chapter 4, a pathway of Gradual Strengthening of current policies (IMP-GS) to 2030, if followed by very fast reductions, may stay below 2C. The **IMP-NEG** pathway, with somewhat deeper emission cutbacks to 2030, might enable 1.5C to be reached but only after significant overshoot, through the subsequent extensive use of CDR in the energy and the industry sectors to achieve net negative global emissions, as discussed in Chapters 3, 12, 7, 6, and 10.

- 12 Three other IMPs illustrate different features of technology scenarios with more short term rapid emission 13 reductions, which could deliver outcomes compatible with the tempe ature range in the Paris agreement 14 without large overshoot. Based on the assessment in Section 5.3.3 of Chapter 5, one key mi igation strategy 15 would be to rely on the opportunities for reducing demand (IMP-LD). Chapter 6 and the Chapter 7-11 show 16 how energy systems based on accelerated deep renewable energy penetration and electrification can also 17 provide a pathway to deep mitigation (IMP-REN). Chapter 4, 17 and 3 provide insights how shifting
- 18 development pathways can lead to deep emission reductions and achieve sustainable development goals 19 (IMP-SP).
- 20 These pathways can be implemented with different levels of ambition that can be measured through the 21 classes (C) of temperature levels from the scenarios database s e Chapter 3 (Table 3.2). In the IMP
- 22 framework, Section 3.2.5 in Chapter 3 presents and explores quantitative scenarios that can limit warming
- 23 to 1.5 °C (with a probability of 50% or grea er, i.e., C1 for the illustrated quantification of LD, SP and REN,
- 24 and C2 for NEG scenario), along with others GS pathway which keeps warming below 2°C with a 25 probability of 67% or greater (C3) In addition to the se primary IMPs, the full scenario database contains
- 26 sensitivity cases that explore alternative warming levels.
- 27 In addition to the IMPs two additional scenarios were selected, which illustrate the consequences of current
- 28 policies and pledges. Current Policies (*CurPol*) explores the consequences of continuing along the path of
- 29 implemented climate policies in 2020 and only a gradual strengthening after that, drawing on numerous
- 30 such scenarios in the literature Moderate Action (ModAct) explores the impact of implementing NDCs to
- 31 2030, but without further strengthening; both results in global mean temperature above 2°C. They provide
- 32 benchmarks against which to compare the IMPs.
- Table 1 1 summarises the main storyline elements of the reference scenarios and each IMP. 33

34

Table 1.1 Illustrative Mitigation Pathways used in AR6

Scenarios		os	Full Name	Main Policy Characteristics
CurPol			Current Policies	Implementation of current climate <i>policies</i> (mostly as reported in NDCs), neglecting stated subsequent goals and objectives (e.g. for 2030); only gradual strengthening after 2030; Grey Covid recovery.
ModAct			Moderate Action	Implementation of current policies <i>and</i> achievement of 2030 NDCs, with further strengthening post-2030. Similarly to the situation implied by the diversity of NDC (both policies and pledge), a fragmented policy landscape remains; mixed Covid recovery.
IMPs	2 1.5/<	GS	Gradual Strengthening	Until 2030, primarily current NDCs are implemented; after that a strong, universal regime leads to coordinated and rapid decarbonisation actions.
		Neg	Net Negative Emissions	Successful international climate policy regime reduces emissions below ModAct or GS to 2030, but with a focus on the long-term temperature goal, negative emissions kick in at growing scales thereafter, so that mitigation in all sectors also includes a growing and ultimately large reliance on negative emissions, with large 'net global negative' after 2050 to meet 1.5C after significant overshoot
		Ren	Renewables	Successful international clim te policy regime with immediate action particularly policies and incentives (including international finance) favouring renewable energy; Less emphasis on negative emission technologies. Rapid deployment and innovation of renewables and systems; electrification of all end-use.
		LD	Low Demand	Successful intern tional climate policy regime with immediate action on the demand side; policies and financial incentives favouring reduced demand that in turn leads to early emission reductions; this reduces the decarbonisation effort on the supply side.
		SP	Shifting Pathways	Successful international climate policy regime with a focus on additional SDG policies aiming, for example, at poverty reduction and broader environmental protection. Major transformations shift development towards sustainability and reduced inequality, including deep GHG emissions reduction.

- 1 What the IMPs do and don't do. The IMPs are, as their name implies, a set of scenarios meant to
- 2 illustrate some important themes that run through the entire WGIII assessment. They illustrate that the
- 3 climate outcomes that the individuals and society will face in the century ahead depend on individual
- 4 and societal choices In addition, they illustrate that there are multiple ways to successful achievement
- 5 of Paris long-term temperature goals.
- 6 IMPs are not intended to be comprehensive. They are not intended to illustrate all possible themes in
- 7 this report. They do not, for example attempt to illustrate the range of alternative socioeconomic
- 8 pathways against which efforts to implement Paris goals may be set, or to reflect variations in potential
- 9 regional development pathways. They do not explore issues around income distribution or
- 10 environmental justice, but assume implicitly that *where* and *how* action occurs can be separated from
- who pays, in ways to adequately address such issues. They are essentially pathways of technological
- evolution and demand shifts reflecting broad global trends in social choice. The IMPs do not directly
- assess issues of realization linked to the "drivers and constraints" summarized in our previous section,
- and the quantifications use, for the most part, models that are grounded mainly in the Aggregate
- Economics Frameworks (section 7.1). As such they reflect primarily the geophysical, economic and
- technological Dimensions of Assessment, but can be assessed in relation to the full set of Feasibility
- 17 criteria (section 1.8.1).
- 18 Together the IMPs provide illustrations of potential future developments that can be shaped by human
- choices, including: Where are current policies and pledges leading? What is needed to reach specific
- 20 temperature goals under varying assumptions? What are the consequences of different strategies to meet
- 21 climate targets (i.e. demand-side strategy, a renewable energy strategy or a strategy with a role for net
- 22 negative emissions)? What are the consequences of delay? What are the implications for other SDGs of
- various climate mitigation pathways?

25

## 1.6 Achieving mitigation in the context of sustainable development

- 26 This chapter now sets out approaches to understanding the mitigation challenge, working from its broad
- 27 location in the context of wider aspirations for sustainable development, then identifying specific
- analytic approaches, before summarising the corresponding main dimensions used for assessment of
- 29 options and pathways in much of the report.

#### 30 1.6.1 The Climate Change and Development Connection

- 31 Climate change mitigation is one of many goals that societies pursue in the context of sustainable
- development, as evidenced by he wide range of the Sustainable Development Goals (SDGs). Climate
- 33 change and sustainable development as well as development more broadly, are interwoven along
- multiple and complex lines of relationship (Fankhauser 2016; Gomez-Echeverri 2018a; Okereke and
- 35 Massaquoi 2017; Okereke et al. 2009), as highlighted in several previous IPCC reports (IPCC 2007,
- 36 2019a, 2018b, 2011a, 2014a). With its significant negative impact on natural systems, food security and
- infrastructure, loss of lives and territories, species extinction, conflict health, among several other risks,
- 38 climate change poses a serious threat to development and wellbeing in both rich and poor countries
- 39 (IPCC 2019b, 2018b, 2007, 2011a, 2014a). Without serious efforts at mitigation and adaptation, climate
- 40 change could push millions further into poverty and limit the opportunities for economic development
- 41 (Chapter 4 and 17). It follows that ambitious climate mitigation is necessary to secure a safe climate
- within which development and wellbeing can be pursued and sustained.
- 43 At the same time, rapid and largescale economic development (which has in the past driven climate
- change through land use change and dependence on fossil fuels), is widely seen as needed to improve
- 45 global wellbeing and lift millions especially in low- and middle-income countries out of poverty
- 46 (Baarsch et al. 2020; Lu et al. 2019; Mugambiwa and Tirivangasi 2017; Chen et al. 2017; See Figure

- 1 1.6). This strand of literature emphasises the importance of economic growth including for tackling
- 2 climate change itself, pointing to the relationship between economic development and climate resilience
- 3 as well as the role of industry-powered technologies such as electric vehicles in reducing GHG levels
- 4 and promoting wellbeing (Heinrichs et al. 2014; Kasztelan 2017). Yet, others argue that the character
- 5 of social and economic development produced by the nature of capitalist society (Pelling and Manuel-
- 6 Navarrete 2011; Koch 2012; Malm 2016) is ultimately unsustainable.
- 7 There are at least two major implications of the very close link between climate change and
- 8 development as outlined above. The first is that the choice of development paths made by countries and
- 9 regions have significant consequences for GHG emissions and efforts to combat climate change (see
- 10 Chapters 2, 3, 4, 5, and 14). The second is that climate mitigation at local, national and global level
- cannot be effectively achieved by a narrow focus on 'climate-specific' sectors, actors and policies; but
- 12 rather through a much broader attention to the mix of development choices and the resulting
- development paths and trajectories (see Chapter 4, 6, 10; O'Neill et al. 2014).
- 14 As a key staple of IPCC reports and global climate policy landscape (Gidden et al. 2019; Quilcaille et
- al. 2019; van Vuuren et al. 2017; IPCC 2014b, 2007; see also Chapter 2), integrated assessment models
- and global scenarios (such as the "Shared Socio-Economic Pathways" SSPs) highlight the interaction
- between development paths, climate change and emission stabilisation (see Section 3.6 in Chapter 3).
- The close links are also recognised in the PA (section 1.3.1).
- 19 The impact of climate change in limiting wellbeing is most acutely felt by the world's poorest people,
- 20 communities, and nations, who have the smallest carbon footprint, constrained capacity to respond and
- 21 limited voice in important decision-making circles (Okereke and Ehresman 2015; Tosam and Mbih
- 22 2015; Mugambiwa and Tirivangasi 2017). The wide variation in the contribution to, and impact of
- 23 climate change within and across countries makes equity, inequality, justice, and poverty eradication,
- 24 inescapable aspects of the relationship between sustainable development and climate change (Reckien
- et al. 2017; Okereke and Coventry 2016; Bos and Gupta 2019; Klinsky et al. 2017; Baarsch et al. 2020;
- 26 Kayal et al. 2019; Diffenbaugh and Burke 2019). This underpins the conclusion as commonly expressed
- 27 that climate action needs to be pursued in the context of sustainable development, equity and poverty
- eradication (Burton et al. 2001; Smit et al. 2001; Klinsky and Winkler 2014; Tschakert and Olsson
- 29 2005; IPCC 2014a, 2018b)

#### 30 1.6.2 Concepts and frameworks for integrating climate mitigation and development:

- 31 At one level, sustainable development can be seen as a meta framework for integrating climate action
- 32 with other global sustainability goals (Antal and Van Den Bergh 2016; Casadio Tarabusi and Guarini
- 33 2013). Fundamentally, the concept of sustainable development underscores the interlinkages and
- 34 interdependence of human and natural systems and the need to balance economic, social, and
- 35 environmental (including climate pollution) aspects in development planning and processes (Nunan
- 36 2017; Gomez-Echever i 2018b; Zhenmin and Espinosa 2019).
- 37 Despite the appeal of the concept, tensions remain over the interpretation and practical application, with
- acute disagreements regarding what the balancing entails in real life, how to measure wellbeing, which
- 39 goals to set, and the means through which such goals might be pursued (Michelsen et al. 2016; Shang
- 40 et al. 2019; Okereke and Massaquoi 2017; UNEP 2018b; Arrow et al. 2011; Dasgupta et al. 2015;
- 41 Sugiawan et al. 2019; Haberl et al. 2019).
- 42 Moreover, countries differ enormously in their respective situation regarding their development path –
- a condition which affects their capability, goals, priorities and approach to the pursuit of sustainability
- 44 (Ramos-Mejía et al. 2018; Okereke et al. 2019; Shi et al. 2016). Most of the literature recognises that
- despite its limitations, sustainable development with its emphasis on integrating social, economic and
- 46 environmental goals, provides a more comprehensive approach to the pursuit of planetary health and

5

6 7

8

9

10

11

12 13

14

15

16 17

18

19

20

21

human wellbeing. Sustainable development is then not a static objective but a dynamic framework for measuring human progress (Costanza et al. 2016; Fotis and Polemis 2018), relevant for all countries even if different groups of nations experience the challenge of sustainability in different ways.

Much like sustainable development, concepts like low-carbon development (Mulugetta and Urban 2010; Yuan et al. 2011; Wang et al. 2017; Tian et al. 2019), climate-compatible development (CCD) (Mitchell and Maxwell 2010; Tompkins et al. 2013; Stringer et al. 2014; Bickersteth et al. 2017) and more recently climate-resilient development (CRD) (Fankhauser and McDermott 2015; Henly-Shepard et al. 2018) (see IPCC SR 1.5 2018b) have all emerged as ideas, tools and frameworks, intended to bring together the goals of climate mitigation and the SDGs, as well as development more broadly. Figure 1.5 suggests that the prospects for realizing a climate-resilient and equitable world is enhanced by a process of transformation and development trajectories that seek to limit global warming while also achieving the SDGs. The SDGs represent medium-term goals, and long-term sustainability requires continued effort to keep the world along a climate resilient development path. A key feature of development or transformation pathways that achieve a climate resilient world is that they maximise the synergies and minimise the trade-offs between climate mitigation and other sustainable development goals (Dagnachew et al. 2018; Fuso Nerini et al. 2018; Thornton and Comberti 2017; Wüstemann et al. 2017; Mainali et al. 2018; Klausbruckner et al. 2016). Crucially the nature of trade-offs and timing of related decisions will vary across countries depending on circumstances including the level of development, capability and access to resources (see Cross chapter Box 5, Shift ng Development Paths to increase Sustainability, in Chapter 4).

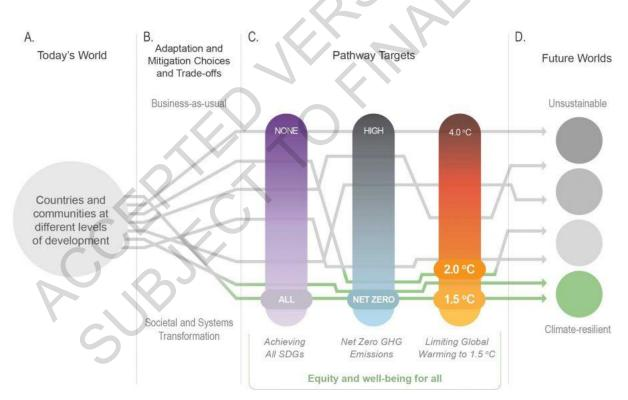


Figure 1.4: A climate-resilient and equitable world requires limiting global warming while achieving the SDGS.

Source: IPCC 2018b

2526

27

28

29

2223

24

Other concepts such as "Doughnut Economics" (Raworth 2018), ecological modernisation, and mainstreaming are also used to convey ideals of development pathways that take sustainability, climate mitigation, and environmental limits seriously (Dale et al. 2015a). Mainstreaming focuses on

13

14

15

16

17

18

19

20

21

22

23

24

25

26

27

1 incorporating climate change into national development activities, such as the building of infrastructure 2 (Wamsler and Pauleit 2016; Runhaar et al. 2018). The 'green economy' and green growth - growth 3 without undermining ecological systems, partly by gaining economic value from cleaner technologies 4 and systems and is inclusive and equitable in its outcomes - has gained popularity in both developed 5 and developing countries as an approach for harnessing economic growth to address environmental 6 issues (Bina 2013; Georgeson et al. 2017; Capasso et al. 2019; Song et al. 2020; Hao et al. 2021). Critics 7 however argue that green economy ultimately emphasises economic growth to the detriment of other 8 important aspects of human welfare such as social justice (Adelman 2015; Death 2014; Kamuti 2015), 9 and challenge the central idea that it is possible to decouple economic activity and growth (measured 10 as GDP increment) from increasing use of biophysical resources (raw materials, energy) (Jackson and 11 Victor 2019; Parrique et al. 2019; Hickel and Kallis 2020; Haberl et al. 2020; Vadén et al. 2020).

Literature on degrowth, post growth, and post development questions the sustainability and imperative of more growth especially in already industrialised countries and argues that prosperity and the 'Good Life' are not immutably tied to economic growth (Escobar 2015; Asara et al. 2015; Kallis 2019; Latouche 2018; see also Section 5.2.1 in Chapter 5). The concept of 'just transition' also stresses the need to integrate justice concerns so as to not impose hardship on already marginalised populations within and between countries (Goddard and Farrelly 2018; Smith Jackie and Patterson 2018; McCauley and Heffron 2018; Evans and Phelan 2016; Heffron and McCauley 2018; see section 1.7.2). The key insight is that pursuing climate goals in the context of sustainable devel pment requires holistic thinking including on how to measure well-being, seriou consideration of the notion of ecological limits, at least some level of decoupling and certainly choices and decision-making approaches that exploit and maximise the synergy and minimises the trade-off between climate mitigation and other sustainable development goals. It also requires consideration of equity and justice within and between countries. However, ideas of a synergistic relatio ship between development and climate mitigation can sometimes offer limited practical guidelines for reconciling the tensions that are often present in practical policy making (Dale et al. 2015b; Ferguson et al. 2014; Kasztelan 2017; Kotzé 2018).

## 1.6.3 Climate Mitigation, Equity and the Sustainable Development Goals (SDGs)

- Climate action can be conceptualised as both a stand-alone and cross-cutting issue in the 2030 SDGs (Makomere and Liti Mbeva 2018), given that several of the other goals such as ending poverty (Goal 1), zero hunger (Goal 2) good health and wellbeing (Goal 3), affordable and clean energy (Goal 7) among many others are related to climate change (see Figure 3.39 in Chapter 3).
- In addition to galvanising global collective action, the SDGs provide concrete themes, targets and indicators for measuring human progress to sustainability (Kanie and Biermann 2017). The SDGs also provide a basis for exploring the synergies and trade-offs between sustainable development and climate change mitigation (Makomere and Liti Mbeva 2018; Mainali et al. 2018; Fuso Nerini et al. 2018; Pradhan et al. 2017). Progress to date (Sachs et al. 2016) shows fulfilling SDGs is a challenge for all groups of countries developed and developing even though the challenge differs between countries and regions (Pradhan et al. 2017).
- Historically, the industrialisation associated with economic development has involved a strong relationship with GHG emissions (see Section 5.2.1 in Chapter 5). Figure 1.6 shows per capita GHG emissions on the vertical axis and Historical Index of Human Development (HIHD) levels (Prados de la Escosura 2015) on the horizontal axis.<sup>7</sup> The grey line shows historic global average GHG emissions

FOOTNOTE<sup>7</sup> The Historical Index of Human Development (HIHD) emulates the widely used Human Development Index (HDI) as they both summarise in indexes, key human development dimensions consisting of a healthy life, knowledge and a decent standard of living. HDI is based on: life expectancy, expected years of

1-41 Total pages: 106

- 1 per capita and levels of human development over time, from 1870 to 2014. The current position of
- 2 different regions are shown by bubbles, with sizes representing total GHG emissions. Figure 1.6 also
- 3 shows the estimated position of the SDGs zone for the year 2030, and a "sustainable development
- 4 corridor" as countries reach towards higher HDI and lower emissions. To fulfil the SDGs, including
- 5 SDG 13 climate action, the historic relationship needs to change.
- 6 The top of the SDG zone is situated around the global per capita GHG emissions level of 5 tonnes
- 7 CO<sub>2</sub>eq required for the world to be path towards fulfilling the Paris Agreement. 8 The horizontal position
- 8 of the SDG zone is estimated based on the HIHD levels (Prados de la Escosura 2015) of countries that
- 9 have been shown to either have achieved, or have some challenges, when it comes to SDG 3, SDG 4
- and SDG 8 (Sachs et al. 2016); as these SDGs are related to the constituent parts of the HIHD. Beyond
- 11 2030, the sustainable development corridor allows for increasing levels of human development while
- 12 lowering per capita GHG emissions.
- Figure 1.6 shows that at present, regions with HIHD levels of around 0.5 all have emissions a or above
- about 5tCO<sub>2</sub>eq per-capita (even more so on a consumption footprint basis, see Figure 1.1c d), but there
- are wide variations within this. Indeed, there are regions with HIHD levels above 0.8 which have GHG
- per-capita emissions lower than several with HIHD levels of around 0.5 The mitigation challenge
- involves countries at many different stages of development seeking paths towards higher welfare with
- low emissions.
- 19 From Figure 1.6, there are two distinct dimensions to sustainable development pathways for fulfilling
- 20 the SDGs. In terms of per-capita GHG emissions (the vertical), some regions have such low levels that
- 21 they could increase and still be below the global average required in 2030 for the world to be on path
- 22 to fulfil the Paris Agreement. Meanwhile other regions with high per capita GHG emissions would
- 23 require a rapid transformation in technologies and practices. It is against this background that Dubash
- 24 (2019) emphasises placing the need for urgent action on climate change in the context of domestic
- 25 political priorities and the institution within which national frameworks are crystallised.
- 26 Concerns over equity in the context of growing global inequality and very tight remaining global carbon
- budgets have motivated an emph sis on equit ble access to sustainable development (Peters et al. 2015;
- 28 Kartha et al. 2018b; Matthews et al. 2019; van den Berg et al. 2019). This literature emphasises the
- 29 need for less developed countries to have sufficient room for development while addressing climate
- 30 change (Pan et al 2014; Winkler et al. 2013; Gajevic Sayegh 2017; Warlenius 2018; Robinson and
- 31 Shine 2018). Meanwhile, many countries reliant on fossil fuels, related technologies and economic
- 32 activities are eager to ensure tax revenues are maintained, workers and industries have income and
- justice is embedded in the economic transformations required to limit GHG emissions (Cronin et al.
- 34 2021).

schooling of children, the mean years of schooling of the adult population, and GNI per capita adjusted for purchasing power; the HIHD is based on: life expectancy at birth, adult literacy rates, educational enrolment rates, and GDP per capita, and is used in Figure 1.6 because it is available for a longer time series (Prados de la Escosura 2015).

FOOTNOTE<sup>8</sup> Based on global population projections of between 8 and 8.5 billion people in 2030, and GHG emissions levels from the C1, C2 and C3 categories of scenarios in Table 3.2 and Box 3.7 in Chapter 3.

1-42 Total pages: 106

3

4

5

6

7

8

9

10

11

12

13

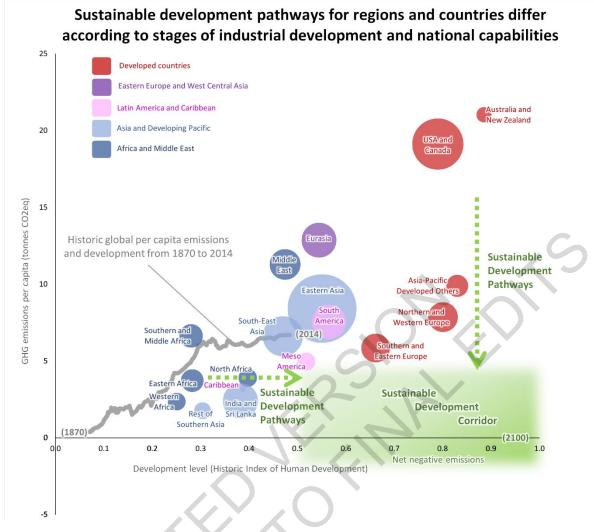


Figure 1.5: Sustainable development pathways towards fulfilling the SDGs.

The graph shows global av rage per capita GHG emissions (vertical axis) and relative "Historic Index of Human Development" (HIHD) levels (horizonal) have increased globally since the industrial revolution (grey line). The bubbles on the graph show regional per capita GHG emissions and human development levels in the year 2015, illustrating large disparities. Pathways towards fulfilling the Paris Agreement (and SDG 13) involve global average per capita GHG emissions below about 5 tCO2e by 2030. Likewise, to fulfil SDGs 3, 4 and 8, HIHD levels (see footnote 7) need to be at least 0.5 or greater. This suggests a 'sustainable development zone' for year 2030 (in green); the in-figure text also suggests a sustainable development corridor, where countries limit per capita GHG emissions while improving levels of human development over time. The emphasis of pathways into the sustainable development zone differ (green arrows) but in each case transformations are needed in how human development is attained while limiting GHG emissions.

- 1 Correlation between CO<sub>2</sub> emission intensity, or absolute emission and gross domestic product growth,
- 2 is not rigid, unambiguous and deterministic (Ojekunle et al. 2015), but the extent to which SDGs and
- 3 economic growth expectations can be fulfilled while decoupling GHG emissions remains a concern
- 4 (Hickel and Kallis 2020; Haberl et al. 2020). Below some thresholds of absolute poverty, more
- 5 consumption is necessary for development to lead to well-being (see Section 5.2.1.1 in Chapter 5),
- 6 which may not be the case at higher levels of consumption (Steinberger et al. 2020; Lamb and
- 7 Steinberger 2017; Section 1.7.2).
- 8 In conclusion, achieving climate stabilisation in the context of sustainable development and efforts to
- 9 eradicate poverty requires collective action and exploiting synergies between climate action and
- sustainable development, while minimising the impact of trade-offs (Najam 2005; Makomere and Liti
- 11 Mbeva 2018; Okereke and Massaquoi 2017; Dooley et al. 2021). It also requires a focus on equity
- 12 considerations to avoid climate induced harm, as well as unfairness that can result from urgent actions
- to cut emissions (Kartha et al. 2018a; Robiou du Pont et al. 2017; Pan et al. 2014). This is ever more
- important as the diminishing carbon budget has intensified debates on which countries should have the
- greatest claim to the 'remaining space' for emissions (Raupach et al. 2014) or production (McGlade
- and Ekins 2015), amplified by persistent concerns over the insufficiency of support for means of
- implementation, to support ambitious mitigation efforts (Pickering et al 2015; Weikmans and Roberts
- 18 2019).

20

21

# 1.7 Four Analytic Frameworks for understanding mitigation response strategies

- 22 Climate change is unprecedented in its scope (sectors, actors and countries), depth (major
- transformations) and timescales (over generations). As such, it creates unique challenges for analysis.
- 24 It has been called "the greatest market failure in history" (Stern 2007); the Perfect Moral Storm
- 25 (Gardiner 2006) and a "super wicked problem" (Lazarus 2009; Levin et al. 2012) one which appears
- difficult to solve through the traditional tools and assumptions of social organisation and analysis.
- 27 To complement the extensive literature on risks and decision-making under uncertainty reviewed in
- AR6-WGII (notably, Chapter 19), this section summarises insights and developments in key analytic
- 29 frameworks and tools particularly relevant to understanding specific mitigation strategies, policies and
- other actions, including explaining the observed if limited progress to date. Organised partly as reflected
- 31 in the quotes above these include aggregated (principally, economic) frameworks to evaluate system-
- 32 level choices; ethical perspectives on values and equity including stages of development and
- distributional concerns; and *transition* frameworks which focus on the processes and actors involved in
- major technological and social transitions. These need to be complemented by a fourth set of approaches
- 35 which shine mor ligh on psychological/behavioural and political factors. All these frameworks are
- 36 relevant, and together they point to the multiple perspectives and actions required if the positive drivers
- of emission reduction summarised in section 4 are to outweigh the barriers and overcome the
- 38 constraints.

39

#### 1.7.1 Aggregated approaches: economic efficiency and global dynamics of mitigation

- 40 Some of the most established and influential approaches to understand aggregate causes and
- 41 consequences of climate change and mitigation across societies, draw upon economic theories and
- 42 modelling to generate global emission pathways in the absence of climate policies (a reference) and to
- 43 study alternative mitigation pathways (described in detail in Section 3.2.5 in Chapter 3). The underlying
- 44 economic concepts aggregate wealth or other measures of welfare based on utilitarian ethical

- 1 foundations, and in most applications, a number of additional assumptions detailed in AR5 (Chapters 2
- 2 and 3).

#### 3 1.7.1.1 Cost-benefit and cost-effectiveness analysis

- 4 Such global aggregate economic studies coalesce around two main questions. One, as pioneered by
- 5 Nordhaus (1992; 2008) attempts to monetize overall climate damages and mitigation costs so as to
- 6 strike a 'cost-benefit optimum' pathway. More detailed and empirically-grounded 'cost-effectiveness
- 7 analysis' explores pathways that would minimise mitigation costs (IPCC 2014a section 2.5; Ekholm
- 8 2014; Weyant 2017) for given targets (e.g. as agreed in international negotiations, see Section 3.2 in
- 9 Chapter 3). Both approaches recognise that resources are limited, and climate change competes with
- other priorities in government policymaking, and are generally examined with some form of Integrated
- 11 Assessment Model (IAMs: see 1.5, and Appendix C). Depending on the regional disaggregation of the
- modelling tools used and on the scope of the analyses, these studies may or may not address
- distributional aspects within and across nations associated with climate policies (Bauer et al. 2020)
- 14 For at least 10-15 years after the first computed global cost-benefit estimate (Nordhaus 1992), the
- dominant conclusions from these different approaches seemed to yield very different recommendations,
- with cost-benefit studies suggesting lenient mitigation compared to the climate targets typically
- 17 recommended from scientific risk assessments (Weyant 2017). Over the past 10-15 y ars, literature has
- made important strides towards reconciling these two approach s, both in the analytic methods and the
- 19 conclusions arising.
- 20 Damages and risks Incorporating impacts which may be extremely severe but are uncertain (known as
- 21 "fat tails" (Weitzman 2009, 2011), strengthens the economic case for ambitious action to avoid risks of
- extreme climate impacts (Ackerman et al. 2010; Dietz and St rn 2015; Fankhauser et al. 2013). The
- salience of risks has also been amplified by improved understanding of climate 'tipping points'
- 24 (Lontzek et al. 2015; Lenton et al. 2019); valuations should reflect that cutting emissions reduces not
- only average expected damages, but also the risk of catastrophic events (IWG 2021).
- 26 **Discounting.** The role of time-discounting, in weighting future climate change impacts against today's
- 27 costs of mitigating emissions, has been long recognised (Weitzman 1994, 2001; Nordhaus 2007;
- 28 Dasgupta 2008; Stern 2007). Its importance is underlined in analytical Integrated Assessment Models
- 29 (IAMs) (Golosov et al. 2014; van der Ploeg and Rezai 2019; van den Bijgaart et al. 2016); also Annex
- 30 III. Economic literature suggests applying risk-free, public, and long-term interest rates when evaluating
- 31 overall climate strategy (Arrow et al 2013; Groom and Hepburn 2017; Weitzman 2001; Dasgupta
- 32 2008). Expert elicitations indicate values around 2% (majority) to 3% (Drupp et al. 2018). This is lower
- than in many of the studies reviewed in earlier IPCC Assessments, and many IAM studies since, and
- 34 by increasing the weight accorded to the future would increase current 'optimal effort'. The U.S.
- 35 Interagency Working Group on the Social Cost of Carbon used 3% as its central value (IAWG 2016;
- 36 Li and Pizer 2018; Adler et al. 2017). Individual projects may require specific risk adjustments.
- 37 Distribution of impacts. The economic damages from climate change at the nationally aggregated and
- 38 subnational level are very diverse (Moore et al. 2017; Ricke et al. 2018; Carleton et al. 2020). A 'global
- damage function' necessarily implies aggregating impacts across people and countries with different
- 40 levels of income, and over generations, a process which obscures the strategic considerations that drive
- climate policy making (Keohane and Oppenheimer 2016). Economics acknowledges there is no single,
- 42 objectively-defined such 'social welfare function' (IPCC 1995, 2014a). This applies also to distribution
- of responses; both underline the relevance of equity (next section) and global negotiations to determine
- 44 national and collective objectives.

1-45 Total pages: 106

- 1 Obvious limitations arise from these multiple difficulties in assessing an objective, globally-acceptable
- single estimate of climate change damages (e.g. Pindyck 2013; Arrow et al. 2013; Auffhammer 2018;
- 3 Stern et al. 2021), with some arguing that agreement on a specific value can never be expected (Rosen
- 4 and Guenther 2015; Pezzey 2018). A new generation of cost-benefits analysis, based on projections of
- 5 actual observed damages, result in stronger mitigation efforts as optimal (Glanemann et al. 2020; Hänsel
- 6 et al. 2020). Overall the combination of improved damage functions with the wider consensus on low
- 7 discount rates (as well as lower mitigation costs due to innovation) has increasingly yielded 'optimal'
- 8 results from benefit-cost studies in line with the range established in the Paris Agreement (see Cross-
- 9 Working-Group Box 1 in Chapter 3).
- 10 Hybrid cost-benefit approaches that extend the objective of the optimisation beyond traditional
- welfare, adding some form of temperature targets as in (Llavador et al. 2015; Held 2019) also represent
- a step in bridging the gap between the two approaches and result in proposed strategies much more in
- line with those coming from the cost-effectiveness literature. Approaching from the opposite side cost-
- 14 effectiveness studies have looked into incorporating benefits from avoided climate damage, to improve
- the assessment of net costs (Drouet et al. 2021).
- 16 Cost-benefit IAMs utilise damage functions to derive a social cost of CO<sub>2</sub> emissions (SCC the
- additional cost to society of a pulse of CO<sub>2</sub> emissions). One review considered "the best estimate" of
- the optimal [near-term] level "still ranges from a few tens to a few hundreds of dollars per ton of carbon
- 19 (Tol 2018)", with various recent studies in the hundreds, taking account of risks (Taconet et al. 2019),
- 20 learning (Ekholm 2018) and distribution (Ricke et al. 2018). In addition to the importance of
- 21 uncertainty/risk, aggregation, and realistic damage functions as noted on which some progress has been
- 22 made, some reviews additionally critique how IAMs represent abatement costs in terms of energy
- efficiency and innovation (e.g. Rosen and Guenther 2015; Farmer et al. 2015; Keen 2021); see also
- 24 1.7.3 and 1.7.4. IAMs may better reflect associated 'rebound' at system level (Saunders et al. 2021),
- and inefficient implementation would raise mitigation costs (Homma et al. 2019); conversely, co-
- 26 benefits most extensively estimated for air-quality, valued at a few tens of USD/tCO<sub>2</sub> across sixteen
- studies (Karlsson et al. 2020) complement global with additional local benefits (see alsoTable 1.2).
- 28 Whereas many of these factors affect primarily cost-benefit evaluation, discounting also determines the
- 29 cost-effective trajectory: Emmerling et al. (2019) find that, for a remaining budget of 1000GtCO<sub>2</sub>,
- 30 reducing the discount rate from 5% to 2% would more than double current efforts, limit 'overshoot',
- 31 greatly reduce a late rush to negative emissions, and improve intergenerational justice by more evenly
- 32 distributing policy costs across the 21st century.

#### 33 1.7.1.2 Dynamic efficiency and uncertainty

- Care is required to clarify what is optimised (Dietz and Venmans 2019). Optimising a path towards a
- 35 given temperature goal by a fixed date (e.g. 2100) gives time-inconsistent results backloaded to large,
- 36 last-minute investment in carbon dioxide removal. 'Cost-effective' optimisations generate less initial
- effort than *quivalent* cost-benefit models (Gollier 2021; Dietz and Venmans 2019) as they do not
- incorporate benefits of reducing impacts earlier.
- 39 'Efficient pathways' are affected by inertia and innovation. Inertia implies amplifying action on long-
- 40 lived investments and infrastructure that could otherwise lock in emissions for many decades (Vogt-
- 41 Schilb et al. 2018; Baldwin et al. 2020). Chapter 3 (section 3.5) discusses interactions between near,
- medium and long-term actions in global pathways, particularly *vis-à-vis* inertia. Also, to the extent that
- 43 early action induces low carbon innovation, it 'multiplies' the optimal effort (for given damage
- 44 assumptions), because it facilitates subsequent cheaper abatement. For example, a 'learning-by-doing'

1-46 Total pages: 106

- analysis concludes that early deployment of expensive PV was of net global economic benefit, due to
- 2 induced innovation (Newbery 2018).
- 3 Research thus increasingly emphasises the need to understand climate transformation in terms of
- 4 dynamic, rather than static, efficiency (Gillingham and Stock 2018). This means taking account of
- 5 inertia, learning and various additional sources of 'path-dependence'. Including induced innovation in
- 6 stylised IAMs can radically change the outlook (Acemoglu et al. 2012, 2016), albeit with limitations
- 7 (Pottier et al. 2014); many more detailed-process IAMs now do include endogenous technical change
- 8 (as reviewed in Yang et al. (2018) and Grubb et al. (2021b); also Annex III).
- 9 These dynamic and uncertainty effects typically justify greater up-front effort (Kalkuhl et al. 2012;
- Bertram et al. 2015), including accelerated international diffusion (Schultes et al. 2018), and strengthen
- optimal initial effort in cost-benefit models (Grubb et al. 2021b; Baldwin et al. 2020). Approaches to
- 12 risk premia common in finance would similarly amplify the initial mitigation effort, declining as
- uncertainties reduce (Daniel et al. 2019).

#### 14 1.7.1.3 Disequilibrium, complex systems and evolutionary approaches

- Other approaches to aggregate evaluation draw on various branches of intrinsically non equilibrium
- theories (e.g. Chang 2014). These including long-standing theories from the 1930s (e.g. Schumpeter
- 17 1934a; Keynes 1936) to understand situations of structurally under-employed resources, potential
- 18 financial instabilities (Minsky 1986), and related economic approaches which emphasise time
- dimensions (e.g. recent reviews in Legrand and Hagemann 2017; Stern 2018). More recently
- developing have been formal economic theories of endogenous growth building on eg. Romer (1986),
- and developments of Schumpeterian creative de truction (Aghion et al. 2021) and evolutionary
- 22 economic theories which abandon any notion of full or stable resource utilisation even as a reference
- concept (Nelson and Winter 1982; Freeman and Perez 1988; Carlsson and Stankiewicz 1991; Perez
- 24 2001; Freeman and Louçã 2001).
  - 25 The latter especially are technically grounded in complex system theories (e.g. Arthur 1989, 1999;
- 26 Beinhocker 2007; Hidalgo and Hausmann 2009). These take inherently dynamic views of economies
- 27 as continually evolving systems with continuously unfolding and path-dependent properties, and
- emphasise uncertainty in contrast to any predictable or default optimality. Such approaches have been
- 29 variously applied in policy evaluation (Walton 2014; Moore et al. 2018), and specifically for global
- decarbonisation (e.g. Barker and Crawford-Brown 2014) using global simulation models. Because these
- 31 have no natural refer nce 'least lost' trajectory, they illustrate varied and divergent pathways and tend
- 32 to emphasise the diversity of possibilities and relevant policies, particularly linked to innovation and
- potential y 'sensitive intervention points' (Farmer et al. 2019; see also section 1.7.3). They also illustrate
- 34 that different representations of innovation and financial markets together can explain why estimated
- impacts of mitigation on GDP can differ very widely (potentially even in sign), between different model
- 36 types (Chapter 15, Sec ion 15.6.3 and Box 15.7).

#### 1.7.2 Ethical approaches

37

- 38 Gardiner's (2011) description of climate change as "The Perfect Moral Storm" identified three
- 39 'tempests'. Its global dimension, in a world of sovereign states which have only fragmentary
- 40 responsibility and control, makes it 'difficult to generate the moral consideration and necessary political
- will'. Its impacts are *intergenerational* but future generations have no voice in contemporary affairs,
- 42 the usual mechanism for addressing distributional injustices, amplified by the intrinsic inequity of
- 43 wealthy big emitters impacting particularly poorer victims. He argues that these are exacerbated by a
- 44 third, theoretical failure to acknowledge a central need for 'moral sensitivity, compassion, transnational
- 45 and transgenerational care, and other forms of ethical concern to rise to the surface' to help guide

1-47 Total pages: 106

- 1 effective climate action. As noted in section 1.4.6, however, equity and ethics are both a driver of and
- 2 constraint on mitigation.

#### 3 1.7.2.1 Ethics and values

- 4 A large body of literature examines the critical role of values, ethics, attitudes, and behaviours as
- 5 foundational frames for understanding and assessing climate action, sustainable development and
- 6 societal transformation (IPCC WGIII IPCC 2014a chapter 3). Most of this work is offered as a counter
- 7 point or critique to mainstream literature's focus on safe-guarding of economic growth of nations,
- 8 corporations and individuals (Castree 2017; Gunster 2017). These perspectives highlight the dominance
- 9 of economic utilitarianism in western philosophical thought as a key driver for unsustainable
- 10 consumption and global environmental change (Hoeing et al. 2015; Popescu 2016).
- 11 Entrenching alternative values that promote deep decarbonisation, environmental conservation and
- 12 protection across all levels of society is then viewed as foundational component of climate resilient and
- sustainable development and for achieving human rights, and a safe climate world (Jolly et al. 2015;
- Evensen 2015; Popescu 2016; Tàbara et al. 2019). The UN Hum n Rights Office of the High
- 15 Commissioner has highlighted the potentially crucial role of human ights in relation to climate change
- 16 (UNHCR 2018). While acknowledging the role of policy, technology, nd financ the 'managerialist'
- approaches that emphasise 'technical governance' and fail to challenge the deeper values that underpin
- 18 societies may not secure the deep change required to avert dangerous climate change and other
- environmental challenges (Hartzell-Nichols 2014; Steinberger et al. 2020).
- 20 Social justice perspectives emphasise the distribution of responsibilities rights, and mutual obligations
- between nations in navigating societal transformations (Patterson et al. 2018; Gawel and Kuhlicke 2017;
- Leach et al. 2018). Current approaches to climate action may f il to match what is required by science
- because they tend to circumvent constraints on human behaviour, especially constraints on economic
- 24 interest and activity. Related literature explores governance models that are centred on environmental
- 25 limits, planetary boundaries and the moral imperative to prioritise the poor in earth systems governance
- 26 (Carley and Konisky 2020; Kashwan et al. 2020), with emphasis on trust and solidarity as foundations
- 27 for global co-operation on limate change (Jolly et al. 2015). A key obstacle is that the economic
- 28 interests of states tend to be stronger than the drivers for urgent climate action (Bain 2017).
- 29 Short-term interests of stakeholders is acknowledged to impede the reflection and deliberation needed
- for climate mitigation and adaptation planning (Hackmann 2016; Herrick 2018; Sussman et al. 2016;
- 31 Schlosberg et al. 2017). Situationally appropriate mitigation and adaptation policies at both national
- 32 and international level may require more ethical self-reflection (Herrick 2018), including self-
- transcen ent values such as universalism and benevolence, and moderation which are positively related
- 34 to pro environmental behaviours (Howell and Allen 2017; Jonsson and Nilsson 2014; Katz-Gerro et al.
- 35 2015; Braito et al. 2017)
- 36 Another strong theme in the literature concerns recognition of interdependence including the intimate
- 37 relationship between humans and the non-human world (Hannis 2016; Gupta and Racherla 2018;
- 38 Howell and Allen 2017), with such ecological interdependence offered as an organising principle for
- 39 enduring transformation to sustainability. A key policy implication of this is moving away from valuing
- 40 nature only in market and monetary terms to strongly incorporating existential and non-material value
- of nature in natural resource accounting (Neuteleers and Engelen 2015; Himes-Cornell et al. 2018;
- 42 Shackleton et al. 2017). There has been increasing attention on ways to design climate policy
- frameworks to help reconcile ecological virtue (with its emphasis on the collective) with and individual
- freedoms and personal autonomy (Kasperbauer 2016; Nash et al. 2017; Xiang et al. 2019). In such a
- 45 framework, moderation, fairness, and stewardship are all understood and promoted as directly

- 1 contributing to the 'Good Life'. Such approaches are deemed vital to counteract tendencies to 'free
- 2 ride', and to achieve behavioural changes often associated with tackling climate change (Section 5.2.1
- 3 in Chapter 5).
- 4 Some literature suggests that attention to emotions, especially with regards to climate communication,
- 5 could help societies and individuals act in ways that focus less on monetary gain and more on climate
- and environmental sustainability (Bryck and Ellis 2016; Chapman et al. 2017; Nabi et al. 2018; Zummo
- 7 et al. 2020).

#### 8 1.7.2.2 Equity and representation: international public choice across time and space

- 9 Equity perspectives highlight three asymmetries relevant for climate change (Okereke 2017; Okereke
- and Coventry 2016; 1.4.6). Asymmetry in contribution highlights different contributions to climate
- change both in historical and current terms, and apply both within and between states as well as between
- generations (Caney 2016; Heyward and Roser 2016). Asymmetry in impacts highlight the fact that the
- damages will be borne disproportionately across countries, regions, communities, individuals and
- gender; moreover, it is often those that have contributed the least that stand to bear the greatest impact
- of climate change (Shi et al. 2016; IPCC 2014a). Asymmetry in capacity highlights differences of power
- between groups and nations to participate in climate decision and governance, including capacity to
- implement mitigation and adaptation measures.
- 18 If attention is not paid to equity, efforts designed to tackle climate change may end up exacerbating
- inequities among communities and between countries (Heffron and McCauley 2018). The implication
- 20 is that to be sustainable in the long run, mitigation involves a central place for consideration of justice,
- both within and between countries (Chapters 4, 14). Arguments that the injustices following from
- 22 climate change are symptomatic of a more fundamental structural injustice in social relations, are taken
- 23 to imply a need to address the deeper inequities within societies (Routledge et al. 2018).
- 24 Climate change and climate policies affect countries and people differently, with the poor likely to be
- more affected (1.6.1). Ideas of 'just transition' (outlined in 1.8.2.) often have a national focus in the
- 26 literature, but also imply that mitigation should not increase the asymmetries between rich and poor
- 27 countries, implying a desire for transitions which seek reduce (or at least avoid adverse) distributional
- affects. Thus, it comes into play in the timing of zero emissions (chapter 3 and 14). International climate
- 29 finance in which rich countries finance mitigation and adaptation in poor countries is also essential for
- reducing the asymmetries between rich and poor countries (1.6.3 and chapter 15).
- 31 Equity across generations also matters, i.e., the distribution between the present and future generations.
- 32 One aspect is discounting (1.7.1). Another approach has been to study the burdens on each generation
- following from the transition to low-carbon economies (IPCC 2014a chapter 3, Cross Working Group
- 34 Box 3 in Chapter 12). Suggestions include shifting more investments into 'natural capital', so that future
- 35 genera ions will inherit less physical capital but a better environment, or financing mitigation efforts
- 36 today using governmental debt redeemed by future generations (Broome 2012; Heijdra et al. 2006; Karp
- 37 and Rezai 2014; Hoel et al. 2019).

38

#### 1.7.3 Transition and transformation processes

- 39 This report uses the term *transition* as the process, and *transformation* as the overall change or outcome,
- 40 of large-scale shifts in technological, economic and social systems, called socio-technical systems in
- 41 the innovation literature. Typically, new technologies, ideas and associated systems initially grow
- slowly in absolute terms, but may then 'take-off' in a phase of exponential growth as they emerge from
- a position of niche into mainstream diffusion, as indicated by the 'S-curve' growth in Figure 1.7 (lower
- 44 panel). These dynamics arise from interactions between innovation (in technologies, companies and

1-49 Total pages: 106

other organisations), markets, infrastructure and institutions, at multiple levels (Geels et al. 2017; Kramer 2018). Consequently, interdisciplinary perspectives are needed (Turnheim et al. 2015; Geels et al. 2016; Hof et al. 2020). Beyond aggregated economic perspectives on dynamics (1.7.1.2), these emphasise the multiple actors and processes involved.

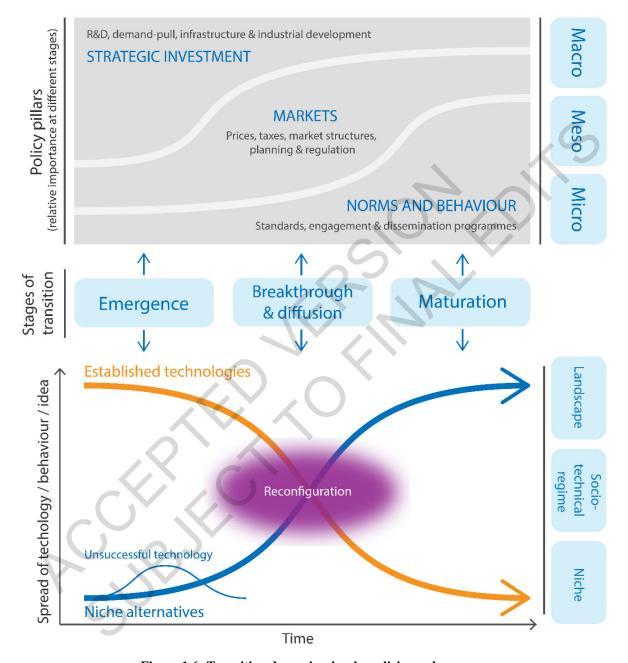


Figure 1.6: Transition dynamics: levels, policies and processes

Note: The lower panel illustrates growth of innovative technologies or practices, which if successful emerge from niches into an S-shape dynamic of exponential growth. The diffusion stage often involves new infrastructure and reconfiguration of existing market and regulatory structures (known in the literature as the "socio-technical regime"). During the phase of more widespread diffusion; growth levels off to linear, then slows as the industry and market matures. The processes displace incumbent technologies/practices which decline, initially slowly but then at an accelerating pace. Many related

Total pages: 106

literatures identify three main levels with different characteristics, most generally termed micro, meso and macro. Transitions can be accelerated by policies appropriately targeted, which may be similarly grouped and sequenced (upper panel) in terms of corresponding three pillars of policy (Section 1.7.3); generally all are relevant, but their relative importance differs according to stage of the transition.

4 5

6

7

8

9

10

11

12

13

14

15

16

17 18

19

20

21

22

23

24

25

26

27

28

29

30

31

32

33

34

35

36

37

38

39

40

41

42

43

44

1

2

3

Technological Innovation Systems (TIS) frameworks (chapter 16.4) focus on processes and policies of early innovation and 'emergence', which combine experimentation and commercialisation, involving Strategic Niche Management (Rip and Kemp 1998; Geels and Raven 2006). Literatures on the wider processes of transition highlight different stages (eg. Cross-Chapter box 12 in Chapter 16) and scales across three main levels, most generally termed micro, meso and macro (Rotmans et al. 2001).

The widely-used 'Multi-Level Perspective' or MLP (Geels 2002) identifies the meso-level as the established 'socio-technical (ST) regime', an set of interrelated sub-systems which define rules and regulatory structures around existing technologies and practices. The micro level is an ecosystem of varied niche alternatives, and overlaying the ST regime is a macro 'landscape' level. Transitions often start with niche alternatives (Köhler et al. 2019; Grin et al. 2010), which may break through to wider diffusion (second stage in Figure 1.8), especially if external landscape developments 'create pressures on the regime that lead to cracks, tensions and windows of opportunity' (Geels 2010; Rotmans et al. 2001); an example is climate change putting sustained pressure on current regimes of energy production and consumption (Kuzemko et al. 2016). There are con inual interactions between landscape, regime and niches, with varied implications for *Transition Management* (Loorbach 2010; Rotmans et al. 2001).

In contrast to standard economic metrics of marginal or smooth change (e.g. elasticities), transition theories emphasise interdisciplinary approaches and the non linea dynamics, social, economic and environmental aspects of transitions to sustainability (Köhler et al. 2018; Cherp et al. 2018). This may explain persistent tendencies to underestimate the exponential pace of change now being observed in renewable electricity (Chapters 2, 6) and emerging in mobility (Chapter 10).

Recent decades have seen parallel broadening of economic perspectives and theories. Building also on the New Institutional Economics literatures (Williamson 2000), Grubb et al. (2015) classify these into three 'domains of economic decision-making' associated with different branches of economic theory, respectively (1) behavioural and organisational; (2) neoclassical and welfare, and (3) evolutionary and institutional. Like MLP, these are related to different social and temporal scales, as applied also in studying the 'adaptive finance' in UK electricity transition (Hall et al. 2017). There are significant differences but the e approaches all point to understanding the characteristics of different actors, notably, individuals/local actors; larger corporate organisations (public or private); and (mainly) public

authorities each with different decision-making characteristics.

Sustainability may require purposeful actions at the different levels to foster the growth of sustainable technologies and pract ces, including support for niche alternatives (Grin et al. 2010). The middle level (established 'socio-technical regime') tends to resist major change, reforms generally involve pressures from the other two levels. Thus, transitions can be accelerated by policies appropriately targeting relevant actors at the different levels (Köhler et al. 2019), the foundations for "three pillars of policy" (Grubb et al. 2014), which logically evolve in the course of transition (Figure 2.6a). Incumbent industries have to adapt if they are to thrive within the growth of new systems. Policy may need to balance existing socio-technical systems with strategic investment and institutional development of the emerging niches (e.g. the maintenance of energy provision and energy security with the development of renewables), and help manage declining industries (Koasidis et al. 2020).

- 1 There is usually a social dimension to such transitions. Key elements include capacity to transform
- 2 (Folke et al. 2010), planning, and interdisciplinarity (Woiwode 2013). The Second World War
- demonstrated the extent to which crises can motivate (sometimes positive) change across complex
- 4 social and technical systems, including industry, and agriculture which then doubled its productivity
- 5 over 15 years (Roberts and Geels 2019b). In practice, climate change may involve a combination of
- 6 (reactive) transformational adaptation, and (proactive) societal transformation (Feola 2015), the latter
- 7 seen as reorientation (including values and norms) in a sustainable direction (Section 5.4 in Chapter 5),
- 8 including eg. 'democratisation' in energy systems (Sorman et al. 2020). Business change management
- 9 principles could be relevant to support positive social change (Stephan et al. 2016). Overall, effective
- transitions rest on appropriate enabling conditions, which can also link socio-technical transitions to
- broader development pathways (Cross-Chapter Box 12 in Chapter 16).
- 12 Transition theories tend to come from very different disciplines and approaches compared to either
- 13 economics or other social sciences, with less quantification, notwithstanding evolutionary and complex
- system models (1.7.1.3). However, a few distinct types of quantitative models of 'socio-technical
- energy transition' (Li et al. 2015) have emerged. For policy evaluation transitions can be viewed as
- processes in which dynamic efficiency (1.7.2) dominates over static allocat ve efficiency, with potential
- 17 'positive intervention points' (Farmer et al. 2019). Given inherent uncertainties, there ar obvious risks
- 18 (e.g. Alic and Sarewitz 2016). All this may make an evaluation framework of risks and opportunities
- more appropriate than traditional cost-benefit (Mercure et al. 2021), and (drawing on lessons from
- 20 renewables and electric vehicles), create foundations for sector-bas d international 'positive sum
- 21 cooperation' in climate mitigation (Sharpe and Lenton 2021).

#### 22 1.7.4 Approaches from psychology and politics of changing course

- 23 The continued increase in global emissions to 2019, despite three decades of scientific warnings of ever-
- 24 greater clarity and urgency, motivates growing attention in the literature to the psychological 'faults of
- our rationality' (Bryck and Ellis 2016), and the political nature of climate mitigation.

#### 26 1.7.4.1 Psychological and behavioural dimens ons

- 27 AR5 emphasised that decision processes often include both deliberate ('calculate the costs and
- 28 benefits') and intuitive thinking, the latter utilising emotion- and rule-based responses that are
- 29 conditioned by personal past experience, social context, and cultural factors (e.g. Kahneman 2003), and
- 30 that laypersons tend to judge risks differently than experts for example, 'intuitive' reactions are often
- 31 characterised by biase to status quo and aversion to perceived risks and ambiguity (Kahneman and
- 32 Tversky 1979) Many of these features of human reasoning create 'psychological distance' from climate
- change (Spence et al. 2012; Marshall 2014). These can impede adequate personal responses, in addition
- 34 to the collective nature of the problem, where such problems can take the form of 'uncomfortable
- 35 knowledge, neglected and so becoming 'Unknown knowns' (Sarewitz 2020). These decision processes,
- and the perceptions that shape them, have been studied through different lenses from psychology
- 37 (Weber 2016) to sociology (Guilbeault et al. 2018), and media studies (Boykoff 2011). Karlsson and
- 38 Gilek (2020) identify science denialism and 'decision thresholds' as key mechanisms of delay.
- 39 Experimental economics (Allcott 2011) also helps explain why cost-effective energy efficiency
- 40 measures or other mitigation technologies are not taken up as fast or as widely as the benefits might
- 41 suggest, including procrastination and inattention, as "we often resist actions with clear long-term
- 42 benefits if they are unpleasant in the short run." (Allcott and Mullainathan 2010). Incorporating
- 43 behavioural and social dynamics in models is required particularly to better represent the demand side
- 44 (Nikas et al. 2020), eg. Safarzyńska (2018) demonstrates how behavioural factors change responses to
- 45 carbon pricing relative to other instruments. A key perspective is to eschew 'either/or' between

- 1 economic and behavioural frameworks, as the greatest effects often involve combining behavioural
- 2 dimensions (e.g. norms, social influence networks, convenience and quality assurance) with financial
- 3 incentives and information (Stern et al. 2010). Randomised, controlled field trials can help predict the
- 4 effects of behavioural interventions (Levitt and List 2009; McRae and Meeks 2016; Gillan 2017).
- 5 Chapter 5 explores both positive and negative dimensions of behaviour in more depth, including the
- 6 development of norms and interactions with the wider social context, with emphasis upon the services
- 7 associated with human wellbeing, rather than the economic activities per se.

#### 8 1.7.4.2 Socio-political and institutional approaches

- 9 Political and institutional dynamics shape climate change responses in important ways, not least because
- 10 incumbent actors have frequently blocked climate policy (1.4.5). Institutional perspectives probe
- 11 networks of opposition (Brulle 2019) and emphasise that their ability to block - as well as the ability
- 12 of others to foster low carbon transitions - are structured by specific institutional forms across countries
- 13 (Lamb and Minx 2020). National institutions have widely been developed to promote traditionally
- fossil-fuel based sectors like electricity and transport as key to economic development, contributing to 14
- 15 carbon lock-in (Seto et al. 2016) and inertia (Rosenschöld et al. 2014).
- 16 The influence of interest groups on policy-making varies across countries. Comparative political
- 17 economy approaches tend to find that countries where interests are closely coordinated by governments
- 18 ('coordinated market economies') have been able to generate transformative change more than those
- 19 with a more arms-length, even combative relationship between interest groups and governments
- 20 ('liberal market economies') (Lachapelle and Paterson 2013; Meckling 2018; Cetković and Buzogány
- 21 2016; Zou et al. 2016). 'Developmental states' often have the capacity for strong intervention but any
- low-carbon interventions may be overwhelmed by other pressures and very rapid economic growth 22
- 23 (Wood et al. 2020a).
- 24 Institutional features affecting climate policy include lev ls and types of democracy (Povitkina 2018),
- 25 electoral systems, or levels of institutional centralisation (federal vs unitary states, presidential vs
- 26 parliamentary systems) (Steurer and Clar 2018; Clulow 2019; Lachapelle and Paterson 2013). Countries
- 27 that have constructed an overarching architecture of climate governance institutions (e.g. cross-
- 28 department and multilevel coordination and semi-autonomous climate agencies), are more able to
- 29 develop strategic approaches to climate governance needed to foster transformative change (Dubash
- 30 2021).
- Access of non governmental organisations (NGOs) to policy processes enables new ideas to be adopted, 31
- 32 but too close an NGO-government relation may stifle innovation and transformative action (Dryzek et
- 33 al. 2003) NGO campaigns on fracking (Neville et al. 2019) or divestment (Mangat et al. 2018) have
- 34 raised attention to id as such as 'stranded assets' in policy arenas (Piggot 2018; Newell et al. 2020;
- 35 Paterson 2021; Gre n 2018). Attempts to depoliticise climate change may narrow the space for
- 36 democratic participation and contestation, thus impacting policy responses (Swyngedouw 2010, 2011;
- 37 Kenis and Lievens 2014). Some institutional innovations have more directly targeted enhanced public
- 38 deliberation and participation, notably in citizens' climate assemblies (Howarth et al. 2020) and in the
- 39 use of legal institutions to litigate against those opposing climate action (Peel and Osofksy 2020). This
- 40 literature shows that transformative pathways are possible within a variety of institutional settings,
- although institutional innovation will be necessary everywhere to pursue zero carbon transitions; see 41
- 42 also Chapters 4 (Section 4) and 13.
- 43 Balancing the forces outlined in Section 4.6 in Chapter 4 typically involves building coalitions of actors
- 44 who benefit economically from climate policy (Levin et al. 2012). Policy stability is critical to enabling
- 45 long-term investments in decarbonisation (Rietig and Laing 2017; Rosenbloom et al. 2018). Policy

Total pages: 106 1-53

15

16

17

18 19

2021

22

23

24

25

26

27

28

29

30

31

32

NIF

1 design can encourage coalitions to form, that sustain momentum by supporting further policy 2 development to accelerate decarbonisation (Roberts et al. 2018), for example by generating 3 concentrated benefits to coalition members (Millar et al. 2020; Bernstein and Hoffmann 2018; Meckling 4 2019), as with renewable feed-in-tariffs (FiTs) in Germany (Michaelowa et al. 2018). Coalitions may 5 also be sustained by overarching framings, especially to involve actors (e.g. NGOs) for whom the benefits of climate policy are not narrowly economic. However policy design can also provoke 6 7 coalitions to oppose climate policy, as in the FiT programme in Ontario (Stokes 2013; Raymond 2020) 8 or the yellow vest protests against carbon taxation in France (Berry and Laurent 2019). The 'just 9 transitions' frame can thus also be understood in terms of coalition-building, as well as ethics, as the 10 pursuit of low carbon transitions which spread the economic benefits broadly, through 'green jobs', and 11 the redistributive policies embedded in them both nationally and globally (Healy and Barry 2017; 12 Winkler 2020). Appropriate policy design will be different at different stages of the transition process 13 (Meckling et al. 2017; Breetz et al. 2018).

Integration. Politics is ultimately the way in which societies make decisions – which in turn, reflect diverse forces and assumed frameworks. Effective policy requires understandings which combine economic efficiency, ethics and equity, the dynamics and processes of large-scale transitions, and the role of psychology and politics. No one framework is adequate to such a broad-ranging goal, nor are single tools. Chapter 13 (Figure 13.6) presents a 'framing' tabl for policy instruments depending on the extent to which they focus on mitigation *per se* or wider socio-economic development, and whether they aim to shift marginal incentives or drive larger transit ons. Holistic analysis needs to bridge modelling, qualitative transition theories illuminated by case studies, and practice-based action research (Geels et al. 2016).

These analytic frameworks also point to arenas of potential synergies and trade-offs (when broadly known), and opportunities and risks (when uncertainties are greater), associated with mitigation. This offers theoretical foundations for mitigation strategies which can also generate co-benefits. Climate policy may help to motivate policies with beneficial synergies (such as the consumer cost savings from energy efficiency, better forest management, transitions to cleaner vehicles) and opportunities (such as stimulating innovation), by focusing on options for which the positives outweigh the negatives, or can be made to through smart policy (e.g. Karlsson et al. 2020). More broadly, climate concerns may help to attract international investment, and help overcoming bureaucratic or political obstacles to better policy, to support synergies between mitigation, adaptation, and other SDGs, a foundation for shifting development pathways towards sustainability (Section 1.6.1; Chapter 17)

#### Table 1.2: Potential for net co-benefits arising from synergies and trade-offs, opportunities and risks

	Positives	Negatives
Broadly known (e.g. air pollution, distributional)	Synergies	Trade-offs
Deep uncertainties (e.g. radical innovations)	Opportunities	Risks
	Select options with maximum synergies, and foster and exploit opportunities	Ameliorate trade-offs (e.g. revenue redistribution), and minimize or allocate risks appropriately
	↑ ↑ ↑ ↑ ↑ ↑ Net co-benefits from app	↑ ↑ ↑ ↑ ↑ ↑ ↑ ↑ ↑ ↑ ↑ ↑ ↑ ↑ ↑ ↑ ↑ ↑ ↑

3

1

2

5

6

7

## 1.8 Feasibility and multi-dimensional assessment of mitigation

## 1.8.1 Building on the SR1.5 assessment framework: feasibility and enabling conditions

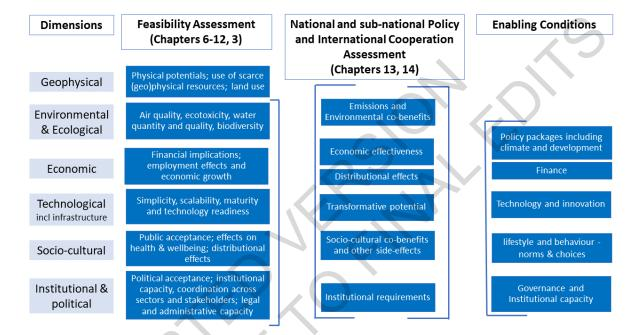
- 8 While previous ARs dealt with the definition of alterna ive mitigation pathways mostly exploring the
- 9 technological potentials, latest research focused on what kind of mitigation pathways are feasible in a
- 10 broader sense, underlining the multi dimensional nature of the mitigation challenge. Building on
- 11 frameworks introduced by Majone (1975) and Gilabert and Lawford-Smith (2012), SR1.5 introduced
- multi-dimensional approaches to analysing 'feasibility' and 'enabling conditions', which AR6 develops
- and applies broadly in relation to six 'dimensions of feasibility assessment' (Figure 1.7). Two reflect
- 14 the physical environment
- *Geophysical*, not only the global risks from climate change but also, for technology assessment, the global availabil ty of critical resources;
- Environmental & ecological, including local environmental constraints and co-benefits of different
   technologies and pathways
- 19 The other four dimensions correspond broadly to the four Analytic Frameworks outlined in Section 1.7:
- Economic particularly aggregate economic and financial indicators, and SDGs reflecting different
   stages and goals of economic development;
- Socio-cultural, including particularly ethical and justice dimensions, and social and cultural norms;
- *Technological*, including innovation needs and transitional dynamics associated with new and emergent technologies and associated systems; and
- Institutional & political, including political acceptability, legal and administrative feasibility, and the capacity and governance requirements at different levels to deliver sustained mitigation in the wider context of sustainable development.

Total pages: 106

- 1 AR6 emphasises that all pathways involve different challenges and require choices to be made.
- 2 Continuing 'business as usual' is still a choice, which in addition to the obvious geophysical risks,
- 3 involves not making best use of new technologies, risks of future stranded assets, greater local pollution,
- 4 and multiple other environmental threats.
- 5 The dimensions as listed provide a basis for this assessment both in the sectoral chapters (6-11),
- 6 providing a common framework for cross-sectoral assessment detailed further in chapter 12, and in the
- 7 evaluation of global pathways (Section 3.2 in Chapter 3). More specific indicators under each of these
- 8 dimensions offer consistency in assessing the challenges, choices, and enabling requirements facing
  - different aspects of mitigating climate change.

10

9



11

Figure 1.7: Feasibility and related dimensions of assessment

1213

14

15 16

17

18

19

20

21

22

23

24

25

26

27

Figure 1.7 also illustrates variants on these dimensions appropriate for evaluating domestic and international policies (Chapters 13 and 14). The SR1.5 (Section 4.4 in Chapter 4) also introduced a framework of *Enabling Condi ions for systemic change'*, which as illustrated also has key dimensions in common with those of our feasibility assessment. In AR6 these enabling conditions are applied particularly in the context of shifting developments pathways (Chapter 4.4).

Some fundamental criteria may span across several dimensions. Most obviously, issues of ethics and equity are intrinsic to the economic, socio-cultural (values, including intergenerational justice) and institutional (e.g., procedural justice) dimensions. Geopolitical issues could also clearly involve several dimensions, e.g., concerning the politics of international trade, finance and resource distribution (economic dimension); international vs nationalistic identity (socio-cultural); and multilateral governance (institutional).

In this report, chapters with a strong demand-side dimension also suggest a simple policy hierarchy, reflecting that avoiding wastage – demands superfluous to human needs and wants – can carry benefits across multiple indicators. Consequently, chapters 5 and 10 organise key actions in a hierarchy of **Avoid** 

1 (unnecessary demand) – **Shift** (to less resource-intensive modes) - **Improve** (technologies for existing modes), with a closely-related policy hierarchy in Chapter 9 (buildings).

## 1.8.2 Illustrations of multi-dimensional assessment: lock-in, policies and 'just transition'

- 5 The rest of this section illustrates briefly how such multi-dimensional assessment, utilising the
- 6 associated analytic frameworks, can shed light on a few key issues which arise across many chapters of
- 7 this assessment.

3

4

12

13

- 8 *'Carbon Lock-in'*. The continued rise of global emissions reflects in part the strongly *path-dependent*
- 9 nature of socio-economic systems, which implies a historic tendency to 'carbon lock-in' (Unruh 2000).
- 10 An interdisciplinary review (Seto et al. 2016) identifies a dozen main components organised into four
- types, across the relevant Dimensions of Assessment as summarised in Table 1.3.

#### Table 1.3: Carbon lock-in – types and key characteristics

Source: Adapted from (Seto et al. 2016)

Source: Adapted from (Seto et al. 2016)					
Lock-in type	Key characteristics				
Economic	<ul> <li>Large investments with long lead-times and sunk costs, made on basis of anticipated use of resources, capital, and equipment to pay back the investment and generate profits</li> <li>Initial choices account for private but not social costs and benefits</li> </ul>				
Socio-cultural, equity and behaviour	<ul> <li>Lock-in through social structure (e.g., norms and social processes)</li> <li>Lock-in through individual dec sion making (g., psychological processes)</li> <li>Single, calculated choices become a long string of non-calculated and self-reinforcing habits which are- Interrupting habits is difficult but possible (e.g., family size, thermostat setting) to change</li> <li>Individuals and c mmunities become dependent on fossil-fuel economy, meaning that change may have adverse dist ibutional impact</li> </ul>				
Technology and infrastructure	<ul> <li>Learning by-doing and scale ffects, including cumulative nature of innovation, reinforces established technologis</li> <li>Int raction of technologies and networks (physical, organisational, financial) on which they depend</li> <li>Random, unint ntional events including network and learning effect final outcomes (e.g., Lock-in to the QWERTY keyboard)</li> </ul>				
Institu ional & political	<ul> <li>Powerful conomic, social, and political actors seek to reinforce status quo that favours their interests</li> <li>Laws and Institutions, including regulatory structures, are designed to stabilise and lock -in also to provide long-term predictability (socio-technical regimes in transition theories)</li> <li>Beneficial and intended outcomes for some actors</li> <li>Not random chance but intentional choice (e.g., support for renewable electricity in Germany) can develop political consistencies that reinforce a direction of travel</li> </ul>				

14 15

16

17

18

19

Along with the long lifetime of various physical assets detailed in AR5, AR6 underlines the exceptional degree of path-dependence in urban systems (Chapter 8) and associated buildings (9) and transport (10) sectors, but it is a feature across almost all the major emitting sectors. The (typically -expected) operating lifetimes of existing carbon-emitting assets would involve anticipated emissions (often but inaccurately called 'committed' emissions in the literature), substantially exceeding the remaining

1-57 Total pages: 106

- 1 carbon budgets associated with 1.5C pathways (Chapter 2.7). Ongoing GHG-intensive investments,
- 2 including those from basic industrialisation in poorer countries, are adding to this.
- 3 The fact that investors anticipate a level of fossil fuel use that is not compatible with severe climate
- 4 constraints creates a clear risk of 'stranded assets' facing these investors (Box 6.2), and others who
- 5 depend on them, which itself raises issues of equity. A multi-dimensional / multi-framework assessment
- 6 helps to explain why such investments have continued, even in rich countries, and the consequent risks,
- 7 and the complexity of shifting such investments in all countries. It may also inform approaches that
- 8 could exploit path-dependence in clean energy systems, if there is sufficient investment in building up
- 9 the low-GHG industries, infrastructures and networks required.
- 10 Carbon pricing. Appraisal of policy instruments also requires such multi-dimensional assessment.
- Stern's (2007) reference to climate change as "the greatest market failure in history" highlights that
- damages inflicted by climate change are not properly costed in most economic decision-making.
- Economic perspectives emphasise the value of removing fossil-fuel subsidies, and pricing emissions to
- 14 'internalise' in economic decision-making the 'external' damages imposed by GHG emissions, and/or
- to meet agreed goals. Aggregate economic frameworks generally indicate carbon pricing (on principles
- which extend to other gases) as the most cost-effective way to reduce emissions, notwithstanding
- various market failures which complicate this logic. The High Level Commi sion on carbon pricing
- 18 (Stern and Stiglitz 2017) estimated an appropriate range as USD40-80/tCO<sub>2</sub> in 2020, rising steadily
- 19 thereafter. In practice the extent and level of carbon pricing implemented to date is far lower than this
- or than most economic analyses now recommend (Section 3 6.1 in Chapter 3), and nowhere is carbon
- 21 pricing the only instrument deployed.
- 22 A socio-cultural and equity perspective emphasises that the faith in and role of markets varies widely
- between countries many energy systems do no in fact operate on a basis of competitive markets and
- 24 that because market-based carbon pricing involves large revenues transfers, it must also contend with
- 25 major distributional effects and political viability (Klenert et al. 2018; Prinn et al. 2017), both domestic
- 26 (Chapter 13) and international (Chapter 14). A major review (Maestre-Andrés et al. 2019) finds
- 27 persistent distributional concerns (rich incumbents have also been vocal in using arguments about
- 28 impacts on the poor (Rennkamp 2019), but suggests these may be addressed by combining
- 29 redistribution of revenue with support for low carbon innovation. Measures could include
- 20 redistribution of revenue with support for low euroon minoration. Pressures could include
- redistributing the tax re enue to favour of low-income groups or differentiated carbon taxes (Metcalf
- 31 2009; Klenert and Mattauch 2016 Stiglitz 2019), including 'dual track' approaches (van den Bergh et
- 32 al. 2020). To an extent though, all these depend on levels of trust, and institutional capacity.
- 33 Technological and transitions p r pectives in turn find carbon pricing incentives may only stimulate
- 34 incremental improvements, but other instruments may be much more effective for driving deeper
- 35 innovation and transitions (Chapters 14, 15, 16), whilst psychological and behavioural studies
- emphasise many factors beyond only pricing (Sections 5.4.1 and 5.4.2 in Chapter 5). In practice, a wide
- 37 range of policy instruments are used (Chapter 13).
- Finally, in economic theory, negotiations on a common carbon price (or other common policies) may
- 39 have large benefits (less subject to 'free riding') compared to a focus on negotiating national targets
- 40 (Cramton et al. 2017a). The fact that this has never even been seriously considered (outside some efforts
- in the EU) may reflect the exceptional sovereignty sensitivities around taxation and cultural differences
- 42 around the role of markets. However, carbon pricing concepts can be important outside of the traditional

FOOTNOTE<sup>9</sup> Beyond GHG externalities, Stern (2015) lists such market failures as; inadequate R&D; failures in risk/capital markets; network effects creating coordination failures; wider information failures; and co-benefits.

1-58 Total pages: 106

- 1 market ('tax or trading') applications. A 'social cost of carbon' can be used to evaluate government and
- 2 regulatory decisions, to compensate for inadequate carbon prices in actual markets, and by companies
- 3 to reflect the external damage of their emissions and strategic risks of future carbon controls (Zhou and
- 4 Wen 2020). An agreed 'social value of mitigation activities' could form a basic index for underwriting
- 5 risks in low carbon investments internationally (Hourcade et al. 2021a).
- 6 Thus, practical assessment of carbon pricing inherently needs multi-dimensional analysis. The realities
- 7 of political economy and lobbying have to date severely limited the implementation of carbon pricing
- 8 (Mildenberger 2020), leading some social scientists to ask 'Can we price carbon?' (Rabe 2018). Slowly
- 9 growing adoption (World Bank 2019) suggests "yes", but only through complex evolution of efforts: a
- 10 study of 66 implemented carbon pricing policies show important effects of regional clustering,
- international processes, and seizing political windows of opportunity (Skovgaard et al. 2019).
- 12 **Just Transitions.** Finally, whilst 'transition' frameworks may explain potential dynamics that could
- transform systems, a multi-dimensional/multi-framework assessment underlines the motivation for 'just
- transitions' (see subsection 1.6.2.3 in this chapter and section 4.5 in Chapter 4). This can be defined as
- a transition from a high-carbon to a low-carbon economy which is considered sufficiently equitable for
- the affected individuals, workers, communities, sectors, regions and countries (Jasanoff 2018; Newell
- and Mulvaney 2013). As noted, sufficient equity is not only an ethical issue but an enabler of deeper
- ambition for accelerated mitigation (Hoegh-Guldberg et 1. 2019; Klinsky and Winkler 2018;
- 19 Urpelainen and Van de Graaf 2018). Perception of fairness influences the effecti eness of cooperative
- action (Winkler et al. 2018), and this can apply to affected individuals, workers, communities, sectors,
- 21 regions and countries (Newell and Mulvaney 2013; Jasanoff 2018).
- 22 A 'just transitions' framing can also enable coalitions which integrate low carbon transformations with
- concerns for climate adaptation (Patterson et al. 2018). All this explains the emergence of 'just transition
- 24 Commissions' in several of the more ambitious developed countries and complex social packages for
- coal phase-out in Europe (Section 4.5 in Chapter 4; Sovacool et al. 2019; Green and Gambhir 2020), as
- 26 well as reference to the concept in the PA and its emphasis in the Talanoa dialogue and Silesia
- declaration (1.2.2).
- Whilst the broad concepts of just transition' have roots going back decades, its specific realisation in
- 29 relation to climate change is of course complex: Section 5 in Chapter 4 identifies at least eight distinct
- 30 elements proposed in the literature even before considering the international dimensions.

32

## 1.9 Governing climate change

- 33 Previous sections have highlighted the multiple factors that drive and constrain climate action, the
- 34 complex interconnection between climate mitigation and other societal objectives, and the diversity of
- analytical frames for interpreting these connections. Despite the complexities, there are signs of
- 36 progress including increased societal awareness, change in social attitudes, policy commitments by a
- 37 broad range of actors and sustained emission reductions in some jurisdictions. Nevertheless, emission
- 38 trends at the global level remains incompatible with the goals agreed in the Paris Agreement.
- Fundamentally, the challenge of how best to urgently scale up and speed-up the climate mitigation effort
- 40 at all scales –from local to global to the pace needed to address the climate challenge is that of
- 41 governance understood as 'modes and mechanisms to steer society' (Jordan et al. 2015). The concept
- 42 of governance encompasses the ability to plan and create the organisations needed to achieve a desired
- 43 goal (Güney 2017) and the process of interaction among actors involved in a common problem for
- making and implementing decisions (Hufty 2012; Kooiman 2003).

- 1 Climate change governance has been projected as conscious transformation at unprecedented scale and
- 2 speed involving a contest of ideas and experimentation across scales of authority and jurisdiction
- 3 (Hildén et al. 2017; Laakso et al. 2017; Gordon 2018; van der Heijden 2018; Kivimaa et al. 2017). Yet,
- 4 there remains a sense that achieving the urgent transition to a low carbon, climate resilient and
- 5 sustainable world requires significant innovation in governance (Hoffmann 2011; Stevenson and
- 6 Dryzek 2013; Aykut 2016).
- 7 Starting from an initial focus on multilateral agreements, climate change governance has long evolved
- 8 into a complex polycentric structure that spans from the global to national and sub-national levels, with
- 9 "multiple parallel initiatives involving a range of actors at different levels of governance" (Okereke et
- al. 2009) and relying on both formal and informal networks and policy channels (Bulkeley et
- al. 2014; Jordan et al. 2015). At the international level, implementation of the Paris Agreement and the
- 12 UNFCCC more broadly is proceeding in parallel with other activities in an increasingly diverse
- landscape of loosely coordinated institutions, constituting 'regime complex' (Keohane and Victor
- 14 2011), and new cooperative efforts demonstrate an evolution in the shifting authority given to actors at
- different level of governance (Chan et al. 2018).
- Multi-level governance has been used to highlight the notion that the processes involved in making and
- implementing decisions on climate change is no longer the exclusive preserve of government actors but
- 18 rather involve a range of non-nation state actors such as cities, businesses, and civil society
- 19 organisations (Bäckstrand et al. 2017; Jordan et al. 2018; IPCC 2014a Chapter 13, 13.3.1 and 13.5.2).
- 20 Increased multi-level participation of subnational actor, along with a diversity of other transnational
- 21 and non-state actors have helped to facilitate increased awareness experimentation, innovation,
- 22 learning and achieving benefits at multiple scales. Multi-level participation in governance systems can
- 23 help to build coalitions to support climate change mitigation policies (Roberts et al. 2018) and
- fragmentation has the potential to take cooperative and even synergistic forms (Biermann et al. 2009)
- However, there is no guarantee that multilevel governance can successfully deal with complex human-
- ecological systems (Biermann et al. 2017; York et al. 2005; Di Gregorio et al. 2019). Multi-level
- 27 governance can contribute to n extremely polarised discussion and policy blockage rather than
- 28 enabling policy innovation (Fisher and Leifeld 2019). Fragmented governance landscape may lead to
- 29 coordination and legitimacy gaps undermining the regime (Nasiritousi and Bäckstrand 2019).
- 30 Nevertheless, the realities of the 'drivers and constraints' detailed in Section 4 the "glocal" nature of
- 31 climate change, the divided author ty in world politics, diverse preferences of public and private entities
- 32 across the spectrum, and pervasive suspicions of free riding, implying the challenge as how to
- incrementally deepen cooperation in a polycentric global system, rather than seeking a single, integrated
- 34 governance (Keohane and Victor 2016).
- 35 Cruciall, climate gov mance takes place in the context of embedded power relations, operating at
- 36 global, national and local context. Effective rules and institutions to govern climate change are more
- 37 likely to emerge when where power structures and interests favour action. However widespread and
- enduring co-operation can only be expected to when the benefits outweigh the cost of cooperation and
- 39 when the interest of key actors are sufficiently aligned (Barrett 1994; Victor 2011; Finus and Rübbelke
- 40 2008; Tulkens 2019; Mainali et al. 2018). Investigating the distribution and role of hard and soft power
- 41 resources, capacities and power relations within and across different jurisdictional levels is therefore
- 42 important to uncover hindrances to effective climate governance (Marquardt 2017). Institutions at
- 43 international and national levels as also critical as they have the ability to mediate power and interest of
- actors and sustain cooperation based on equity and fair rules and outcomes. Governance, in fact, helps
- 45 to align and moderate the interests of actors as well as to shift perceptions, including the negative,
- 46 burden-sharing narratives that often accompany discussion about climate action especially in

Total pages: 106

- 1 international negotiations. It is also useful for engaging the wider public and international networks in
- 2 imagining low carbon societies (e.g. Levy and Spicer 2013; Milkoreit 2017; Nikoleris et al. 2017;
- 3 Wapner and Elver 2017; Bengtsson Sonesson et al. 2019; Fatemi et al. 2020). Experimentation also
- 4 represents an important source of governance innovation and capability-formation, linked to global
- 5 knowledge and technology flows, which could reshape emergent socio-technical regimes and so
- 6 contribute to alternative development pathways (Berkhout et al. 2010; Roberts et al. 2018; Turnheim et
- 7 al. 2018; Lo and Castán Broto 2019).

8

9

### 1.10 Conclusions

10 Global conditions have changed substantially since the IPCCs Fifth Assessment in 2014. The Paris

- 11 Agreement and the SDGs provided a new international context, but global intergovernmental
- 12 cooperation has been under intense stress. Growing direct impacts of climate change are unambiguous
- and movements of protest and activism in countries and transnational organisations at many levels –
- have grown. Global emissions growth had slowed but not stopped up to 2018/19, albeit with more
- 15 diverse national trends. Growing numbers of countries have adopted 'net zero CO<sub>2</sub> and/or GHG
- emission goals and decarbonisation or low carbon growth strategies, but the curr nt NDCs to 2030
- 17 collectively would barely reduce global emissions below present levels (1.33).. An unfolding
- 18 technology revolution is making significant contributions in some countries, but as yet its global impact
- is limited. Global climate change can only be tackled within, and if integrated with, the wider context
- 20 of sustainable development, and related social goals including equity concerns. Countries and their
- 21 populations have many conflicting priorities. Developing countries in particular have multiple urgent
- 22 needs associated with earlier stages of sustainable development as reflected in the non-climate SDGs.
- 23 Developed countries are amongst the most unsustainable in terms of overall consumption, but also face
- social constraints particularly arising from distributional impacts of climate policies.
- 25 The assessment of the key drivers for and barriers against mitigation undertaken in this chapter
- 26 underscore the complexity and multidimensional nature of climate mitigation. Historically, much of the
- 27 academic analysis of mitigating climate change, particularly global approaches, has focused on
- 28 modelling costs and pathways, and discussion about 'optimal' policy instruments. Developments since
- AR5 have continued to h ghlight the role of a wide range of factors intersecting the political, economic,
- 30 social and institutional domains. Yet despite such complexities, there are signs of progress emerging
- 31 from years o policy effort in terms of technology, social attitudes, emission reductions in some
- 32 countries with tentative signs of impact on the trajectory of global emissions. The challenge remains
- 33 how best to urgently scale up and speed-up the climate mitigation effort at all scales –from local to
- 34 global to achieve the level of mitigation needed to address the problem as indicated by climate science.
- 35 A rela ed challenge is how to ensure that mitigation effort and any associated benefits of action are
- 36 distributed fairly within and between countries and aligned to the overarching objective of global
- 37 sustainable development. Lastly, globally effective and efficient mitigation will require international
- 38 co-operation especially in the realms of finance, and technology.
- Multiple frameworks of analytic assessment, adapted to the realities of climate change mitigation, are
- 40 therefore required. We identified four main groups. Aggregate economic frameworks including
- 41 environmental costs or goals, and with due attention to implied behavioural, distributional and dynamic
- 42 assumptions can provide insights about trade-offs, cost-effectiveness and policies for delivering
- 43 agreed goals. Ethical frameworks are equally essential to inform both international and domestic
- 44 discourse and decisions, including the relationship with international (and intergenerational)
- 45 responsibilities, related financial systems, and domestic policy design in all countries. Explicit

- 1 frameworks for analysing transition and transformation across multiple sectors need to draw on both
- 2 socio-technical transition literatures, and those on social transformation. Finally, literatures on
- 3 psychology, behaviour and political sciences can illuminate obstacles that have impeded progress to
- 4 date, and suggest ways to overcome them.
- 5 No single analytical framework, or single discipline, on its own can offer a comprehensive assessment
- of climate change mitigation. Together they point to the relevance of growing literatures and discourses
- 7 on 'just transitions', and the role of governance at multiple levels. Ultimately all these frameworks are
- 8 needed to inform the decisions required to deepen and connect the scattered elements of progress to
- 9 date, and hence accelerate progress towards agreed goals and multiple dimensions of climate change
- 10 mitigation in the context of sustainable development.

12

## 1.11 Knowledge gaps

- 13 Despite huge expansion in the literature (Callaghan et al. 2020), knowledge gaps remain. Modeling still
- struggles to bring together detailed physical and economic climate impacts and mitigation with limited
- 15 representation of financial and distributional dynamics. There are few interdisc plina y tools which
- apply theories of transition and transformation to questions of economic and social impacts,
- 17 compounded by remaining uncertainties concerning the role of new technological sets, international
- instruments, policy and political evaluation.
- One scan of future research needs suggests three priority areas (Roberts et al. 2020); 1. Human welfare
- 20 focused development (e.g. reducing inequality) 2. How the historic position of states within
- 21 international power relations conditions their ability to respond to climate change, 3. Transition
- 22 dynamics and the flexibility of institutions to drive towards low carbon development pathways. There
- 23 remain gaps in understanding how international dynamics and agreements filter down to affect
- 24 constituencies and local implement tion Literature on the potential for supply side agreements, in
- 25 which producers agree to restric the supply of fossil fuels (e.g. Asheim et al. 2019) is limited but gaining
- 26 increasing academic attention.
- Nature is under pressure both at land and at sea as demonstrated by declining biodiversity (IPBES
- 28 2019). Climate policies could increase the pressure on land and oceans (see IPCC 2019c,b), with
- 29 insufficient attention to relationships between biodiversity and climate agreements and associated
- 30 policies. IPBES aims to coordinate with the IPCC more directly, but literature will be required to
- 31 support these reports.
- 32 Compounding these gaps is the fact that socially oriented, agriculture-related options, where human and
- 33 non-human systems int rsect most obviously, remain under-researched (e.g. Balasubramanya and Stifel
- 34 2020). Efforts to engage with policies here, especially framed around ecosystem services, have often
- 35 neglected their "practical fitness" in favor of focusing on their "institutional fitness", which needs to be
- addressed in future research (Stevenson et al. 2021).
- 37 The relative roles of short-term mitigation policies and long-term investments, including government
- 38 and financial decision-making tools, remains inadequately explored. Strategic investments may include
- 39 city planning, public transport, EV charging networks, and CCU/CCS. Understanding how international
- 40 treaties can increase incentives to make such investments is all the more salient in the aftermath of
- 41 COVID-19, on which research is necessarily young but rapidly growing. Finally, the economic,
- 42 institutional and political strategies to close the gap between NDCs, actual implementation, and
- 43 mitigation goals- informed by the PA and the UNFCCC Global Stocktake require much further
- 44 research.

## 1 1.12 Roadmap to the Report

2 This Sixth Assessment Report covers Mitigation in five main parts (Figure 1.8), namely: introduction

and frameworks; emission trends, scenarios and pathways; sectors; institutional dimensions including

national and international policy, financial and technological mitigation drivers; and conclusions.

45

6 7

8

9

10

11

12

13

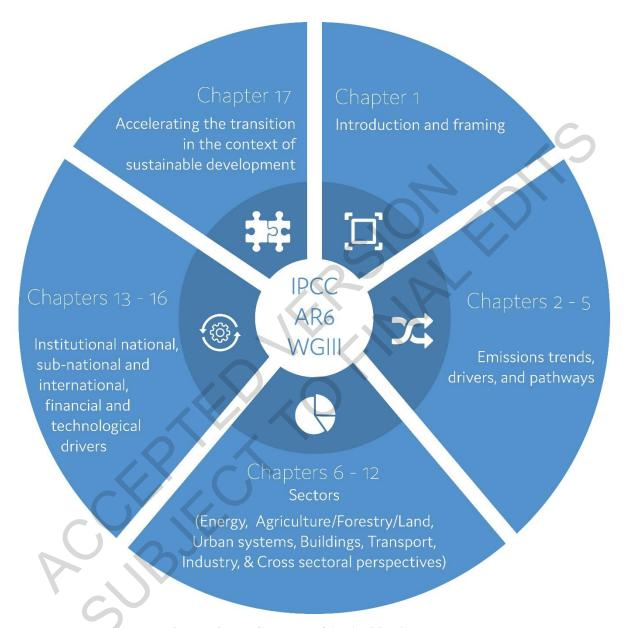


Figure 1.8: The Structure of AR6 Mitigation Report

Chapters 2-5 cover the big picture trends, drivers and projections at national and global levels. (2) analyses emission trends and drivers to date. (3) presents long-term global scenarios, including the projected economic and other characteristics of mitigation through to balancing of sources and sinks through the second half this century, and the implications for global temperature change and risks. (4) explores the shorter-term prospects including NDCs, and the possibilities for accelerating mitigation out to 2050 in the context of sustainable development at the national, regional and international scales.

- 1 (5), a new chapter for IPCC Assessments, focuses upon the role of services and derived demand for energy and land use, and the social dimensions.
- 3 Chapters 6-12 examine sectoral contributions and possibilities for mitigation. (6) summarises
- 4 characteristics and trends in the energy sector, specifically supply, including the remarkable changes in
- 5 the cost of some key technologies since AR5; (7) examines the roles of AFOLU, drawing upon and
- 6 updating the recent Special Report, including the potential tensions between the multiple uses of land;
- 7 (8) presents a holistic view of the trends and pressures of urban systems, as both a challenge and an
- 8 opportunity for mitigation; Chapters 9 and 10 then examine two sectors which entwine with, but go
- 9 well beyond, urban systems: buildings (9) including construction materials and zero carbon buildings;
- and transport (10), including shipping and aviation and a wider look at mobility as a general service;
- 11 (11) explores the contribution of industry, including supply chain developments, resource
- 12 efficiency/circular economy, and the cross-system implications of decarbonisation for industrial
- systems; finally (12) takes a cross-sectoral perspective and explores cross-cutting issues like the
- interactions of biomass energy, food and land, and carbon dioxide removal.
- Four chapters then review thematic issues in implementation and governance of mitigation. (13)
- explores national and sub-national policies and institutions, bringing together lessons of policies
- examined in the sectoral chapters, as well as insights from service and demand-side perspectives (5),
- along with governance approaches and capacity-building, and the role and relationships of sub-national
- 19 actors. (14) then considers the roles and status of international cooperation, including the UNFCCC
- 20 agreements and international institutions, sectoral agreements and multiple forms of international
- 21 partnerships, and the ethics and governance challenges of Solar Radiation Modification. (15) explores
- 22 investment and finance, including current trends, the investment needs for deep decarbonisation, and
- 23 the complementary roles of public and private finance. This includes climate-related investment
- opportunities and risks (e.g. 'stranded assets') linkages between finance and investments in adaptation
- and mitigation; and the impact of COVID-19. A new chapter on innovation (16) looks at technology
- development, accelerated deployment and global diffusion as systemic issues that hold potential for
- 27 transformative changes, and th challenges of managing such changes at multiple levels including the
- 28 role of international coopera ion.
- 29 Finally, (17) considers Accelerating the transition in the context of sustainable development, including
- 30 practical pathways for joint responses to climate change and sustainable development challenges. This
- 31 includes major regional perspect ves, mitigation-adaptation interlinkages, and enabling conditions
- 32 including the roles of technology, finance and cooperation for sustainable development.

34

35

## **Frequently Asked Questions (FAQs)**

#### FAQ 1.1 What is climate change mitigation?

- 36 Climate change mitigation refers to actions or activities that limit emissions of GHGs from entering the
- 37 atmosphere and/or reduce their levels in the atmosphere. Mitigation includes reducing the GHGs
- emitted from energy production and use (eg. that reduces use of fossil fuels) and land use, and methods
- 39 to mitigate warming eg. by carbon sinks which remove emissions from the atmosphere through land
- 40 use or other (including artificial) mechanisms (See section 12.3, 14.4.5; see WGI for physical science,
- and Chapter 7 for AFOLU mitigation).
- The ultimate goal of mitigation is to preserve a biosphere which can sustain human civilisation and the
- 43 complex of ecosystem services which surround and support it. This means reducing anthropogenic
- 44 GHGs emissions towards net zero to limit the warming, with global goals agreed in the Paris

1-64

Total pages: 106

- 1 Agreement. Effective mitigation strategies require an understanding of mechanisms that underpin
- 2 release of emissions, and the technical, policy and societal options for influencing these

### 3 FAQ 1.2 Which Greenhouse Gasses (GHGs) are relevant to which sectors?

- 4 Anthropogenic GHGs such as carbon dioxide (CO<sub>2</sub>), methane (CH<sub>4</sub>), nitrous oxide (N<sub>2</sub>O), and
- 5 fluorinated gases (e.g. hydrofluorocarbons, perfluorocarbons, Sulphur hexafluoride) are released from
- 6 various sources. CO<sub>2</sub> makes the largest contribution to global GHG emissions; but some have extremely
- 7 long atmospheric lifetimes extending to tens of thousands of years, such as F gases (Chapter 2).
- 8 Different combinations of gases are emitted from different activities. The largest source of CO<sub>2</sub> is
- 9 combustion of fossil fuels in energy conversion systems like boilers in electric power plants, engines in
- aircraft and automobiles, and in cooking and heating within homes and businesses (approximately 64%
- of emissions, Figure SPM.2). Fossil fuels are also a major source of methane (CH<sub>4</sub>), the second biggest
- 12 contributor to global warming. While most GHGs come from fossil fuel combustion, about one quarter
- comes from land-related activities like agriculture (mainly CH<sub>4</sub> and N<sub>2</sub>O) and deforestation (mainly
- 14 CO<sub>2</sub>), with additional emissions from industrial processes (mainly CO<sub>2</sub>, N<sub>2</sub>O and F-gases), and
- municipal waste and wastewater (mainly CH<sub>4</sub>) (2). In addition to these emissions, black carbon an
- aerosol that is, for example, emitted during incomplete combustion of fossil f els contributes to
- warming of the Earth's atmosphere, whilst some other short lived pollutants temporarily cool the
- surface (IPCC WG1 Chapter 6.5.4.3).

## FAQ 1.3 What is the difference between "net zero emissions" and "carbon neutrality"?

- 20 Annex I states that "carbon neutrality and net zero CO2 emissions are overlapping concepts" which
- "can be applied at the global or sub-global scales (e.g., regional, national and sub-national)". At the
- 22 global scale the terms are equivalent. At sub-global scales, net-z ro CO2 typically applies to emissions
- 23 under direct control or territorial responsibility of the entity reporting them (e.g. a country, district or
- sector); while carbon neutrality is also applied to firms, commodities and activities (e.g. a service or an
- event) and generally includes emissions and removals beyond the entity's direct control or territorial
- responsibility, termed 'Scope 3' or 'value chain emissions' (Bhatia et al. 2011).
- 27 This means the emissions and removals that should be included are wider for 'neutrality' than for net-
- 28 zero goals, but also that offset mechanisms could be employed to help achieve neutrality through
- 29 abatement beyond what is possible under the direct control of the entity. Rules and environmental
- 30 integrity criteria ar intended to ensure additionality and avoid double counting of offsets consistent
- 31 with "neutrality" claims (see Annex I definitions of "Carbon neutrality" and "Offset" for detail and a
- 32 list of criteria).
- 33 While the term 'carbon' neutrality in this report is defined as referring specifically to CO<sub>2</sub> neutrality,
- use of this term in practice can be ambiguous, as some users apply it to neutrality of all GHG emissions.
- 35 GHG neutrality means an entity's gross emissions of all GHG must be balanced by the removal of an
- 36 equivalent amount of CO2 from the atmosphere. This requires the selection of a suitable metric that
- 37 aggregates emissions from non-CO2 gases, such as the commonly used GWP100 metric (for a
- 38 discussion of GHG metrics, see AR6 WG1 Box 1.3 and Cross-Chapter Box 2 in Chapter 2 of this
- 39 report).

40

19

#### References

1

- Abrahamsen, R., L. R. Andersen, and O. J. Sending, 2019: Introduction: Making liberal internationalism great again? *Int. J. Canada's J. Glob. Policy Anal.*, **74**(1), 5–14, doi:10.1177/0020702019827050.
- 4 Acemoglu, D., P. Aghion, L. Bursztyn, and D. Hemous, 2012: The environment and directed technical change. *Am. Econ. Rev.*, **102**(1), 131–166, doi:10.1257/aer.102.1.131.
- 6 Acemoglu, D., U. Akcigit, D. Hanley, and W. Kerr, 2016: Transition to Clean Technology. *J. Polit.* 7 *Econ.*, **124**(1), 52–104, doi:10.1086/684511.
- Ackerman, F., E. A. Stanton, and R. Bueno, 2010: Fat tails, exponents, extreme uncertainty: Simulating catastrophe in DICE. *Ecol. Econ.*, **69**(8), 1657–1665, doi:10.1016/J.ECOLECON.2010.03.013.
- Adelman, S., 2015: Tropical forests and climate change: a critique of green governmentality. *Int. J. Law Context*, **11**(2), 195–212, doi:10.1017/s1744552315000075.
- 12 Adger, W. N., 2009: Social Capital, Collective Action, and Adaptation to Climate Change. *Econ.*13 *Geogr.*, **79**(4), 387–404, doi:10.1111/j.1944-8287.2003.tb00220.x
- Adler, M. et al., 2017: Priority for the worse-off and the social cost of carbon. *Nat. Clim. Chang.*, **7**(6), 443–449, doi:10.1038/nclimate3298.
- Afionis, S., M. Sakai, K. Scott, J. Barrett, and A. Gouldson, 2017: Consumption-based carbon accounting: does it have a future? *Wiley Interdiscip Rev. Clim. Chang.*, **8**(1), e438, doi:10.1002/wcc.438.
- Aghion, P., C. Antonin, and S. Bunel, 2021: The Power of Creative Destruction. *Power Creat. Destr.*, Harvard University Press, Cambridge, New York, 400 pp., doi:10.4159/9780674258686/XML.
- Akimoto, K., F. Sano, and T. Tomoda, 2018: GHG emission pathways until 2300 for the 1.5 °C temperature rise target and the mitigation costs a hieving the pathways. *Mitig. Adapt. Strateg.* Glob. Chang., 23(6), 839–852 doi:10.1007/s11027-017-9762-z.
- Alam, K. et al., 2013: Planning "Exceptionalism"? Political Economy of Climate Resilient Development in Bangladesh. Springer, Tokyo, 387–417 pp.
- Albrecht, F., and C. F. Parker, 2019: Healing the Ozone Layer. In: *Great Policy Successes*, Oxford University Press, Oxford, UK, pp. 304–322.
- Albrecht, T. R., A Crootof, and C. A. Scott, 2018: The Water-Energy-Food Nexus: A systematic review of methods for nexus assessment. *Environ. Res. Lett.*, **13**(4), doi:10.1088/1748-9326/aaa9c6.
- 30 Aldy, J. E., 2015: Pricing climate risk mitigation. *Nat. Clim. Chang.*, **5**(5), 396–398, doi 10.1038/nclimate2540.
- Alic, J. A., and D. Sarewitz, 2016: Rethinking innovation for decarbonizing energy systems. *Energy Res. Soc. Sci.*, **21**, 212–221, doi:10.1016/j.erss.2016.08.005.
- 34 Allcott, H., 2011: Social norms and energy conservation. *J. Public Econ.*, **95**(9–10), 1082–1095, doi:10.1016/J.JPUBECO.2011.03.003.
- Allcott, H., and S. Mullainathan, 2010: Behavior and Energy Policy. *Science*, 327(5970), 1204–1205,
   doi:10.1126/science.1180775.
- Allen, T. et al., 2020: Climate-Related Scenarios for Financial Stability Assessment: An Application to France. *SSRN Electron. J.*, doi:10.2139/ssrn.3653131.
- 40 Allwood, J. M., 2014: Squaring the Circular Economy: The Role of Recycling within a Hierarchy of 41 Management Strategies. In: *Handbook of Recycling*, Elsevier, pp. 445–477,
- 42 doi:10.1016/B978-0-12-396459-5.00030-1.

- Ameli, N., P. Drummond, A. Bisaro, M. Grubb, and H. Chenet, 2020: Climate finance and disclosure for institutional investors: why transparency is not enough. *Clim. Change*, **160**(4), 565–589, doi:10.1007/s10584-019-02542-2.
- 4 Ameli, N., S. Kothari, and M. Grubb, 2021: Misplaced expectations from climate disclosure initiatives. 5 *Nat. Clim. Chang.*, **11**(11), 917–924, doi:10.1038/s41558-021-01174-8.
- Andrews-Speed, P., and C. Dalin, 2017: Elements of the water–energy–food nexus in China. In: *Routledge Handbook of the Resource Nexus* [Bleischwitz, R., H. Hoff, C. Spataru, E. Van der Voet, and S.D. VanDeveer, (eds.)], Routledge, Abingdon-on-Thames, UK.
- Andrijevic, M., C.-F. Schleussner, M. J. Gidden, D. L. McCollum, and J. Rogelj, 2020: COVID-19 recovery funds dwarf clean energy investment needs. *Science*, **370**(6514), 298–300, doi:10.1126/science.abc9697.
- Antal, M., and J. C. J. M. Van Den Bergh, 2016: Green growth and climate change: conceptual and empirical considerations. *Clim. Policy*, **16**(2), 165–177, doi:10.1080/14693062.2014.992003
- Anthoff, D., and R. S. J. Tol, 2010: On international equity weights and national decision making on climate change. *J. Environ. Econ. Manage.*, **60**(1), 14–20, doi:10.1016/j.jeem.2010.04.002.
- Antimiani, A., V. Costantini, A. Markandya, E. Paglialunga, and G Sforna, 2017 The Green Climate Fund as an effective compensatory mechanism in global climate negotiations. *Environ. Sci. Policy*, **77**(July), 49–68, doi:10.1016/j.envsci.2017.07 015
- Arora-Jonsson, S., 2011: Virtue and vulnerability: Discourses on women, gender and climate change. *Glob. Environ. Chang.*, **21**(2), 744–751, doi:10.1016/J.GLOENVCHA 2011.01.005.
- Arrow, K. et al., 2013: Determining benefits and costs for future generations. *Science.*, **341**(6144), 349–350, doi:10.1126/science.1235665.
- Arrow, K. J., A. Sen, and K. Suzumura, 2011: *Handbook of Social Choice and Welfare Volume 2*. Oxford, UK. North-Holland, 952 pp.
- Arthur, B., 1989: Competing technologies, increasing returns, and lock-in by historical events. *Econ.* J., 99, 116–131.
- 27 Arthur, W. B., 1999: Complexity and the Economy. *Science* , **284**(5411), 107–109, doi:10.1126/science.284.5411.107
- Arto, I., and E. Dietzen acher, 2014: Drivers of the growth in global greenhouse gas emissions. *Environ. Sci. Technol.*, **48**(10), 5388–5394, doi:10.1021/es5005347.
- Artz, J. et al., 2018: Sustainable Conversion of Carbon Dioxide: An Integrated Review of Catalysis and Life Cycle Assessment. *Chem. Rev.*, **118**(2), 434–504, doi:10.1021/acs.chemrev.7b00435.
- Asara, V., I Otero, F. Demaria, and E. Corbera, 2015: Socially sustainable degrowth as a social—ecological transformation: repoliticizing sustainability. *Sustain. Sci.*, **10**(3), 375–384, doi:10.1007/s11625-015-0321-9.
- 36 Asheim, G. B et al., 2019: The case for a supply-side climate treaty. *Science* ., **365**(6451), 325–327, doi:10.1126/science.aax5011.
- Auerbach, A. J., and Y. Gorodnichenko, 2012: Measuring the Output Responses to Fiscal Policy. *Am. Econ. J. Econ. Policy*, **4**(2), 1–27, doi:10.1257/pol.4.2.1.
- 40 Auffhammer, M., 2018: Quantifying Economic Damages from Climate Change. *J. Econ. Perspect.*, 41 **32**(4), 33–52, doi:10.1257/JEP.32.4.33.
- 42 Austen-Smith, D., W. Dziuda, B. Harstad, and A. Loeper, 2019: Gridlock and inefficient policy instruments. *Theor. Econ.*, **14**(4), 1483–1534, doi:10.3982/TE3329.
- Aven, T., and O. Renn, 2015: An evaluation of the treatment of risk and uncertainties in the IPCC 1-67 Total pages: 106

- 1 reports on climate change. *Risk Anal.*, **35**(4), 701–712, doi:10.1111/risa.12298.
- Avgerinou, M., P. Bertoldi, and L. Castellazzi, 2017: Trends in Data Centre Energy Consumption under the European Code of Conduct for Data Centre Energy Efficiency. *Energies*, **10**(10), 1470, doi:10.3390/en10101470.
- Aykut, S. C., 2016: Taking a wider view on climate governance: moving beyond the 'iceberg,' the 'elephant,' and the 'forest.' *WIREs Clim. Chang.*, **7**(3), 318–328, doi:10.1002/wcc.391.
- Baarsch, F. et al., 2020: The impact of climate change on incomes and convergence in Africa. *World Dev.*, **126**, 104699, doi:10.1016/j.worlddev.2019.104699.
- Bäckstrand, K., and E. Lövbrand, 2019: The Road to Paris: Contending Climate Governance Discourses
  in the Post-Copenhagen Era. J. Environ. Policy Plan., 21(5), 519–532,
  doi:10.1080/1523908X.2016.1150777.
- Bäckstrand, K., J. W. Kuyper, B.-O. Linnér, and E. Lövbrand, 2017: Non-state actors in global climate governance: from Copenhagen to Paris and beyond. *Env. Polit.*, **26**(4) 561–579, doi:10.1080/09644016.2017.1327485.
- Bain, C., 2017: The greening of self-interest: why is China standing firm on its climate commitments despite US regression? University of British Columbia, .
- Baker, L., 2015: Renewable energy in South Africa's minerals-energy complex: a 'low carbon' transition?' *Rev. Afr. Polit. Econ.*, **42**(144), 245–261, doi:10.1080/03056244 2014.953471.
- Balasubramanya, S., and D. Stifel, 2020: Viewpoint: Water agriculture & poverty in an era of climate change: Why do we know so little? *Food Policy*, **93**, 101905, doi:10.1016/J.FOODPOL.2020.101905.
- Baldwin, E., Y. Cai, and K. Kuralbayeva, 2020: To build or not to build? Capital stocks and climate policy\*. *J. Environ. Econ. Manage.*, **100** 102235, doi:10.1016/j.jeem.2019.05.001.
- Bardi, U., S. Falsini, and I. Perissi, 2019: Toward a General Theory of Societal Collapse: A Biophysical
   Examination of Tainter's Model of the Diminishing Returns of Complexity. *Biophys. Econ. Resour. Qual.*, 4(1), 3, doi:10.1007/s41247-018-0049-0.
- Barker, T., and D. Crawford-Brown, 2014: Decarbonising the world's economy: Assessing the feasibility of policies to reduce gr enhouse gas emissions. *Decarbonising World's Econ. Assess.*Feasibility Policies to Reduce Greenh Gas Emiss., , 1–361, doi:10.1142/P955.
- Barrett, S., 1994: Self-Enforcing International Environmental Agreements. *Oxf. Econ. Pap.*, **46**(0), 878–31 894.
- 32 Barrett, S., 2005: Chapter 28 The theory of international environmental agreements. *Handb. Environ.* 33 *Econ*, **3** 1457–1516, doi 10.1016/S1574-0099(05)03028-7.
- Barrett S., 2016: Coordination vs. voluntarism and enforcement in sustaining international environmental cooperation. *Proc. Natl. Acad. Sci.*, **113**(51), 14515–14522, doi:10.1073/PNAS.1604989113.
- Bataille, C. et al., 2016: The need for national deep decarbonization pathways for effective climate policy. *Clim. Policy*, **16**(sup1), S7--S26, doi:10.1080/14693062.2016.1173005.
- Battaglini, M., and B. Harstad, 2016: Participation and Duration of Environmental Agreements. *J. Polit. Econ.*, **124**(1), 160–204, doi:10.1086/684478.
- Battiston, S., A. Mandel, I. Monasterolo, F. Schütze, and G. Visentin, 2017: A climate stress-test of the financial system. *Nat. Clim. Chang.*, **7**(4), 283–288, doi:10.1038/nclimate3255.
- Battiston, S., I. Monasterolo, K. Riahi, and B. J. van Ruijven, 2021: Accounting for finance is key for climate mitigation pathways. *Science.*, **372**(6545), 918–920, doi:10.1126/science.abf3877.

- Bauer, N. et al., 2013: CO2 emission mitigation and fossil fuel markets: Dynamic and international aspects of climate policies. *Technol. Forecast. Soc. Change*, **90**.
- Bauer, N. et al., 2020: Quantification of an efficiency-sovereignty trade-off in climate policy. *Nature*, **588**(7837), 261–266, doi:10.1038/S41586-020-2982-5.
- Bazilian, M. et al., 2011: Considering the energy, water and food nexus: Towards an integrated modelling approach. *Energy Policy*, **39**(12), 7896–7906, doi:10.1016/j.enpol.2011.09.039.
- Beinhocker, E. D., 2007: *The origin of wealth: evolution, complexity, and the radical remaking of economics*. Harvard Business School Press, Boston, MA, 526 pp.
- Belkhir, L., and A. Elmeligi, 2018: Assessing ICT global emissions footprint: Trends to 2040 & p; recommendations. *J. Clean. Prod.*, **177**, 448–463, doi:10.1016/j.jclepro.2017.12.239.
- 11 Bénabou, R., and J. Tirole, 2011: Identity, morals, and taboos: Beliefs as assets. *Q. J. Econ.*, **126**(2), 805–855, doi:10.1093/qje/qjr002.
- Bengtsson Sonesson, L. et al., 2019: Carbon Ruins: An exhibition of the fossil age. *Climaginaries*,. https://www.climaginaries.org/carbonruins.
- Berkhout, F. et al., 2010: Sustainability experiments in Asia: Innovations shaping alternative development pathways? *Environ. Sci. Policy*, **13**(4), 261–271, doi:10.1016/j.envsc .2010.03.010.
- Bernauer, T., and T. Böhmelt, 2013: National climate policies in international comparison: The Climate Change Cooperation Index. *Environ. Sci. Policy*, **25**, 196–206, doi:10.1016/j.envsci.2012.09.007.
- Bernstein, S., and M. Hoffmann, 2018: The politics of decarbonization and the catalytic impact of subnational climate experiments. *Policy Sci*, **51**(2), 189–211, doi 10.1007/s11077-018-9314-8.
- Berry, A., and É. Laurent, 2019: *Taxe carbone*, *l ret ur*, à qu lles conditions?, Paris, France,.
- Bertram, C. et al., 2015: Carbon lock-in through capital stock inertia associated with weak near-term climate policies. *Technol. Forecast. Soc. Change*, **90**(PA), 62–72, doi:10.1016/j.techfore.2013.10 001.
- Bickersteth, S. et al., 2017: *Mainstreaming climate compatible development*. , London, https://cdkn.org/wp-content/uploads/2017/08/Mainstreaming-climate-compatible-development-web-final.pdf.
- Biermann, F., P. Pattberg, H. van Asselt, and F. Zelli, 2009: The Fragmentation of Global Governance
  Architecture: A Framework for Analysis. *Glob. Environ. Polit.*, **9**(4), 14–40,
  doi:10.1162/gl p 2009.9.4.14
- Biermann F., N. Kanie, and R E. Kim, 2017: Global governance by goal-setting: the novel approach of the UN Sustainable Development Goals. *Curr. Opin. Environ. Sustain.*, **26–27**, 26–31, doi:10.1016/j.cosus.2017.01.010.
- Bina, O., 2013: The Green Economy and Sustainable Development: An Uneasy Balance? *Environ. Plan. C Gov. Policy*, **31**(6), 1023–1047, doi:10.1068/c1310j.
- 36 Blanchard, O., and D. Leigh, 2013: Growth Forecast Errors and Fiscal Multipliers. *IMF Work. Pap.*, 37 **13**(1), 1, doi:10.5089/9781475576443.001.
- Bobeck, J., J. Peace, F. M. Ahmad, and R. Munson, 2019: Carbon Utilization A Vital and Effective Pathway for Decarbonization. *Cent. Clim. Energy Solut.*, (August 2019).
- Bodansky, D., 2016: The Legal Character of the Paris Agreement. *Rev. Eur. Comp. Int. Environ. Law*, **25**(2), 142–150, doi:10.1111/reel.12154.
- Bodansky, D., J. Brunnée, and L. Rajamani, 2017: *International Climate Change Law*. Oxford University Press, Oxford UK,.

- Boppart, T., and P. Krusell, 2020: Labor Supply in the Past, Present, and Future: A Balanced-Growth Perspective. *J. Polit. Econ.*, **128**(1), 118–157, doi:10.1086/704071.
- Bos, K., and J. Gupta, 2019: Stranded assets and stranded resources: Implications for climate change mitigation and global sustainable development. *Energy Res. Soc. Sci.*, **56**, 101215, doi:10.1016/j.erss.2019.05.025.
- Bowman, M., and S. Minas, 2019: Resilience through interlinkage: the green climate fund and climate finance governance. *Clim. Policy*, **19**(3), 342–353, doi:10.1080/14693062.2018.1513358.
- Boykoff, M. T., 2011: Who Speaks for the Climate?: Making Sense of Media Reporting on Climate
   Change. Cambridge University Press, Cambridge UK,.
- Braito, M. T. et al., 2017: Human-nature relationships and linkages to environmental behaviour. Environ. Values, **26**(3), 365–389, doi:10.3197/096327117X14913285800706.
- Breetz, H., M. Mildenberger, and L. Stokes, 2018: The political logics of clean energy transitions. *Bus. Polit.*, **20**(4), 492–522, doi:10.1017/bap.2018.14.
- Brekke, K. A., S. Kverndokk, and K. Nyborg, 2003: An economic model of moral motivation. *J. Public Econ.*, **87**(9–10), 1967–1983, doi:10.1016/S0047-2727(01)00222 5
- Brockway, P. E., A. Owen, L. I. Brand-Correa, and L. Hardt, 2019: Estimation of global final-stage energy-return-on-investment for fossil fuels with comparison to renewable energy sources. *Nat. Energy*, **4**(7), 612–621.
- Broome, J., 2012: Climate matters: ethics in a warming w rld. W.W Norton & Co., New York; London,.
- Brouwer, F. et al., 2018: Energy modelling and the Nexus concept. *Energy Strateg. Rev.*, **19**, 1–6, doi:10.1016/j.esr.2017.10.005.
- Brulle, R. J., 2014: Institutionalizing delay: foundation funding and the creation of U.S. climate change counter-movement organizations. *Clim. Change*, **122**(4), 681–694, doi:10.1007/s10584-013-1018-7.
- Brulle, R. J., 2019: Networks of Opposition: A Structural Analysis of U.S. Climate Change Countermovement Coalitions 1989–2015. *Sociol. Inq.*, **91**(3), 603–624, doi:10.1111/soin.12333.
- Brulle, R. J., and K. M. Norgaard, 2019: Avoiding Cultural Trauma: Climate Change and Social Inertia.
   Env. Polit., 28(5) 886–908, doi:10.1080/09644016.2018.1562138.
- Brulle, R. J., M. Aronczyk, and J Carmichael, 2020: Corporate promotion and climate change: an analysis of key variables affecting advertising spending by major oil corporations, 1986–2015. *Clim. Change*, **159**(1), 87–101, doi:10.1007/s10584-019-02582-8.
- 33 Bryck, K., and N. Ellis, 2016: An Engineering Approach to Sustainable Decision Making. *Environ. Values*, **25**(6), 639–662, doi:10.3197/096327116X14736981715580.
- Buettner, A., 2020: 'Imagine what we could do'— the school strikes for climate and reclaiming citizen empowerment. *Continuum (N. Y).*, **34**(6), 828–839, doi:10.1080/10304312.2020.1842123.
- Buhr, B. et al., 2018: *Climate Change and the Cost of Capital in Developing Countries.*, London, UK, https://imperialcollegelondon.app.box.com/s/e8x6t16y9bajb85inazbk5mdrqtvxfzd.
- Bulkeley, H., and H. Schroeder, 2012: Beyond state/non-state divides: Global cities and the governing of climate change. *Eur. J. Int. Relations*, **18**(4), 743–766, doi:10.1177/1354066111413308.
- Bulkeley, H. et al., 2014: *Transnational Climate Change Governance*. Cambridge University Press, Cambridge, UK,.
- Bulow, J., C. Reinhart, K. Rogoff, and C. Trebesch, 2021: The debt pandemic: new steps are needed to improve sovereign debt workouts. *IMF Financ. Dev.*,.

  1-70 Total pages: 106

- https://www.imf.org/external/pubs/ft/fandd/2020/09/debt-pandemic-reinhart-rogoff-bulow-trebesch.htm.
- Burton, I. et al., 2001: Adaptation to climate change and variability in the context of sustainable development. In: *Climate Change 2001: Impacts, Adaptation, and Vulnerability* [McCarthy, J., O.
- Canziani, N. Leary, D. Dokken, and K. White, (eds.)], Cambridge University Press, Cambridge, UK.
- 7 Callaghan, M. W., J. C. Minx, and P. M. Forster, 2020: A topography of climate change research. *Nat. Clim. Chang.*, **10**(2), 118–123, doi:10.1038/s41558-019-0684-5.
- 9 Campiglio, E. et al., 2018: Climate change challenges for central banks and financial regulators. *Nat. Clim. Chang.*, **8**(6), 462–468, doi:10.1038/s41558-018-0175-0.
- Caney, S., 2016: The Struggle for Climate Justice in a Non-Ideal World. *Midwest Stud. Philos.*, **40**(1), 9–26, doi:10.1111/misp.12044.
- Capasso, M., T. Hansen, J. Heiberg, A. Klitkou, and M. Steen, 2019: Green growth A synthesi of scientific findings. *Technol. Forecast. Soc. Change*, **146** 390–402, doi:10.1016/j.techfore.2019.06.013.
- 16 Carbone, J. C., and N. Rivers, 2017: The Impacts of Unilateral Climate Policy on Competitiveness:
  17 Evidence From Computable General Equilibrium Models. *Rev. Environ. Econ. Policy*, **11**(1), 24–
  18 42, doi:10.1093/reep/rew025.
- 19 Carleton, T. et al., 2020: Valuing the Global Mortality Consequences of Climate Change Accounting 20 for Adaptation Costs and Benefits., Cambridge, MA,.
- Carley, S., and D. M. Konisky, 2020: The justice and equity implications of the clean energy transition.

  Nat. Energy, 5(8), 569–577, doi:10.1038/s41560-020-0641 6
- Carlsson, B., and R. Stankiewicz, 1991: On the nature, function and composition of technological systems. *J. Evol. Econ.*, **1**(2), 93–118, doi:10.1007/BF01224915.
- Casadio Tarabusi, E., and G. Guarini, 2013: An Unbalance Adjustment Method for Development Indicators. *Soc. Indic. Res* 112(1), 19–45, doi:10.1007/s11205-012-0070-4.
- Castree, N., 2017: Unfree Radicals: Geoscientists, the Anthropocene, and Left Politics. *Antipode*, **49**, 52–74, doi:10.1111/anti.12187.
- Ćetković, S., and A. Buzogány, 2016: Varieties of capitalism and clean energy transitions in the
   European Union: When ren wabl energy hits different economic logics. Clim. Policy, 16(5),
   642–657, doi:10.1080/14693062.2015.1135778.
- Chan, S. C. Brandi, and S. Bauer, 2016: Aligning Transnational Climate Action with International Climate Governance: The Road from Paris. *Rev. Eur. Comp. Int. Environ. Law*, **25**(2), 238–247, doi 10.1111/reel.12168.
- Chan, S., R. Falkner, M. Goldberg, and H. van Asselt, 2018: Effective and geographically balanced?

  An output-based assessment of non-state climate actions. *Clim. Policy*, **18**(1), 24–35, doi:10.1080/14693062.2016.1248343.
- Chang, H.-J., 2014: *Economics: The User's Giude*. 1st ed. Pelican, New Orleans, USA, 1–502 pp.
- Chapman, D. A., B. Lickel, and E. M. Markowitz, 2017: Reassessing emotion in climate change communication. *Nat. Clim. Chang.*, 7(12), 850–852, doi:10.1038/s41558-017-0021-9.
- Chazdon, R., 2008: Beyond deforestation: restoring forests and ecosystem services on degraded lands. *Science*, **320**(5882), 1458–1460.
- Chen, K. et al., 2017: Impact of climate change on heat-related mortality in Jiangsu Province, China. *Environ. Pollut.*, **224**, 317–325, doi:10.1016/j.envpol.2017.02.011.

- 1 Chenet, H., J. Ryan-Collins, and F. van Lerven, 2021: Finance, climate-change and radical uncertainty: 2 Towards a precautionary approach to financial policy. *Ecol. Econ.*, **183**, 106957, 3 doi:10.1016/j.ecolecon.2021.106957.
- Cheon, A., and J. Urpelainen, 2018: *Activism and the fossil fuel industry*. 1st ed. Routledge, Abingdonon-Thames, UK, 242 pp.
- Cherp, A., V. Vinichenko, J. Jewell, E. Brutschin, and B. Sovacool, 2018: Integrating techno-economic,
   socio-technical and political perspectives on national energy transitions: A meta-theoretical
   framework. *Energy Res. Soc. Sci.*, 37, 175–190, doi:10.1016/j.erss.2017.09.015.
- 9 Clapp, J., P. Newell, and Z. W. Brent, 2018: The global political economy of climate change, agriculture and food systems. *J. Peasant Stud.*, **45**(1), 80–88, doi:10.1080/03066150.2017.1381602.
- Clémençon, R., 2016: The Two Sides of the Paris Climate Agreement: Dismal Failure or Historic Breakthrough? *J. Environ. Dev.*, **25**(1), 3–24, doi:10.1177/1070496516631362.
- Clulow, Z., 2019: Democracy, electoral systems and emissions: explaining when and why democratization promotes mitigation. *Clim. Policy*, **19**(2), 244–257, doi:10.1080/14693062.2018.1497938.
- 16 Cohen, T., and C. Cavoli, 2019: Automated vehicles: exploring possible consequences of government 17 (non)intervention for congestion and accessibility *Transp. Rev.* **39**(1), 129–151, 18 doi:10.1080/01441647.2018.1524401.
- Cole, D. H., 2015: Advantages of a polycentric approach to climate change policy. *Nat. Clim. Chang.*, 5(2), 114–118, doi:10.1038/nclimate2490.
- Conway, D. et al., 2015: Climate and southern Africa's water–en rgy–food nexus. *Nat. Clim. Chang.*, 5(9), 837–846, doi:10.1038/nclimate2735.
- Costanza, R., L. Fioramonti, and I. Kubiszewski, 2016: The UN Sustainable Development Goals and the dynamics of well-being. *Front Ecol. Environ.*, **14**(2), 59, doi:10.1002/fee.1231.
- National Research Council, 2015a: *Climate Intervention: Carbon Dioxide Removal and Reliable Sequestration.* The National Academies Press, Washington,.
- National Research Council, 2015b: *Climate Intervention: Reflecting Sunlight to Cool Earth.* The National Academies Press, Washington,.
- Cramton, P., D. J C. MacKay, A Ockenfels, and S. (eds) Stoft, 2017a: Global Carbon Pricing: the
   path to climate cooperation. [Cramton, P., D.J. MacKay, A. Ockenfels, and S. Stoft, (eds.)]. MIT
   Press, Cambridge MA,.
- Cramton P., A. Ockenfels, and J Tirole, 2017b: Policy Brief—Translating the Collective Climate Goal
  Into a Common Climate Commitment. *Rev. Environ. Econ. Policy*, **11**(1), 165–171,
  doi 10.1093/reep/rew015.
- Cronin, J. et al., 2021: Embedding justice in the 1.5°C transition: A transdisciplinary research agenda. *Renew Sustain Energy Transit.*, **1**, 100001, doi:10.1016/j.rset.2021.100001.
- Cui, L., and Y. Huang, 2018: Exploring the Schemes for Green Climate Fund Financing: International Lessons. *World Dev.*, **101**, 173–187, doi:10.1016/j.worlddev.2017.08.009.
- Cullen, J. M., and J. M. Allwood, 2010: The efficient use of energy: Tracing the global flow of energy from fuel to service. *Energy Policy*, **38**(1), 75–81, doi:10.1016/j.enpol.2009.08.054.
- D'Odorico, P. et al., 2018: The Global Food-Energy-Water Nexus. Rev. Geophys., 56(3), 456–531,
   doi:10.1029/2017RG000591.
- Dagnachew, A. G., P. L. Lucas, A. F. Hof, and D. P. van Vuuren, 2018: Trade-offs and synergies between universal electricity access and climate change mitigation in Sub-Saharan Africa. *Energy*

- 1 *Policy*, **114**, 355–366, doi:10.1016/j.enpol.2017.12.023.
- Dale, G., M. M., and J. Oliveira, 2015a: *Green growth: ideology, political economy and the alternatives*. Zed Books, London,.
- Dale, G., M. V. Mathai, and J. A. P. de Oliveira, 2015b: *Green growth: ideology, political economy and the alternatives.* Zed Books, London, 323 pp.
- Daniel, K. D., R. B. Litterman, and G. Wagner, 2019: Declining CO 2 price paths. *Proc. Natl. Acad. Sci.*, **116**(42), 20886–20891, doi:10.1073/pnas.1817444116.
- 8 Dasgupta, P., 2008: Discounting climate change. *J. Risk Uncertain.*, **37**(2–3), 141–169, doi:10.1007/s11166-008-9049-6.
- Dasgupta, P. et al., 2015: How to measure sustainable progress. *Science* , **350**(6262), 748, doi:10.1126/science.350.6262.748.
- David Tàbara, J., J. Jäger, D. Mangalagiu, and M. Grasso, 2019: Defining transformative climate science to address high-end climate change. *Reg. Environ. Chang.*, **19**(3), 807–818, doi:10.1007/s10113-018-1288-8.
- de Melo, J., and M. Vijil, 2014: Barriers to Trade in Environmental Goods and Envi onmental Services:
   How Important are They? How Much Progress at Reducing Them?, Milano, ES,.
- Death, C., 2014: The Green Economy in South Africa: Global Discourses and Local Politics. *Politikon*, **41**(1), 1–22, doi:10.1080/02589346.2014.885668.
- Denis-Ryan, A., C. Bataille, and F. Jotzo, 2016: Managing carbon-intensive materials in a decarbonizing world without a global price on carbon. *Clim Policy*, **16**(sup1), S110--S128, doi:10.1080/14693062.2016.1176008.
- Di Gregorio, M. et al., 2019: Multi-level governance and power in climate change policy networks. *Glob. Environ. Chang.*, **54**, 64–77, doi:10.1016/j.g oenvcha.2018.10.003.
- 24 Di Muzio, T., 2015: The 1% and The Rest of Us. Bloomsbury Academic, London, UK,.
- Dietz, S., 2011: High impact, low probability? An empirical analysis of risk in the economics of climate change. *Clim. Change*, **108**(3) 519–541, doi:10.1007/s10584-010-9993-4.
- Dietz, S., and N. Stern, 2015: Endogenous Growth, Convexity of Damage and Climate Risk: How Nordhaus' Framework Supports Deep Cuts in Carbon Emissions. *Econ. J.*, **125**(583), 574–620, doi:10.1111/ecoj.12188.
- Dietz, S., and F. Venmans, 2019: Cumulative carbon emissions and economic policy: In search of general principles. *J. Envi on Econ. Manage.*, **96**, 108–129, doi:10.1016/j.jeem.2019.04.003.
- Diffenbaugh, N. S., and M. Burke, 2019: Global warming has increased global economic inequality.

  Proc Natl. Acad Sci., 116(20), 9808–9813, doi:10.1073/pnas.1816020116.
- Dodds, T., 2019: Reporting with WhatsApp: Mobile Chat Applications' Impact on Journalistic Practices. *Digit Journal.*, **7**(6), 725–745, doi:10.1080/21670811.2019.1592693.
- Dooley, K. et al., 2021: Ethical choices behind quantifications of fair contributions under the Paris Agreement. *Nat. Clim. Chang.*, **11**(4), 300–305, doi:10.1038/s41558-021-01015-8.
- Dorsch, M. J., and C. Flachsland, 2017: A Polycentric Approach to Global Climate Governance. *Glob. Environ. Polit.*, **17**(2), 45–64, doi:10.1162/GLEP\_a\_00400.
- 40 Doukas, H., and A. Nikas, 2020: Decision support models in climate policy. *Eur. J. Oper. Res.*, **280**(1), 41 1–24, doi:10.1016/j.ejor.2019.01.017.
- Driscoll, D., 2021: Populism and Carbon Tax Justice: The Yellow Vest Movement in France. *Soc. Probl.*, doi:10.1093/socpro/spab036.

- Drouet, L. et al., 2021: Net zero emission pathways reduce the physical and economic risks of climate change. *Nat. Clim. Chang.*, doi:10.1038/s41558-021-01218-z.
- 3 Drupp, M. A., M. C. Freeman, B. Groom, and F. Nesje, 2018: Discounting disentangled. *Am. Econ. J. Econ. Policy*, **10**(4), 109–134, doi:10.1257/pol.20160240.
- Dryzek, J., D. Downes, C. Hunold, D. Schlosberg, and H. K. Hernes, 2003: *Green States and Social Movements*. Oxford University Press, Oxford,.
- Dubash, N., 2019: An Introduction to India's Evolving Climate Change Debate: From Diplomatic Insulation to Policy Integration. In: *India in a Warming World: Integrating Climate Change and Development* [Dubash, N.K., (ed.)], Oxford University Press, Oxford, UK.
- Dubash, N. K., 2020: Revisiting climate ambition: The case for prioritizing current action over future intent. *WIREs Clim. Chang.*, **11**(1), doi:10.1002/wcc.622.
- Dubash, N. K., 2021: Varieties of climate governance: the emergence and functioning of climate institutions. *Env. Polit.*, **30**(sup1), 1–25, doi:10.1080/09644016.2021.1979775.
- Earley, R., and P. Newman, 2021: Transport in the Aftermath of COVID-19: Lessons L arned and Future Directions. *J. Transp. Technol.*, **11**(02), 109–127, doi:10.4236/jtts.2021-112007.
- Edmonds, J., E. Al, and I. Review, 2019: *Article 6 Could Make or Break the Paris Agreement to Limit Climate Change*. Carbon Brief, https://www.carbonbrief.org/in-dep h-q-and a-how-article-6-carbon-markets-could-make-or-break-the-paris-agreement
- 19 Egnell, R., 2010: The organised hypocrisy of international state-building *Conflict, Secur. Dev.*, **10**(4), 20 465–491, doi:10.1080/14678802.2010.500523
- Ekholm, T., 2014: Hedging the climate sensitivity risks of a temperature target. *Clim. Change*, **127**(2), 153–167, doi:10.1007/s10584-014-1243 8.
- Ekholm, T., 2018: Climatic Cost-benefit Analysis Under Uncertainty and Learning on Climate Sensitivity and Damages. *Ecol Econ.*, **154**, 99–106, doi:10.1016/j.ecolecon.2018.07.024.
- Emmerling, J. et al., 2019: The role of the discount rate for emission pathways and negative emissions. *Environ. Res. Lett.*, **14**(10), 104008, doi 10.1088/1748-9326/ab3cc9.
- Engau, C., D. C. Sprengel, and V. H. Hoffmann, 2017: Fasten your seatbelts: European airline responses to climate change turbulence. In: *Corporate Responses to Climate Change*, Routledge, Abingdon-on-Thames, UK, pp 279–300.
- 30 EPIC, 2019: Is the Public Willing to Pay to Help Fix Climate Change?, Chicago, MA, 1–12 pp.
- EPT, 2020: Track funds for energy in recovery packages. *Energy Policy Tracker*,. https://www.energypolicytracker.org/.
- Ertugrul H. M., M. Cetin, F Seker, and E. Dogan, 2016: The impact of trade openness on global carbon dioxide emissions: Evidence from the top ten emitters among developing countries. *Ecol. Indic.*, 67, 543–555, doi 10.1016/j.ecolind.2016.03.027.
- Escobar, A., 2015: Degrowth, postdevelopment, and transitions: a preliminary conversation. *Sustain. Sci.*, **10**(3), 451–462, doi:10.1007/s11625-015-0297-5.
- Eshel, G., P. Stainier, A. Shepon, and A. Swaminathan, 2019: Environmentally Optimal, Nutritionally Sound, Protein and Energy Conserving Plant Based Alternatives to U.S. Meat. *Sci. Rep.*, **9**(1), doi:10.1038/s41598-019-46590-1.
- Etchart, L., 2017: The role of indigenous peoples in combating climate change. *Palgrave Commun.*, **3**(1), 17085, doi:10.1057/palcomms.2017.85.
- Evans, D., A. McMeekin, and D. Southerton, 2012: Sustainable Consumption, Behaviour Change Policies and Theories of Practice. *Collegium*, **12**, 113–129.

- Evans, G., and L. Phelan, 2016: Transition to a post-carbon society: Linking environmental justice and just transition discourses. *Energy Policy*, **99**, 329–339, doi:10.1016/j.enpol.2016.05.003.
- Evensen, D. T., 2015: Policy Decisions on Shale Gas Development ('Fracking'): The Insufficiency of Science and Necessity of Moral Thought. *Environ. Values*, **24**(4), 511–534, doi:10.3197/096327115X14345368709989.
- Fajardy, M., S. Chiquier, and N. Mac Dowell, 2018: Investigating the BECCS resource nexus: delivering sustainable negative emissions. *Energy Environ. Sci.*, **11**(12), 3408–3430, doi:10.1039/C8EE01676C.
- 9 Falkner, R., 2016: The Paris Agreement and the new logic of international climate politics. *Int. Aff.*, **92**(5), 1107–1125, doi:10.1111/1468-2346.12708.
- Fankhauser, S., 2016: Climate-resilient development: an introduction. In: *The Economics of Climate-Resilient Development*, Edward Elgar Publishing, Cheltenham, UK.
- Fankhauser, S., and T. K. J. McDermott, 2015: Climate-resilient development: an introduction. *Econ. Clim. Dev.*, , 1–12.
- Fankhauser, S. et al., 2013: Who will win the green race? In search of environmental competitiveness and innovation. *Glob. Environ. Chang.*, **23**(5), 902–913, doi:10.1016/j.gloenvcha.2013.05.007.
- Farmer, J. D., C. Hepburn, P. Mealy, and A. Teytelboym, 2015: A Third Wave in the Economics of Climate Change. *Environ. Resour. Econ.*, **62**(2), 329–357, doi:10.1007/s10640-015-9965-2.
- Farmer, J. D. et al., 2019: Sensitive intervention points in the post-carbon transition. *Science*, 364(6436), 132-134, doi:10.1126/science.aaw7287.
- Farooquee, A. A., and G. Shrimali, 2016: Making renewable energy competitive in India: Reducing financing costs via a government-sponsored hedging facility. *Energy Policy*, **95**, 518–528, doi:10.1016/j.enpol.2016.02.005.
- Fatemi, M. N., S. A. Okyere, S. K. Diko, and M. Kita, 2020: Multi-Level Climate Governance in Bangladesh via Climate Change Mainstreaming: Lessons for Local Climate Action in Dhaka City. *Urban Sci.*, **4**(2), 24, doi:10.3390/urbansci4020024.
- Federico, G., and A. Tena Junguito, 2017: A tale of two globalizations: gains from trade and openness 1800–2010. *Rev. World Econ.*, **153**(3), 601–626, doi:10.1007/s10290-017-0279-z.
- Feola, G., 2015: Societal transformation in response to global environmental change: A review of emerging concepts *Ambio*, **44**(5), 376–390, doi:10.1007/s13280-014-0582-z.
- Ferguson, D. B., J. Rice, and C. A. Woodhouse, 2014: *Linking Environmental Research and Practice:*Les ons From The Integration of Climate Science and Water Management in the Western United https://climas.arizona.edu/publication/report/linking-environmental-research-and-

34 practice.

- Fink, L., 2020: A Fundamental Reshaping of Finance. *BlackRock Lett. to CEOs*,. https://www.blackrock.com/us/individual/larry-fink-ceo-letter (Accessed August 3, 2021).
- Finus, M., and D. T. G. Rübbelke, 2008: Coalition Formation and the Ancillary Benefits of Climate Policy. *SSRN Electron. J.*, doi:10.2139/ssrn.1259699.
- Fisher, D. R., and P. Leifeld, 2019: The polycentricity of climate policy blockage. *Clim. Change*, 40 **155**(4), 469–487, doi:10.1007/s10584-019-02481-y.
- Fisher, D. R. et al., 2019: The science of contemporary street protest: New efforts in the United States. *Sci. Adv.*, **5**(10), doi:10.1126/sciadv.aaw5461.
- Fitzgerald, L. M., I. Braunger, and H. Brauers, 2019: Destabilisation of Sustainable Energy Transformations: Analysing Natural Gas Lock-in in the Case of Germany., Brighton, UK,.

- Flexer, V., C. F. Baspineiro, and C. I. Galli, 2018: Lithium recovery from brines: A vital raw material for green energies with a potential environmental impact in its mining and processing. *Sci. Total Environ.*, **639**, 1188–1204, doi:10.1016/j.scitotenv.2018.05.223.
- Florin, M.-V., P. Rouse, A.-M. Hubert, M. Honegger, and J. Reynolds, 2020: *International governance issues on climate engineering Information for policymakers*. EPFL International Risk Governance Center, Lausanne,.
- Folke, C. et al., 2010: Resilience Thinking: Integrating Resilience, Adaptability and Transformability. 8 *Ecol. Soc.*, **15**(4).
- 9 Forster, P. M. et al., 2020: Current and future global climate impacts resulting from COVID-19. *Nat. Clim. Chang.*, **10**(10), 913–919, doi:10.1038/s41558-020-0883-0.
- Fotis, P., and M. Polemis, 2018: Sustainable development, environmental policy and renewable energy use: A dynamic panel data approach. *Sustain. Dev.*, **26**(6), 726–740, doi:10.1002/sd.1742
- Frame, D. J. et al., 2019: Emissions and emergence: A new index comparing relative contribution to climate change with relative climatic consequences. *Environ. Res. Lett.*, **14**(8), 84009, doi:10.1088/1748-9326/ab27fc.
- Francis, 2015: *Laudato Si' of the Holy Father Francis on Care for Our Common Home*. Vatican Press, Rome, IT,.
- Freeman, C., and C. L. B.-F. Perez, 1988: Structural crises of adjustment: business cycles. In: *Technical Change and Economic Theory* [Dosi, G., C. Freeman, R. Nelson, G. Silverberg, and L. Soete, (eds.)], Pinter Publishers, London, UK.
- 21 Freeman, C., and F. Louçã, 2002: As Time Goes By Oxford University Press, Oxford, UK,.
- Freeman, G. M., T. E. Drennen, and A. D. White 2017: Can parked cars and carbon taxes create a profit? The economics of vehicle-to-grid energy storage for peak reduction. *Energy Policy*, **106**, 183–190, doi:10.1016/j.enpol.2017 03.052.
- Fresco, L., 2015: *Hamburgers in Paradise: The S ories behind the Food We Eat.* Princeton University Press, Princeton, NJ, 560 pp
- Fuhr, H., T. Hickmann, and K Kern, 2018: The role of cities in multi-level climate governance: local climate policies and the 1.5 C target. *Curr. Opin. Environ. Sustain.*, **30**, 1–6, doi:https://doi.org/10.1016/j.cosust.2017.10.006.
- Fuhrman, J. et al., 2020: Food—energy—water implications of negative emissions technologies in a +1.5 °C future. *Nat Clim. Chang*, **10**(10), 920–927, doi:10.1038/s41558-020-0876-z.
- Fujimori S. et al., 2016: Will international emissions trading help achieve the objectives of the Paris Agreement? *Environ. Res. Lett.*, **11**(10), doi:10.1088/1748-9326/11/10/104001.
- Fuso Nerini, F. et al, 2018: Mapping synergies and trade-offs between energy and the Sustainable Development Goals. *Nat. Energy*, **3**(1), 10–15, doi:10.1038/s41560-017-0036-5.
- Fuss, S. et al, 2018: Negative emissions—Part 2: Costs, potentials and side effects. *Environ. Res. Lett.*,
   13(6), 063002, doi:10.1088/1748-9326/AABF9F.
- 38 Gajevic Sayegh, A., 2017: Climate justice after Paris: a normative framework. *J. Glob. Ethics*, **13**(3), 344–365, doi:10.1080/17449626.2018.1425217.
- Gampfer, R., 2014: Do individuals care about fairness in burden sharing for climate change mitigation? Evidence from a lab experiment. *Clim. Change*, **124**(1–2), 65–77, doi:10.1007/s10584-014-1091-6.
- Gardiner, S. M., 2006: A perfect moral storm: Climate change, intergenerational ethics and the problem of moral corruption. *Environ. Values*, **15**(3), 397–413, doi:10.3197/096327106778226293.

- Gardiner, S. M., 2011: *A Perfect Moral Storm: The Ethical Tragedy of Climate Change*. Oxford University Press, 1–512 pp.
- Garrett, T. J., M. Grasselli, and S. Keen, 2020: Past world economic production constrains current energy demands: Persistent scaling with implications for economic growth and climate change mitigation. *PLoS One*, **15**(8), e0237672, doi:10.1371/journal.pone.0237672.
- Gawel, E., and C. Kuhlicke, 2017: Efficiency–Equity–Trade–Off as a Challenge for Shaping Urban Transformations. In: *Urban Transformations*, Springer, Cambridge, pp. 45–60.
- 8 GCF, 2020: Green Climate Fund Website. *Green Clim. Fund*,. https://www.greenclimate.fund/about (Accessed October 1, 2020).
- Geden, O., 2016: The Paris Agreement and the inherent inconsistency of climate policymaking. *WIREs Clim. Chang.*, **7**(6), 790–797, doi:10.1002/wcc.427.
- Geels, B. F. W., B. Sovacool, T. Schwanen, and S. Sorrell, 2017: Accelerating innovation is as important as climate policy. *Science*, **357**(6357), 1242–1244.
- Geels, F., and R. Raven, 2006: Non-linearity and Expectations in Niche-Development Trajectories: Ups and Downs in Dutch Biogas Development (1973–2003). *Tech ol Anal. Strateg Manag.*, **18**(3–4), 375–392, doi:10.1080/09537320600777143.
- Geels, F. W., 2002: Technological transitions as evolutionary reconfiguration processes: a multi-level perspective and a case-study. *Res. Policy*, **31**(8–9), 1257–1274, doi:10.1016/S0048-7333(02)00062-8.
- Geels, F. W., 2010: Ontologies, socio-technical transitions (to sustainability), and the multi-level perspective. *Res. Policy*, **39**(4), 495–510, doi:10.1016/j.respol.2010.01.022.
- Geels, F. W., 2014: Regime Resistance against Low-Carbon Transitions: Introducing Politics and Power into the Multi-Level Perspective. *Theory, Cult. Soc.*, **31**(5), 21–40, doi:10.1177/0263276414531627.
- Geels, F. W., F. Berkhout, and D. P. van Vuuren, 2016 Bridging analytical approaches for low-carbon transitions. *Nat. Clim. Chang.*, **6**(6), 576–583, doi 10.1038/nclimate2980.
- Georgeson, L., M. Maslin, and M. Poessinouw, 2017: The global green economy: a review of concepts, definitions, measurement methodologies and their interactions. *Geo Geogr. Environ.*, **4**(1), e00036, doi:10.1002/geo2.36.
- 30 GESAMP, 2019: High L vel Review of a Wide Range of Proposed Marine Geoengineering Techniques.
   31 [Boyd, P.W. and C.M.G Vivian, (eds.)]. International Mariritime Organisation, London, UK,.
- Gheorghe H., P., and F. C. Ciurlau, 2016: Can environmental sustainability be attained by incorporating nature within the capitalist economy? *Econ. Manag. Financ. Mark.*, **11**(4).
- Gidden M. J. et al., 2019: Global emissions pathways under different socioeconomic scenarios for use in CMIP6: a data et of harmonized emissions trajectories through the end of the century. *Geosci. Model Dev.*, **12**(4), 1443–1475, doi:10.5194/gmd-12-1443-2019.
- Gilabert, P., and H. Lawford-Smith, 2012: Political Feasibility: A Conceptual Exploration. *Polit. Stud.*,
   60(4), 809–825, doi:10.1111/j.1467-9248.2011.00936.x.
- Gillan, J. M., 2017: Dynamic Pricing, Attention, and Automation: Evidence from a Field Experiment in
   Electricity Consumption. , Berkeley, CA,.
- Gillingham, K., and J. H. Stock, 2018: The Cost of Reducing Greenhouse Gas Emissions. *J. Econ. Perspect.*, **32**(4), 53–72, doi:10.1257/jep.32.4.53.
- 43 Glanemann, N., S. N. Willner, and A. Levermann, 2020: Paris Climate Agreement passes the cost-44 benefit test. *Nat. Commun.*, **11**(1), 110, doi:10.1038/s41467-019-13961-1.

- Goddard, G., and M. A. Farrelly, 2018: Just transition management: Balancing just outcomes with just processes in Australian renewable energy transitions. *Appl. Energy*, **225**, 110–123, doi:10.1016/j.apenergy.2018.05.025.
- Goldthau, A., and N. Sitter, 2015: A Liberal Actor in a Realist World. Oxford University Press, Oxford,
   UK,.
- 6 Gollier, C., 2021: The cost-efficiency carbon pricing puzzle. *CEPR Discuss. Pap. No. DP15919*, , 1– 33.
- Golosov, M., J. Hassler, P. Krusell, and A. Tsyvinski, 2014: Optimal Taxes on Fossil Fuel in General Equilibrium. *Econometrica*, **82**(1), 41–88, doi:10.3982/ECTA10217.
- Gomez-Echeverri, L., 2018a: Climate and development: enhancing impact through stronger linkages in the implementation of the Paris Agreement and the Sustainable Development Goals (SDGs). *Philos. Trans. R. Soc. A Math. Phys. Eng. Sci.*, **376**(2119), doi:10.1098/rsta.2016.0444.
- Gomez-Echeverri, L., 2018b: Climate and development: enhancing impact through stronger linkages in the implementation of the Paris Agreement and the Sustainable Development Goals (SDGs). *Philos. Trans. R. Soc. A Math. Phys. Eng. Sci.*, **376**(2119), 20160444, doi:10.1098/rsta.2016.0444.
- Gonella, F. et al., 2019: Is technology optimism justified? A discussion towa ds a comprehensive narrative. *J. Clean. Prod.*, **223**, 456–465, doi:10.1016/J JCLEPRO.2019 03.126
- Gordon, D. J., 2018: Global urban climate governance in thr e and a half parts: Experimentation, coordination, integration (and contestation). *WIREs Clim. Chang.*, **9**(6), e546, doi:10.1002/wcc.546.
- Gough, I., 2017: Recomposing consumption: defining necessities fo sustainable and equitable well-being. *Philos. Trans. R. Soc. A Math Phys. Eng Sci.*, **375**(2095), 20160379, doi:10.1098/rsta.2016.0379.
- Gray, P., and T. Irwin, 2003: Exchange Rate Risk Allocating Exchange Rate Risk in Private
  Infrastructure Projects , Washington, DC: The World Bank,
  https://openknowledge.worldbank.org/handle/10986/11286.
- 27 Green, F., 2018: Anti-fossil fuel norms. *Clim Change*, **150**(1), 103–116, doi:10.1007/s10584-017-28 2134-6.
- Green, F., and A. Gambhir, 2020: Transitional assistance policies for just, equitable and smooth lowcarbon tr nsitions: who, what and how? *Clim. Policy*, **20**(8), 902–921, doi:10.1080/14693062.2019.1657379.
- Grin, J., J Rotmans, and J. Schot, 2010: *Transitions to Sustainable Development: New Directions in the Study of Long Term Transformative Change*. Routledge, Abingdon-on-Thames, UK,.
- Groom, B and C. Hepburn 2017: Looking back at social discounting policy: The influence of papers, presentations, political preconditions, and personalities. *Rev. Environ. Econ. Policy*, **11**(2), 336–356, doi:10.1093 reep/rex015.
- Grubb, M., J.-C. Hourcade, and K. Neuhoff, 2014: *Planetary Economics: Energy, climate change and the three domains of sustainable development*. 1st ed. Routledge, Abingdon-on-Thames, UK, 520 pp.
- Grubb, M., J.-C. Hourcade, and K. Neuhoff, 2015: The Three Domains structure of energy-climate transitions. *Technol. Forecast. Soc. Change*, **98**, 290–302, doi:10.1016/j.techfore.2015.05.009.
- Grubb, M. et al., 2021a: Induced innovation in energy technologies and systems: A review of evidence and potential implications for CO2 mitigation. *Environ. Res. Lett.*, **16**(4), 43007, doi:10.1088/1748-9326/abde07.
- Grubb, M., C. Wieners, and P. Yang, 2021b: Modelling Myths: on DICE and dynamic realism in 1-78 Total pages: 106

- integrated assessment models of climate change mitigation. *Wiley Interdiscip. Rev. Clim. Chang.*, **12**(3), doi:https://doi.org/10.1002/wcc.698.
- Gudka, S., N. Armstrong, and P. Newman, 2020: Cutting diesel exhaust could lessen Covid spread in cities,. *Sci. Am.*, (12 November).
- Guilbeault, D., J. Becker, and D. Centola, 2018: Social learning and partisan bias in the interpretation of climate trends. *Proc. Natl. Acad. Sci. U. S. A.*, **115**(39), 9714–9719, doi:https://doi.org/10.1073/pnas.1722664115.
- 8 Güney, T., 2017: Governance and sustainable development: How effective is governance? *J. Int. Trade Econ. Dev.*, **26**(3), 316–335, doi:10.1080/09638199.2016.1249391.
- 10 Gunster, S., 2017: This changes everything: capitalism vs the climate. *Environ. Commun.*, **11**(1), 136–11 138, doi:10.1080/17524032.2016.1196534.
- 12 Gupta, J., 2016: The Paris Climate Change Agreement: China and India. *Clim. Law*, **6**(1–2), 171–181, doi:10.1163/18786561-00601012.
- Gupta, S. K., and U. S. Racherla, 2018: Interdependence among dimensions of sustainability: Evidence from the Indian leather industry. *Manag. Environ. Qual An Int. J.*, **29**(3), 406–415, doi:10.1108/MEQ-06-2017-0051.
- Guzman, M., J. A. Ocampo, and J. E. Stiglitz, 2018: Real exchange rate policies for economic development. *World Dev.*, **110**, 51–62, doi:10.1016/j.worlddev.2018.05.017
- Haberl, H. et al., 2019: Contributions of sociometabolic research to sustainability science. *Nat. Sustain.*,
   20
   2(3), 173–184, doi:10.1038/s41893-019-0225-2.
- Haberl, H. et al., 2020: A systematic review of the evidence on decoupling of GDP, resource use and GHG emissions, part II: synthesizing the insights. *Environ. Res. Lett.*, **15**(6), 065003, doi:10.1088/1748-9326/ab842a.
- Hackmann, B., 2016: Regime Learning in Global Environmental Governance. *Environ. Values*, 25(6),
   663–686, doi:10.3197/096327116X14736981715625.
- Hagedorn, G. et al., 2019: Conc rns of young protesters are justified. *Science*, **364**(6436), 139–140, doi:10.1126/science.aax3807.
- Hall, S., T. J. Foxon, and R. Bolton, 2017: Investing in low-carbon transitions: energy finance as an adaptive market. *Clim. Policy*, **17**(3), 280–298, doi:10.1080/14693062.2015.1094731.
- Hamilton, L. C., 2011: Education, politics and opinions about climate change evidence for interaction effects. *Clim. Change*, **104**(2), 231–242, doi:10.1007/s10584-010-9957-8.
- Hannis, M., 2016: Freedom and environment: Autonomy, human flourishing and the political philosophy of sustainability. Taylor & Francis, Abingdon-on-Thames, UK, 74 pp.
- Hänsel M. C. et al., 2020: Climate economics support for the UN climate targets. *Nat. Clim. Chang.*, **10**(8), 781–789, doi:10.1038/s41558-020-0833-x.
- Hao, L.-N., M. Umar, Z. Khan, and W. Ali, 2021: Green growth and low carbon emission in G7 countries: How critical the network of environmental taxes, renewable energy and human capital is? *Sci. Total Environ.*, **752**, 141853, doi:10.1016/j.scitotenv.2020.141853.
- Hargreaves, S. M., A. Raposo, A. Saraiva, and R. P. Zandonadi, 2021: Vegetarian Diet: An Overview through the Perspective of Quality of Life Domains. *Int. J. Environ. Res. Public Health*, **18**(8), 4067, doi:10.3390/ijerph18084067.
- Harrison, K., 2018: The Challenge of Transition in Liberal Market Economies: The United States and Canada. In: *National Pathways to Low Carbon Emission Economies*, Routledge, Abingdon-on-Thames, UK.

- Harstad, B., 2007: Harmonization and Side Payments in Political Cooperation. *Am. Econ. Rev.*, **97**(3), 871–889, doi:10.1257/AER.97.3.871.
- Hartzell-Nichols, L., 2014: The Price of Precaution and the Ethics of Risk. *Ethics, Policy Environ.*, **17**(1), 116–118, doi:10.1080/21550085.2014.885183.
- Hasegawa, T. et al., 2018: Risk of increased food insecurity under stringent global climate change mitigation policy. *Nat. Clim. Chang.*, **8**(8), 699–703, doi:10.1038/s41558-018-0230-x.
- Havlik, P. et al., 2014: Climate change mitigation through livestock system transitions. *Proc. Natl. Acad. Sci.*, **111**(10), 3709–3714, doi:10.1073/pnas.1308044111.
- 9 Healy, N., and J. Barry, 2017: Politicizing energy justice and energy system transitions: Fossil fuel 10 divestment and a "just transition." *Energy Policy*, **108**, 451–459, 11 doi:10.1016/j.enpol.2017.06.014.
- Heffron, R. J., and D. McCauley, 2018: What is the 'Just Transition'? *Geoforum*, **88**, 74–77, doi:10.1016/j.geoforum.2017.11.016.
- Heijdra, B. J., J. P. Kooiman, and J. E. Ligthart, 2006: Environmental quality, the macroeconomy, and intergenerational distribution. *Resour. Energy Econ.*, **28**(1), 74–104, doi:10.1016/j.reseneeco.2005.05.001.
- Heinrichs, H., P. Jochem, and W. Fichtner, 2014: Including road transport in the EU ETS (European Emissions Trading System): A model-based analysis of the German electricity and transport sector. *Energy*, **69**, 708–720, doi:10.1016/j.energy.2014.03.061.
- Held, H., 2019: Cost Risk Analysis: Dynamically Consistent Decision Making under Climate Targets. *Environ. Resour. Econ.*, **72**(1), 247–261, doi:10.1007/s10640-018-0288-y.
- Henly-Shepard, S., Z. Zommers, E. Levine, and D. Abrahams, 2018: Climate-Resilient Development in Fragile Contexts. In: *Resilience*, Elsevier, pp. 279–290
- Hepburn, C., B. O'Callaghan, N. Stern, J. Stiglitz, and D. Zenghelis, 2020: Will COVID-19 fiscal
   recovery packages accelerate or retard progress on climate change? Oxford Rev. Econ. Policy,
   36(20), doi:10.1093/oxrep/graa015.
- Herrick, C. N., 2018: Self-identity and sense of place: Some thoughts regarding climate change adaptation policy formulation. *Environ. Values*, **27**(1), 81–102, doi:10.3197/096327118X15144698637531.
- Heyward, J. C., and D. Roser, 20 6: Climate Justice in a Non-Ideal World. Oxford University Press,
   Oxford, UK, 323 pp.
- 32 Hickel, J., and G. Kallis, 2020: Is Green Growth Possible? *New Polit. Econ.*, **25**(4), 469–486, doi:10.1080/13563467.2019.1598964.
- Hidalgo, C. A., and R. Hausmann, 2009: The building blocks of economic complexity. *Proc. Natl. Acad. Sci.*, **106**(26), 10570–10575.
- Hilaire, J. e al, 2019: Negative emissions and international climate goals—learning from and about mitigation scenarios. *Clim. Change*, **157**(2), 189–219, doi:10.1007/s10584-019-02516-4.
- Hildén, M., A. Jordan, and D. Huitema, 2017: Special issue on experimentation for climate change 38 39 solutions editorial: The search for climate change and sustainability solutions - The promise and 40 the pitfalls of experimentation. J. Clean. Prod., 169, 1-7, 41 doi:https://doi.org/10.1016/j.jclepro.2017.09.019.
- Himes-Cornell, A., L. Pendleton, and P. Atiyah, 2018: Valuing ecosystem services from blue forests:
  A systematic review of the valuation of salt marshes, sea grass beds and mangrove forests. *Ecosyst*.
- 44 *Serv.*, **30**, 36–48, doi:10.1016/j.ecoser.2018.01.006.

- Hochstetler, K., 2020: *Political Economies of Energy Transition*. Cambridge University Press, Cambridge, UK,.
- Hoegh-Guldberg, O. et al., 2019: The human imperative of stabilizing global climate change at 1.5°C. *Science*., **365**(6459), doi:10.1126/science.aaw6974.
- Hoeing, A. et al., 2015: How nature is used and valued by villagers in two villages in Uut Murung. *J. Indones. Nat. Hist.*, **3**(1), 8–18.
- Hoel, M. O., S. A. C. Kittelsen, and S. Kverndokk, 2019: Correcting the Climate Externality: Pareto Improvements Across Generations and Regions. *Environ. Resour. Econ.*, **74**(1), 449–472, doi:10.1007/s10640-019-00325-y.
- Hof, A. F. et al., 2017: Global and regional abatement costs of Nationally Determined Contributions (NDCs) and of enhanced action to levels well below 2 °C and 1.5 °C. *Environ. Sci. Policy*, **71**, 30–40, doi:10.1016/J.ENVSCI.2017.02.008.
- Hof, A. F., D. P. van Vuuren, F. Berkhout, and F. W. Geels, 2020: Understanding transition pathways by bridging modelling, transition and practice-based studies: Editorial introduction to the special issue. *Technol. Forecast. Soc. Change*, **151**, doi:10.1016/j.techfore.2019.05.023.
- 16 Hoffmann, M. J., 2011: Climate Governance at the Crossroads. Oxford University Press Oxford, UK,..
- Holzer, K., 2014: Carbon-related Border Adjustment and WTO Law. 1st ed. World Trade Institute,
   Bern, Switzerland, 352 pp.
- Homma, T., G. K, J. Oda, and K. Akimoto, 2019: Analysis of International Competitiveness under the Current Climate and Energy Policies and the Nationally Determined Contributions. *J. Japan Soc. Energy Resour.*, **41**(5).
- Hourcade, J.-C., D. Dasgupta, and F. Ghersi, 2021: Acceler ting the speed and scale of climate finance in the post-pandemic context. *Clim. Policy*, , 1–15, doi:10.1080/14693062.2021.1977599.
- Hourcade, J. C. et al., 2021b: Scaling up climate finance in the context of Covid-19., London, UK,.
- Howarth, C. et al., 2020: Building a Social Mandate for Climate Action: Lessons from COVID-19.
   Environ. Resour. Econ., 76(4), 1107–1115, doi:10.1007/s10640-020-00446-9.
- Howell, R., and S. Allen, 2017: People and Planet: Values, Motivations and Formative Influences of Individuals Act ng to Mitigate Climate Change. *Environ. Values*, **26**(2), 131–155, doi:10.3197/096327117X14847335385436.
- Hsu, A., O. Widerberg, M. Roelfsema, Lütkehermöller K, and F. Bakhtiari, 2018: Bridging the emissions gap The role of non-state and subnational actors Pre-release version of a chapter of the forthcoming UN Environment Emissions Gap Report., Nairobi, http://www.un.org/Depts/Cartographic/english/htmain. (Accessed August 19, 2021).
- Huber B. R., 2012 How Did RGGI Do It? Political Economy and Emissions Auctions. *Ssrn*, **59**, doi:10.2139/ssrn 2018329.
- Hufty, M., 2012: *Investigating Policy Processes: The Governance Analytical Framework (GAF)*., Geneva, Switzerland, https://papers.ssrn.com/sol3/papers.cfm?abstract\_id=2019005.
- 38 IATA, 2020: *Air Cargo Market Analysis: Robust end to 2020 for air cargo.*, Montreal, Canada, 4 pp. https://www.iata.org/en/iata-repository/publications/economic-reports/air-freight-monthly-analysis---december-2020/.
- 41 IAWG, 2016: Technical Update of the Social Cost of Carbon for Regulatory Impact Analysis.
  42 Environmental Protection Agency, Washington D.C,
  43 https://19january2017snapshot.epa.gov/climatechange/social-cost-carbon\_.html.
- 44 Ibikunle, G., and C. Okereke, 2014: Governing carbon through the European Union Emissions Trading

- 1 System: Opportunities, pitfalls and future prospects. In: Carbon Governance, Climate Change and
- 2 Business Transformation, Routledge Taylor & Francis Group, Abingdon, Oxon; New York, NY,
- 3 pp. 143--157.
- 4 IEA, 2019a: Global Energy & CO2 Status Report The latest trends in energy and emissions in 2018.,
- 5 Paris, France, https://iea.blob.core.windows.net/assets/23f9eb39-7493-4722-aced-
- 6 61433cbffe10/Global\_Energy\_and\_CO2\_Status\_Report\_2018.pdf.
- 7 IEA, 2019b: World Energy Outlook 2019. , Paris, France, https://www.iea.org/reports/world-energy-outlook-2019.
- 9 IEA, 2020a: World Energy Outlook 2020. , Paris, France, https://www.iea.org/reports/world-energy-10 outlook-2020.
- 11 IEA, 2020b: Sustainable recovery: World Energy Outlook Special Report., Paris, France, https://www.iea.org/reports/sustainable-recovery.
- 13 IEA, 2021: Global Energy Review 2021., Paris, France,.
- 14 IFEES, 2015: *Islamic Declaration on Global Climate Change*. , Istanbul, Turkey, https://www.ifees.org.uk/about/islamic-declaration-on-global-climate-change/
- 16 IMF, 2020: World Economic Outlook A Long and Difficult As ent., Washington D.C..
- 17 IMF, 2021: Gross debt position % of GDP. *IMF Datamapper*,. 18 https://www.imf.org/external/datamapper/G XWDG G01 GDP PT@FM/ADVEC/FM EMG/
- 19 FM\_LIDC.
- 20 IPBES, 2019: *The global assessment report on Biodiversity and Ecosystem Services*. [Díaz, S. et al., 21 (eds.)]. IPBES secretariat, Bonn, Germany 1148 pp.
- IPCC, 1995: Climate Change 1995: Economic and Social Dimensions of Climate Change. Contribution
   of Working Group III to the Second Assessment Report of the Intergovernmental Panel on Climate
   Change. [Bruce, J., H. Lee, and E. Haites, (eds.)]. Cambridge University Press, Cambridge UK,.
- IPCC, 2007: Climate Change 2007: Mitigation of Climate Change: Contribution of Working Group III
   to the Fourth Assessment Report of the Intergovernmental Panel on Climate Change. [Metz, B.,
   O.R. Davidson, P.R. Bosch, R. Dave, and L.A. Meyer, (eds.)]. Cambridge University Press,
   Cambridge, United Kingdom,.
- IPCC, 2011a: IPCC Special Report on Renewable Energy Sources and Climate Change Mitigation.
   [Edenhofer, O et al., (eds.)]. Cambridge University Press, United Kingdom and New York, NY,
   USA, 5–8 pp.
- 32 IPCC, 2011b: Summary for Policymakers. In: *IPCC Special Report on Renewable Energy Sources and Climate Change Mitigation* [Edenhofer, O. et al., (eds.)], Cambridge University Press, Cambridge, United Kingdom and New York, NY, USA.
- 35 IPCC, 2014a: Climate Change 2014: Mitigation of Climate Change Working Group III Contribution to
   36 the Fifth Assessment Report of the Intergovernmental Panel on Climate Change. [Edenhofer, O.,
   37 R. Pichs-Madruga, Y. Sokona, E. Farahani, S. Kadner, K., T.Z. Seyboth, A. Adler, I. Baum, S.
   38 Brunner, P. Eickemeier, B. Kriemann, J. Savolainen, S. Schlömer, C. von Stechow, J.C., and
   39 Minx, (eds.)]. Cambridge University Press, Cambridge, UK and New York, USA, 151 pp.
- IPCC, 2014b: Summary for Policy Makers. In: Climate Change 2014: Mitigation of Climate Change
   Working Group III Contribution to the Fifth Assessment Report of the Intergovernmental Panel
   on Climate Change [Edenhofer, O., R. Pichs-Madruga, Y. Sokona, E. Farahani, S. Kadner, K.,
   T.Z. Seyboth, A. Adler, I. Baum, S. Brunner, P. Eickemeier, B. Kriemann, J. Savolainen, S.
- Schlömer, C. von Stechow, J.C., and Minx, (eds.)], Cambridge University Press, Cambridge, UK
- and New York, USA, p. pp. 151.

- 1 IPCC, 2014c: Climate Change 2013 The Physical Science Basis Working Group I Contribution to the
  2 Fifth Assessment Report of the Intergovernmental Panel on Climate Change. [Intergovernmental
  3 Panel on Climate Change, (ed.)]. Cambridge University Press, Cambridge, 2–26 pp.
- 4 IPCC, 2018a: Summary for Policymakers. In: *Global Warming of 1.5 °C an IPCC special report on the*5 *impacts of global warming of 1.5 °C above pre-industrial levels and related global greenhouse*6 *gas emission pathways, in the context of strengthening the global response to the threat of climate*7 *change* [Masson-Delmotte, V. et al., (eds.)], In Press.
- 8 IPCC, 2018b: Global Warming of 1.5 °C an IPCC special report on the impacts of global warming of 9 1.5 °C above pre-industrial levels and related global greenhouse gas emission pathways, in the context of strengthening the global response to the threat of climate change. [Masson-Delmotte, V. et al., (eds.)]. In Press,.
- IPCC, 2019a: Summary for Policymakers. In: An IPCC Special Report on climate change, desertification, land degradation, sustainable land management, food security, and gr enhouse gas fluxes in terrestrial ecosystems [P.R. Shukla, J. Skea, E. Calvo Buendia, V. Masson-Delmotte, H.- O. Pörtner, D. C. Roberts, P. Zhai, R. Slade, S. Connors, R. van Diemen, M Ferrat, E. Haughey, S. Luz, S. Neogi, M. Pathak, J. Petzold, J. Portugal Per ira, P. Vyas, E. Huntley, K. Kissick, J.M., (ed.)], In Press, p. pp. 43.
- 18 IPCC, 2019b: *IPCC Special Report on the Ocean and Cryosphere in a Changing Climate*. [Pörtner, H.- O. et al., (eds.)]. In Press,.
- IPCC, 2019c: Climate Change and Land: an IPCC special report on climate change, desertification, land degradation, sustainable land management food security, and greenhouse gas fluxes in terrestrial ecosystems. [Shukla, P.R. et al., (eds.)]. In press,
- 23 IRENA, 2020a: Renewable Power Generation Costs n 2019., Mas ar City, UAE,.
- 24 IRENA, 2020b: Renewable Electricity Capacity and Generation Statistics., Masdar City, UAE,.
- Islam, M., K. Kanemoto, and S. Managi, 2016: Impact of Trade Openness and Sector Trade on Embodied Greenhouse Gases Emissions and Air Pollutants. *J. Ind. Ecol.*, **20**(3), 494–505, doi:10.1111/jiec.12455.
- Ismer, R., M. Haussner, K. Neuhoff, and W. W. Acworth, 2016: Inclusion of Consumption into Emissions Trading Systems: Leg I Design and Practical Administration. *SSRN Electron. J.*, , doi:10.2139/ssrn.2784169.
- IWG, 2021: Technical Support Document: Social Cost of Carbon, Methane, and Nitrous Oxide Interim
   Estimates under Executive Order 13990. , Washington D.C,.
- Iyer, G. C. et al., 2015: Improved representation of investment decisions in assessments of CO 2 mitigation. *Nat. Clim. Chang.*, **5**(5), 436–440, doi:10.1038/nclimate2553.
- Jackson, T., and P. A. Victor, 2019: Unraveling the claims for (and against) green growth. *Science*, 36 366(6468), 950–951, doi:10.1126/science.aay0749.
- Jaeger, J., M I Westphal, and C. Park, 2020: Lessons Learned On Green Stimulus: Case studies from
   the global financial crisis. 32 pp.
- Jaffe, A. B., R. G. Newell, and R. N. Stavins, 2005: A tale of two market failures: Technology and environmental policy. *Ecol. Econ.*, **54**(2–3), 164–174, doi:10.1016/j.ecolecon.2004.12.027.
- Jasanoff, S., 2018: Just transitions: A humble approach to global energy futures. *Energy Res. Soc. Sci.*, 42 35, 11–14, doi:10.1016/j.erss.2017.11.025.
- Jolly, W. M. et al., 2015: Climate-induced variations in global wildfire danger from 1979 to 2013. *Nat. Commun.*, **6**(1), 7537, doi:10.1038/ncomms8537.
- Jones, C. A., and D. L. Levy, 2009: Business Strategies and Climate Change. In: *Changing Climates in*1-83
  Total pages: 106

- 1 North American Politics, The MIT Press, Cambridge MA, pp. 218–240.
- Jonsson, A. K., and A. Nilsson, 2014: Exploring the relationship between values and Pro-Environmental behaviour: The infuence of locus of control. *Environ. Values*, **23**(3), 297–314, doi:10.3197/096327114X13947900181752.
- Jordan, A., D. Huitema, J. Schoenefeld, H. van Asselt, and J. Forster, 2018: Governing Climate Change Polycentrically. In: *Governing Climate Change*, Cambridge University Press, Cambridge, UK, pp. 3–26.
- Jordan, A. J. et al., 2015: Emergence of polycentric climate governance and its future prospects. *Nat. Clim. Chang.*, **5**(11), 977–982, doi:10.1038/nclimate2725.
- Jost, C. et al., 2016: Understanding gender dimensions of agriculture and climate change in smallholder farming communities. *Clim. Dev.*, **8**(2), 133–144, doi:10.1080/17565529.2015.1050978.
- 12 Kahler, M., 2017: Domestic Sources of Transnational Climate Governance. *Int. Interact.*, **43**(1), 156–13 174, doi:10.1080/03050629.2017.1251687.
- Kahneman, D., 2003: Maps of Bounded Rationality: Psychology for Behavioral Economics. *Am. Econ. Rev.*, 93(5), 1449–1475, doi:10.1257/000282803322655392.
- 16 Kahneman, D., and A. Tversky, 1979: Prospect theory: An analysis of decision under risk.
  17 Econometrika, 47, 263-291. *Econometrica*, doi:10.2307/1914185.
- Kalkuhl, M., O. Edenhofer, and K. Lessmann, 2012: Learning or lock-in: Optimal technology policies to support mitigation. *Resour. Energy Econ.*, **34**(1), 1–23, doi:10.1016/j reseneeco.2011.08.001.
- 20 Kallis, G., 2019: Socialism Without Growth *Capital. Nat. Social.*, **30**(2), 189–206, doi:10.1080/10455752.2017.1386695.
- Kamuti, T., 2015: A Critique of the Green Economy: Approach in the Wildlife Ranching Sector in South Africa. *Afr. Insight*, **45**(1), 146–168
- Kander, A., M. Jiborn, D. D. Moran, and T. O. Wiedmann, 2015: National greenhouse-gas accounting for effective climate policy on international trade. *Nat. Clim. Chang.*, **5**(5), 431.
- Kanie, N., and F. Biermann, *Governing through goals : sustainable development goals as governance innovation.* The MIT Press, Cambridge, MA, 333 pp.
- 28 Karlsson, M., and M. Gilek, 2020: Mind the gap: Coping with delay in environmental governance. 29 *Ambio*, **49**(5) 1067–1075, doi:10.1007/s13280-019-01265-z.
- 30 Karlsson, M., E. Alfredsson, and N. Westling, 2020: Climate policy co-benefits: a review. *Clim. Policy*, 31 **20**(3), 292–316, doi:10.1080/14693062.2020.1724070.
- Karp, L., and A. Rezai, 2014 The Political Economy of Environmental Policy with Overlapping Generations. *Int. Econ Rev.*, **55**(3), 711–733, doi:10.1111/iere.12068.
- 34 Kartha, S. et al., 2018a: Cascading biases against poorer countries. *Nat. Clim. Chang.*, **8**(5), 348–349, doi:10.1038/s41558-018-0152-7.
- Kartha, S., S. Caney, N. K. Dubash, and G. Muttitt, 2018b: Whose carbon is burnable? Equity considerations in the allocation of a "right to extract." *Clim. Change*, **150**(1–2), 117–129, doi:10.1007/s10584-018-2209-z.
- Kashwan, P., F. Biermann, A. Gupta, and C. Okereke, 2020: Planetary justice: Prioritizing the poor in earth system governance. *Earth Syst. Gov.*, **6**, 100075, doi:10.1016/j.esg.2020.100075.
- Kasperbauer, T. J., 2016: The Implications of Psychological Limitations for the Ethics of Climate Change. *Environ. Values*, **25**(3), 353–370, doi:10.3197/096327116X14598445991547.
- 43 Kasztelan, A., 2017: Green Growth, Green Economy and Sustainable Development: Terminological

- and Relational Discourse. *Prague Econ. Pap.*, **26**(4), 487–499, doi:10.18267/j.pep.626.
- Katz-Gerro, T., I. Greenspan, F. Handy, H.-Y. Lee, and A. Frey, 2015: Environmental Philanthropy and Environmental Behavior in Five Countries: Is There Convergence Among Youth? *Volunt. Int. J. Volunt. Nonprofit Organ.*, **26**(4), 1485–1509, doi:10.1007/s11266-014-9496-4.
- Kayal, M., H. Lewis, J. Ballard, and E. Kayal, 2019: Humanity and the 21 st century's resource gauntlet: a commentary on Ripple et al.'s article "World scientists' warning to humanity: a second notice". *Rethink. Ecol.*, **4**, 21–30, doi:10.3897/rethinkingecology.4.32116.
- Keen, S., 2021: The appallingly bad neoclassical economics of climate change. *Globalizations*, 18(7),
   1149–1177, doi:10.1080/14747731.2020.1807856.
- 10 Keesstra, S. et al., 2018: The superior effect of nature based solutions in land management for enhancing ecosystem services. *Sci. Total Environ.*, **610–611**, 997–1009, doi:10.1016/j.scitotenv.2017.08.077.
- 13 Kenis, A., and M. Lievens, 2014: Searching for 'the Political' in Environmental Politics. *Env. Polit.*, 14 **23**(4), 531–548, doi:10.1080/09644016.2013.870067.
- Keohane, R. O., and D. G. Victor, 2011: The Regime Complex for Climate Change *Perspect. Polit.*,
   9(1), 7–23, doi:10.1017/S1537592710004068.
- 17 Keohane, R. O., and M. Oppenheimer, 2016: Paris: Beyond the Climate Dead End through Pledge and Review? *Polit. Gov.*, **4**(3), 142–151, doi:10.17645/pag.v4i3 634.
- 19 Keohane, R. O., and D. G. Victor, 2016: Cooperation and discord in global climate policy. *Nat. Clim.* 20 *Chang.*, **6**(6), 570–575, doi:10.1038/nclimate2937.
- 21 Keynes, J. M., 1936: *The General Theory of Employment, Interest and Money*. 1st ed. Palgrave Macmillan, London, UK,.
- Khajehpour, H., Y. Saboohi, and G. Tsatsaronis, 2019: Exergy-Based Responsibility Allocation of
   Climate Change. In: *University Initiatives in Climate Change Mitigation and Adaptation*,
   Springer, New York, NY, pp. 291–315.
- Kinley, R., M. Z. Cutajar, Y de Boer and C. Figueres, 2021: Beyond good intentions, to urgent action:
   Former UNFCCC leaders take stock of thirty years of international climate change negotiations.
   Clim. Policy, 21(5), 593–603, doi:10.1080/14693062.2020.1860567.
- Kivimaa, P., M. Hildén, D. Huitema, A. Jordan, and J. Newig, 2017: Experiments in climate governance
   A systematic review of research on energy and built environment transitions. *J. Clean. Prod.*,
   169, 17–29, doi:https://doi.org/10.1016/j.jclepro.2017.01.027.
- Klausbruckner, C., H. Annegarn, L. R. F. Henneman, and P. Rafaj, 2016: A policy review of synergies
   and trade-offs in South African climate change mitigation and air pollution control strategies.
   *En iron. Sci. Policy*, 57, 70–78, doi:10.1016/j.envsci.2015.12.001.
- Klenert D., and L. Mattauch, 2016: How to make a carbon tax reform progressive: The role of subsistence consumption. *Econ. Lett.*, **138**, 100–103, doi:10.1016/J.ECONLET.2015.11.019.
- 37 Klenert, D. et al, 2018: Making carbon pricing work for citizens. *Nat. Clim. Chang.*, **8**(8), 669–677, doi:10.1038/s41558-018-0201-2.
- Klenert, D., F. Funke, L. Mattauch, and B. O'Callaghan, 2020: Five Lessons from COVID-19 for Advancing Climate Change Mitigation. *Environ. Resour. Econ.*, **76**(4), 751–778, doi:10.1007/s10640-020-00453-w.
- 42 Klinsky, S., and H. Winkler, 2014: Equity, sustainable development and climate policy. *Clim. Policy*, 43 **14**(1), 1–7, doi:10.1080/14693062.2014.859352.
- 44 Klinsky, S., and H. Winkler, 2018: Building equity in: strategies for integrating equity into modelling

- for a 1.5°C world. *Philos. Trans. A. Math. Phys. Eng. Sci.*, **376**(2119), doi:10.1098/rsta.2016.0461.
- Klinsky, S. et al., 2017: Why equity is fundamental in climate change policy research. *Glob. Environ. Chang.*, **44**, 170–173, doi:10.1016/j.gloenvcha.2016.08.002.
- Knapp, V., and D. Pevec, 2018: Promises and limitations of nuclear fission energy in combating climate change. *Energy Policy*, **120**, 94–99, doi:10.1016/j.enpol.2018.05.027.
- Koasidis, K. et al., 2020: The UK and German Low-Carbon Industry Transitions from a Sectoral Innovation and System Failures Perspective. *Energies*, **13**(19), 4994, doi:10.3390/en13194994.
- 8 Köberle, A. C., 2019: The Value of BECCS in IAMs: a Review. *Curr. Sustain. Energy Reports*, **6**(4), 107–115, doi:10.1007/s40518-019-00142-3.
- Köberle, A. C., P. R. R. Rochedo, A. F. P. Lucena, A. Szklo, and R. Schaeffer, 2020: Brazil's emission trajectories in a well-below 2 °C world: the role of disruptive technologies versus land-based mitigation in an already low-emission energy system. *Clim. Change*, **162**(4), 1823–1842, doi:10.1007/s10584-020-02856-6.
- 14 Koch, M., 2012: Capitalism and Climate Change. Palgrave Macmillan UK, London, UK,.
- Köhler, J. et al., 2018: Modelling Sustainability Transitions: An Assessment of Approaches and Challenges. *J. Artif. Soc. Soc. Simulation*, **21**, 8, doi:10.18564/jasss.3629.
- Köhler, J. et al., 2019: An agenda for sustainability transitions research: State of the art and future directions. *Environ. Innov. Soc. Transitions*, **31**, 1–32, doi:https://doi.org/10.1016/j.eist.2019.01.004.
- Kooiman, J., 2003: *Governing as Governance Governing as governance*. 1st ed. SAGE Publications Ltd, London, UK,.
- Kotzé, L. J., 2018: Chapter 3: The Sustainable Development Goals: an existential critique alongside three new-millennial analytical paradigms In: *Sustainable Development Goals Law, Theory and Implementation* [French, D. and L.J. Kotzé, (eds.)], Edward Elgar Publishing Limited, pp. 41–65.
- Kramer, G. J., 2018: Energy scenarios—Exploring dis uption and innovation. *Energy Res. Soc. Sci.*, **37**, 247–250, doi:10.1016/j erss 2017.10 047.
- Kurz, T., B. Gardner, B. Verplanken, and C. Abraham, 2015: Habitual Behaviors or Patterns of Practice? Explaining and Changing Repetitive Climate-Relevant Actions. *WIREs Clim. Chang.*, **6**(1), 113–128, doi:10.1002/wcc.327.
- Kuzemko, C., M. Lockwood, C. Mitchell, and R. Hoggett, 2016: Governing for sustainable energy system change: Politics, contexts and contingency. *Energy Res. Soc. Sci.*, **12**, 96–105, doi 10.1016/j.erss.2015 12.022.
- Kverndokk, S., 2018 Cl mate Policies, Distributional Effects and Transfers Between Rich and Poor Countries. *Int. Rev Environ. Resour. Econ.*, **12**(2–3), 129–176, doi:10.1561/101.00000100.
- Kverndokk, S, E. Nævdal, and L. Nøstbakken, 2014: The trade-off between intra- and intergenerational equity n climate policy. *Eur. Econ. Rev.*, **69**, 40–58, doi:10.1016/j.euroecorev.2014.01.007.
- Kyle, J., F. Sussman, A. Kindle, J. Kuna, and B. Hurley, 2016: *Multi-Scale Economic Methodologies and Scenarios Workshop.*, Washington D.C, USA,.
- Laakso, S., A. Berg, and M. Annala, 2017: Dynamics of experimental governance: A meta-study of functions and uses of climate governance experiments. *J. Clean. Prod.*, **169**, 8–16, doi:https://doi.org/10.1016/j.jclepro.2017.04.140.
- Laborde Debucquet, D., and W. Martin, 2017: Formulas for failure? Were the Doha tariff formulas too ambitious for success?: In: *Agriculture, development, and the global trading system:* 2000–2015 [Bouët, A. and D. Laborde Debucquet, (eds.)], International Food Policy Research Institute

- 1 (IFPRI).
- Lachapelle, E., and M. Paterson, 2013: Drivers of national climate policy. *Clim. Policy*, 13(5), 547–
   571, doi:10.1080/14693062.2013.811333.
- Lachapelle, E., R. MacNeil, and M. Paterson, 2017: The political economy of decarbonisation: from green energy 'race' to green 'division of labour.' *New Polit. Econ.*, **22**(3), 311–327, doi:10.1080/13563467.2017.1240669.
- Lamb, W. F., and J. K. Steinberger, 2017: Human well-being and climate change mitigation. *WIREs Clim. Chang.*, **8**(6), doi:10.1002/wcc.485.
- Lamb, W. F., and J. C. Minx, 2020: The political economy of national climate policy: Architectures of constraint and a typology of countries. *Energy Res. Soc. Sci.*, **64**, 101429, doi:10.1016/j.erss.2020.101429.
- Lamb, W. F. et al., 2021: A review of trends and drivers of greenhouse gas emissions by sector from 13 1990 to 2018. *Environ. Res. Lett.*, **16**(7), 073005, doi:10.1088/1748-9326/ABEE4E.
- Lange, A., C. Vogt, and A. Ziegler, 2007: On the importance of equity in international climate policy:
  An empirical analysis. *Energy Econ.*, **29**(3), 545–562, doi:10.1016/j eneco.2006 09 002.
- Lange, A., A. Löschel, C. Vogt, and A. Ziegler, 2010: On the self-interested use of equity in international climate negotiations. *Eur. Econ. Rev.*, **54**(3), 359–375, doi:10.1016/j.euroecorev.2009.08.006.
- Latouche, S., 2018: The Path to Degrowth for a Sustainable Society. In: Factor X Challenges,
   Implementation Strategies and Examples for a Sustainable Use of Natural Resources, Springer,
   New York, NY, pp. 277–284.
- Lazarus, R. J., 2009: Super Wicked Problems and Climate Change: Restraining the Present to Liberate the Future. *Georg. Law Fac. Publ. Other Work.*, **159**.
- Le Billon, P., P. Lujala, D. Singh, V. Culbert, and B. Kristoffersen, 2021: Fossil fuels, climate change, and the COVID-19 crisis: pathways for a jut and green post-pandemic recovery. *Clim. Policy*, , 1–10, doi:10.1080/14693062 2021.1965524.
- Le Quéré, C. et al., 2020: Temporary reduction in daily global CO2 emissions during the COVID-19 forced confinement. *Nat. Clim. Chang.*, **10**(7), 647–653, doi:10.1038/s41558-020-0797-x.
- Leach, M. et al., 2018: Equity and sustainability in the anthropocene: A social-ecological systems perspective on their intertwined fu ures. *Glob. Sustain.*, **1**, doi:10.1017/sus.2018.12.
- Legrand, M. D. P., and H. Hagemann, 2017: Retrospectives: Do Productive Recessions Show the Recuperative Powers of Capitalism? Schumpeter's Analysis of the Cleansing Effect. *J. Econ. Perspect*, **31**(1), 245–256, doi:10.1257/jep.31.1.245.
- Lenton T. M. et al., 2019: Climate tipping points too risky to bet against. *Nature*, **575**(7784), 592–595, doi:10.1038/d41586-019-03595-0.
- Lenzen, M., J Murray, F. Sack, and T. Wiedmann, 2007: Shared producer and consumer responsibility
   Theory and practice. *Ecol. Econ.*, 61(1), 27–42.
- Levin, K., B. Cashore, S. Bernstein, and G. Auld, 2012: Overcoming the tragedy of super wicked problems: constraining our future selves to ameliorate global climate change. *Policy Sci.*, **45**(2), 123–152, doi:10.1007/s11077-012-9151-0.
- 41 Levitt, S. D., and J. A. List, 2009: Field experiments in economics: The past, the present, and the future. 42 *Eur. Econ. Rev.*, **53**(1), 1–18, doi:10.1016/j.euroecorev.2008.12.001.
- Levy, D. L., and D. Egan, 2003: A Neo-Gramscian Approach to Corporate Political Strategy: Conflict and Accommodation in the Climate Change Negotiations. *J. Manag. Stud.*, **40**(4), 803–829,

- 1 doi:10.1111/1467-6486.00361.
- Levy, D. L., and A. Spicer, 2013: Contested imaginaries and the cultural political economy of climate change. *Organization*, **20**(5), 659–678, doi:10.1177/1350508413489816.
- 4 Li, F. G. N., E. Trutnevyte, and N. Strachan, 2015: A review of socio-technical energy transition (STET) models. *Technol. Forecast. Soc. Change*, **100**, 290–305, doi:10.1016/j.techfore.2015.07.017.
- 6 Li, Q., and W. A. Pizer, 2018: *The discount rate for public policy over the distant future.*, Cambridge MA,.
- 8 Lianos, M., 2019: Yellow vests and European democracy. *Eur. Soc.*, **21**(1), 1–3, doi:10.1080/14616696.2019.1570055.
- Lin, J., and D. A. Kysar, 2020: *Climate Change Litigation in the Asia Pacific*. [Lin, J. and D.A. Kysar, (eds.)]. Cambridge University Press, Cambridge, UK,.
- Liu, L.-J. et al., 2021: Combining economic recovery with climate change mitigation: A global evaluation of financial instruments. *Econ. Anal. Policy*, **72**, 438–453, doi:10.1016/j.eap.2021.09.009.
- Liu, L., T. Wu, and Y. Huang, 2017: An equity-based framework for defining national responsibilities in global climate change mitigation. *Clim. Dev.*, **9**(2) 152–163, doi:10.1080/17565529.2015.1085358.
- Liu, Z. et al., 2020: Near-real-time monitoring of global CO2 emissions reveals the effects of the COVID-19 pandemic. *Nat. Commun.*, **11**(1), 1–12 doi:10.1038/s41467-020-18922-7.
- Llavador, H., J. E. Roemer, and J. Silvestre, 2015: *Sustainability for a Warming Planet*. Harvard University Press, Cambridge, MA,.
- Lo, A. Y., 2010: Active conflict or passive coherence? The political economy of climate change in China. *Env. Polit.*, **19**(6), 1012–1017, doi:10.1080/09644016.2010.518689.
- Lo, K., and V. Castán Broto, 2019 Co-benefits, contradictions, and multi-level governance of low-carbon experimentation: Leveraging solar energy for sustainable development in China. *Glob. Environ. Chang.*, 59, 101993, doi:10.1016/j.gloenvcha.2019.101993.
- Lohmann, L., 2017: Toward a Political Economy of Neoliberal Climate Science. In: *The Routledge Handbook of the Political Economy of Science*, Routledge, Abingdon-on-Thames, UK, pp. 305–316.
- Lohmann, L., 2019: Neoliberalism, law and nature. In: *Research Handbook on Law, Environment and the Global South*, Edward Elgar Publishing, Cheltenham, UK, pp. 32–63.
- Lontzek, T. S., Y. Cai, K. L. Judd, and T. M. Lenton, 2015: Stochastic integrated assessment of climate tipping points indicates the need for strict climate policy. *Nat. Clim. Chang.*, **5**(5), 441–444, doi:10.1038/nclimate2570.
- Loorbach, D , 2010: Transition Management for Sustainable Development: A Prescriptive, Complexity Based Governance Framework. *Governance*, **23**(1), 161–183, doi:https://doi.org/10.1111/j.1468-0491.2009.01471.x.
- 38 Lu, S., X. Bai, X. Zhang, W. Li, and Y. Tang, 2019: The impact of climate change on the sustainable development of regional economy. *J. Clean. Prod.*, **233**, 1387–1395, doi:10.1016/j.jclepro.2019.06.074.
- Maestre-Andrés, S., S. Drews, and J. van den Bergh, 2019: Perceived fairness and public acceptability of carbon pricing: a review of the literature. *Clim. Policy*, **19**(9), 1186–1204, doi:10.1080/14693062.2019.1639490.
- 44 Mainali, B., J. Luukkanen, S. Silveira, and J. Kaivo-oja, 2018: Evaluating Synergies and Trade-Offs

- 1 among Sustainable Development Goals (SDGs): Explorative Analyses of Development Paths in 2 South Asia and Sub-Saharan Africa. Sustainability, 10(3), 815, doi:10.3390/su10030815.
- 3 Majone, G., 1975: On the notion of political feasibility. Eur. J. Polit. Res., 3(3), 259-274, 4 doi:10.1111/j.1475-6765.1975.tb00780.x.
- 5 Makomere, R., and K. Liti Mbeva, 2018: Squaring the Circle: Development Prospects Within the Paris 6 Agreement. Carbon Clim. Law Rev., 12(1), 31–40, doi:10.21552/cclr/2018/1/7.
- 7 Malik, A., and J. Lan, 2016: The role of outsourcing in driving global carbon emissions. Econ. Syst. 8 Res., 28(2), 168–182, doi:10.1080/09535314.2016.1172475.
- 9 Malik, A., D. McBain, T. O. Wiedmann, M. Lenzen, and J. Murray, 2019: Advancements in Input-10 Output Models and Indicators for Consumption-Based Accounting. J. Ind. Ecol., 23(2), 300-312, 11 doi:10.1111/jiec.12771.
- 12 Malm, A., 2015: Exploding in the Air: Beyond the Carbon Trail of Neoliberal Globalisation. In: 13 Polarising Development: Alternatives to Neoliberalism and the Crisis [Pradella, L. and T. Marois, 14 (eds.)], Pluto Press, London, UK, pp. 108–118.
- 15 Malm, A., 2016: Fossil Capital: The Rise of Steam Power and the Ro ts of Global Warming. [Empson, M., (ed.)]. Verso Books, London, UK,. 16
- Mangat, R., S. Dalby, and M. Paterson, 2018: Divestment discourse: war, justice morality and money. 17 Env. Polit., 27(2), 187–208, doi:10.1080/09644016 2017.1413725. 18
- 19 Marchau, V. A. W. J., R. J. Lempert, W. E. Walker, P. J. T. M. Bloemen, and S. W. Popper, 2019: 20 Decision Making under Deep Uncertainty. Springer International Publishing,.
- Marcu, A., 2017: Article 6 of the Paris Agreement: Reflections on Party Submissions before Marrakech. 21 22 International Centre for Trade and Sustainable Development (ICTSD), Geneva, Switzerland,.
- 23 Markkanen, S., and A. Anger-Kraavi, 2019: Social impacts of climate change mitigation policies and 24 their implications for Clim. **19**(7), 827-844, inequality. Policy, 25 doi:10.1080/14693062.2019.1596873.
- 26 Marmot, M., and R. Bell, 2018: The Sustainable Development Goals and Health Equity. Epidemiology, 27 **29**(1), 5–7, doi:10.1097/EDE.0000000000000773.
- 28 Marquardt, J., 2017: Conceptualizing power in multi-level climate governance. J. Clean. Prod., 154, 29 167–175, doi:10.1016/j.jclepro.2017.03.176.
- Marshall, G., 2014: Don't even think about it: why our brains are wired to ignore climate change. 30 31 Bloomsbury Publishing, London, UK, 260 pp.
- 32 Martinez G. S et al., 2019: Delegation size and equity in climate negotiations: An exploration of key issues Carbon Manag, 10(4), 431–435, doi:10.1080/17583004.2019.1630243. 33
- 34 Matthews, N. E., L Stamford, and P. Shapira, 2019: Aligning sustainability assessment with 35 responsible research and innovation: Towards a framework for Constructive Sustainability 36 Assessment. Sustain. Prod. Consum., 20, 58–73, doi:10.1016/j.spc.2019.05.002.
- 37 Mazzucato, M., 2013: Financing innovation: creative destruction vs. destructive creation. Ind. Corp. 38 Chang., 22(4), 851–867, doi:10.1093/icc/dtt025.
- 39 McCauley, D., and R. Heffron, 2018: Just transition: Integrating climate, energy and environmental justice. Energy Policy, 119, 1–7, doi:10.1016/j.enpol.2018.04.014. 40
- McCrary, J., and H. Royer, 2011: The Effect of Female Education on Fertility and Infant Health: 41
- 42 Evidence from School Entry Policies Using Exact Date of Birth. Am. Econ. Rev., 101(1), 158-43
- 195, doi:10.1257/aer.101.1.158.
- 44 McGlade, C., and P. Ekins, 2015: The geographical distribution of fossil fuels unused when limiting 1-89 Total pages: 106

- 1 global warming to 2°C. *Nature*, **517**(7533), 187–190, doi:10.1038/nature14016.
- McRae, S., and R. Meeks, 2016: *Price perception and electricity demand with nonlinear tariffs.*, Ann Arbor, MI,.
- 4 Mead, L., 2015: UNFCCC's NAZCA Portal Features Over 500 City Actions. SGD Knowl. Hub,.
- Meckling, J., 2018: The developmental state in global regulation: Economic change and climate policy. *Eur. J. Int. Relations*, **24**(1), 58–81, doi:10.1177/1354066117700966.
- Meckling, J., 2019: Governing renewables: Policy feedback in a global energy transition. *Environ. Plan. C Polit. Sp.*, **37**(2), 317–338, doi:10.1177/2399654418777765.
- 9 Meckling, J., and J. Nahm, 2018: When do states disrupt industries? Electric cars and the politics of innovation. *Rev. Int. Polit. Econ.*, **25**(4), 505–529, doi:10.1080/09692290.2018.1434810.
- 11 Meckling, J., T. Sterner, and G. Wagner, 2017: Policy sequencing toward decarbonization. *Nat. Energy*, 12 **2**(12), 918–922, doi:10.1038/s41560-017-0025-8.
- Mehling, M. A., H. Van Asselt, K. Das, S. Droege, and C. Verkuijl, 2019: Designing Border Carbon Adjustments for Enhanced Climate Action. *Am. J. Int. Law*, **113**(3), 433–481, doi:10.1017/ajil.2019.22.
- Meng, J. et al., 2018: The rise of South-South trade and its effect on global CO2 emissions. *Nat. Commun.*, **9**(1), doi:10.1038/s41467-018-04337-y.
- Meng, K. C., and A. Rode, 2019: The Social Cost of Lobbying over Climate Policy. *Nat. Clim. Chang.*,
   9(6), 472–476, doi:10.1038/s41558-019-0489-6.
- Mercure, J. F. et al., 2021: Risk-opportunity analysis for transfo mative policy design and appraisal. Glob. Environ. Chang., **70**, 102359, doi:10.1016/J.GLOENVCHA.2021.102359.
- Metcalf, G. E., 2009: Market-based Policy Options to Control U S. Greenhouse Gas Emissions. *J. Econ. Perspect.*, **23**(2), 5–27, doi:10.1257/jep.23.2.5.
- Michaelowa, A., M. Allen, and F. Sha. 2018: Policy Instruments for Limiting Global Temperature Rise to 1.5C Can Humanity Rise to the Challenge? *Clim. Policy*, **18**(3), 275–286, doi:10.1080/14693062.2018.1426977.
- Michaelowa, K., and A. Michaelowa, 2017: Transnational Climate Governance Initiatives: Designed for Effective Climate Change Mitigation? *Int. Interact.*, **43**(1), 129–155, doi:10.1080/03050629.2017 1256110.
- Michelsen, G., M. Adomßent, P Martens, and M. von Hauff, 2016: Sustainable Development –
   Background and Cont xt. In: Sustainability Science, Springer Netherlands, Heidelberg, Germany,
   pp. 5–29
- Mildenberger, M., 2020: Carbon Captured: How Business and Labor Control Climate Politics. MIT P ess, Cambridge MA,.
- Milkoreit, M., 2017: Imaginary politics: Climate change and making the future. *Elem Sci Anth*, **5**(0), 62, doi:10.1525/elementa.249.
- 37 Milkoreit, M., and K. Haapala, 2019: The global stocktake: design lessons for a new review and 38 ambition mechanism in the international climate regime. *Int. Environ. Agreements Polit. Law* 39 *Econ.*, **19**(1), 89–106, doi:10.1007/s10784-018-9425-x.
- Millar, H., E. Bourgeois, S. Bernstein, and M. Hoffmann, 2020: Self-reinforcing and self-undermining feedbacks in subnational climate policy implementation. *Env. Polit.*, **0**(0), 1–20, doi:10.1080/09644016.2020.1825302.
- 43 Minsky, H. P., 1986: Stabilizing an unstable economy. Yale University Press, New Haven, CT,.

- 1 Mitchell, T., and S. Maxwell, 2010: Defining climate compatible development., London, UK, 1–6 pp.
- Monasterolo, I., 2017: A climate stress-test of financial institutions. *Green Finance Research Advances*,
   Vienna, Austria, Vienna University of Economics and Business.
- Moore, F. C., U. Baldos, T. Hertel, and D. Diaz, 2017: New science of climate change impacts on agriculture implies higher social cost of carbon. *Nat. Commun.*, **8**(1), 1607, doi:10.1038/s41467-017-01792-x.
- Moore, G. F. et al., 2019: From complex social interventions to interventions in complex social systems:

  Future directions and unresolved questions for intervention development and evaluation.

  Evaluation, 25(1), 23–45, doi:10.1177/1356389018803219.
- 10 Mora, C. et al., 2018: Bitcoin emissions alone could push global warming above 2°C. *Nat. Clim.* 11 *Chang.*, **8**(11), 931–933, doi:10.1038/s41558-018-0321-8.
- Mori, A. S., K. P. Lertzman, and L. Gustafsson, 2017: Biodiversity and ecosystem services in forest ecosystems: a research agenda for applied forest ecology. *J. Appl. Ecol.*, **54**(1), 12–27, doi:10.1111/1365-2664.12669.
- Moss, R. et al., 2016: *Understanding dynamics and resilience in c mplex interdependent systems*., Washington D.C., https://www.globalchange.gov/browse/reports/understanding-dynamics-and-resilience-complex-interdependent-systems.
- Mugambiwa, S. S., and H. M. Tirivangasi, 2017: Climate change: A threat towards achieving "sustainable development goal number two" (end hunger, achieve food security and improved nutrition and promote sustainable agriculture) in South Africa. *Jamba J Disaster Risk Stud.*, **9**(1), doi:10.4102/jamba.v9i1.350.
- Mulugetta, Y., and F. Urban, 2010: Deliberating on low carb n development. *Energy Policy*, 38(12),
   7546–7549, doi:10.1016/j.enpol.2010 05.049.
- Myhre, G., C. E. L. Myhre, B. H. Samset, and T. Storelvmo, 2013: Aerosols and their Relation to Global Climate and Climate Sensitivity. *Nat Educ. Knowl.*, **4**(7).
- Mylan, J., 2018: Sustainable Con umption in Everyday Life: A Qualitative Study of UK Consumer Experiences of Meat Reduction. *Sustainability*, **10**(7), 2307, doi:10.3390/su10072307.
- Nabi, R. L., A. Gustafson, and R. Jensen, 2018: Framing Climate Change: Exploring the Role of Emotion in Generating Advocacy Behavior. *Sci. Commun.*, **40**(4), 442–468, doi:10.1177/1075547018776019.
- Naegele, H., and A. Zaklan, 2019: Does the EU ETS cause carbon leakage in European manufacturing? *J. Environ Econ. Manage*, **93**, 125–147, doi:10.1016/j.jeem.2018.11.004.
- Najam, A, 2005: Developing Countries and Global Environmental Governance: From Contestation to Participation to Engagement. *Int. Environ. Agreements Polit. Law Econ.*, **5**(3), 303–321, doi:10.1007/s10784 005-3807-6.
- Nakicenovic, N. et al., 2000: *Emissions scenarios special report of the Intergovernmental Panel on Climate Change*. Cambridge University Press, Cambridge, UK,.
- Nash, N. et al., 2017: Climate-relevant behavioral spillover and the potential contribution of social practice theory. *Wiley Interdiscip. Rev. Clim. Chang.*, **8**(6), doi:10.1002/wcc.481.
- Nash, S. L., and R. Steurer, 2019: Taking stock of Climate Change Acts in Europe: living policy processes or symbolic gestures? *Clim. Policy*, **19**(8), 1052–1065, doi:10.1080/14693062.2019.1623164.
- Nasiritousi, N., and K. Bäckstrand, 2019: *International Climate Politics in the post-Paris era.*, Stockholm, Sweden, 1–19 pp.

- National Academies of Sciences, 2021: *Reflecting Sunlight*. National Academies Press, Washington, D.C., USA,.
- Nelson, R. R., and S. G. Winter, 1982: *An Evolutionary Theory of Economic Change*. Harvard University Press, Cambridge, USA,.
- Nesshöver, C. et al., 2017: The science, policy and practice of nature-based solutions: An interdisciplinary perspective. *Sci. Total Environ.*, **579**, 1215–1227, doi:10.1016/j.scitotenv.2016.11.106.
- 8 Netra, C. et al., 2018: Governing solar radiation management., Washington DC, USA,.
- Neuteleers, S., and B. Engelen, 2015: Talking money: How market-based valuation can undermine environmental protection. *Ecol. Econ.*, **117**, 253–260, doi:10.1016/j.ecolecon.2014.06.022.
- Neville, K. J., J. Cook, J. Baka, K. Bakker, and E. S. Weinthal, 2019: Can shareholder advocacy shape energy governance? The case of the US antifracking movement. *Rev. Int. Polit. Econ.*, **26**(1), 104–133, doi:10.1080/09692290.2018.1488757.
- Newbery, D., 2018: Evaluating the case for supporting renewable electricity. *Energy Policy*, **120**, 684–696, doi:10.1016/j.enpol.2018.05.029.
- Newell, P., and M. Paterson, 1998: A climate for business: global warming, the st te and capital. *Rev. Int. Polit. Econ.*, **5**(4), 679–703, doi:10.1080/096922998347426.
- Newell, P., and M. Paterson, 2010: *Climate Capitalism Global Warming and the Transformation of the Global Economy*. Cambridge University Press, Cambrudge UK,
- Newell, P., and D. Mulvaney, 2013: The political economy of the "just transition.", *Geogr. J.*, **179**(2), 132–140 doi:10.1111/geoj.12008.
- Newell, P., and O. Taylor, 2018: Contested landscapes: the glob 1 political economy of climate-smart agriculture. *J. Peasant Stud.*, **45**(1), 108–129, doi:10.1080/03066150.2017.1324426.
- Newell, P., M. Paterson, and M. Cr ig, 2020: The Politics of Green Transformations: An Introduction to the Special Section. *New Polit. Econ.*, , 1–4, do :10.1080/13563467.2020.1810215.
- Newman, P., 2020: COVID, CITIES and CLIMATE: Historical Precedents and Potential Transitions for the New Economy. *Urban Sci.*, **4**(3), 32, doi:10.3390/urbansci4030032.
- Newman, P., T. Beatley, and H. Boyer, 2017: *Resilient Cities*. Island Press/Center for Resource Economics, Washington DC USA 1–253 pp.
- NGFS, 2020: *Climate Scenarios for central banks and supervisors*. , Paris, France, https://www.ngfs.net/en/n fs-climate-scenarios-central-banks-and-supervisors.
- Nikas, A., H. Doukas, and A. Papandreou, 2019: A Detailed Overview and Consistent Classification of Climate-Economy Models. In: *Understanding Risks and Uncertainties in Energy and Climate Policy: Multidiscipl nary Methods and Tools for a Low Carbon Society* [Doukas, H., A. Flamos, and J. Lieu, (eds.)], Springer International Publishing, Cham, pp. 1–54.
- Nikas, A. et al., 2020: The desirability of transitions in demand: Incorporating behavioural and societal transformations into energy modelling. *Energy Res. Soc. Sci.*, **70**, 101780, doi:10.1016/j.erss.2020.101780.
- Nikoleris, A., J. Stripple, and P. Tenngart, 2017: Narrating climate futures: shared socioeconomic pathways and literary fiction. *Clim. Change*, **143**(3–4), 307–319, doi:10.1007/s10584-017-2020-2.
- Nordhaus, W., 2007: Critical assumptions in the stern review on climate change. *Science*, **317**(5835), 201–202, doi:10.1126/science.1137316.
- Nordhaus, W., 2008: A Question of Balance. Yale University Press, New Haven, CT,.

- Nordhaus, W. D., 1992: An optimal transition path for controlling greenhouse gases. *Science*, doi:10.1126/science.258.5086.1315.
- Norgaard, K. M., 2011: Living in Denial: Climate Change, Emotions, and Everyday Life. 1st ed. MIT Press, Cambridge MA,.
- Nunan, F., 2017: *Making Climate Compatible Development Happen*. 1st ed. [Nunan, F., (ed.)]. Routledge, Abingdon-on-Thames, UK,.
- O'Hara, P. A., 2009: Political economy of climate change, ecological destruction and uneven development. *Ecol. Econ.*, **69**(2), 223–234, doi:https://doi.org/10.1016/j.ecolecon.2009.09.015.
- O'Neill, B. C. et al., 2014: A new scenario framework for climate change research: the concept of shared socioeconomic pathways. *Clim. Change*, **122**(3), 387–400, doi:10.1007/s10584-013-0905-11
- Obergassel, W., L. Hermwille, and S. Oberthür, 2020: Harnessing international climate governance to drive a sustainable recovery from the COVID-19 pandemic. *Clim. Policy*, , 1–9, doi:10.1080/14693062.2020.1835603.
- Ojekunle, Z. O. et al., 2015: Global Climate Change: The Empirical Study of the Sensitivity Model in China's Sustainable Development, Part 2. *Energy Sources Part A Recover Util. Environ. Eff.*, 37(8), 861–869, doi:10.1080/15567036.2013.840695.
- Okereke, C., 2017: A six-component model for assessing procedural fairness in the Intergovernmental Panel on Climate Change (IPCC). *Clim. Change*, **145**(3–4), 509–522, doi:10.1007/s10584-017-2106-x.
- Okereke, C., 2018: Equity and Justice in Polycentric Climate Governance. In: *Governing Climate Change*, Cambridge University Press, Cambridge, UK, pp. 320–337.
- Okereke, C., and D. Russel, 2010: Regulatory Pressure and Competitive Dynamics: Carbon Management Strategies of UK Energy-Intensive Companies. *Calif. Manage. Rev.*, **52**(4), 100–124, doi:10.1525/cmr.2010.524.100
- Okereke, C., and T. G. Ehresman 2015: International environmental justice and the quest for a green global economy: introduction to special issue. *Int. Environ. Agreements Polit. Law Econ.*, **15**(1), 5–11, doi:10.1007/s10784 014-9264-3.
- Okereke, C., and P Coventry, 2016: Climate justice and the international regime: before, during, and after Paris. *Wiley Interdiscip Rev. Clim. Chang.*, **7**(6), 834–851, doi:10.1002/wcc.419.
- Okereke, C., and A. B. S. Massaquoi, 2017: Climate change, environment and development. In: *Introduction to International Development: Approaches, Actors and Issues* [Haslam, P., J. Schafer, and P. Beaudet., (eds.)], Oxford University Press, Oxford UK.
- Okereke C., H. Bulkeley, and H. Schroeder, 2009: Conceptualizing climate governance beyond the international regime. *Glob. Environ. Polit.*, **9**(1), doi:10.1162/glep.2009.9.1.58.
- Okereke, C. et al., 2019: Governing green industrialisation in Africa: Assessing key parameters for a sustainable socio-technical transition in the context of Ethiopia. *World Dev.*, **115**, 279–290, doi:10.1016/j.worlddev.2018.11.019.
- Onder, H., 2012: What does trade have to do with climate change? *VOX CEPR Policy Portal*,. https://voxeu.org/article/what-does-trade-have-do-climate-change.
- Osili, U. O., and B. T. Long, 2008: Does female schooling reduce fertility? Evidence from Nigeria. *J. Dev. Econ.*, **87**(1), 57–75, doi:10.1016/j.jdeveco.2007.10.003.
- Page, B., G. Turan, and A. Zapantis, 2019: *Global Status of CCS 2019*., Docklands, Australia, https://www.globalccsinstitute.com/wp-
- 45 content/uploads/2019/12/GCC\_GLOBAL\_STATUS\_REPORT\_2019.pdf.

- Pan, X., F. Teng, Y. Ha, and G. Wang, 2014: Equitable Access to Sustainable Development: Based on the comparative study of carbon emission rights allocation schemes. *Appl. Energy*, **130**, 632–640, doi:10.1016/j.apenergy.2014.03.072.
- Parker, C. F., C. Karlsson, and M. Hjerpe, 2017: Assessing the European Union's global climate change leadership: from Copenhagen to the Paris Agreement. *J. Eur. Integr.*, **39**(2), 239–252, doi:10.1080/07036337.2016.1275608.
- Parrique, T. et al., 2019: Decoupling Debunked: Evidence and arguments against green growth as a sole strategy for sustainability., Brussels, Belgium,.
- Paterson, M., 2021: Climate change and international political economy: between collapse and transformation. *Rev. Int. Polit. Econ.*, **28**(2), 394–405, doi:10.1080/09692290.2020.1830829.
- Paterson, M., and X. P-Laberge, 2018: Political economies of climate change. *WIREs Clim. Chang.*, 9(2), e506, doi:10.1002/wcc.506.
- Patterson, J. J. et al., 2018: Political feasibility of 1.5°C societal transformations: the role of social justice. *Curr. Opin. Environ. Sustain.*, **31**, 1–9, doi:10.1016/j.cosust.2017.11.002.
- Pearse, R., 2017: *Pricing Carbon in Australia: Contestation, the Sta e and Market Failure*. Routledge, Abingdon-on-Thames, UK,.
- Peel, J., and H. Osofksy, 2020: Climate Change Litigation. Annu Rev. Law Soc. Sci., 16, 8.1----8.18.
- Pelling, M., and D. Manuel-Navarrete, 2011: From Resilience to Transformation: the Adaptive Cycle in Two Mexican Urban Centers. *Ecol. Soc.*, **16**(2).
- 20 Perez, C., 2001: Technological Revolutions and Financial Capital. Edward Elgar, Cheltenham, UK,.
- Peters, G. P., J. C. Minx, C. L. Weber, and O Edenhofer, 2011: Growth in emission transfers via international trade from 1990 to 2008. *Proc. Natl. Acad. Sci.*, **108**(21), 8903–8908, doi:10.1073/pnas.1006388108.
- Peters, G. P., R. M. Andrew, S. Solomon, and P. Friedlingstein, 2015: Measuring a fair and ambitious climate agreement using cumulative emissions. *Environ. Res. Lett.*, **10**(10), doi:10.1088/1748-9326/10/105004.
- Pettenger, M. E., 2016: *The Social Construction of Climate Change*. [Pettenger, M.E., (ed.)]. Routledge,
   Abingdon-on-Thames, UK,.
- Pezzey, J. C. V, 2018: *High unknowability of climate damage valuation means the social cost of carbon will always be disputed.*, Canberra, Australia,.
- Pickering J, F Jotzo, and P. J Wood, 2015: Sharing the Global Climate Finance Effort Fairly with Limited Coordination. *Glob. Environ. Polit.*, **15**(4), 39–62, doi:10.1162/GLEP\_a\_00325.
- Pickering J., J. S. McGee, T. Stephens, and S. I. Karlsson-Vinkhuyzen, 2018: The impact of the US r treat from the Paris Agreement: Kyoto revisited? *Clim. Policy*, **18**(7), 818–827, doi:10.1080/14693062.2017.1412934.
- Piggot, G., 2018: The influence of social movements on policies that constrain fossil fuel supply. *Clim. Policy*, **18**(7), 942–954, doi:10.1080/14693062.2017.1394255.
- Pindyck, R. S., 2013: Climate change policy: What do the models tell us? *J. Econ. Lit.*, **51**(3), 860–872, doi:10.1257/jel.51.3.860.
- Piñero, P., M. Bruckner, H. Wieland, E. Pongrácz, and S. Giljum, 2019: The raw material basis of global value chains: allocating environmental responsibility based on value generation. *Econ. Syst. Res.*, **31**(2), 206–227, doi:10.1080/09535314.2018.1536038.
- Plumwood, V., 2004: Gender, Eco-Feminism and the Environment. In: *Controversies in Environmental Sociology* [White, R., (ed.)], Cambridge University Press, Cambridge, pp. 43–60.

- Pollitt, H., R. Lewney, B. Kiss-Dobronyi, and X. Lin, 2021: Modelling the economic effects of COVID-
- 2 19 and possible green recovery plans: a post-Keynesian approach. *Clim. Policy*, , 1–15, doi:10.1080/14693062.2021.1965525.
- 4 Polman, P., 2015: On the Business of Climate Change. Fletcher Forum World Aff., 39(2).
- 5 Poortinga, W. et al., 2018: European Attitudes to Climate Change and Energy: Topline Results from
- 6 Round 8 of the European Social Survey. , London, https://www.europeansocialsurvey.org/docs/findings/ESS8\_toplines\_issue\_9\_climatechange.pdf
- 8 .
- Popp, A. et al., 2017: Land-use futures in the shared socio-economic pathways. *Glob. Environ. Chang.*, **42**, 331–345, doi:10.1016/j.gloenvcha.2016.10.002.
- Pottier, A., J.-C. Hourcade, and E. Espagne, 2014: Modelling the redirection of technical change: The pitfalls of incorporeal visions of the economy. *Energy Econ.*, **42**, 213–218, doi:10.1016/j.eneco.2013.12.003.
- Povitkina, M., 2018: The limits of democracy in tackling climate change. *Env. Polit.*, **27**(3), 411–432, doi:10.1080/09644016.2018.1444723.
- Pradhan, P., L. Costa, D. Rybski, W. Lucht, and J. P. Kropp, 2017: A Systematic Study of Sustainable
  Development Goal (SDG) Interactions. *Earth's Futur.*, **5**(11) 1169–1179,
  doi:10.1002/2017EF000632.
- 19 Prados de la Escosura, L., 2015: World Human Development: 1870-2007. *Rev. Income Wealth*, **61**(2), 20 220–247, doi:10.1111/roiw.12104.
- Prinn, R. G., J. M. Reilly, V. J. Karplus, and J. Jenkins 2017: The MIT Joint Program on the Science
   and Policy of Global Carbon Pricing under Poli ical Con train s: Insights for Accelerating Clean
   Energy Transitions. http://globalchange.mit.edu.
- Purdon, M., 2017: Neoclassical realism and international climate change politics: moral imperative and political constraint in international climate finance. *J. Int. Relations Dev.*, **20**(2), 263–300, doi:10.1057/jird.2013.5.
- Quilcaille, Y., T. Gasser, P Ciais, F Lecocq, and M. Obersteiner, 2019: Carbon budgets based on new
   climate projections of the SSP scenarios and observations. *European Geosciences Union (EGU) General Assembly 2019*, Vol. 21 of, Vienna, Austria http://pure.iiasa.ac.at/id/eprint/15835/.
- Rabe, B. G., 2018 Can we price carbon? MIT Press, Cambridge MA,.
- Rajamani, L., 2016: The 2015 Paris Agreement: Interplay Between Hard, Soft and Non-Obligations: Table 1. *J Environ. Law*, **28**(2), 337–358, doi:10.1093/jel/eqw015.
- Ramos-Mejía, M., M. L. Franco-Garcia, and J. M. Jauregui-Becker, 2018: Sustainability transitions in the developing world Challenges of socio-technical transformations unfolding in contexts of poverty. *Environ Sci. Policy*, **84**, 217–223, doi:10.1016/j.envsci.2017.03.010.
- Ransan-Cooper, H., S. A. Ercan, and S. Duus, 2018: When anger meets joy: how emotions mobilise and sustain the anti-coal seam gas movement in regional Australia. *Soc. Mov. Stud.*, **17**(6), 635–657, doi:10.1080/14742837.2018.1515624.
- Rao, N., E. T. Lawson, W. N. Raditloaneng, D. Solomon, and M. N. Angula, 2019: Gendered vulnerabilities to climate change: insights from the semi-arid regions of Africa and Asia. *Clim. Dev.*, **11**(1), 14–26, doi:10.1080/17565529.2017.1372266.
- Raupach, M. R. et al., 2014: Sharing a quota on cumulative carbon emissions. *Nat. Clim. Chang.*, **4**(10), 873–879, doi:10.1038/nclimate2384.
- 44 Raustiala, K., and D. G. Victor, 2004: The Regime Complex for Plant Genetic Resources. *Int. Organ.*, 45 **58**(02), doi:10.1017/S0020818304582036.

- 1 Raworth, K., 2018: *Doughnut Economics: Seven Ways to Think Like a 21st-Century Economist*. Chelsea Green Publishing, Chelsea, USA,..
- Raymond, L., 2020: Carbon Pricing and Economic Populism: The Case of Ontario. *Clim. Policy*, **20**(9), 1127–1140, doi:10.1080/14693062.2020.1782824.
- Rayner, S., 2012: Uncomfortable knowledge: The social construction of ignorance in science and environmental policy discourses. *Econ. Soc.*, **41**(1), 107–125, doi:10.1080/03085147.2011.637335.
- Raza, M. Q., and A. Khosravi, 2015: A review on artificial intelligence based load demand forecasting techniques for smart grid and buildings. *Renew. Sustain. Energy Rev.*, **50**, 1352–1372, doi:10.1016/j.rser.2015.04.065.
- Realmonte, G. et al., 2019: An inter-model assessment of the role of direct air capture in deep mitigation pathways. *Nat. Commun.*, **10**(1), 3277, doi:10.1038/s41467-019-10842-5.
- Reckien, D. et al., 2017: Climate change, equity and the Sustainable Development Goals: an urban perspective. *Environ. Urban.*, **29**(1), 159–182, doi:10.1177/0956247816677778.
- Reilly, J. M., Y.-H. H. Chen, and H. D. Jacoby, 2021: The COVID 19 effect on the Paris agreement. *Humanit. Soc. Sci. Commun.*, **8**(1), 16, doi:10.1057/s41599 020-00698-2.
- Reisinger, A. et al., 2020: The concept of risk in the IPCC Sixth Assessment Report: a summary of cross-Working Group discussions., Geneva, Switzerland.
- Rennkamp, B., 2019: Power, coalitions and institutional change in South African climate policy. *Clim. Policy*, **19**(6), 756–770, doi:10.1080/14693062 2019 1591936.
- Ricke, K., L. Drouet, K. Caldeira, and M. Tavoni, 2018: Country-level social cost of carbon. *Nat. Clim. Chang.*, 8(10), 895–900, doi:10.1038/s41558-018-0282-y.
- Rietig, K., and T. Laing, 2017: Policy Stability in Climate Governance: The case of the United Kingdom. *Environ. Policy Gov.*, **27**(6), 575–587, doi 10.1002/eet.1762.
- Ringler, C., A. Bhaduri, and R. Lawford 2013: The nexus across water, energy, land and food (WELF): potential for improved res urce use eff ciency? *Curr. Opin. Environ. Sustain.*, **5**(6), 617–624, doi:10.1016/j.cosust.2013.11.002.
- Rip, A., and R. Kemp, 1998: Technological change. In: *Human choice and climate change*, Battelle Press, Colombus Ohio, pp. 327–399.
- Roberts, C., and F W. Geel, 2019a: Conditions and intervention strategies for the deliberate accelera ion of socio-technical transitions: lessons from a comparative multi-level analysis of two historical case studies in Dutch and Danish heating. *Technol. Anal. Strateg. Manag.*, **7325**, doi:10.1080/09537325,2019.1584286.
- Roberts, C., and F. W Geels, 2019b: Conditions for politically accelerated transitions: Historical institutionalism, the multi-level perspective, and two historical case studies in transport and agriculture *Technol. Forecast. Soc. Change*, **140**, 221–240, doi:10.1016/j.techfore.2018.11.019.
- Roberts, C. et al, 2018: The politics of accelerating low-carbon transitions: Towards a new research agenda. *Energy Res. Soc. Sci.*, **44**, 304–311, doi:10.1016/j.erss.2018.06.001.
- Roberts, J. T. et al., 2020: Four agendas for research and policy on emissions mitigation and well-being. 40 *Glob. Sustain.*, **3**, e3, doi:10.1017/sus.2019.25.
- 41 Robinson, M., and T. Shine, 2018: Achieving a climate justice pathway to 1.5 °C. *Nat. Clim. Chang.*, 42 **8**(7), 564–569, doi:10.1038/s41558-018-0189-7.
- Robiou du Pont, Y. et al., 2017: Equitable mitigation to achieve the Paris Agreement goals. *Nat. Clim. Chang.*, 7(1), 38–43, doi:10.1038/nclimate3186.

- Rochedo, P. R. R. et al., 2021: Is Green Recovery Enough? Analysing the Impacts of Post-COVID-19 Economic Packages. *Energies*, **14**(17), 5567, doi:10.3390/en14175567.
- Roger, C., T. Hale, and L. Andonova, 2017: The Comparative Politics of Transnational Climate Governance. *Int. Interact.*, **43**(1), 1–25, doi:10.1080/03050629.2017.1252248.
- Romanello, M. et al., 2021: The 2021 report of the Lancet Countdown on health and climate change: code red for a healthy future. *Lancet*, **398**(10311), 1619–1662, doi:10.1016/S0140-6736(21)01787-6.
- 8 Romer, P. M., 1986: Increasing Returns and Long-Run Growth. *J. Polit. Econ.*, **94**(5), 1002–1037, doi:10.1086/261420.
- Rosembloom, D., and J. Markard, 2020: A COVID-19 recovery for climate. *Science.*, **368**(6490), 2019–2020, doi:10.1126/science.abc4887.
- Rosen, R. A., and E. Guenther, 2015: The economics of mitigating climate change: What can we know? *Technol. Forecast. Soc. Change*, **91**, 93–106, doi:10.1016/J.TECHFORE.2014.01.013.
- Rosenbloom, D., B. Haley, and J. Meadowcroft, 2018: Critical choices and the politics of decarbonization pathways: Exploring branching points surro nding low-carbon transitions in Canadian electricity systems. *Energy Res. Soc. Sci.*, **37**, 22–36, doi:10.1016/j.erss.2017.09.022.
- Rosendahl, K. E., and D. R. Rubiano, 2019: How Effective is Lithium Recycling as a Remedy for Resource Scarcity? *Environ. Resour. Econ.*, **74**(3), 985–1010, doi:10.1007/s10640-019-00356-5.
- Rosenschöld, J. M. af, J. G. Rozema, and L. A. Frye-Levine, 2014: Institutional Inertia and Climate Change: A Review of the New Institutionalist Liter ture. *WIREs Clim. Chang.*, **5**(5), 639–648, doi:10.1002/wcc.292.
- Rotmans, J., R. Kemp, and M. van Asselt, 2001: More evolution than revolution: transition management in public policy. *Foresight*, **3**(1), 15–31, doi:10.1108/14636680110803003.
- Routledge, P., A. Cumbers, and K. D. Derickson, 2018: States of just transition: Realising climate justice through and against the state *Geoforum*, **88**, 78–86, doi:10.1016/j.geoforum.2017.11.015.
- Rozenberg, J., and M. Fay, 2019 *Beyond the Gap: How Countries Can Afford the Infrastructure They Need while Protecting the Planet*. World Bank, Washington DC, 199 pp.
- Ruby, M. B., I. Walker, and H. M. W tkins, 2020: Sustainable Consumption: The Psychology of Individual Choice, Identity, and Behavior. *J. Soc. Issues*, **76**(1), 8–18, doi:10.1111/josi.12376.
- Ruger, J. P., and R. Horton, 2020: Justice and health: The Lancet–Health Equity and Policy Lab Commission. *Lancet*, **395**(10238), 1680–1681, doi:10.1016/S0140-6736(20)30928-4.
- Runhaar, H., B. Wilk, Å. Persson, C. Uittenbroek, and C. Wamsler, 2018: Mainstreaming climate adaptation: taking stock about "what works" from empirical research worldwide. *Reg. Environ. Chang.*, **18**(4), 1201–1210, doi:10.1007/s10113-017-1259-5.
- Sachs, J., G. Schmidt-Traub, C. Kroll, D. Durand-Delacre, and K. Teksoz, 2016: An SDG Index and
   Dashboards Global Report., New York, NY, https://www.sdgindex.org/reports/sdg-index-and-dashboards 2016/.
- Safarzyńska, K., 2018: Integrating behavioural economics into climate-economy models: some policy lessons. *Clim. Policy*, **18**(4), 485–498, doi:10.1080/14693062.2017.1313718.
- 40 Sarewitz, D., 2020: Unknown Knowns. Issues Sci. Technol., 37(1), 18–19.
- Saunders, H. D. et al., 2021: Energy Efficiency: What Has Research Delivered in the Last 40 Years?

  Annu. Rev. Environ. Resour., 46(1), doi:10.1146/annurev-environ-012320-084937.
- Scavenius, T. B. B., and S. Rayner, 2018: *Institutional Capacity for Climate Change Response: A New Approach to Climate Politics*. Routledge., Abingdon-on-Thames, UK, 164 pp.

- Schlosberg, D., L. B. Collins, and S. Niemeyer, 2017: Adaptation policy and community discourse: risk, vulnerability, and just transformation. *Env. Polit.*, **26**(3), 413–437, doi:10.1080/09644016.2017.1287628.
- Schreurs, M. A., 2016: The Paris Climate Agreement and the Three Largest Emitters: China, the United States, and the European Union. *Polit. Gov.*, **4**(3), 219, doi:10.17645/pag.v4i3.666.
- Schultes, A. et al., 2018: Optimal international technology cooperation for the low-carbon transformation. *Clim. Policy*, **18**(9), 1165–1176, doi:10.1080/14693062.2017.1409190.
- Schumpeter, J. A., 1934a: *The Theory of Economic Development: An Inquiry Into Profits, Credit, Interest, and the Business Cycle*. Harvard University Press, Cambridge MA,.
- Schumpeter, J. A., 1934b: *The Theory of Economic Development An inquiry into Profits, Capital, Credit, Interest and the Business Cycle*. Harvard University Press, Cambridge, USA,.
- Seto, K. C. et al., 2016: Carbon Lock-In: Types, Causes, and Policy Implications. *Annu. Rev Environ. Resour.*, **41**(1), 425–452, doi:10.1146/annurev-environ-110615-085934.
- Settele, J., J. Bishop, and S. G. Potts, 2016: Climate change impacts on pollination. *Nat. Plants*, **2**(7), 15 16092, doi:10.1038/nplants.2016.92.
- Setzer, J., and L. C. Vanhala, 2019: Climate change litigation: A review of research on courts and litigants in climate governance. *Wiley Interdiscip Rev Clim. Chang*, **10**(3), e580, doi:10.1002/WCC.580.
- Shackleton, R. T., P. Angelstam, B. van der Waal, and M. Elbakidze, 2017: Progress made in managing and valuing ecosystem services: a horizon scan of gaps in research management and governance.

  Ecosyst. Serv., 27, 232–241, doi:10.1016/j.ecoser 2016.11.020.
- 22 Shan, Y., et.al, 2020: Impacts of COVID-19 and fiscal stimuli on global emissions and the Paris Agreement. *Nat. Clim. Chang.*, **11**(3), 200–206, doi:10.1038/s41558-020-00977-5.
- Shang, C., T. Wu, G. Huang, and J. Wu, 2019: Weak sust inability is not sustainable: Socioeconomic
   and environmental assessment of Inner Mongolia for the past three decades. *Resour. Conserv. Recycl.*, 141, 243–252, doi:10.1016/j.resconrec.2018.10.032.
- Sharpe, S., and T. M. Lenton, 2021: Upward-scaling tipping cascades to meet climate goals: plausible grounds for hope *Clim. Policy*, **21** 4), 421–433, doi:10.1080/14693062.2020.1870097.
- Shemi, A., A. Magumise, S. Ndlovu, and N. Sacks, 2018: Recycling of tungsten carbide scrap metal: A review of recycling methods and future prospects. *Miner. Eng.*, **122**, 195–205, doi:10.1016/J MINENG 2018.03.036.
- Shepherd, J. G., 2009: Geoengin ering the climate: science, governance and uncertainty. , London, UK,
- Shi, L et al., 2016: Roadmap towards justice in urban climate adaptation research. *Nat. Clim. Chang.*, **6**(2), 131–137, doi:10.1038/nclimate2841.
- Shishlov, I., R. Morel, and V. Bellassen, 2016: Compliance of the Parties to the Kyoto Protocol in the first commitment period. *Clim. Policy*, **16**(6), 768–782, doi:10.1080/14693062.2016.1164658.
- 38 Shove, E., and N. Spurling, 2013: *Sustainable practices: Social theory and climate change*. Routledge, 39 Abingdon-on-Thames, UK,.
- 40 Sindico, F., 2015: Is the Paris Agreement Really Legally Binding?, Glasgow, UK,.
- Singh, H. V., R. Bocca, P. Gomez, S. Dahlke, and M. Bazilian, 2019: The energy transitions index: An analytic framework for understanding the evolving global energy system. *Energy Strateg. Rev.*,
- 43 **26**, 100382, doi:10.1016/J.ESR.2019.100382.
- Skovgaard, J., S. S. Ferrari, and Å. Knaggård, 2019: Mapping and clustering the adoption of carbon 1-98 Total pages: 106

- pricing policies: what polities price carbon and why? *Clim. Policy*, **19**(9), 1173–1185, doi:10.1080/14693062.2019.1641460.
- 3 Smajgl, A., J. Ward, and L. Pluschke, 2016: The water–food–energy Nexus Realising a new paradigm. 4 *J. Hydrol.*, **533**, 533–540, doi:10.1016/j.jhydrol.2015.12.033.
- 5 Smidfelt Rosqvist, L., and L. Winslott Hiselius, 2016: Online shopping habits and the potential for reductions in carbon dioxide emissions from passenger transport. *J. Clean. Prod.*, **131**, 163–169, doi:10.1016/j.jclepro.2016.05.054.
- 8 Smit, B. et al., 2001: Adaptation to Climate Change in the Context of Sustainable Development and Equity. In: *Climate Change 2001: Impacts, Adaptation, and Vulnerability*, Cambridge University Press, Cambridge UK, pp. 877–912.
- Smith, Jackie and Patterson, J., 2018: Global Climate Justice Activism: "The New Protagonists" and their Projects for a Just Transition. In: *Ecologically Unequal Exchange: Environmental Injustice in Comparative and Historical Perspective* [Frey, R. Scott; Gellert, Paul K.; Dahms, H F., (ed.)], Palgrave Macmillan, New York, pp. 245–272.
- Song, M., S. Zhu, J. Wang, and J. Zhao, 2020: Share green growth: Regional evaluation of green output performance in China. *Int. J. Prod. Econ.*, **219**, 152–163, doi:10.1016/j.ijpe.2019.05.012.
- Sorman, A. H., E. Turhan, and M. Rosas-Casals, 2020: Democratizing energy, energizing democracy:
  Central dimensions surfacing in the debate. *Front. Energy Res.*, **8**, 279.
- Sovacool, B. K., B.-O. Linnér, and M. E. Goodsite, 2015: The political economy of climate adaptation. Nat. Clim. Chang., **5**(7), 616, doi:10.1038/nclimate2665.
- Sovacool, B. K., A. Hook, M. Martiskainen, and L. B. ker, 2019: Th. whole systems energy injustice of four European low-carbon transition. *Glob E viron. Chang.*, **58**, 101958, doi:10.1016/j.gloenvcha.2019.101958
- Spence, A., W. Poortinga, and N. Pidgeon, 2012: The Psychological Distance of Climate Change. *Risk Anal.*, 32(6), 957–972, doi:10.1111/j 1539-6924 2011.01695.x.
- Spijkers, O., 2018: Intergenerational Equity and the Sustainable Development Goals. *Sustainability*, **10**(11), 3836, doi:10.3390/su10113836.
- Steffen, B., and T. S. Schmidt, 2019: A quantitative analysis of 10 multilateral development banks' investment in conventional and renewable power-generation technologies from 2006 to 2015. *Nat. Energy*, **4**(1) 75–82, doi:10.1038/s41560-018-0280-3.
- 31 Stehfest, E. et al, 2009: Climate benefits of changing diet. *Clim. Change*, **95**(1), 83–102, doi:10.1007/s10584-008-9534-6.
- 33 Stehr, N 2005: *Knowledge Politics: governing the consequences of science and Technology.*34 Routledge, Abingdon-on-Thames, UK,.
- Steinberger, J. K. W. F. Lamb, and M. Sakai, 2020: Your money or your life? The carbon-development paradox. *Environ. Res. Lett.*, **15**(4), 044016, doi:10.1088/1748-9326/ab7461.
- Stephan, U., M. Patterson, C. Kelly, and J. Mair, 2016: Organizations Driving Positive Social Change.
   *J. Manage.*, 42(5), 1250–1281, doi:10.1177/0149206316633268.
- Stern, N., 2007: *The economics of climate change: The stern review*. Cambridge University Press, Cambridge, UK, 1–692 pp.
- Stern, N., 2018: Public economics as if time matters: Climate change and the dynamics of policy. *J. Public Econ.*, doi:10.1016/j.jpubeco.2018.03.006.
- Stern, N., and J. E. Stiglitz, 2017: *Report of the high-level commission on carbon prices*. Washington D.C,.

- Stern, N., and A. Valero, 2021: Research policy, Chris Freeman special issue innovation, growth and the transition to net-zero emissions. *Res. Policy*, **50**(9), 104293, doi:10.1016/j.respol.2021.104293.
- Stern, N., J. E. Stiglitz, and J. Stiglitz, 2021: *The Social Cost of Carbon, Risk, Distribution, Market Failures: An alternative approach.*, Cambridge, MA,.
- 6 Stern, N. H., 2015: *Why are we waiting?*: the logic, urgency, and promise of tackling climate change.
  7 MIT Press, Cambridge MA, 406 pp.
- 8 Stern, P. C., T. Dietz, G. T. Gardner, J. Gilligan, and M. P. Vandenbergh, 2010: Energy Efficiency Merits More Than a Nudge. *Science*, **328**(5976), 308–309, doi:10.1126/science.328.5976.308.
- Steurer, R., and C. Clar, 2018: The ambiguity of federalism in climate policy-making: how the political system in Austria hinders mitigation and facilitates adaptation. *J. Environ. Policy Plan.*, **20**(2), 252–265, doi:10.1080/1523908X.2017.1411253.
- Stevenson, H., and J. S. Dryzek, 2013: *Democratizing Global Climate Governance*. Cambridge University Press, Cambridge, UK,.
- Stevenson, H., G. Auld, J. I. Allan, L. Elliott, and J. Meadowcroft, 2021: The Practical Fit of Concepts:

  Ecosystem Services and the Value of Nature. *Gl b. Environ. Polit.*, **21**(2), 3–22, doi:10.1162/GLEP\_A\_00587.
- Stiglitz, J. E., 2019: Addressing climate change through price and non-price interventions. *Eur. Econ. Rev.*, **119**, 594–612, doi:10.1016/j.euroecorev.2019.05.007.
- Stoddard, I. et al., 2021: Three Decades of Climate Mitigation: Why Haven't We Bent the Global Emissions Curve? *Annu. Rev. Environ. Resour.*, **46**(1), 653–689, doi:10.1146/annurev-environ-012220-011104.
- Stoerk, T., G. Wagner, and R. E. T. Ward, 2018: Policy Brief—Recommendations for Improving the Treatment of Risk and Uncertainty in Economic Estimates of Climate Impacts in the Sixth Intergovernmental Panel on Climat Change Assessment Report. *Rev. Environ. Econ. Policy*, 12(2), 371–376, doi:10.1093/reep/rey005.
- Stokes, L. C., 2013: The politics of renewable energy policies: The case of feed-in tariffs in Ontario, Canada. *Energy Policy*, **56** 490–500, doi:10.1016/j.enpol.2013.01.009.
- Stokes, L. C., 2020: *Sho t Circuiting Policy: Interest Groups and the Battle Over Clean Energy and Climate Policy in the American States.* Oxford University Press, Oxford,.
- Stoll-Kleemann, S., and U. J. Schmidt, 2017: Reducing Meat Consumption in Developed and Transition
   Countries to Counter Climate Change and Biodiversity Loss: A Review of Influence Factors. *Reg. Environ. Chang.*, 17(5), 1261–1277, doi:10.1007/s10113-016-1057-5.
- Strambo C., and A. C. G. Espinosa, 2020: Extraction and Development: Fossil Fuel Production
  Narratives and Counternarratives in Colombia. *Clim. Policy*, **20**(8), 931–948,
  doi:10.1080/14693062.2020.1719810.
- Stringer, L. C. et al., 2014: Advancing climate compatible development: lessons from southern Africa. *Reg Env. Chang.*, **14**, 713–725, doi:10.1007/s10113-013-0533-4.
- Sudbury, A. W., and E. B. Hutchinson, 2016: A Cost Analysis Of Amazon Prime Air Drone Delivery.
   J. Econ. Educ., 16(1).
- Sugiawan, Y., R. Kurniawan, and S. Managi, 2019: Are carbon dioxide emission reductions compatible with sustainable well-being? *Appl. Energy*, **242**(December 2018), 1–11, doi:10.1016/j.apenergy.2019.03.113.
- Sullivan, R., 2017: Corporate responses to climate change: achieving emissions reduction through regulation, self-regulation and economic incentives. 1st ed. Routledge, Abingdon-on-Thames, 1-100 Total pages: 106

- 1 UK, 1–27 pp.
- Sunny, N., N. Mac Dowell, and N. Shah, 2020: What is needed to deliver carbon-neutral heat using hydrogen and CCS? *Energy Environ. Sci.*, **13**(11), 4204–4224, doi:10.1039/D0EE02016H.
- Sussman, R., R. Gifford, and W. Abrahamse, 2016: *Social Mobilization: How to Encourage Action on Climate Change*. http://www.pics.uvic.ca/sites/default/files/uploads/publications/FINAL.
- Swilling, M., J. Musango, and J. Wakeford, 2016: Developmental states and sustainability transitions:
  Prospects of a just Transition in South Africa. *J. Environ. Policy Plan.*, **18**(5), 650–672, doi:10.1080/1523908X.2015.1107716.
- 9 Swyngedouw, E., 2010: Apocalypse Forever? *Theory, Cult. Soc.*, **27**(2–3), 213–232, doi:10.1177/0263276409358728.
- Swyngedouw, E., 2011: Depoliticized Environments: The End of Nature, Climate Change and the Post-Political Condition. *R. Inst. Philos. Suppl.*, **69**, 253–274, doi:10.1017/S1358246111000300.
- Taconet, N., C. Guivarch, and A. Pottier, 2019: *Social Cost of Carbon under stochastic tipping points:*when does risk play a role?, Paris, France,.
- Tanner, T., and J. Allouche, 2011: Towards a New Political Economy of Climate Change and Development. *IDS Bull.*, **42**(3), 1–14, doi:10.1111/j.1759-5436.2011.00217.x
- 17 TCFD, 2018: Task Force on Financial Disclosures: Status Report., Basel, Switzerland,...
- Thackeray, S. J. et al., 2020: Civil disobedience movements such as School Strike for the Climate are raising public awareness of the climate change emergency. *Glob Chang Biol.*, **26**(3), 1042–1044, doi:10.1111/gcb.14978.
- Thornbush, M., O. Golubchikov, and S. Bouzarovski, 2013: Sustainable cities targeted by combined mitigation—adaptation efforts for future-proofing *Sustain. Cities Soc.*, **9**, 1–9, doi:10.1016/j.scs.2013.01.003.
- Thornton, T. F., and C. Comberti, 2017: Synergies and trade-offs between adaptation, mitigation and development. *Clim. Change*, **140**(1), 5–18, doi:10 1007/s10584-013-0884-3.
- Tian, X., F. Bai, J. Jia, Y. Liu, and F. Shi, 2019: Realizing low-carbon development in a developing and industrializing region Impacts of industrial structure change on CO2 emissions in southwest China. *J. Environ Manage.*, **233**, 728–738, doi:10.1016/j.jenvman.2018.11.078.
- Tol, R. S. J., 2018: The Economic Impacts of Climate Change. *Rev. Environ. Econ. Policy*, **12**(1), 4–30 25, doi:10.1093/reep/rex027.
- Tompkins, E. L. et al., 2013: *An investigation of the evidence of benefits from climate compatible development Sustainability Research Institute.*, London, UK,.
- Torralba M., N. Fagerholm, P. J. Burgess, G. Moreno, and T. Plieninger, 2016: Do European agroforestry systems enhance biodiversity and ecosystem services? A meta-analysis. *Agric. Ecosyst Environ*, **230**, 150–161, doi:10.1016/j.agee.2016.06.002.
- Tosam, M. J., and R. A. Mbih, 2015: Climate change, health, and sustainable development in africa. *Environ. Dev. Sustain.*, **17**(4), 787–800, doi:10.1007/s10668-014-9575-0.
- Tschakert, P., and L. Olsson, 2005: Post-2012 climate action in the broad framework of sustainable development policies: the role of the EU. *Clim. Policy*, **5**(3), 329–348, doi:10.1080/14693062.2005.9685561.
- Tukker, A., and E. Dietzenbacher, 2013: Global Multiregional Input–Output Frameworks: An Introduction and Outlook. *Econ. Syst. Res.*, **25**(1), 1–19, doi:10.1080/09535314.2012.761179.
- Tulkens, H., 2019: *Economics, Game Theory and International Environmental Agreements*. World Scientific, Singapore, 432 pp.

- Turhan, E., B. Özkaynak, and C. İ. Aydın, 2019: Coal, ash, and other tales: The making and remaking of the anti-coal movement in Aliağa, Turkey. In: *Transforming Socio-Natures in Turkey:*Landscapes, State and Environmental Movements, Taylor and Francis, pp. 166–186.
- Turnheim, B. et al., 2015: Evaluating sustainability transitions pathways: Bridging analytical approaches to address governance challenges. *Glob. Environ. Chang.*, **35**, 239–253, doi:10.1016/J.GLOENVCHA.2015.08.010.
- 7 Turnheim, B., P. Kivimaa, and F. Berkhout, 2018: *Innovating Climate Governance*. [Turnheim, B., P. Kivimaa, and F. Berkhout, (eds.)]. Cambridge University Press,.
- 9 UN DESA, 2021: *The Sustainable Development Goals Report.*, New York, N.Y., https://unstats.un.org/sdgs/report/2021/.
- 11 UNEP, 2018a: *Emissions Gap Report 2018*. United Nations Environment Programme, Nairobi, Kenya,.
- 12 UNEP, 2018b: *Inclusive wealth report 2018: measuring progress towards sustainability*. Nairobi, Kenya, 14 pp.
- 14 UNEP, 2020: Global Climate Litigation Report 2020 Status Review., Nairobi, Kenya,
- 15 UNFCCC, 1992: United Nations Framework Convention on Climate Change.
- 16 UNFCCC, 2015: Paris Agreement to the United Nations Framework Convention on Climate Change.
- UNFCCC, 2018a: Talanoa Call for Action by the Presidents of COP23 and COP24 , Katowice, Poland,
   https://unfccc.int/sites/default/files/resource/Talanoa Call for Action.pdf.
- 19 UNFCCC, 2018b: Silesia Declaration: Solidarity and Just Transition.
- UNHRC, 2018: Report of the Special Rapporteur on the issue of human rights obligations relating to the enjoyment of a safe, clean, healthy and sustainable environment., New York, NY, https://undocs.org/en/A/HRC/37/59.
- 23 Unruh, G. C., 2000: Understanding carbon lock in. *Energy Policy*, **28**(12), 817–830, doi:10.1016/S0301-4215(00)00070-7.
- Urpelainen, J., and T. Van de Graaf 2018: United States non-cooperation and the Paris agreement.
   Clim. Policy, 18(7), 839–851, doi:10.1080/14693062.2017.1406843.
- Vadén, T. et al., 2020: Decoupling for ecological sustainability: A categorisation and review of research literature. *Environ. Sci. Policy*, **112**, 236–244, doi:10.1016/j.envsci.2020.06.016.
- van den Berg, N. J. et al., 2019: Improved modelling of lifestyle changes in Integrated Assessment Models: Cross-disciplinary insights from methodologies and theories. *Energy Strateg. Rev.*, **26**, 100420, doi:10.1016/j.esr.2019.100420.
- van den Bergh, J. C. J. M. et al., 2020: A dual-track transition to global carbon pricing. *Clim. Policy*,
   20(9), 1057–1069, doi:10.1080/14693062.2020.1797618.
- van den Bijgaart, I, R Gerlagh, and M. Liski, 2016: A simple formula for the social cost of carbon. *J. Environ. Econ. Manage.*, 77, 75–94, doi:10.1016/j.jeem.2016.01.005.
- van der Heijden, J., 2018: From leaders to majority: a frontrunner paradox in built-environment climate governance experimentation. *J. Environ. Plan. Manag.*, **61**(8), 1383–1401, doi:10.1080/09640568.2017.1350147.
- van der Ploeg, F., and A. Rezai, 2019: Simple Rules for Climate Policy and Integrated Assessment. 40 Environ. Resour. Econ., 72(1), 77–108, doi:10.1007/s10640-018-0280-6.
- van Vuuren, D. P. et al., 2011: The representative concentration pathways: an overview. *Clim. Change*, 42 **109**(1–2), 5–31, doi:10.1007/s10584-011-0148-z.
- van Vuuren, D. P. et al., 2014: A new scenario framework for Climate Change Research: scenario 1-102 Total pages: 106

- 1 matrix architecture. *Clim. Change*, **122**(3), 373–386, doi:10.1007/s10584-013-0906-1.
- van Vuuren, D. P. et al., 2017: The Shared Socio-economic Pathways: Trajectories for human development and global environmental change. *Glob. Environ. Chang.*, **42**, 148–152, doi:10.1016/j.gloenvcha.2016.10.009.
- van Vuuren, D. P. et al., 2018: Alternative pathways to the 1.5 °C target reduce the need for negative emission technologies. *Nat. Clim. Chang.*, **8**(5), 391–397, doi:10.1038/s41558-018-0119-8.
- Van Vuuren, D. P. et al., 2019: Integrated scenarios to support analysis of the food–energy–water nexus. *Nat. Sustain.*, **2**(12), 1132–1141, doi:10.1038/s41893-019-0418-8.
- Vartiainen, E., G. Masson, C. Breyer, D. Moser, and E. Román Medina, 2020: Impact of weighted average cost of capital, capital expenditure, and other parameters on future utility-scale PV levelised cost of electricity. *Prog. Photovoltaics Res. Appl.*, **28**(6), 439–453, doi:10.1002/pip.3189.
- Verplanken, B., and L. Whitmarsh, 2021: Habit and Climate Change. *Curr. Opin. Behav. Sci.*, **42**, 42–46, doi:10.1016/j.cobeha.2021.02.020.
- Victor, D. G., 2011: *Global Warming Gridlock : Creating More Effe tive Strategies for Protecting the Planet.* Cambridge University Press, Cambridge, UK, 358 pp.
- Vogt-Schilb, A., G. Meunier, and S. Hallegatte, 2018: When starting with the most expensive option makes sense: Optimal timing, cost and sectoral allocation of abatement investment. *J. Environ. Econ. Manage.*, **88**, 210–233, doi:10.1016/J.JEEM.2017.12.001.
- Voituriez, T., W. Yao, and M. L. Larsen, 2019: Revising the 'host country standard' principle: a step for China to align its overseas investment with the Paris Agr ement.' *Clim. Policy*, **19**(10), 1205–1210, doi:10.1080/14693062.2019.1650702
- Walker, C., 2020: Uneven solidarity: the school strike for climate in global and intergenerational perspective. *Sustain. Earth*, **3**(1), 5 doi:10.1186/s42055-020-00024-3.
- Walton, M., 2014: Applying complexity theory: A review to inform evaluation design. *Eval. Program Plann.*, **45**, 119–126, doi:10 1016/J.EVALPROGPLAN.2014.04.002.
- Wamsler, C., and S. Pauleit, 2016: Making headway in climate policy mainstreaming and ecosystembased adaptation: two pioneering ountries, different pathways, one goal. *Clim. Change*, **137**(1– 29, 71–87, doi:10.1007/s10584-016-1660-y.
- Wang, L., L. Zhao, G. Mao, J. Zuo, and H. Du, 2017: Way to accomplish low carbon development transformation: A bibliometric analysis during 1995–2014. *Renew. Sustain. Energy Rev.*, **68**, 57–69, doi:10.1016/j.rser.2016.08.021.
- 33 Wanger, T. C, 2011: The Lithium future-resources, recycling, and the environment. *Conserv. Lett.*, 34 4(3), 202–206 doi:10.1111/j.1755-263X.2011.00166.x.
- Wapner, P. K., and H Elver, 2017: *Reimagining climate change*. 1st ed. Routledge, Abingdon-on-Thames, UK, 198 pp.
- Warde, A., 2017: Sustainable Consumption: Practices, Habits and Politics. In: Consumption: A
   Sociological Analysis [Warde, A., (ed.)], Consumption and Public Life, Palgrave Macmillan UK,
   London, pp. 181–204.
- Warlenius, R., 2018: Decolonizing the Atmosphere: The Climate Justice Movement on Climate Debt.
   *J. Environ. Dev.*, 27(2), 131–155, doi:10.1177/1070496517744593.
- Weber, E. U., 2015: Climate Change Demands Behavioral Change: What Are the Challenges? *Soc. Res.* (*New. York*)., **82**(3), 561–580.
- Weber, E. U., 2016: What shapes perceptions of climate change? New research since 2010. Wiley

- 1 *Interdiscip. Rev. Clim. Chang.*, **7**(1), 125–134, doi:10.1002/wcc.377.
- WEF, 2019: The Global Risks Report 2019 14th Edition Insight Report. 80 pp.
- Weikmans, R., and J. T. Roberts, 2019: The international climate finance accounting muddle: is there hope on the horizon? *Clim. Dev.*, **11**(2), 97–111, doi:10.1080/17565529.2017.1410087.
- Weitzman, M. L., 1994: On the "environmental" discount rate. *J. Environ. Econ. Manage.*, **26**(2), 200–209, doi:10.1006/jeem.1994.1012.
- 7 Weitzman, M. L., 2001: Gamma discounting. *Am. Econ. Rev.*, **91**(1), 260–271, doi:10.1257/aer.91.1.260.
- 9 Weitzman, M. L., 2009: On modeling and interpreting the economics of catastrophic climate change. 10 *Rev. Econ. Stat.*, **91**(1), 1–19.
- Weitzman, M. L., 2011: Fat-tailed uncertainty in the economics of catastrophic climate change. *Rev. Environ. Econ. Policy*, **5**(2), 275–292, doi:10.1093/reep/rer006.
- Wells, P., and P. Nieuwenhuis, 2012: Transition failure: Understanding continuity in the automotive industry. *Technol. Forecast. Soc. Change*, **79**(9), 1681–1692, doi:10 1016/j.techfore.2012.06.008.
- Westman, L., and V. C. Broto, 2018: Climate governance through partnerships: A study of 150 urban initiatives in China. *Glob. Environ. Chang.*, **50**, 212–221, doi:10.1016/j.gloenvcha.2018.04.008.
- Weyant, J., 2017: Some contributions of integrated asses ment models of global climate change. *Rev. Environ. Econ. Policy*, , doi:10.1093/reep/rew018.
- Whitehead, M., 2013: Neoliberal Urban Environmentalism and the Adapti e City: Towards a Critical
  Urban Theory and Climate Change *Urban Stud.*, **50**(7), 1348–1367,
  doi:10.1177/0042098013480965.
- Whitmarsh, L., W. Poortinga, and S. Capstick, 2021: Behaviour Change to Address Climate Change. *Curr. Opin. Psychol.*, **42**, 76–81, doi:10.1016/j.copsyc.2021.04.002.
- Widerberg, O., and P. Pattberg, 2017: Accountability Challenges in the Transnational Regime Complex for Climate Change. *Rev. Policy Res.*, **34**(1), 68–87, doi:10.1111/ropr.12217.
- Wiedmann, T., and M. Lenzen, 2018: Environmental and social footprints of international trade. *Nat. Geosci.*, **11**(5), 314–321, doi:10.1038/s41561-018-0113-9.
- Wilhite, H., 2016: The political economy of low carbon transformation: breaking the habits of capitalism. Routledge, Abingdon-on-Thames, UK, 1–66 pp.
- Willett, W. et al., 2019: Food n the Anthropocene: the EAT–Lancet Commission on healthy diets from sustainable food systems. *Lancet*, **393**(10170), 447–492, doi:10.1016/S0140-6736(18)31788-4.
- Williamson, O. E., 2000 The New Institutional Economics: Taking Stock, Looking Ahead. *J. Econ. Lit*, 38(3), 595–613, doi:10.1257/jel.38.3.595.
- Winkler, H., 2020: Towards a theory of just transition: A neo-Gramscian understanding of how to shift development pathways to zero poverty and zero carbon. *Energy Res. Soc. Sci.*, **70**, 101789, doi:10.1016/j.erss.2020.101789.
- Winkler, H., T. Letete, and A. Marquard, 2013: Equitable access to sustainable development: operationalizing key criteria. *Clim. Policy*, **13**(4), 411–432, doi:10.1080/14693062.2013.777610.
- Winkler, H. et al., 2018: Countries start to explain how their climate contributions are fair: more rigour needed. *Int. Environ. Agreements Polit. Law Econ.*, **18**(1), 99–115, doi:10.1007/s10784-017-9381-x.
- Wittneben, B. B. F., C. Okereke, S. B. Banerjee, and D. L. Levy, 2012: Climate Change and the Emergence of New Organizational Landscapes. *Organ. Stud.*, **33**(11), 1431–1450,

- 1 doi:10.1177/0170840612464612.
- Woiwode, C., 2013: New Departures in Tackling Urban Climate Change: Transdisciplinarity for Social Transformation (a critical appraisal of the WBGU's 2011 Report). *Integr. Rev.*, **9**(2).
- Wolfram, M., N. Frantzeskaki, and S. Maschmeyer, 2016: Cities, systems and sustainability: status and perspectives of research on urban transformations. *Curr. Opin. Environ. Sustain.*, **22**, 18–25, doi:10.1016/j.cosust.2017.01.014.
- Wood, G. et al., 2020a: The comparative institutional analysis of energy transitions. *Socio-Economic Rev.*, **18**(1), 257–294, doi:10.1093/ser/mwz026.
- Wood, R. et al., 2020b: Beyond peak emission transfers: historical impacts of globalization and future impacts of climate policies on international emission transfers. *Clim. Policy*, **20**(sup1), S14–S27, doi:10.1080/14693062.2019.1619507.
- World Bank, 2019: State and Trends of Carbon Pricing 2019. World Bank, Washington, DC.
- World Bank, 2020: *GDP growth (annual %)*. World Bank national accounts data, Washington D.C., https://data.worldbank.org/indicator/NY.GDP.MKTP.KD.ZG.
- Wright, C., and D. Nyberg, 2017: An inconvenient truth: How organizations translate climate change into business as usual. *Acad. Manag. J.*, **60**(5), 1633–1661, doi:10.5465/amj.2015 0718.
- 17 WTO, 2016: World Trade Statistical Review 2016. WTO, Geneva, Switzerland.
- Wu, X., R. C. Nethery, M. B. Sabath, D. Braun, and F Dominici, 2020: Air pollution and COVID-19
   mortality in the United States: Strengths and limitations of an ecological regression analysis. *Sci.* Adv., 6(45), eabd4049, doi:10.1126/SCIADV.ABD4049.
- Wüstemann, H. et al., 2017: Synergies and trade offs between natur conservation and climate policy: Insights from the "Natural Capital Germany – TEEB DE" study. *Ecosyst. Serv.*, **24**, 187–199, doi:10.1016/j.ecoser.2017.02.008.
- Xia, Q., H. Wang, X. Liu, and X. Pan, 2021: Drivers of global and national CO 2 emissions changes
   2000–2017. *Clim. Policy*, 21(5), 604–615, doi:10.1080/14693062.2020.1864267.
- Xiang, P., H. Zhang, L. Geng, K Zhou, and Y. Wu, 2019: Individualist-collectivist differences in climate change inaction The role of perceived intractability. *Front. Psychol.*, 10(FEB), doi:10.3389/fpsyg.2019.00187.
- Yamahaki, C., A. V. Felsberg, A. C. Köberle, A. C. Gurgel, and J. Stewart-Richardson, 2020: Structural
   and specific barriers to the development of a green bond market in Brazil. *J. Sustain. Financ. Invest.*, 1–18 doi:10.1080/20430795.2020.1769985.
- Yang, P et al, 2018: Social cost of carbon under shared socioeconomic pathways. *Glob. Environ.*Chang, 53, 225–232, doi:10.1016/j.gloenvcha.2018.10.001.
- York, A. M., M. A. Janssen, and E. Ostrom, 2005: Incentives Affecting Land Use Decisions of
   Nonindustrial Private Forest Landowners. In: *Handbook of Global Environmental Politics*,
   Edward Elgar Publishing, Northampton, MA.
- Yuan, H., P. Zhou, and D. Zhou, 2011: What is Low-Carbon Development? A Conceptual Analysis.
   Energy Procedia, 5, 1706–1712, doi:10.1016/j.egypro.2011.03.290.
- Yugo, M., and A. Soler, 2019: A look into the role of e-fuels in the transport system in Europe (2030-2050) (literature review). *Concawe Rev.*, **28**(1), 4–22.
- Zahar, A., 2017: A Bottom-Up Compliance Mechanism for the Paris Agreement. *Chinese J. Environ. Law*, 1(1), 69–98, doi:10.1163/24686042-12340005.
- Zhang, Y., Y. Li, K. Hubacek, X. Tian, and Z. Lu, 2019: Analysis of CO2 transfer processes involved
   in global trade based on ecological network analysis. *Appl. Energy*, 233–234, 576–583,
   1-105
   Total pages: 106

14

- doi:10.1016/j.apenergy.2018.10.051.
- Zhenmin, L., and P. Espinosa, 2019: Tackling climate change to accelerate sustainable development.

  Nat. Clim. Chang., 9(7), 494–496, doi:10.1038/s41558-019-0519-4.
- Zhou, L., S. Gilbert, Y. E. Wang, M. M. Cabré, and K. P. Gallagher, 2018: *Moving the Green Belt and Road Initiative: From Words to Actions*. Washington, DC, https://www.wri.org/research/moving-green-belt-and-road-initiative-words-actions.
- Zhou, P., and W. Wen, 2020: Carbon-constrained firm decisions: From business strategies to operations modeling. *Eur. J. Oper. Res.*, **281**(1), 1–15, doi:10.1016/j.ejor.2019.02.050.
- Zou, C., Q. Zhao, G. Zhang, and B. Xiong, 2016: Energy revolution: From a fossil energy era to a new energy era. *Nat. Gas Ind. B*, **3**(1), 1–11, doi:10.1016/j.ngib.2016.02.001.
- Zummo, L., E. Gargroetzi, and A. Garcia, 2020: Youth voice on climate change: using factor analysis to understand the intersection of science, politics, and emotion. *Environ. Educ. Res.*, **26**(8), 1207–1226, doi:10.1080/13504622.2020.1771288.

1-106

Total pages: 106