2

Chapter 5: Food Security

- 3 **Coordinating Lead Authors**: Cheikh Mbow (Senegal), Cynthia Rosenzweig (United States of America)
- Lead Authors: Luis G. Barioni (Brazil), Tim G. Benton (United Kingdom), Mario Herrero
 (Australia/Costa Rica), Murukesan Krishnapillai (Micronesia/India), Emma Liwenga (Tanzania),
 Prajal Pradhan (Germany/Nepal), Marta G. Rivera-Ferre (Spain), Tek Sapkota (Canada/Nepal),
 Francesco N. Tubiello (United States of America/Italy), Yinlong Xu (China)
- Contributing Authors: Erik Mencos Contreras (United States of America/Mexico), Joana PortugalPereira (United Kingdom/Portugal), Julia Blanchard (Australia), Jessica Fanzo (United States of
 America), Stefan Frank (Austria), Steffen Kriewald (Germany), Gary Lanigan (Ireland), Daniel López
 (Spain), Daniel Mason-D'Croz (United States of America), Peter Neofotis (United States of America),
 Laxmi Pant (Canada), Renato Rodrigues (Brazil), Alex C. Ruane (United States of America),
 Katharina Waha (Australia)
- Review Editors: Noureddine Benkeblia (Jamaica), Andrew Challinor (United Kingdom), Amanullah
 Khan (Pakistan), John Porter (United Kingdom)
- 17 Chapter Scientists: Erik Mencos Contreras (United States of America/Mexico), Abdoul Aziz Diouf
 18 (Senegal)
- 19 **Date of Draft**: 28/04/2019
- 20
- 21

1 Table of Contents

2	2 Chapter 5: Food Security	
3	3 Executive summary	
4	4 5.1 Framing and context	
5	0	
6		0
7		
8	· ·	
9	• • •	
10	с ·	
11	•	
12		
13		
14		
15	•	
16		
17	I J J	
18	1 5	
19	1	
20		
21	1 11	
22	1 1 2	
23	1 1	
24 25	1 1 1	
25 26	1 1	
26	1 0 5	
27 28		
29 20	1	
30 31	E I	
32 33	1 1 2	
34 25	1	
35	5 5.2.5.2 Food aid	
36		
37	7 5.3.1 Challenges and opportunities	5-43
38	Box 5.2 Sustainable solutions for food systems and climate cha	ange in Africa5-44
39	9 5.3.2 Adaptation framing and key concepts	5-45
40	5.3.2.1 Autonomous, incremental, and transformational ac	laptation5-45
41	1 5.3.2.2 Risk management	5-47
42	2 5.3.2.3 Role of agroecology and diversification	
43	Box 5.3 Climate change and indigenous food systems in the Hi	indu-Kush Himalayan Region 5-49
44	4 5.3.2.4 Role of cultural values	5-51
45	5 5.3.3 Supply-side adaptation	5-52
46	5 5.3.3.1 Crop production	
47	5.3.3.2 Livestock production systems	

1	5.3.3.3 Aquaculture, fisheries, and agriculture interactions	5-53
2	5.3.3.4 Transport and storage	5-54
3	5.3.3.5 Trade and processing	5-54
4	5.3.4 Demand-side adaptation	5-55
5	5.3.5 Institutional measures	5-56
6	5.3.5.1 Global initiatives	5-56
7	5.3.5.2 National policies	5-57
8	5.3.5.3 Community-based adaptation	5-58
9	5.3.6 Tools and finance	5-59
10	5.3.6.1 Early Warning Systems	5-59
11	5.3.6.2 Financial resources	5-59
12	5.4 Impacts of food systems on climate change	5-60
13	5.4.1 Greenhouse gas emissions from food systems	
14	5.4.2 Greenhouse gas emissions from croplands and soils	
15	5.4.3 Greenhouse gas emissions from livestock	
16	5.4.4 Greenhouse gas emissions from aquaculture	
17	5.4.5 Greenhouse gas emissions from inputs, processing, storage, and transport	
18	5.4.6 Greenhouse gas emissions associated with different diets	
10	-	
19 20	5.5 <i>Mitigation options, challenges, and opportunities</i> 5.5.1 Supply-side mitigation options	
20 21	Box 5.4 Towards sustainable intensification in South America region	
21 22		
23	5.5.1.2 Greenhouse gas mitigation in livestock systems	
24 25	5.5.1.3 Greenhouse gas mitigation in agroforestry5.5.1.4 Integrated approaches to crop and livestock mitigation	
26 27	5.5.1.5 Greenhouse gas mitigation in aquaculture	
	5.5.1.6 Cellular agriculture	
28	5.5.2 Demand-side mitigation options 5.5.2.1 Demand-side scenarios of different diets	
29 20		
30	5.5.2.2 Role of dietary preferences	
31	5.5.2.3 Uncertainties in demand-side technical mitigation potential	
32	5.5.2.4 Insect-based diets	
33	5.5.2.5 Food loss and waste, food security, and land use	
34	5.5.2.6 Shortening supply chains	
35	5.6 Mitigation, Adaptation, Food Security, and Land Use – Synergies, Trade-Offs, and	l Co-
36	Benefits	5-82
37	5.6.1 Land-based carbon dioxide removal (CDR) and bioenergy	
38	5.6.2 Mitigation, food prices, and food security	
39	5.6.3 Environmental and health effects of adopting healthy and sustainable diets	5-88
40	5.6.3.1 Can dietary shifts provide significant benefits?	5-89
41	5.6.4 Sustainable integrated agricultural systems	5-90
42	5.6.4.1 Agroecology	5-91
43	5.6.4.2 Climate-smart agriculture	5-92
44	5.6.4.3 Conservation agriculture	5-93
45	5.6.4.4 Sustainable intensification	5-94
46	Cross-Chapter Box 6: Agricultural intensification: land sparing, land sharing and sustain	1ability 5-
47	95	
48	5.6.5 Role of urban agriculture	5-99

1	5.6.6 Links to the Sustainable Development Goals
2	5.7 Enabling conditions and knowledge gaps
3	5.7.1 Enabling policy environments
4	5.7.1.1 Agriculture and trade policy
5	5.7.1.2 Scope for expanded policies
6	5.7.1.3 Health-related policies and cost savings
7	5.7.1.4 Multiple policy pathways
8	5.7.2 Enablers for changing markets and trade
9	5.7.2.1 Capital markets
10	5.7.2.2 Insurance and re-insurance
11	5.7.3 Just transitions to sustainability
12	5.7.4 Mobilising knowledge5-110
13	5.7.4.1 Indigenous and local knowledge5-110
14	5.7.4.2 Citizen science
15	5.7.4.3 Capacity building and education
16	5.7.5 Knowledge gaps and key research areas
17	5.7.5.1 Impacts and adaptation
18	5.7.5.2 Emissions and mitigation
19	5.7.5.3 Synergies and trade-offs
20	5.8 Future challenges to food security
21	5.8.1 Food price spikes
22	Box 5.5 Market drivers and the consequences of extreme weather in 2010-20115-115
23	5.8.2 Migration and conflict
24	5.8.2.1 Migration
25	Box 5.6 Migration in the Pacific region: Impacts of climate change on food security5-117
26	5.8.2.2 Conflict
27	Frequently Asked Questions
28 29	References

1 **Executive summary**

2 The current food system (production, transport, processing, packaging, storage, retail, 3 consumption, loss and waste) feeds the great majority of world population and supports the 4 livelihoods of ca. 200 million people. Since 1961, food supply per capita has increased more than 5 30%, accompanied by greater use of nitrogen fertilisers (increase of about 800%) and water resources 6 for irrigation (increase of more than 100%). However, an estimated 821 million people are currently 7 undernourished. 151 million children under 5 are stunted, 613 million women and girls aged 15 to 49 suffer from iron deficiency, and 2 billion adults are overweight or obese. The food system is under 8 9 pressure from non-climate stressors (e.g., population and income growth, demand for animal-sourced products), and from climate change. These climate and non-climate stresses are impacting the four 10 pillars of food security (availability, access, utilisation, and stability), {5,1,1,5,1,2} 11

Observed climate change is already affecting food security through increasing temperatures. 12 13 changing precipitation patterns, and greater frequency of some extreme events (high 14 confidence). Increasing temperatures are affecting agricultural productivity in higher latitudes, raising yields of some crops (maize, cotton, wheat, sugar beets), while yields of others (maize, wheat, barley) 15 are declining in lower-latitude regions. Warming compounded by drving has caused yield declines in 16 parts of Southern Europe. Based on indigenous and local knowledge, climate change is affecting food 17 security in drylands, particularly those in Africa, and high mountain regions of Asia and South 18 America. {5.2.2} 19

20 Food security will be increasingly affected by projected future climate change (high confidence).

- 21 Across SSPs 1, 2, and 3, global crop and economic models projected a 1-29% cereal price increase in
- 22 2050 due to climate change (RCP 6.0), which would impact consumers globally through higher food
- 23 prices; regional effects will vary (*high confidence*). Low-income consumers are particularly at risk,
- 24 with models projecting increases of 1-183 million additional people at risk of hunger across the SSPs
- compared to a no climate change scenario (*high confidence*). While increased CO₂ is projected to be
- 27 quality (*high confidence*) (e.g., wheat grown at 546-586 ppm CO₂ has 5.9-12.7% less protein, 3.7-
- 6.5% less zinc, and 5.2–7.5% less iron). Distributions of pests and diseases will change, affecting production negatively in many regions (*high confidence*). Given increasing extreme events and
- 30 interconnectedness, risks of food system disruptions are growing (*high confidence*). {5.2.3, 5.2.4}

Vulnerability of pastoral systems to dimate change is very high (*high confidence***).** Pastoralism is practiced in more than 75% of countries by between 200 and 500 million people, including nomadic communities, transhumant herders, and agro-pastoralists. Impacts in pastoral systems include lower pasture and animal productivity, damaged reproductive function, and biodiversity loss. Pastoral system vulnerability is exacerbated by non-climate factors (land tenure, sedentarisation, changes in traditional institutions, invasive species, lack of markets, and conflicts). {5.2.2}

37 Fruit and vegetable production, a key component of healthy diets, is also vulnerable to climate change (medium evidence, high agreement). Declines in yields and crop suitability are projected 38 39 under higher temperatures, especially in tropical and semi-tropical regions. Heat stress reduces fruit 40 set and speeds up development of annual vegetables, resulting in yield losses, impaired product 41 quality, and increasing food loss and waste. Longer growing seasons enable a greater number of 42 plantings to be cultivated and can contribute to greater annual yields. However, some fruits and 43 vegetables need a period of cold accumulation to produce a viable harvest, and warmer winters may 44 constitute a risk. {5.2.2}

Food security and climate change have strong gender and equity dimensions (*high confidence*).
Worldwide, women play a key role in food security, although regional differences exist. Climate change impacts vary among diverse social groups depending on age, ethnicity, gender, wealth, and

1 class. Climate extremes have immediate and long-term impacts on livelihoods of poor and vulnerable

2 communities, contributing to greater risks of food insecurity that can be a stress multiplier for internal 3 and external migration *(medium confidence)*, {5,2,6} Empowering women and rights-based

4 approaches to decision-making can create synergies among household food security, adaptation, and

5 mitigation. {5.6.4}

6 Many practices can be optimised and scaled up to advance adaptation throughout the food 7 system (high confidence). Supply-side options include increased soil organic matter and erosion 8 control, improved cropland, livestock, and grazing land management, and genetic improvements for 9 tolerance to heat and drought. Diversification in the food system (e.g., implementation of integrated production systems, broad-based genetic resources, and heterogeneous diets) is a key strategy to 10 11 reduce risks (medium confidence). Demand-side adaptation, such as adoption of healthy and sustainable diets, in conjunction with reduction in food loss and waste, can contribute to adaptation 12 13 through reduction in additional land area needed for food production and associated food system 14 vulnerabilities. Indigenous and local knowledge can contribute to enhancing food system resilience 15 (high confidence). {5.3, 5.6.3 Cross-Chapter Box 6}.

16 Ca. 25-30% of total GHG emissions are attributable to the food system. These are from 17 agriculture and land use, storage, transport, packaging, processing, retail, and consumption 18 (medium confidence). This estimate includes emissions of 10–12% from crop and livestock activities 19 within the farm gate and 8-10% from land use and land use change including deforestation and 20 peatland degradation (high confidence); 5-10% is from supply chain activities (medium confidence). 21 This estimate includes GHG emissions from food loss and waste. Within the food system, during the 22 period 2007-2016, the major sources of emissions from the supply side were agricultural production, 23 with crop and livestock activities within the farm gate generating respectively 142 ± 43 Tg CH₄ yr⁻¹ 24 (high confidence) and 8.3 ± 2.3 Tg N₂O yr⁻¹ (high confidence), and CO₂ emissions linked to relevant 25 land use change dynamics such as deforestation and peatland degradation, generating 4.8 ± 2.4 Gt 26 CO_2 yr⁻¹. Using 100-year GWP values (no climate feedback) from the IPCC AR5, this implies that 27 total GHG emissions from agriculture were 6.2 ± 1.9 Gt CO₂eq yr⁻¹, increasing to 11.0 ± 3.1 Gt CO₂eq 28 vr^{-1} including relevant land use. Without intervention, these are likely to increase by about 30% –40% 29 by 2050, due to increasing demand based on population and income growth and dietary change (high 30 *confidence*). {5.4}

Supply-side practices can contribute to climate change mitigation by reducing crop and 31 livestock emissions, sequestering carbon in soils and biomass, and by decreasing emissions 32 33 intensity within sustainable production systems (high confidence). Total mitigation potential of 34 crop and livestock activities is estimated as 1.5–4.0 GtCO₂-eq yr⁻¹ by 2030 at prices ranging from 20-35 100 USD/tCO₂eq (high confidence). Options with large potential for GHG mitigation in cropping 36 systems include soil carbon sequestration (at decreasing rates over time), reductions in N₂O emissions 37 from fertilisers, reductions in CH₄ emissions from paddy rice, and bridging of yield gaps. Options 38 with large potential for mitigation in livestock systems include better grazing land management, with 39 increased net primary production and soil carbon stocks, improved manure management, and higher-40 quality feed. Reductions in GHG emissions intensity (emissions per unit product) from livestock can support reductions in absolute emissions, provided appropriate governance to limit total production is 41 42 implemented at the same time (*medium confidence*). {5.5.1}

43 **Consumption of healthy and sustainable diets presents major opportunities for reducing GHG** 44 **emissions from food systems and improving health outcomes** (*high confidence*). Examples of 45 healthy and sustainable diets are high in coarse grains, pulses, fruits and vegetables, and nuts and 46 seeds; low in energy-intensive animal-sourced and discretionary foods (such as sugary beverages); 47 and with a carbohydrate threshold. Total mitigation potential of dietary changes is estimated as 1.8-48 3.4 GtCO₂eq yr⁻¹ by 2050 at prices ranging from 20-100 USD/tCO₂ (*medium confidence*). This estimate includes reductions in emissions from livestock and soil carbon sequestration on spared land, but co-benefits with health are not taken into account. Mitigation potential of dietary change may be higher, but achievement of this potential at broad scales depends on consumer choices and dietary preferences that are guided by social, cultural, environmental, and traditional factors, as well as income growth. Meat analogues such as imitation meat (from plant products), cultured meat, and insects may help in the transition to more healthy and sustainable diets, although their carbon footprints and acceptability are uncertain. {5.5.2, 5.6.5}

8 Reduction of food loss and waste could lower GHG emissions and improve food security 9 (medium confidence). Combined food loss and waste amount to a third of global food production 10 (high confidence). During 2010-2016, global food loss and waste equalled 8-10% of total GHG 11 emissions from food systems (medium confidence); and cost about USD 1 trillion per year (2012 12 prices) (low confidence). Technical options for reduction of food loss and waste include improved 13 harvesting techniques, on-farm storage, infrastructure, and packaging. Causes of food loss (e.g., lack 14 of refrigeration) and waste (e.g., behaviour) differ substantially in developed and developing 15 countries, as well as across regions (robust evidence, medium agreement). {5.5.2}

16 Agriculture and the food system are key to global climate change responses. Combining supplyside actions such as efficient production, transport, and processing with demand-side 17 18 interventions such as modification of food choices, and reduction of food loss and waste, reduces 19 GHG emissions and enhances food system resilience (high confidence). Such combined measures 20 can enable the implementation of large-scale land-based adaptation and mitigation strategies without 21 threatening food security from increased competition for land for food production and higher food 22 prices. Without combined food system measures in farm management, supply chains, and demand, 23 adverse effects would include increased number of malnourished people and impacts on smallholder 24 farmers (medium evidence, high agreement). Just transitions are needed to address these effects. {5.5, 25 5.6, 5.7

26 For adaptation and mitigation throughout the food system, enabling conditions need to be 27 created through policies, markets, institutions, and governance (high confidence). For adaptation, 28 resilience to increasing extreme events can be accomplished through risk sharing and transfer 29 mechanisms such as insurance markets and index-based weather insurance (high confidence). Public 30 health policies to improve nutrition – such as school procurement, health insurance incentives, and 31 awareness-raising campaigns - can potentially change demand, reduce health-care costs, and 32 contribute to lower GHG emissions (limited evidence, high agreement). Without inclusion of 33 comprehensive food system responses in broader climate change policies, the mitigation and 34 adaptation potentials assessed in this chapter will not be realised and food security will be jeopardised 35 (*high confidence*). {5.7}

- 36
- 37
- 38
- 39
- 40
- 41

1 5.1 Framing and context

The current food system (production, transport, processing, packaging, storage, retail, consumption, loss and waste) feeds the great majority of world population and supports the livelihoods of ca. 200 million people. Agriculture as an economic activity generates between 1% and 60% of national GDP in many countries, with a world average of about 4% in 2017 (World Bank 2019). Since 1961, food supply per capita has increased more than 30%, accompanied by greater use of nitrogen fertiliser (increase of about 800%) and water resources for irrigation (increase of more than 100%).

The rapid growth in agricultural productivity since the 1960s has underpinned the development of the 8 9 current global food system that is both a major driver of climate change, and increasingly vulnerable 10 to it (from production, transport, and market activities). Given the current food system, the FAO 11 estimates that there is a need to produce about 50% more food by 2050 in order to feed the increasing world population (FAO 2018a). This would engender significant increases in GHG emissions and 12 13 other environmental impacts, including loss of biodiversity. FAO (2018a) projects that by 2050 14 cropland area will increase 90-325 Mha, between 6-21% more than the 1,567 Mha cropland area of 15 2010, depending on climate change scenario and development pathway (the lowest increase arises 16 from reduced food loss and waste and adoption of more sustainable diets).

17 Climate change has direct impacts on food systems, food security, and, through the need to mitigate, 18 potentially increases the competition for resources needed for agriculture. Responding to climate 19 change through deployment of land-based technologies for negative emissions based on biomass 20 production would increasingly put pressure on food production and food security through potential

21 competition for land.

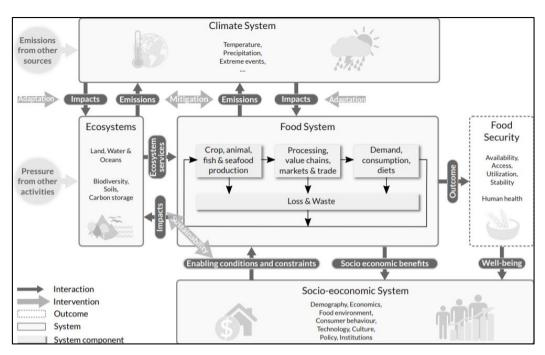
Using a food system approach, this chapter addresses how climate change affects food security, including nutrition, the options for the food system to adapt and mitigate, synergies and trade-offs among these options, and enabling conditions for their adoption. The chapter assesses the role of incremental and transformational adaptation, and the potential for combinations of supply-side measures such as sustainable intensification (increasing productivity per hectare) and demand-side measures (e.g., dietary change and waste reduction) to contribute to climate change mitigation.

28

29 **5.1.1** Food security and insecurity, the food system, and climate change

The *food system* encompasses all the activities and actors in the production, transport, manufacturing, retailing, consumption, and waste of food, and their impacts on nutrition, health and well-being, and

32 the environment (Figure 5.1).



3

4

5

6

7

9

Figure 5.1 Interlinkages between the climate system, food system, ecosystem (land, water and oceans), and socio-economic system. These systems operate at multiple scales, both global and regional. Food security is an outcome of the food system leading to human well-being, which is also indirectly linked with climate and ecosystems through the socio-economic system. Response options for sustainable (S) practices, mainly in terms of climate change mitigation (M) and adaptation (A) are represented by grey arrows. Adapation measures can help to reduce negative impacts of climate change on the food system 8 and ecosystems. Mitigation measures can reduce greenhouse gas emissions coming from the food system and ecosystems.

5.1.1.1 10 Food security as an outcome of the food system

11 The activities and the actors in the food system leads to outcomes such as food security and generate 12 impacts on the environment. As part of the environmental impacts, food systems are a considerable 13 contributor to greenhouse gas emissions, and thus climate change (Section 5.4). In turn climate 14 change has complex interactions with food systems, leading to food insecurity through impacts on 15 food availability, access, utilisation and stability (Table 5.1; Section 5.2).

We take a food systems lens in the Special Report on Climate Change and Land (SRCCL) to recognise 16 17 that demand for and supply of food are interlinked and need to be jointly assessed in order to identify 18 the challenges of mitigation and adaptation to climate change. Outcomes cannot be disaggregated 19 solely to, for example, agricultural production, because the demand for food shapes what is grown, 20 where it is grown, and how much is grown. Thus, greenhouse gas emissions from agriculture result, in 21 large part, from 'pull' from the demand side. Mitigation and adaptation involve modifying production, 22 supply chain, and demand practices (through for example dietary choices, market incentives, and 23 trade relationships), so as to evolve a more sustainable and healthy food system. 24 According to FAO (2001a), food security is a situation that exists when all people, at all times, have

25 physical, social, and economic access to sufficient, safe, and nutritious food that meets their dietary 26 needs and food preferences for an active and healthy life. "All people at all times" implies the need 27 for equitable and stable food distribution, but it is increasingly recognised that it also covers the need 28 for inter-generational equity, and therefore "sustainability" in food production. "Safe and nutritious

29 food ... for a healthy life" implies that food insecurity can occur if the diet is not nutritious, including

30 when there is consumption of an excess of calories, or if food is not safe, meaning free from harmful

31 substances.

1 A prime impact of food insecurity is *malnourishment* (literally "bad nourishment") leading to 2 *malnutrition*, which refers to deficiencies, excesses, or imbalances in a person's intake of energy 3 and/or nutrients. As defined by FAO et al. (2018), undernourishment occurs when an individual's 4 habitual food consumption is insufficient to provide the amount of dietary energy required to maintain 5 a normal, active, healthy life. In addition to undernourishment in the sense of insufficient calories 6 ("hunger"), undernourishment occurs in terms of nutritional deficiencies in vitamins (e.g., Vitamin A) 7 and minerals (e.g., iron, zinc, iodine), so-called "hidden hunger". Hidden hunger tends to be present in 8 countries with high levels of undernourishment (Muthayya et al. 2013), but micronutrient deficiency 9 can occur in societies with low prevalence of undernourishment. For example, in many parts of the 10 world teenage girls suffer from iron deficiency (Whitfield et al. 2015) and calcium deficiency is 11 common in Western-style diets (Aslam and Varani 2016). Food security is related to nutrition, and 12 conversely food insecurity is related to malnutrition. Not all malnourishment arises from food 13 insecurity, as households may have access to healthy diets but choose to eat unhealthily, or it may 14 arise from illness. However, in many parts of the world, poverty is linked to poor diets (FAO et al. 15 2018). This may be through lack of resources to produce or access food in general, or healthy food, in particular, as healthier diets are more expensive than diets rich in calories but poor in nutrition (high 16 17 confidence) (see meta-analysis by Darmon and Drewnowski 2015). The relationship between poverty 18 and poor diets may also be linked to unhealthy "food environments," with retail outlets in a locality 19 only providing access to foods of low-nutritional quality (Gamba et al. 2015) - such areas are sometimes termed "food deserts" (Battersby 2012). 20

Whilst conceptually the definition of food security is clear, it is not straightforward to measure in a simple way that encompasses all its aspects. Although there are a range of methods to assess food insecurity, they all have some shortcomings. For example, the UN FAO has developed the Food Insecurity Experience Scale (FIES), a survey-based tool to measure the severity of overall households' inability to access food. While it provides reliable estimates of the prevalence of food insecurity in a population, it does not reveal whether actual diets are adequate or not with respect to all aspects of nutrition (see Section 5.1.2.1).

28

29 5.1.1.2 Effects of climate change on food security

Climate change is projected to negatively impact the four pillars of food security – availability, access, utilisation and stability – and their interactions (FAO et al. 2018) (*high confidence*). This chapter assesses recent work since AR5 that has strengthened understanding of how climate change affects each of these pillars across the full range of food system activities (Table 5.1, Section 5.2).

While most studies continue to focus on availability via impacts on food production, more studies are addressing related issues of access (e.g., impacts on food prices), utilisation (e.g., impacts on nutritional quality), and stability (e.g., impacts of increasing extreme events) as they are affected by a changing climate (Bailey et al. 2015). Low-income producers and consumers are likely to be most affected because of a lack of resources to invest in adaptation and diversification measures (UNCCD 2017; Bailey et al. 2015).

40

41 Table 5.1 Relationships between food security, the food system, and climate change and guide to chapter.

Food security pillar	Examples of observed and projected climate change impacts	Sections	Examples of adaptation and mitigation	Section
Availability	Reduced yields in crop and	5.2.2.1,	Development of adaptation	5.3
Production	livestock systems	5.2.2.2	practices	

of food and its readiness	Reduced yields from lack of pollinators; pests and diseases	5.2.2.3, 5.2.2.4	Adoption of new technologies, new and neglected varieties	5.3.2.3, 5.3.3.1,
for use through storage, processing,	Reduced food quality affecting availability (e.g., food spoilage and loss from mycotoxins)	5.2.4.1, 5.5.2.5	Enhanced resilience by integrated practices, better food storage	5.3.2.3, 5.3.3.4, 5.6.4
distribution, sale and/or exchange	Disruptions to food storage and transport networks from change in climate, including extremes	5.2.5.1, 5.3.3.4, 5.8.1, Box 5.5	Reduction of demand on by reducing waste, modifying diets	5.3.4, 5.5.2, 5.7
			Closing of crop yield and	5.6.4.4, 5.7
			livestock productivity gaps Risk management, including marketing mechanisms, financial insurance	5.3.2, 5.7
Access: Ability to obtain food,	Yield reductions, changes in farmer livelihoods, limitations on ability to purchase food	5.2.2.1, 5.2.2.2	Integrated agricultural practices to build resilient livelihoods	5.6.4
including effects of price	Price rise and spike effects on low-income consumers, in particular women and children, due to lack of resources to purchase food	5.1.3, 5.2.3.1, 5.2.5.1, Box 5.1	Increased supply chain efficiency (e.g., reducing loss and waste)	5.3.3, 5.3.4
	Effects of increased extreme events on food supplies, disruption of agricultural trade and transportation infrastructure	5.8.1	More climate-resilient food systems, shortened supply chains, dietary change, market change	5.7
Utilisation Achievemen t of food	Impacts on food safety due to increased prevalence of microorganisms and toxins	5.2.4.1	Improved storage and cold chains	5.3.3, 5.3.4
potential through nutrition, cooking,	Decline in nutritional quality resulting from increasing atmospheric CO ₂	5.2.4.2	Adaptive crop and livestock varieties, healthy diets, better sanitation	5.3.4, 5.5.2, 5.7
health	Increased exposure to diarrheal and other infectious diseases due to increased risk of flooding	5.2.4.1		
Stability Continuous availability and access to food without disruption	Greater instability of supply due to increased frequency and severity of extreme events; food price rises and spikes; instability of agricultural incomes	5.2.5, 5.8.1	Resilience via integrated systems and practices, diversified local agriculture, infrastructure investments, modifying markets and trade, reducing food loss and waste	5.6.4, 5.7, 5.8.1
aurapuon	Widespread crop failure contributing to migration and conflict	5.8.2	Crop insurance for farmers to cope with extreme events	5.3.2.2, 5.7
			Capacity building to develop resilient systems	5.3.6, 5.7.4

Combined Systemic impacts from interactions	Increasing undernourishment as food system is impacted by climate change	5.1	Increased food system productivity and efficiency (e.g., supply side mitigation, reducing waste, dietary change)	5.5.1, 5.7
of all four pillars	Increasing obesity and ill health through narrow focus on adapting limited number commodity crops	5.1	Increased production of healthy food and reduced consumption of energy- intensive products	5.5.2, 5.7
	Increasing environmental degradation and GHG emissions	Cross- Chapter Box 6	Development of climate smart food systems by reducing GHG emissions, building resilience, adapting to climate change	5.3.3, 5.7
	Increasing food insecurity due to competition for land and natural resources (e.g., for land-based mitigation)	5.6.1	Governance and institutional responses (including food aid) that take into consideration gender and equity	5.2.5, 5.7

2 5.1.2 Status of the food system, food insecurity, and malnourishment

3 5.1.2.1 Trends in the global food system

4 Food is predominantly produced on land, with, on average, 83% of the 697 kg of food consumed per person per year, 93% of the 2884 kcal per day, and 80% of the 81 g of protein eaten per day coming 5 6 from terrestrial production in 2013 (FAOSTAT 2018)¹. With increases in crop yields and production 7 (Figure 5.2), the absolute supply of food has been increasing over the last five decades. Growth in 8 production of animal-sourced food is driving crop utilisation for livestock feed (FAOSTAT 2018; 9 Pradhan et al. 2013a). Global trade of crop and animal-sourced food has increased by around 5 times 10 between 1961 and 2013 (FAOSTAT 2018). During this period, global food availability has increased 11 from 2200 kcal/cap/day to 2884 kcal/cap/day, making a transition from a food deficit to a food surplus 12 situation (FAOSTAT 2018; Hiç et al. 2016).

The availability of cereals, animal products, oil crops, and fruits and vegetables has mainly grown (FAOSTAT 2018), reflecting shifts towards more affluent diets. This, in general, has resulted in a decrease in prevalence of underweight and an increase in prevalence of overweight and obesity among adults (Abarca-Gómez et al. 2017). During the period 1961-2016, anthropogenic greenhouse gas emissions associated with agricultural production has grown from 3.1 Gt CO₂-eq yr⁻¹ to 5.8 Gt CO₂-eq yr⁻¹ (Section 5.4.2, Chapter 2). The increase in emissions is mainly from the livestock sector (from enteric fermentation and manure left on pasture), use of synthetic fertiliser, and rice cultivation

20 (FAOSTAT 2018).

21

¹ FOOTNOTE: Does not take into account terrestrial production of feed.

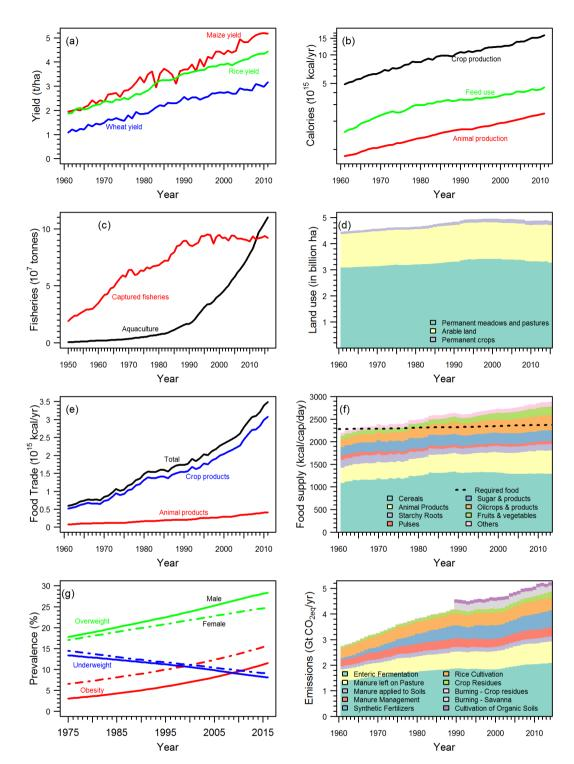


Figure 5.2 Global trends in (a) yields of maize, rice, and wheat (FAOSTAT 2018) – the top three crops 3 grown in the world; (b) production of crop and animal calories and use of crop calories as livestock feed 4 (FAOS TAT 2018); (c) production from marine and aquaculture fisheries (FishStat 2019); (d) land used 5 for agriculture (FAOSTAT2018); (e) food trade in calories (FAOSTAT2018); (f) food supply and 6 required food (i.e., based on human energy requirements for medium physical activities) from 1961–2012 7 (FAOSTAT 2018; Hiç et al. 2016); (g) prevalence of overweight, obesity and underweight from 1975–2015 8 (Abarca-Gómez et al. 2017); and (h) GHG emissions for the agriculture sector, excluding landuse change 9 (FAOSTAT 2018). For figures (b) and (e), data provided in mass units were converted into calories using 10 nutritive factors (FAO 2001b). Data on emissions due to burning of savanna and cultivation of organic 11 soils is provided only after 1990 (FAOSTAT 2018).

1 5.1.2.2 Food insecurity status and trends

2 In addressing food security the dual aspects of malnutrition – under-nutrition and micro-nutrient 3 deficiency, as well as over-consumption, overweight, and obesity – need to be considered (Figure 5.2g and Table 5.2). The UN agencies' State of Food Security and Nutrition 2018 report (FAO et al. 4 2018) and the Global Nutrition Report 2017 (Development Initiatives 2017) summarise the global 5 6 data. The State of Food Security report's estimate for undernourished people on a global basis is 821 7 million, up from 815 million the previous year and 784 million the year before that. Previous to 2014/2015 the prevalence of hunger had been declining over the last three decades. The proportion of 8 9 young children (under 5) who are stunted (low height-for-age), has been gradually declining, and was 22% in 2017 compared to 31% in 2012 (150.8 million, down from 165.2 million in 2012). In 2017, 10 11 50.5 million children (7.5%) under 5 were wasted (low weight for height). Since 2014, undernutrition 12 has worsened, particularly in parts of sub-Saharan Africa, South-Eastern Asia and Western Asia, and 13 recently Latin America. Deteriorations have been observed most notably in situations of conflict and 14 conflict combined with droughts or floods (FAO et al. 2018).

15 Regarding micronutrient deficiencies known as 'hidden hunger', reporting suggests a prevalence of 16 one in three people globally (FAO 2013a; von Grebmer et al. 2014; Tulchinsky 2010) (Table 5.2). In 17 the last decades, hidden hunger (measured through proxies targeting iron, vitamin A, and zinc deficiencies) worsened in Africa, while it mainly improved in Asia and Pacific (Ruel-Bergeron et al. 18 2015). In 2016, 613 million women and girls aged 15 to 49 suffered from iron deficiency 19 20 (Development Initiatives 2018); in 2013, 28.5% of the global population suffered from iodine 21 deficiency; and in 2005, 33.3% of children under five and 15.3% of pregnant women suffered from 22 vitamin A deficiency, and 17.3% of the global population suffered from zinc deficiency (HLPE 2017).

23

24

Table 5.2 Global prevalence of various forms of malnutrition

	HLPE 2017	SOFI 2017	GNR 2017	SOFI 2018	GNR2018
	(UN)	(FAO)		(FAO)	
Overweight but not obes e ^a	1.3 billion		1.93 billion		1.34 billion (38,9%) ^c
Overweight under five	41 million	41 million	41 million	38 million	38 million
Obesity ^b	600 million	600 million (13%)	641 million	672 million	678 million (13,1%) ^c
Undernourishment	800 million	815 million	815 million	821 million	
Stunting under five	155 million	155 million	155 million ^d	151 million	151 million ^d (22%)
Wasting under five	52 million	52 million (8%)	52 million ^d	50 million	51 million ^d (7%)
MND (iron)	19.2% of pregnant women ^e	33% women of reproductive age	613 million women and girls aged 15 to 49 ^f	613 million (32.8%) women and girls aged 15 to 49 ^f	613 million (32.8%) women and girls aged 15 to 49 ^f

25 HLPE: High Level Panel of Experts of the committee of world food security; SOFI: The State of Food Security

26 and Nutrition in the World; GNR: Global Nutrition Report; MND: Micro nutrient deficiency (Iron deficiency for

27 year 2016, uses anemia as a proxy (percentage of pregnant women whose haemoglobin level is less than 110

1 grams per litre at sea level and percentage of non-pregnant women whose haemoglobin level is less than 120

- 2 grams per litre at sea level).
- ³ ^aBody mass index between 25-29.9 kg/m²
- 4 bBody mass index greater than 30 kg/m^2
- 5 °Prevalence of overweight/obesity among adults (age \geq 18) in year 2016. Data from NCD Risc data source.
- 6 ^dUNICEF WHO Joint Malnutrition;
- 7 ^eIn 2011
- 8 ^fAnaemia prevalence in girls and women aged 15 to 49
- 9

10 Globally, as the availability of inexpensive calories from commodity crops increases, so does per capita consumption of calorie-dense foods (Ng et al. 2014; NCD-RisC 2016a; Abarca-Gómez et al. 11 12 2017; Doak and Popkin 2017). As a result, in every region of the world, the prevalence of obesity (body mass index $>30 \text{ kg/m}^2$) and overweight (body mass index range between normality [18.5-24.9] 13 14 and obesity) is increasing. There are now more obese adults in the world than underweight adults (Ng 15 et al. 2014; NCD-RisC 2016a; Abarca-Gómez et al. 2017; Doak and Popkin 2017). In 2016, around two billion adults were overweight, including 678 million suffering from obesity (NCD-RisC 2016a; 16 17 Abarca-Gómez et al. 2017). The prevalence of overweight and obesity has been observed in all age

- 18 groups.
- 19 Around 41 million children under five years and 340 million children and adolescents aged 5-19

20 years were suffering from overweight or obesity in 2016 (NCD-RisC 2016a; FAO et al. 2017; WHO

21 2015). In many high-income countries, the rising trends in children and adolescents suffering from

22 overweight and obesity have stagnated at high levels; however, these have accelerated in parts of Asia

and have very slightly reduced in European and Central Asian lower and middle-income countries

24 (Abarca-Gómez et al. 2017; Doak and Popkin 2017; Christmann et al. 2009).

There are associations between obesity and non-communicable diseases such as diabetes, dementia, inflammatory diseases (Saltiel and Olefsky 2017), cardio-vascular disease (Ortega et al. 2016) and some cancers, e.g., of the colon, kidney, and liver (Moley and Colditz 2016). There is a growing recognition of the rapid rise in overweight and obesity on a global basis and its associated health burden created through the non-communicable diseases (NCD-RisC 2016a; HLPE 2017).

30 Analyses reported in FAO et al. (2018) highlight the link between food insecurity, as measured by the FIES scale, and malnourishment (medium agreement, robust evidence). This varies by 31 32 malnourishment measure as well as country (FAO et al. 2018). For example, there is limited evidence (low agreement but multiple studies) that food insecurity and childhood wasting (i.e., or low weight 33 34 for height) are closely related, but it is very likely (high agreement, robust evidence) that childhood 35 stunting and food insecurity are related (FAO et al. 2018). With respect to adult obesity there is robust 36 evidence, with medium agreement, that food insecurity, arising from poverty reducing access to 37 nutritious diets, is related to the prevalence of obesity, especially in high-income countries and adult 38 females. An additional meta-analysis (for studies in Europe and North America) also finds a negative 39 relationship between income and obesity, with some support for an effect of obesity causing low 40 income (as well as vice versa) (Kim and von dem Knesebeck 2018).

41 As discussed in Section 5.1.1.1, different methods of assessing food insecurity can provide differential 42 pictures. Of particular note is the spatial distribution of food insecurity, especially in higher-income 43 countries. FAO et al. (2018) reports FIES estimates of severe food insecurity in Africa, Asia and Latin 44 America of 29.8%, 6.9% and 9.8% of the population, respectivity, but of 1.4% of the population (i.e., 45 about 20 million in total; pro rata <5 million for US, <1 million for UK) in Europe and North America. However, in the United States, USDA estimates 40 million people were exposed to varying 46 47 degrees of food insecurity, from mild to severe (overall prevalence about 12%) (Coleman-Jensen et al. 48 2018). In the UK, estimates from 2017 and 2018 indicate about 4 million adults are moderately to severely food insecure (prevalence 8%) (End Hunger UK 2018; Bates et al. 2017). The UK food bank
charity, the Trussell Trust, over a year in 2017/18, distributed 1,332,952 three-day emergency food
parcels to people referred to the charity as being in food crisis. Furthermore, a 2003 study in the UK

4 (Schenker 2003) estimated that 40% of adults, and 15% of children, admitted to hospitals were

5 malnourished, and that 70% of undernourishment in the UK was unreported.

In total, more than half the world's population are underweight or overweight (NCD-RisC 2017a), so their diets do not provide the conditions for 'an active and healthy life'. This will be more compromised under the impacts of climate change by changing the availability, access, utilisation, and stability of diets of sufficient nutritional quality as shown in Table 5.2 and discussed in detail below (see Section 5.2).

11

12 **5.1.3** Climate change, gender, and equity

13 Throughout, the chapter considers many dimensions of gender and equity in regard to climate change 14 and the food system (Box 5.1). Climate change impacts differ among diverse social groups depending 15 on factors such as age, ethnicity, ability/disability, sexual orientation, gender, wealth, and class (high 16 confidence) (Vincent and Cull 2014; Kaijser and Kronsell 2014). Poverty, along with socio-economic 17 and political marginalisation, cumulatively put women, children and the elderly in a disadvantaged 18 position in coping with the adverse impacts of the changing climate (UNDP 2013; Skoufias et al. 19 2011). The contextual vulnerability of women is higher due to their differentiated relative power, 20 roles, and responsibilities at the household and community levels (Bryan and Behrman 2013; Nelson 21 et al. 2002). They often have a higher reliance on subsistence agriculture, which will be severely 22 impacted by climate change (Aipira et al. 2017).

Through impacts on food prices (section 5.2.3.1) poor people's food security is particularly threatened. Decreased yields can impact nutrient intake of the poor by decreasing supplies of highly nutritious crops and by promoting adaptive behaviours that may substitute crops that are resilient but less nutritious (Thompson et al. 2012; Lobell and Burke 2010). In Guatemala, food prices and poverty have been correlated with lower micronutrient intakes (Iannotti et al. 2012). In the developed world, poverty is more typically associated with calorically-dense but nutrient-poor diets, obesity, overweight, and other related diseases (Darmon and Drewnowski 2015).

Rural areas are especially affected by climate change (Dasgupta et al. 2014), through impacts on agriculture-related livelihoods and rural income (Mendelsohn et al. 2007) and through impacts on employment. Jessoe et al. (2018) using a 28-year panel on individual employment in rural Mexico, found that years with a high occurrence of heat lead to a reduction in local employment by up to 1.4% with a medium emissions scenario, particularly for wage work and non-farm labour, with impacts on food access. Without employment opportunities in areas where extreme poverty is prevalent, people may be forced to migrate avagemential for anguing conflicts (EAO 2018c)

36 may be forced to migrate, exacerbating potential for ensuing conflicts (FAO 2018a).

Finally, climate change can affect human health in other ways that interact with food utilisation. In many parts of the world where agriculture relies still on manual labour, projections are that heat stress will reduce the hours people can work, and increase their risk (Dunne et al. 2013). For example, Takakura et al (2017) estimates that under RCP8.5, the global economic loss from people working shorter hours to mitigate heat loss may be 2.4–4% of GDP. Furthermore, as discussed by (Watts et al. 2018); people's nutritional status interacts with other stressors and affects their susceptibility to ill

- 43 health (the "utilisation pillar" of food security): so food-insecure people are more likely to be
- 44 adversely affected by extreme heat, for example.
- In the case of food price hikes, those more vulnerable are more affected (Uraguchi 2010), especially
 in urban areas (Ruel et al. 2010), where livelihood impacts are particularly severe for the individuals

and groups that have scarce resources or are socially isolated (Revi et al. 2014; Gasper et al. 2011)
(*high confidence*). These people often lack power and access to resources, adequate urban services
and functioning infrastructure. As climate events become more frequent and intense, this can increase
the scale and depth of urban poverty (Rosenzweig et al. 2018b). Urban floods and droughts may result
in water contamination increasing the incidence of diarrhoeal illness in poor children (Bartlett 2008).
In the near destruction of New Orleans by Hurricane Katrina, about 40,000 jobs were lost (Rosemberg 2010).

8

9 **Box 5.1 Gender, food security, and climate change**

Differentiated impacts, vulnerability, risk perception, behaviours and coping strategies for climate 10 11 change related to food security derive from cultural (gendered) norms, that is, the behaviours, tasks, 12 and responsibilities a society defines as "male" or "female", and the differential gendered access to 13 resources (Paris and Rola-Rubzen 2018; Aberman and Tirado 2014; Lebel et al. 2014; Bee 2016). In 14 many rural areas women often grow most of the crops for domestic consumption and are primarily 15 responsible for storing, processing, and preparing food; handling livestock; gathering food, fodder and 16 fuelwood; managing domestic water supply; and providing most of the labour for post-harvest 17 activities (FAO 2011a). They are mostly impacted through increased hardship, implications for 18 household roles, and subsequent organisational responsibilities (Boetto and McKinnon 2013; Jost et 19 al. 2016). Water scarcity can particularly affect women because they need to spend more time and 20 energy to collect water, where they may be more exposed to physical and sexual violence (Sommer et 21 al. 2015; Aipira et al. 2017). They may be forced to use unsafe water in the household increasing risk 22 of water-borne diseases (Parikh 2009). Climate change also has differentiated gendered impacts on 23 livestock-holders food security (McKune et al. 2015; Ongoro and Ogara 2012; Fratkin et al. 2004) 24 (See Supplementary Material Table SM5.1).

25 Gender dimensions of the four pillars

Worldwide, women play a key role in food security (World Bank 2015) and the four pillars of food security have strong gender dimensions (Thompson 2018). In terms of food availability, women tend to have less access to productive resources, including land, and thus less capacity to produce food (Cross-chapter box 11: Gender in Chapter 7).

In terms of food access, gendered norms in how food is divided at mealtimes may lead to smaller food
portions for women and girls. Women's intra-household inequity limits their ability to purchase food;
limitations also include lack of women's mobility impacting trips to the market and lack of decisionmaking within the household (Ongoro and Ogara 2012; Mason et al. 2017; Riley and Dodson 2014).

In terms of food utilisation, men, women, children and the elderly have different nutritional needs(e.g., during pregnancy or breast-feeding).

In terms of stability, women are more likely to be disproportionately affected by price spikes
(Vellakkal et al. 2015; Arndt et al. 2016; Hossain and Green 2011; Darnton-Hill and Cogill 2010;
Cohen and Garrett 2010; Kumar and Quisumbing 2013) because when food is scarce women reduce
food consumption relative to other family members, although these norms vary according to age,
ethnicity, culture, region, and social position, as well as by location in rural or urban areas (AroraJonsson 2011; Goh 2012; Niehof 2016; Ongoro and Ogara 2012).

42 Integrating gender into adaptation

Women have their own capabilities to adapt to climate change. In the Pacific Islands, women hold
critical knowledge on where or how to find clean water; which crops to grow in a flood or a drought
season; how to preserve and store food and seeds ahead of approaching storms, floods or droughts;

and how to carry their families through the recovery months. They also play a pivotal role in
managing household finances and investing their savings in education, health, livelihoods, and other
activities that assist their families to adapt and respond to climate effects (Aipira et al. 2017).
Decreasing women's capacity to adapt to the impacts of climate change also decreases that of the
household (Bryan and Behrman 2013).

However, gender norms and power inequalities also shape the ability of men, women, boys, girls and
the elderly to adapt to climate risks (Rossi and Lambrou 2008). For example, women pastoralists in
the Samburu district of Kenya cannot make decisions affecting their lives, limiting their adaptive
capacity (Ongoro and Ogara 2012).

10 Participation in decision-making and politics, division of labour, resource access and control, and knowledge and skills (Nelson and Stathers 2009) are some of the barriers to adaptation. Women's 11 12 adaptive capacity is also diminished because their work often goes unrecognised (Rao 2005; Nelson 13 and Stathers 2009). Many of women's activities are not defined as "economically active employment" 14 in national accounts (FAO 2011a). This non-economic status of women's activities implies that they 15 are not included in wider discussions of priorities or interventions for climate change. Their perspectives and needs are not met; and thus, interventions, information, technologies, and tools 16 17 promoted are potentially not relevant, and even can increase discrimination (Alston 2009; Edvardsson 18 Björnberg and Hansson 2013; Huynh and Resurreccion 2014).

Where gender-sensitive policies to climate change may exist, effective implementation in practice of gender equality and empowerment may not be achieved on the ground due to lack of technical capacity, financial resources and evaluation criteria, as shown in the Pacific Islands (Aipira et al. 2017). Thus, corresponding institutional frameworks that are well-resourced, coordinated, and informed are required, along with adequate technical capacity within government agencies, NGOs and project teams, to strength collaboration and promote knowledge sharing (Aipira et al. 2017).

25 Women's empowerment: Synergies among adaptation, mitigation, and food security

Empowered and valued women in their societies increases their capacity to improve food security 26 27 under climate change, make substantial contributions to their own well-being, to that of their families and of their communities (Langer et al. 2015; Ajani et al. 2013; Alston 2014) (high confidence). 28 29 Women's empowerment includes economic, social and institutional arrangements and may include 30 targeting men in integrated agriculture programs to change gender norms and improve nutrition (Kerr 31 et al. 2016). Empowerment through collective action and groups-based approaches in the near-term 32 has the potential to equalise relationships on the local, national and global scale (Ringler et al. 2014). 33 Empowered women are crucial to creating effective synergies among adaptation, mitigation, and food 34 security.

35 In Western Kenya, widows in their new role as main livelihood providers invested in sustainable 36 innovations like rainwater harvesting systems and agroforestry (this can serve as both adaptation and mitigation), and worked together in formalised groups of collective action (Gabrielsson and Ramasar 37 38 2013) to ensure food and water security. In Nepal, women's empowerment had beneficial outcomes in 39 maternal and children nutrition, reducing the negative effect of low production diversity (Malapit et 40 al. 2015). Integrated nutrition and agricultural programs have increased women's decision-making 41 power and control over home gardens in Burkina Faso (van den Bold et al. 2015) with positive 42 impacts on food security.

43

44 5.1.4 Food systems in AR5, SR1.5, and the Paris Agreement

Food, and its relationship to the environment and climate change, has grown in prominence since theRio Declaration in 1992, where food production is Chapter 14 of Agenda 21, to the Paris Agreement

Subject to Copy-editing Do Not Cite, Quote or Distribute of 2015, which includes the need to ensure food security under the threat of climate change on its first
 page. This growing prominence of food is reflected in recent IPCC reports, including its Fifth
 Assessment Report (IPCC 2014a) and the Special Report on Global Warming of 1.5°C (SR1.5) (IPCC 2018a).

4 5

6 5.1.4.1 Food systems in AR5 and SR1.5

7 The IPCC Working Group (WG) II AR5 chapter on Food Security and Food Production Systems 8 broke new ground by expanding its focus beyond the effects of climate change primarily on 9 agricultural production (crops, livestock and aquaculture) to include a food systems approach as well as directing attention to undernourished people (Porter et al. 2014). However, it focused primarily on 10 11 food production systems due to the prevalence of studies on that topic (Porter et al. 2017). It highlighted that a range of potential adaptation options exist across all food system activities, not just 12 in food production, and that benefits from potential innovations in food processing, packaging, 13 14 transport, storage, and trade were insufficiently researched at that time.

The IPCC WG III AR5 chapter on Agriculture, Forestry and Other Land Use (AFOLU) assessed mitigation potential considering not only the supply, but also the demand side of land uses, by consideration of changes in diets; it also included food loss and waste (Smith et al. 2014). AR5 focused on crop and livestock activities within the farm gate and land use and land use change dynamics associated with agriculture. It did not take a full food system approach to emissions estimates that includes processing, transport, storage, and retail.

21 The IPCC WG II AR5 Rural Areas chapter (Revi et al. 2014) found that farm households in 22 developing countries are vulnerable to climate change due to socio-economic characteristics and non-23 climate stressors, as well as climate risks (Dasgupta et al. 2014). They also found that a wide range of 24 on-farm and off-farm climate change adaptation measures are already being implemented and that the 25 local social and cultural context played a prominent role in the success or failure of different 26 adaptation strategies for food security, such as trade, irrigation or diversification. The IPCC WG II 27 AR5 Urban Areas chapter found that food security of people living in cities was severely affected by 28 climate change through reduced supplies, including urban-produced food, and impacts on 29 infrastructure, as well as a lack of access to food. Poor urban dwellers are more vulnerable to rapid 30 changes of food prices due to climate change.

Many climate change response options in IPCC WG II and WG III AR5 (IPCC 2014b) address 1 2 incremental adaptation or mitigation responses separately rather than being inclusive of more 3 systemic or transformational changes in multiple food systems that are large-scale, in depth, and 4 rapid, requiring social, technological, organisational and system responses (Rosenzweig and Solecki 2018; Mapfumo et al. 2017; Termeer et al. 2017). In many cases, transformational change will require 5 6 integration of resilience and mitigation across all parts of the food system including production, 7 supply chains, social aspects, and dietary choices. Further, these transformational changes in the food 8 system need to encompass linkages to ameliorative responses to land degradation (see Chapter 4), 9 desertification (see Chapter 3), and declines in quality and quantity of water resources throughout the

10 food-energy-water nexus (Chapter 2; Section 5.7).

The IPCC Special Report on Global Warming of 1.5°C found that climate-related risks to food
 security are projected to increase with global warming of 1.5°C and increase further with 2°C (IPCC
 2018a).

14

15 5.1.4.2 Food systems and the Paris Agreement

To reach the temperature goal put forward in the Paris Agreement of limiting warming to well below 16 17 2°C, and pursuing efforts to limit warming to 1.5°C, representatives from 196 countries signed the 18 United Nations Framework Convention on Climate Change (UNFCCC) Paris Agreement (UNFCCC 19 2015a) in December 2015. The Agreement put forward a temperature target of limiting warming to 20 well below 2°C, and pursuing efforts to limit warming to 1.5°C. Under the Paris Agreement, Parties 21 are expected to put forward their best efforts through nationally determined contributions (NDCs) and 22 to strengthen these efforts in the years ahead. Article 2 of the Agreement makes clear the agreement is 23 within "the context of sustainable development" and states actions should be "in a manner that does 24 not threaten food production" to ensure food security.

25 Many countries have included food systems in their mitigation and adaptation plans as found in their 26 NDCs for the Paris Agreement (Rosenzweig et al. 2018a). Richards et al. (2015) analysed 160 Party 27 submissions and found that 103 include agricultural mitigation; of the 113 Parties that include 28 adaptation in their NDCs, almost all (102) include agriculture among their adaptation priorities. There 29 is much attention to conventional agricultural practices that can be climate-smart and sustainable (e.g., 30 crop and livestock management), but less to the enabling services that can facilitate uptake (e.g., climate information services, insurance, credit). Considerable finance is needed for agricultural 31 32 adaptation and mitigation by least developed countries - in the order of USD 3 billion annually for 33 adaptation and USD 2 billion annually for mitigation, which may be an underestimate due to a small 34 sample size (Richards et al. 2015). On the mitigation side, none of the largest agricultural emitters 35 included sector-specific contributions from the agriculture sector in their NDCs, but most included 36 agriculture in their economy-wide targets (Richards et al. 2018).

37 Carbon dioxide removal (CDR). A key aspect regarding the implementation of measures to achieve 38 the Paris Agreement goals involves measures related to carbon dioxide removal (CDR) through 39 bioenergy (Sections 5.5 and 5.6). To reach the temperature target put forward of limiting warming to 40 well below 2° C, and pursuing efforts to limit warming to 1.5° C, large investments and abrupt changes 41 in land use will be required to advance bioenergy with carbon capture and sequestration (BECCS), 42 afforestation and reforestation (AR), and biochar technologies. Existing scenarios estimate the global 43 area required for BECCS alone to help limit warming to 1.5°C in the range of 109-990 Mha, most 44 commonly around 380-700 Mha.

45 Most scenarios assume very rapid deployment between 2030 and 2050, reaching rates of expansion in 46 land use in 1.5°C scenarios exceeding 20 M ha yr⁻¹, which are unprecedented for crops and forestry

40 reported in the FAO database from 1961. Achieving the 1.5 °C target would thus result in major

competing demands for land between climate change mitigation and food production, with cascading
 impacts on food security.

This chapter assesses how the potential conflict for land could be alleviated by sustainable intensification to produce food with a lower land footprint (Section 5.6, Cross-Chapter Box 6: Agricultural intensification). To accomplish this, farmers would need to produce the same amount of food with lower land requirement, which depends on technology, skills, finance, and markets. Achieving this would also rely on demand-side changes including dietary choices that enable reduction of the land footprint for food production while still meeting dietary needs. Transitions required for such transformative changes in food systems are addressed in Section 5.7.

10

11 5.1.4.3 Charting the future of food security

12 This chapter utilises the common framework of the Representative Concentration Pathways (RCPs) 13 and the Shared Socio-economic Pathways (SSPs) (Popp et al. 2017; Riahi et al. 2017; Doelman et al. 14 2018) to assess the impacts of future GHG emissions, mitigation measures, and adaptation on food 15 security (See Cross-Chapter Box 1: Scenarios in Chapter 1, Section 5.2 and 5.6).

New work utilising these scenario approaches has shown that the food system externalises costs onto human health and the environment (Springmann et al. 2018a; Swinburn et al. 2019; Willett et al. 2019), leading to calls for transforming the food system to deliver better human and sustainability outcomes (Willett et al. 2019; IAP 2018; Development Initiatives 2018; Lozano et al. 2018). Such a transformation could be an important lever to address the complex interactions between climate change and food security. Through acting on mitigation and adaptation in regard to both food demand

- and food supply we assess the potential for improvements to both human health and the Sustainable
- 23 Development Goals (Section 5.6).

24 This chapter builds on the food systems and scenario approaches followed by AR5 and its focus on 25 climate change and food security, but new work since AR5 has extended beyond production to how 26 climate change interacts with the whole food system. The analysis of climate change and food 27 insecurity has expanded beyond undernutrition to include the overconsumption of unhealthy massproduced food high in sugar and fat, which also threatens health in different but highly damaging 28 29 ways and the role of dietary choices and consumption in greenhouse gas emissions. It focused on 30 land-based food systems, though highlighting in places the contributions of freshwater and marine 31 production.

32 The chapter assesses new work on the observed and projected effects of CO_2 concentrations on the nutritional quality of crops (Section 5.2.4.2) and emphasises the role of extreme climate events 33 34 (Section 5.2.5.1), social aspects including gender and equity (Box 5.1. and Cross-chapter Box 11: 35 Gender in Chapter 7), and dietary choices (Section 5.4.6, 5.5.2). Other topics with considerable new 36 literature include impacts on smallholder farming systems (Section 5.2.2.6), food loss and waste 37 (Section 5.5.2.5), and urban and peri-urban agriculture (Section 5.6.5). The chapter explores the 38 potential competing demands for land that mitigation measures to achieve temperature targets may 39 engender, with cascading impacts on food production, food security, and farming systems (Section 40 5.6), and the enabling conditions for achieving the mitigation and adaptation in equitable and 41 sustainable ways (Section 5.7). Section 5.8 presents challenges to future food security, including food 42 price spikes, migration, and conflict.

43

5.2 Impacts of climate change on food systems

There are many routes by which climate change can impact food security and thus human health (Watts et al. 2018; Fanzo et al. 2017). One major route is via climate change affecting the amount of food, both from direct impacts on yields (Section 5.2.2.1) and indirect effects through climate change's impacts on water availability and quality, pests and diseases (Section 5.2.2.3), and pollination services (Section 5.2.2.4). Another route is via changing CO_2 in the atmosphere, affecting biomass and nutritional quality (Section 5.2.4.2). Food safety risks during transport and storage can also be exacerbated by changing climate (Section 5.2.4.1).

9 Further, the direct impacts of changing weather can affect human health through the agricultural 10 workforce's exposure to extreme temperatures (Section 5.2.5.1). Through changing metabolic 11 demands and physiological stress for people exposed to extreme temperatures, there is also the 12 potential for interactions with food availability: people may require more food to cope, whilst at the 13 same time being impaired from producing it (Watts et al. 2018). All these factors have the potential to 14 alter both physical health as well as cultural health, through changing the amount, safety and quality 15 of food available for individuals within their cultural context.

16 This section assesses recent literature on climate change impacts on the four pillars of food security:

17 availability (Section 5.2.2), access (Section 5.2.3), utilisation (Section 5.2.4), and stability (Section

18 5.2.5). It considers impacts on the food system from climate changes that are already taking place and

19 how impacts are projected to occur in the future. See Supplementary Material Section SM5.2 for

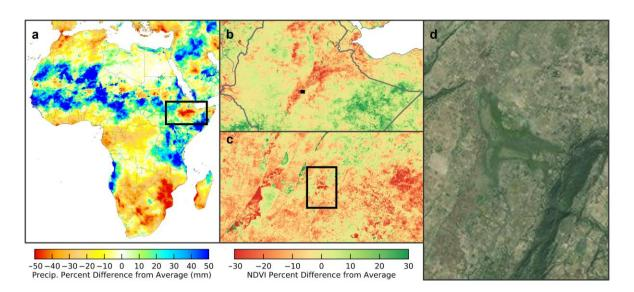
20 discussion of detection and attribution and improvement in projection methods.

21

22 **5.2.1** Climate drivers important to food security

23 Climate drivers relevant to food security and food systems include temperature-related, precipitation-24 related, and integrated metrics that combine these and other variables. These are projected to affect 25 many aspects of the food security pillars (FAO 2018b) (see Supplementary Material Table SM5.2 and Chapter 6 for assessment of observed and projected climate impacts). Climate drivers relevant to food 26 27 production and availability may be categorised as modal climate changes (e.g., shifts in climate 28 envelopes causing shifts in cropping varieties planted), seasonal changes (e.g., warming trends 29 extending growing seasons), extreme events (e.g., high temperatures affecting critical growth periods, 30 flooding/droughts), and atmospheric conditions (e.g., CO2 concentrations, short-lived climate 31 pollutants (SLCPs), and dust). Water resources for food production will be affected through changing 32 rates of precipitation and evaporation, ground water levels, and dissolved oxygen content (Cruz-33 Blanco et al. 2015; Sepulcre-Canto et al. 2014; Huntington et al. 2017; Schmidtko et al. 2017). 34 Potential changes in major modes of climate variability can also have widespread impacts such as 35 occurred during late 2015 to early 2016 when a strong El Niño contributed to regional shifts in precipitation in the Sahel region. Significant drought across Ethiopia resulted in widespread crop 36 failure and more than 10 million people in Ethiopia required food aid (U.S. Department of State 2016; 37 38 Huntington et al. 2017) (see Figure 5.3).

39



1 2 3

6

7

8 9

Figure 5.3 Precipitation anomaly and vegetation response in Fastern Africa. (a) Sep 2015–Feb 2016 Climate Hazards Group Infrared Precipitation with Station (CHIRPS) precipitation anomaly over Africa 4 relative to the 1981–2010 average shows that large areas of Ethiopia received less than half of normal precipitation. Consequently, wides pread impacts to agricultural productivity, especially within pastoral regions, were present across Ethiopia as evidenced by (d) reduced greenness in remote sensing images. (b) MODIS NDVI anomalies for Sep 2015-Feb 2016 relative to 2000-2015 average are shown for the inset box in (a). (c) Landsat NDVI anomalies for Sep 2015–Feb 2016 relative to 2000–2015 average are shown for the inset box in (b) (Huntington et al. 2017).

10 Other variables that affect agricultural production, processing, and/or transport are solar radiation, wind, humidity, and (in coastal areas) salinisation and storm surge (Mutahara et al. 2016; Myers et al. 11 12 2017). Extreme climate events resulting in inland and coastal flooding, can affect the ability of people to obtain and prepare food (Rao et al. 2016; FAO et al. 2018). For direct effects of atmospheric CO₂ 13 14 concentrations on crop nutrient status see Section 5.2.4.2.

15

16 5.2.1.1 Short-lived climate pollutants

17 The important role of short-lived climate pollutants such as ozone and black carbon is increasingly 18 emphasised since they affect agricultural production through direct effects on crops and indirect 19 effects on climate (Emberson et al. 2018; Lal et al. 2017; Burney and Ramanathan 2014; Ghude et al. 20 2014) (see Chapters 2 and 4). Ozone causes damage to plants through damages to cellular metabolism 21 that influence leaf-level physiology to whole-canopy and root-system processes and feedbacks; these impacts affect leaf-level photosynthesis senescence and carbon assimilation, as well as whole-canopy 22 23 water and nutrient acquisition and ultimately crop growth and yield (Emberson et al. 2018). Using 24 atmospheric chemistry and a global integrated assessment model, Chuwah et al. (2015) found that 25 without a large decrease in air pollutant emissions, high ozone concentration could lead to an increase in crop damage of up to 20% in agricultural regions in 2050 compared to projections in which 26 27 changes in ozone are not accounted for. Higher temperatures are associated with higher ozone 28 concentrations; C3 crops are sensitive to ozone (e.g., soybeans, wheat, rice, oats, green beans, 29 peppers, and some types of cottons) and C4 crops are moderately sensitive (Backlund et al. 2008).

30 Methane increases surface ozone which augments warming-induced losses and some quantitative analyses now include climate, long-lived (CO₂) and mulitple short-lived pollutants (CH₄, O₃) 31 32 simultaneously (Shindell et al. 2017; Shindell 2016). Reduction of tropospheric ozone and black carbon can avoid premature deaths from outdoor air pollution and increases annual crop yields 33 34 (Shindell et al. 2012). These actions plus methane reduction can influence climate on shorter time scales than those of carbon dioxide-reduction measures. Implementing them substantially reduces the
 risks of crossing the 2°C threshold and contributes to achievement of the SDGs (Haines et al. 2017;

3 Shindell et al. 2017).

4

5 5.2.2 Climate change impacts on food availability

6 Climate change impacts food availability through its effect on the production of food and its storage,
7 processing, distribution, and exchange.

8

9 5.2.2.1 Impacts on crop production

10 Observed impacts. Since AR5, there have been further studies that document impacts of climate change on crop production and related variables (See Supplementary Material Table SM5.3). There 11 12 have been also a few studies that demonstrate a strengthening relationship between observed climate variables and crop yields that indicate future expected warming will have severe impacts on crop 13 14 production (Mavromatis 2015; Innes et al. 2015). At the global scale, Iizumi et al. (2018) used a 15 counterfactual analysis and found that climate change between 1981-2010 has decreased global mean 16 yields of maize, wheat, and soybeans by 4.1, 1.8 and 4.5%, respectively, relative to preindustrial 17 climate, even when CO₂ fertilisation and agronomic adjustments are considered. Uncertainties (90% 18 probability interval) in the yield impacts are -8.5 to +.5% for maize, -7.5 to +4.3% for wheat, and -8.419 to -0.5% for soybeans. For rice, no significant impacts were detected. This study suggests that climate 20 change has modulated recent yields on the global scale and led to production losses, and that 21 adaptations to date have not been sufficient to offset the negative impacts of climate change, 22 particularly at lower latitudes.

Dryland settlements are perceived as vulnerable to climate change with regard to food security, particularly in developing countries; such areas are known to have low capacities to cope effectively with decreasing crop yields (Shah et al. 2008; Nellemann et al. 2009). This is of concern because drylands constitute over 40% of the earth's land area, and are home to 2.5 billion people (FAO et al. 2011).

Australia. In Australia, declines in rainfall and rising daily maximum temperatures based on simulations of 50 sites caused water-limited yield potential to decline by 27% from 1990 to 2015, even though elevated atmospheric CO₂ concentrations had a positive effect (Hochman et al. 2017). In New South Wales, high-temperature episodes during the reproduction stage of crop growth were found to have negative effects on wheat yields, with combinations of low rainfall and high temperatures being the most detrimental (Innes et al. 2015).

34 Asia. There are numerous studies demonstrating that climate change is affecting agriculture and food 35 security in Asia. Several studies with remote sensing and statistical data have examined rice areas in 36 northeastern China, the northernmost region of rice cultivation, and found expansion over various 37 time periods beginning in the 1980s, with most of the increase occurring after 2000 (Liu et al. 2014; Wang et al. 2014; Zhang et al. 2017). Rice vield increases have also been found over a similar period 38 39 (Wang et al. 2014). Multiple factors, such as structural adjustment, scientific and technological 40 progress, and government policies, along with regional warming $(1.43^{\circ}C)$ in the past century) 41 (Fenghua et al. 2006) have been put forward as contributing to the observed expanded rice areas and yield in the region. Shi et al. (2013) indicate that there is a partial match between climate change 42 43 patterns and shifts in extent and location of the rice-cropping area (2000-2010).

44 There have also been documented changes in winter wheat phenology in Northwest China (He 2015).

- 45 Consistent with this finding, dates of sowing and emergence of spring and winter wheat were delayed,
- 46 dates of anthesis and maturity was advanced, and length of reproductive growth period was prolonged

from 1981-2011 in a study looking at these crops across China (Liu et al. 2018b). Another study looking in Norwest China demonstrated that there have been changes in the phenology and productivity of spring cotton (Huang and Ji 2015). A study looking at wheat growth and yield in different climate zones of China from 1981-2009 found that impacts were positive in Northern China and negative in Southern China (Tao et al. 2014). Temperature increased across the zones while precipitation changes were not consistent (Tao et al. 2014).

Crop yield studies focusing on India have found that warming has reduced wheat yields by 5.2% from
1981 to 2009, despite adaptation (Gupta et al. 2017); that maximum daytime temperatures have risen
along with some night-time temperatures (Jha and Tripathi 2017).

Agriculture in Pakistan has also been affected by climate change. From 1980 to 2014, spring maize growing periods have shifted an average of 4.6 days per decade earlier, while sowing of autumn maize has been delayed 3.0 days per decade (Abbas et al. 2017). A similar study with sunflower showed that increases in mean temperature from 1980 to 2016 were highly correlated with shifts in sowing, emergence, anthesis, and maturity for fall and spring crops (Tariq et al. 2018).

15 Mountain people in the Hindu-Kush Himalayan region encompassing parts of Pakistan, India, Nepal, and China, are particularly vulnerable to food insecurity related to climate change because of poor 16 17 infrastructure, limited access to global markets, physical isolation, low productivity, and hazard 18 exposure, including Glacial Lake Outburst Floods (GLOFs) (Rasul et al. 2019; Rasul 2010; Tiwari 19 and Joshi 2012; Huddleston et al. 2003; Ward et al. 2013; FAO 2008; Nautival et al. 2007; Din et al. 20 2014). Surveys have been conducted to determine how climate-related changes have affected food 21 security (Hussain et al. 2016; Shrestha and Nepal 2016) with results showing that the region is 22 experiencing an increase in extremes, with farmers facing more frequent floods as well as prolonged 23 droughts with ensuing negative impacts on agricultural yields and increases in food insecurity 24 (Hussain et al. 2016; Manzoor et al. 2013).

25 South America. In another mountainous region, the Andes, inhabitants are also beginning to 26 experience changes in the timing, severity, and patterns of the annual weather cycle. Data collected 27 through participatory workshops, semi-structured interviews with agronomists, and qualitative 28 fieldwork from 2012 to 2014 suggest that in Colomi, Bolivia climate change is affecting crop yields 29 and causing farmers to alter the timing of planting, their soil management strategies, and the use and 30 spatial distribution of crop varieties (Saxena et al. 2016). In Argentina, there has also been in increase in yield variability of maize and soybeans (Iizumi and Ramankutty 2016). These changes have had 31 32 important implications for the agriculture, human health, and biodiversity of the region (Saxena et al. 33 2016).

34 Africa. In recent years, yields of staple crops such as maize, wheat, sorghum, and fruit crops, such as 35 mangoes, have decreased across Africa, widening food insecurity gaps (Ketiem et al. 2017). In 36 Nigeria, there have been reports of climate change having impacts on the livelihoods of arable crop 37 farmers (Abiona et al. 2016; Ifeanyi-obi et al. 2016; Onyeneke 2018). The Sahel region of Cameroon 38 has experienced an increasing level of malnutrition, partly due to the impact of climate change since 39 harsh climatic conditions leading to extreme drought have a negative influence on agriculture 40 (Chabejong 2016).

Utilising farmer interviews in Abia State, Nigeria, researchers found that virtually all responders agreed that the climate was changing in their area (Ifeanyi-obi et al. 2016). With regard to management responses, a survey of farmers from Anambra State, Nigeria showed that farmers are adapting to climate change by utilising such techniques as mixed cropping systems, crop rotation, fertiliser application (Onyeneke et al. 2018). In Ebonyi State, Nigeria, Eze (2017) interviewed 160 women cassava farmers and found the major climate change risks in production to be severity of high temperature stress, variability in relative humidity, and flood frequency.

Europe. The impacts of climate change are varied across the continent. Moore and Lobell (2015) 1 2 showed that climate trends are affecting European crop yields, with long-term temperature and 3 precipitation trends since 1989 reducing continent-wide wheat and barley yields by 2.5% and 3.8%. 4 respectively, and having slightly increased maize and sugar beet yields. Though these aggregate 5 affects appear small, the impacts are not evenly distributed. In cooler regions such as the United Kingdom and Ireland, the effect of increased warming has been ameliorated by an increase in rainfall. 6 7 Warmer regions, such as Southern Europe, have suffered more from the warming; in Italy this effect 8 has been amplified by a drying, leading to yield declines of 5% or greater.

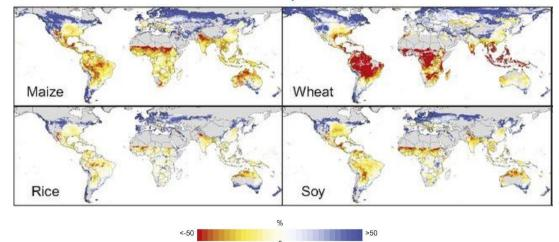
9 Another study examining the impacts of recent climate trends on cereals in Greece showed that crops are clearly responding to changes in climate – and demonstrated via statistical analysis that significant 10 11 impacts on wheat and barley production are expected at the end of the twenty-first century 12 (Mavromatis 2015). In the Czech Republic, a study documented positive long-term impacts of recent 13 warming on yields of fruiting vegetables (cucumbers and tomatoes) (from 4.9 to 12% per 1°C 14 increase in local temperature) but decreases in yield stability of traditionally grown root vegetables in 15 the warmest areas of the country (Potopová et al. 2017). A study in Hungary also indicated the 16 increasingly negative impacts of temperature on crops and indicated that a warming climate is at least 17 partially responsible for the stagnation or reduction in crop yields since the mid-1980s in Eastern 18 Europe (Pinke and Lövei 2017).

In summary, climate change is already affecting some aspects of food security (*high confidence*). Recent studies in both large-scale and smallholder farming systems document declines in crop productivity related to rising temperatures and changes in precipitation. Evidence for climate change impacts (e.g., declines and stagnation in yields, changes in sowing and harvest dates, increased infestation of pests and diseases, and declining viability of some crop varieties) is emerging from detection and attribution studies and indigenous and local knowledge in Australia, Europe, Asia, Africa, North America, and South America (*medium evidence, robust agreement*).

Projected impacts. Climate change effects have been studied on a global scale following a variety of methodologies that have recently been compared (Lobell and Asseng 2017; Zhao et al. 2017a; Liu et al. 2016). Approaches to study global and local changes include global gridded crop model simulations (e.g., (Deryng et al. 2014)), point-based crop model simulations (e.g., (Asseng et al. 2015)), analysis of point-based observations in the field (e.g., (Zhao et al. 2016)), and temperatureyield regression models (e.g., (Auffhammer and Schlenker 2014)). For an evaluation of model skills see e.g., used in AgMIP see Müller et al. (2017b).

33 Results from Zhao et al. (2017a) across different methods consistently showed negative temperature 34 impacts on crop yield at the global scale, generally underpinned by similar impacts at country and site 35 scales. A limitation of Zhao et al. (2017a) is that it is based on the assumption that yield responses to 36 temperature increase are linear, while yield response differs depending on growing season 37 temperature level. Iizumi et al. (2017) showed that the projected global mean yields of maize and 38 soybean at the end of this century do decrease monotonically with warming, whereas those of rice and 39 wheat increase with warming and level off at a warming of about 3°C (2091-2100 relative to 1850-40 1900).

41 Empirical statistical models have been applied widely to different cropping systems, at multiple 42 scales. Analyses using statistical models for maize and wheat tested with global climate model 43 scenarios found that the RCP4.5 scenario reduced the size of average yield impacts, risk of major 44 slowdowns, and exposure to critical heat extremes compared to RCP8.5 in the latter decades of the 45 21st century (Tebaldi and Lobell 2018). Impacts on crops grown in the tropics are projected to be 46 more negative than in mid- to high-latitudes as stated in AR5 and confirmed by recent studies (e.g., 47 (Levis et al. 2018)). These projected negative effects in the tropics are especially pronounced under conditions of explicit nitrogen stress (Figure 5.4) (Rosenzweig et al. 2014). 48



GGCMs with explicit N stress

1

2

3 Figure 5.4 Median yield changes (%) for RCP8.5 (2070–2099 in comparison to 1980–2010 baseline) with 4 CO₂ effects and explicit nitrogen stress over five GCMs x four Global Gridded Crop Models (GGCMs) 5 for rainfed maize, wheat, rice, and soy (20 ensemble members from EPIC, GEPIC, pDSSAT, and 6 PEGASUS; except for rice which has 15). Gray areas indicate historical areas with little to no vield 7 capacity. All models use a 0.5° grid, but there are differences in grid cells simulated to represent 8 agricultural land. While some models simulated all land areas, others simulated only potential suitable 9 cropland area according to evolving climatic conditions; others utilised historical harvested areas in 2000 10 according to various data sources (Rosenzweig et al. 2014).

11 Reyer et al. (2017b) examined biophysical impacts in five world regions under different warming 12 scenarios - 1, 1.5, 2, and 4 °C warming. For the Middle East and Northern Africa region a significant 13 correlation between crop yield decrease and temperature increase was found, regardless of whether 14 the effects of CO_2 fertilisation or adaptation measures are taken into account (Waha et al. 2017). For 15 Latin America and the Caribbean the relationship between temperature and crop yield changes was 16 only significant when the effect of CO_2 fertilisation is considered (Reyer et al. 2017a).

17 A review of recent scientific literature found that projected yield loss for West Africa depends on the

18 degree of wetter or drier conditions and elevated CO₂ concentrations (Sultan and Gaetani 2016). Faye

19 et al. (2018b) in a crop modelling study with RCPs 4.5 and 8.5 found that climate change could have

20 limited effects on peanut yield in Senegal due to the effect of elevated CO₂ concentrations.

21 Crop productivity changes for $1.5^{\circ}C$ and $2.0^{\circ}C$. The IPCC Special Report on Global Warming of 1.5°C found that aligned right to food accurity are projected to increase with global warming

1.5°C found that climate-related risks to food security are projected to increase with global warming
 of 1.5°C and increase further with 2°C (IPCC 2018b). These findings are based among others on

23 of 1.5°C and increase further with 2°C (IPCC 2018b). These findings are based among others on 24 Schleussner et al. (2018); Rosenzweig et al. (2018a); Betts et al. (2018), Parkes et al. (2018) and Faye

et al. (2018a). The importance of assumptions about CO_2 fertilisation was found to be significant by

26 Ren et al. (2018) and Tebaldi and Lobell (2018)

AgMIP coordinated global and regional assessment (CGRA) results confirm that at the global scale, there are mixed results of positive and negative changes in simulated wheat and maize yields, with declines in some breadbasket regions, at both 1.5°C and 2.0°C (Rosenzweig et al. 2018a). In conjunction with price changes from the global economics models, productivity declines in the Punjab, Pakistan resulted in an increase in vulnerable households and poverty rate (Rosenzweig et al. 2018a).

33 *Crop suitability.* Another method of assessing the effects of climate change on crop yields that 34 combined observations of current maximum-attainable yield with climate analogues also found strong 35 reductions in attainable yields across a large fraction of current cropland by 2050 (Pugh et al. 2016).

Subject to Copy-editing Do Not Cite, Quote or Distribute 1 However, the study found the projected total land area in 2050, including regions not currently used

for crops, climatically suitable for a high attainable yield similar to today. This indicates that large shifts in land-use patterns and crop choice will likely be necessary to sustain production growth and keep pace with current trajectories of demand.

5 Fruits and vegetables. Understanding the full range of climate impacts on fruits and vegetables is important for projecting future food security, especially related to dietary diversity and healthy diets. 6 7 However, studies for vegetables are very limited (Bisbis et al. 2018). Of the 174 studies considered in 8 a recent review only 14 described results of field or greenhouse experiments studying impacts of 9 increased temperatures on yields of different root and leafy vegetables, tomatoes and legumes (Scheelbeek et al. 2018). Bisbis et al. (2018) found similar effects for vegetables as have been found 10 11 for grain crops, that is, the effect of increased CO₂ on vegetables is mostly beneficial for production, 12 but may alter internal product quality, or result in photosynthetic down-regulation. Heat stress reduces 13 fruit set of fruiting vegetables, and speeds up development of annual vegetables, shortening their time 14 for photoassimilation. Yield losses and impaired product quality result, thereby increasing food loss 15 and waste. On the other hand, a longer growing season due to warmer temperatures enables a greater 16 number of plantings and can contribute to greater annual yields. However, some vegetables, such as 17 cauliflower and asparagus, need a period of cold accumulation to produce a harvest and warmer 18 winters may not provide those requirements.

For vegetables growing in higher baseline temperatures (>20°C), mean yield declines caused by 4°C warming were 31.5%; for vegetables growing in cooler environments (</= 20°C), yield declines caused by 4°C were much less, on the order of ~5% (Scheelbeek et al. 2018). Rippke et al. (2016)

found that 30–60% of the common bean growing area and 20–40% of the banana growing areas in Africa will lose viability in 2078–2098 with a global temperature increase of 2.6° C and 4° C

respectively. Tripathi et al. (2016) found fruits and vegetable production to be highly vulnerable to climate change at their reproductive stages and also due to potential for greater disease pressure.

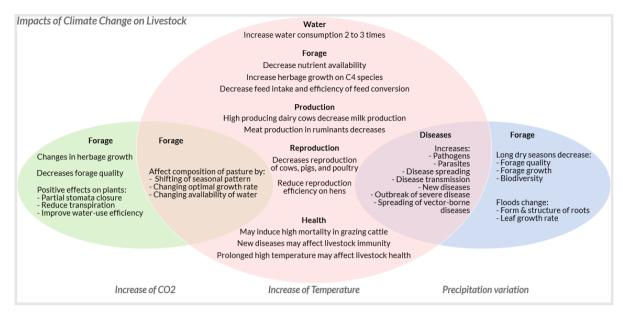
In summary, studies assessed find that climate change will increasingly be detrimental to crop productivity as levels of warming progress (*high confidence*). Impacts will vary depending on CO_2 concentrations, fertility levels, and region. Productivity of major commodity crops as well as crops such as millet and sorghum yields will be affected. Studies on fruits and vegetables find similar effects to those projected for grain crops in regard to temperature and CO_2 effects. Total land area climatically suitable for high attainable yield, including regions not currently used for crops, will be similar in 2050 to today.

33

34 5.2.2.2 Impacts on livestock production systems

35 Livestock systems are impacted by climate change mainly through increasing temperatures and 36 precipitation variation, as well as atmospheric carbon dioxide (CO₂) concentration and a combination 37 of these factors. Temperature affects most of the critical factors of livestock production, such as water 38 availability, animal production and reproduction, and animal health (mostly through heat stress) 39 (Figure 5.5). Livestock diseases are mostly affected by increases in temperature and precipitation 40 variation (Rojas-Downing et al. 2017). Impacts of climate change on livestock productivity, 41 particularly of mixed and extensive systems, are strongly linked to impacts on rangelands and 42 pastures, which include the effects of increasing CO_2 on their biomass and nutritional quality. This is 43 critical considering the very large areas concerned and the number of vulnerable people affected 44 (Steinfeld 2010; Morton 2007). Pasture quality and quantity are mainly affected through increases in 45 temperature and CO₂, and precipitation variation.

46



1 2

Figure 5.5 Impacts of climate change on livestock, based on (Rojas-Downing et al. 2017)

3 Among livestock systems, pastoral systems are particularly vulnerable to climate change (Dasgupta et 4 al. 2014) (see Section 5.2.2.6 for impacts on smallholder systems that combine livestock and crops). Industrial systems will suffer most from indirect impacts leading to rises in the costs of water, 5 6 feeding, housing, transport and the destruction of infrastructure due to extreme events, as well as an 7 increasing volatility of the price of feedstuff which increases the level of uncertainty in production 8 (Rivera-Ferre et al. 2016b; Lopez-i-Gelats 2014). Mixed systems and industrial or landless livestock 9 systems could encounter several risk factors mainly due to the variability of grain availability and 10 cost, and low adaptability of animal genotypes (Nardone et al. 2010).

11 Considering the diverse typologies of animal production, from grazing to industrial, Rivera-Ferre et 12 al. (2016b) distinguished impacts of climate change on livestock between those related to extreme 13 events and those related to more gradual changes in the average of climate-related variables. 14 Considering vulnerabilities, they grouped the impacts as those impacting the animal directly, such as 15 heat and cold stress, water stress, physical damage during extremes; and others impacting their 16 environment, such as modification in the geographical distribution of vector-borne diseases, location, 17 quality and quantity of feed and water and destruction of livestock farming infrastructures.

18 With severe negative impacts due to drought and high frequency of extreme events, the average gain 19 of productivity might be cancelled by the volatility induced by increasing variability in the weather. 20 For instance, semiarid and arid pasture will likely have reduced livestock productivity, while 21 nutritional quality will be affected by CO₂ fertilisation (Schmidhuber and Tubiello 2007).

22 **Observed impacts.** Pastoralism is practiced in more than 75% of countries by between 200 and 500 23 million people, including nomadic communities, transhumant herders, and agro-pastoralists 24 (McGahey et al. 2014). Observed impacts in pastoral systems reported in the literature include 25 decreasing rangelands, decreasing mobility, decreasing livestock number, poor animal health, 26 overgrazing, land degradation, decreasing productivity, decreasing access to water and feed, and 27 increasing conflicts for the access to pasture land (López-i-Gelats et al. 2016; Batima et al. 2008; 28 Njiru 2012; Fjelde and von Uexkull 2012; Raleigh and Kniveton 2012; Egeru 2016) (high 29 confidence).

30 Pastoral systems in different regions have been affected differently. For instance, in China changes in 31 precipitation were a more important factor in nomadic migration than temperature (Pei and Zhang

32 2014). There is some evidence that recent years have already seen an increase in grassland fires in

Subject to Copy-editing Do Not Cite, Quote or Distribute 1 parts of China and tropical Asia (IPCC 2012). In Mongolia, grassland productivity has declined by

2 20-30% over the latter half of the 20th centrury, and ewe average weight reduced by 4 kg on an annual

basis, or about 8% since 1980 (Batima et al. 2008). Substantial decline in cattle herd sizes can be due

4 to increased mortality and forced off-take (Megersa et al. 2014). Important but less studied is the

- 5 impact of the interaction of grazing patterns with climate change on grassland composition. (Spence et 6 al. 2014) showed that climate change effects on Mongolia mountain steppe could be contingent on
- 7 land use.

8 Conflicts due to resource scarcity (as well as other socio-political factors (Benjaminsen et al. 2012)) 9 aggravated by climate change has differentiated impact on women. In Turkana, female-headed 10 households have lower access to decision-making on resource use and allocation, investment and

11 planning (Omolo 2011), increasing their vulnerability (Section 5.1.3, Gender Box in Chapter 7).

- 12 Non-climate drivers add vulnerability of pastoral systems to climate change (McKune and Silva 2013). For instance, during environmental disasters, livestock holders have been shown to be more 13 14 vulnerable to food insecurity than their crop-producing counterparts because of limited economic 15 access to food and unfavorable market exchange rates (Nori et al. 2005). Sami reindeers in Finland 16 showed reduced freedom of action in response to climate change due to loss of habitat, increased 17 predation, and presence of economic and legal constraints) (Tyler et al. 2007; Pape and Löffler 2012). 18 In Tibet, emergency aid has provided shelters and privatised communally owned rangeland, which 19 have increased the vulnerability of pastoralists to climate change (Yeh et al. 2014; Næss 2013).
- *Projected impacts.* The impacts of climate change on global rangelands and livestock have received comparatively less attention than the impacts on crop production. Projected impacts on grazing systems include changes in herbage growth (due to changes in atmospheric CO_2 concentrations and rainfall and temperature regimes) and changes in the composition of pastures and in herbage quality, as well as direct impacts on livestock (Herrero et al. 2016b). Droughts and high temperatures in grasslands can also be a predisposing factor for fire occurrence (IPCC 2012).
- 26 Net primary productivity, soil organic carbon, and length of growing period. There are large 27 uncertainties related to grasslands and grazing lands (Erb et al. 2016), especially in regard to net 28 primary productivity (NPP) (Fetzel et al. 2017; Chen et al. 2018). Boone et al. (2017) estimated that 29 the mean global annual net primary production (NPP) in rangelands may decline by 10 g C m⁻² yr⁻¹ in 30 2050 under RCP 8.5, but herbaceous NPP is likely to increase slightly (i.e., average of 3 g C m⁻² yr⁻¹) (Figure 5.6). Results of a similar magnitude were obtained by (Havlík et al. 2015), using EPIC and 31 32 LPJmL on a global basis (Rojas-Downing et al. 2017). According to Rojas-Downing et al. (2017), an increase of 2°C is estimate to negatively impact pasture and livestock production in arid and semiarid 33 34 regions and positively impact humid temperate regions.
- Boone et al. (2017) identified significant regional heterogeneity in responses, with large increases in annual productivity projected in northern regions (e.g., a 21% increase in productivity in the US and Canada) and large declines in western Africa (-46% in sub-Saharan western Africa) and Australia (-17%). Regarding the length of growing period (LGP, average number of growing days per year) (Herrero et al. 2016b) projected reductions in the lower latitudes due to changes in rainfall patterns and increases in temperatures, which indicate increasing limitations of water. They identified 35°C as
- 41 a critical threshold for rangeland vegetation and heat tolerance in some livestock species.

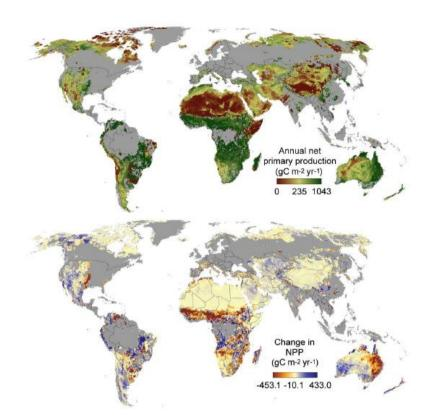


Figure 5.6 Ensemble simulation results for projected annual net primary productivity of rangelands as
simulated in 2000 (top) and their change in 2050 (bottom) under emissions scenario RCP 8.5, with plant
responses enhanced by CO₂ fertilisation. Results from RCP 4.5 and 8.5, with and without positive effects
of atmospheric CO₂ on plant production, differed considerably in magnitude but had similar spatial
patterns, and so results from RCP 8.5 with increasing production are portrayed spatially here and in
other figures. Scale bar labels and the stretch applied to colors are based on the spatial mean value plus
or minus two standard deviations (Boone et al. 2017).

9 Rangeland composition. According to Boone et al. (2017), the composition of rangelands is projected 10 to change as well (see Chapter 3). Bare ground cover is projected to increase, averaging 2.4% across 11 rangelands, with increases projected for the eastern Great Plains, eastern Australia, parts of southern 12 Africa, and the southern Tibetan Plateau. Herbaceous cover declines are projected in the Tibetan 13 Plateau, the eastern Great Plains, and scattered parts of the Southern Hemisphere. Shrub cover is 14 projected to decline in eastern Australia, parts of southern Africa, the Middle East, the Tibetan 15 Plateau, and the eastern Great Plains. Shrub cover could also increase in much of the Arctic and some 16 parts of Africa. In mesic and semi-arid savannahs south of the Sahara, both shrub and tree cover are 17 projected to increase, albeit at lower productivity and standing biomass. Rangelands in western and 18 southwestern parts of the Isfahan province in Iran were found to be more vulnerable to future drying-19 warming conditions (Saki et al. 2018; Jaberalansar et al. 2017).

Soil degradation and expanding woody cover suggest that climate-vegetation-soil feedbacks catalysing shifts toward less productive, possibly stable states (Ravi et al. 2010) may threaten mesic and semi-arid savannahs south of the Sahara (see Chapter 3 and 4). This will also change their suitability for grazing different animal species; switches from cattle, which mainly consume herbaceous plants, to goats or camels are likely to occur as increases in shrubland occur.

25 *Direct and indirect effects on livestock*. Direct impacts of climate change in mixed and extensive 26 production systems are linked to increased water and temperature stress on the animals potentially 27 leading to animal morbidity, mortality and distress sales. Most livestock species have comfort zones between 10°C-30°C, and at temperatures above this animals reduce their feed intake 3–5% per additional degree of temperature (NRC 1981). In addition to reducing animal production, higher

3 temperatures negatively affect fertility (HLPE 2012).

4 Indirect impacts to mixed and extensive systems are mostly related to the impacts on the feed base, 5 whether pastures or crops, leading to increased variability and sometimes reductions in availability 6 and quality of the feed for the animals (Rivera-Ferre et al. 2016b). Reduced forage quality can 7 increase CH₄ emissions per unit of gross energy consumed. Increased risk of animal diseases is also 8 an important impact to all production systems (Bett et al. 2017). These depend on the geographical 9 region, land use type, disease characteristics, and animal susceptibility (Thornton et al. 2009). Also important is the interaction of grazing intensity with climate change. Pfeiffer et al. (2019) estimated 10 11 that in a scenario of mean annual precipitation below 500 mm increasing grazing intensity reduced 12 rangeland productivity and increased annual grass abundance.

- 13 Pastoral systems. In Kenya, some 1.8 million extra cattle could be lost by 2030 because of increased 14 drought frequency, the value of the lost animals and production foregone amounting to USD 630 15 million (Herrero et al. 2010). Martin et al. (2014) assessed impacts of changing precipitation regimes 16 to identify limits of tolerance beyond which pastoral livelihoods could not be secured and found that 17 reduced mean annual precipitation had always negative effects as opposed to increased rainfall 18 variability. Similarly, Martin et al. (2016) found that drought effects on pastoralists in High Atlas in 19 Morocco depended on income needs and mobility options (see Section 5.2.2.6 for additional 20 information about impacts on smallholder farmers).
- 21 In summary, observed impacts in pastoral systems include changes in pasture productivity, lower 22 animal growth rates and productivity, damaged reproductive functions, increased pests and diseases, 23 and loss of biodiversity (*high confidence*). Livestock systems are projected to be adversely affected by 24 rising temperatures, depending on the extent of changes in pasture and feed quality, spread of 25 diseases, and water resource availability (high confidence). Impacts will differ for different livestock 26 systems and for different regions (high confidence). Vulnerability of pastoral systems to climate 27 change is very high (high confidence), and mixed systems and industrial or landless livestock systems 28 could encounter several risk factors mainly due to variability of grain availability and cost, and low 29 adaptability of animal genotypes. Pastoral system vulnerability is exacerbated by non-climate factors 30 (land tenure issues, sedentarisation programs, changes in traditional institutions, invasive species, lack 31 of markets, and conflicts) (high confidence).
- 32

33 5.2.2.3 Impacts on pests and diseases

Climate change is changing the dynamics of pests and diseases of both crops and livestock. The nature and magnitude of future changes is likely to depend on local agro-ecological and management context. This is because of the many biological and ecological mechanisms by which climate change can affect the distribution, population size, and impacts of pests and diseases on food production (Canto et al. 2009; Gale et al. 2009; Thomson et al. 2010; Pangga et al. 2011; Juroszek and von Tiedemann 2013; Bett et al. 2017).

40 These mechanisms include changes in host susceptibility due to CO_2 concentration effects on crop 41 composition and climate stresses; changes in the biology of pests and diseases or their vectors (e.g., 42 more generational cycles, changes in selection pressure driving evolution); mismatches in timing 43 between pests or vectors and their 'natural enemies'; changes in survival or persistence of pests or 44 disease pathogens (e.g., changes in crop architecture driven by CO₂ fertilisation and increased 45 temperature, providing a more favourable environment for persistence of pathogens like fungi), and 46 changes in pest distributions as their "climate envelopes" shift. Such processes may affect pathogens, 47 and their vectors, as well as plant, invertebrate and vertebrate pests. (Latham et al. 2015).

Furthermore, changes in diseases and their management, as well as changing habitat suitability for pests and diseases in the matrix surrounding agricultural fields, have the ability to reduce or exacerbate impacts (Bebber 2015). For example, changes in water storage and irrigation to adapt to rainfall variation have the potential to enhance disease vector populations and disease occurrence (Bett et al. 2017).

6 There is *robust evidence* that pests and diseases have already responded to climate change (Bebber et 7 al. 2014), and many studies have now built predictive models based on current incidence of pests, 8 diseases or vectors that indicate how they may respond in future (e.g., (Caminade et al. 2015; Kim et 9 al. 2015; Kim and Cho 2016; Samy and Peterson 2016; Yan et al. 2017)). Warren et al. (2018) estimate that about 50% of insects, which are often pests or disease vectors, will change ranges by 10 11 about 50% by 2100 under current GHG emissions trajectories. These changes will lead to crop losses 12 due to changes in insect pests (Deutsch et al. 2018) and weed pressure (Ziska et al. 2018), and thus 13 affect pest and disease management at the farm level (Waryszak et al. 2018). For example, Samy and 14 Peterson (2016) modelled Blue-tongue virus (BTV), which is spread by biting Culicodes midges, 15 finding that the distribution of BTV is likely to be extended, particularly in central Africa, the US, and 16 western Russia.

17 There is some evidence (medium confidence) that exposure will, on average, increase (Bebber and

Gurr 2015; Yan et al. 2017), although there are a few examples where changing stresses may limit the
 range of a vector. There is also a general expectation that perturbations may increase the likelihood of

20 pest and disease outbreaks by disturbing processes that may currently be at some quasi-equilibrium 21 (Canto et al. 2009; Thomson et al. 2010; Pangga et al. 2011). However, in some places, and for some

diseases, risks may decrease as well as increase (e.g., drying out may reduce the ability of fungi to

23 survive) (Kim et al. 2015; Skelsey and Newton 2015), or Tsetse fly's range may decrease (Terblanche

24 et al. 2008; Thornton et al. 2009).

Pests, diseases, and vectors for both crop and livestock diseases are likely to be altered by climate change (*high confidence*). Such changes are likely to depend on specifics of the local context, including management, but perturbed agroecosystems are more likely, on theoretical grounds, to be subject to pest and disease outbreaks (*low confidence*). Whilst specific changes in pest and disease pressure will vary with geography, farming system, pest/pathogen – increasing in some situations decreasing in others – there is robust evidence, with *high agreement*, that pest and disease pressures are likely to change; such uncertainty requires robust strategies for pest and disease mitigation.

32

33 5.2.2.4 Impacts on pollinators

34 Pollinators play a key role on food security globally (Garibaldi et al. 2016). Pollinator-dependent 35 crops contribute up to 35% of global crop production volume and are important contributors to 36 healthy human diets and nutrition (IPBES 2016). On a global basis, some 1500 crops require 37 pollination (typically by insects, birds and bats) (Klein et al. 2007). Their importance to nutritional 38 security is therefore perhaps under-rated by valuation methodologies, which, nonetheless, include 39 estimates of the global value of pollination services at over USD 225 billion (2010 prices) (Hanley et 40 al. 2015). As with other ecosystem processes affected by climate change (e.g., changes in pests and 41 diseases), how complex systems respond is highly context-dependent. Thus, predicting the effects of 42 climate on pollination services is difficult (Tylianakis et al. 2008; Schweiger et al. 2010) and 43 uncertain, although there is *limited evidence* that impacts are occurring already (Section 5.2.2.4), and 44 *medium evidence* that there will be an effect.

Pollination services arise from a mutualistic interaction between an animal and a plant – which can be
disrupted by climate's impacts on one or the other or both (Memmott et al. 2007). Disruption can
occur through changes in species' ranges or by changes in timing of growth stages (Settele et al.

2016). For example, if plant development responds to different cues (e.g., day length) from insects (e.g., temperature), the emergence of insects may not match the flowering times of the plants, causing a reduction in pollination. Climate change will affect pollinator ranges depending on species, lifehistory, dispersal ability and location. Warren et al. (2018) estimate that under a 3.2°C warming scenario, the existing range of about 49% of insects will be reduced by half by 2100, suggesting either

6 significant range changes (if dispersal occurs) or extinctions (if it does not). However, in principle,

- 7 ecosystem changes caused by invasions, in some cases, could compensate for the decoupling
- 8 generated between native pollinators and pollinated species (Schweiger et al. 2010).

9 Other impacts include changes in distribution and virulence of pathogens affecting pollinators, such as 10 the fungus Nosema cerana, which can develop at a higher temperature range than the less-virulent 11 Nosema apis; increased mortality of pollinators due to higher frequency of extreme weather events; 12 food shortage for pollinators due to reduction of flowering length and intensity; and aggravation of 13 other threats, such as habitat loss and fragmentation (González-Varo et al. 2013; Goulson et al. 2015; 14 Le Conte and Navajas 2008; Menzel et al. 2006; Walther et al. 2009; IPBES, 2016). The increase in 15 atmospheric CO₂ is also reducing the protein content of pollen, with potential impact on pollination 16 population biology (Ziska et al. 2016).

In summary, as with other complex agroecosystem processes affected by climate change (e.g., changes in pests and diseases), how pollination services respond will be highly context-dependent. Thus, predicting the effects of climate on pollination services is difficult and uncertain, although there is *medium evidence* that there will be an effect.

21

22 5.2.2.5 Impacts on aquaculture

This report focuses on land-based aquaculture; for assessment of impacts on marine fisheries both natural and farmed see the IPCC Special Report on the Ocean and Cryosphere in a Changing Climate (SROCC, forthcoming).

Aquaculture will be affected by both direct and indirect climate change drivers, both in the short and the long-term. Barange et al. (2018) provides some examples of short-term loss of production or infrastructure due to extreme events such as floods, increased risk of diseases, toxic algae and parasites; and decreased productivity due to suboptimal farming conditions; and long-term impacts may include scarcity of wild seed, limited access to freshwater for farming due to reduced precipitation, limited access to feeds from marine and terrestrial sources, decreased productivity due to suboptimal farming conditions, eutrophication and other perturbations.

33 FAO (2014a) assessed the vulnerability of aquaculture stakeholders to non-climate change drivers 34 which add to climate change hazards. Vulnerability arises from discrimination in access to inputs and 35 decision-making; conflicts; infrastructure damage; and dependence on global markets and 36 international pressures. Other non-climate drivers identified by McClanahan et al. (2015), which add 37 vulnerability to fisheries for food security include: declining fishery resources; a North-South divide 38 in investment; changing consumption patterns; increasing reliance on fishery resources for coastal 39 communities; and inescapable poverty traps creating by low net resource productivity and few 40 alternatives. In areas where vulnerability to climate change is heightened, increased exposure to 41 climate change variables and impacts is likely to exacerbate current inequalities in the societies 42 concerned, penalising further already disadvantaged groups such as migrant fishers (e.g. Lake Chad) or women (e.g. employees in Chile's processing industry) (FAO 2014a). 43

In many countries the projected declines co-occur across both marine fisheries and agricultural crops (Blanchard et al. 2017), both of which will impact the aquaculture and livestock sectors (See Supplementary Material Figure SM5.1). Countries with low Human Development Index, trade opportunities and aquaculture technologies are likely to face greater challenges. These cross-sectoral impacts point to the need for a more holistic account of the inter-connected vulnerabilities of food
systems to climate and global change.

3

4 5.2.2.6 Impacts on smallholder farming systems

5 New work has developed farming system approaches that take into account both biophysical and economic processes affected by climate change and multiple activities. Farm households in the 6 7 developing world often rely on a complex mix of crops, livestock, aquaculture, and non-agricultural 8 activities for their livelihoods (Rosenzweig and Hillel 2015; Antle et al. 2015). Across the world, 9 smallholder farmers are considered to be disproportionately vulnerable to climate change because changes in temperature, rainfall and the frequency or intensity of extreme weather events directly 10 affect their crop and animal productivity as well as their household's food security, income and well-11 being (Vignola et al. 2015; Harvey et al. 2014b). For example, smallholder farmers in the Philippines, 12 whose survival and livelihood largely depend on the environment, constantly face risks and bear the 13 14 impacts of the changing climate (Peria et al. 2016).

15 Smallholder farming systems have been recognised as highly vulnerable to climate change (Morton, 2007) because they are highly dependent on agriculture and livestock for their livelihood (Dasgupta et 16 17 al. 2014) (high confidence). In Zimbawe, farmers were found vulnerable due to their marginal 18 location, low levels of technology, and lack of other essential farming resources. Farmers observed high frequency and severity of drought, excessive precipitation, drying up of rivers, dams and wells, 19 20 and changes in timing and pattern of seasons as evidence of climate change, and indicated that prolonged wet, hot, and dry weather conditions resulted in crop damage, death of livestock, soil 21 22 erosion, bush fires, poor plant germination, pests, lower incomes, and deterioration of infrastructure 23 (Mutekwa 2009).

24 In Madagascar, Harvey et al. (2014b) conducted surveyed 600 small farmers and found that chronic 25 food insecurity, physical isolation and lack of access to formal safety nets increased Malagasy 26 farmers' vulnerability to any shocks to their agricultural system, particularly extreme events. In 27 Chitwan, Nepal, occurrence of extreme events and increased variability in temperature has increased 28 the vulnerability of crops to biotic and abiotic stresses and altered the timing of agricultural 29 operations; thereby affecting crop production (Paudel et al. 2014). In Lesotho, a study on subsistence 30 farming found that food crops were the most vulnerable to weather, followed by soil and livestock. Climate variables of major concern were hail, drought and dry spells which reduced crop yields. In 31 32 the Peruvean Altiplan, Sietz et al. (2012) evaluate smallholders' vulnerability to weather extremes with regard to food security and found the relevance of resource scarcity (livestock, land area), 33 34 diversification of activities (lack of alternative income, education deprivation) and income restrictions 35 (harvest failure risk) in shaping vulnerability of smallholders. See Section 5.2.2.6 for observed 36 impacts on smallholder pastoral systems.

37 Projected impacts. By including regional economic models, integrated methods take into account the 38 potential for yield declines to raise prices and thus livelihoods (up to a certain point) in some climate 39 change scenarios. Regional economic models of farming systems can be used to examine the potential 40 for switching to other crops and livestock, as well as the role that non-farm income can play in 41 adaptation (Valdivia et al. 2015; Antle et al. 2015). On the other hand, lost income for smallholders 42 from climate change-related declines, for example in coffee production, can decrease their food 43 security (Hannah et al. 2017).

Farming system methods developed by AgMIP have been used in regional integrated assessments in
Sub-Saharan Africa (Kihara et al. 2015), West Africa (Adiku et al. 2015); East Africa (Rao et al.
2015), South Africa (Beletse et al. 2015), Zimbabwe (Masikati et al. 2015), South Asia (McDermid et
al. 2015), Pakistan (Ahmad et al. 2015), the Indo-Gangetic Basin (Subash et al. 2015), Tamil Nadu

1 (Ponnusamy et al. 2015) and Sri Lanka (Zubair et al. 2015). The assessments found that climate 2 change adds pressure to smallholder farmers across Sub-Saharan Africa and South Asia, with winners

- and losers within each area studied. Temperatures are expected to increase in all locations, and rainfall
- 4 decreases are projected for the western portion of West Africa and Southern Africa, while increases in
- 5 rainfall are projected for eastern West Africa and all study regions of South Asia. The studies project
- 6 that climate change will lead to yield decreases in most study regions except South India and areas in
- 7 central Kenya, as detrimental temperature effects overcome the positive effects of CO₂. These studies
- 8 use AgMIP representative agricultural pathways (RAPs) as a way to involve stakeholders in regional
- 9 planning and climate resilience (Valdivia et al. 2015). RAPs are consistent with and complement the
- 10 RCP/SSP approaches for use in agricultural model intercomparisons, improvement, and impact
- 11 assessments
- 12 New methods have been developed for improving analysis of climate change impacts and adaptation 13 options for the livestock component of smallholder farming systems in Zimbabwe (Descheemaeker et
- 13 options for the investock component of smallforder farming systems in Zimbabwe (Descheemaeker et 14 al. 2018). These methods utilised disaggregated climate scenarios, as well as differentiating farms
- 15 with larger stocking rates compared to less densely stocked farms. By disaggregating climate
- scenarios, impacts, and smallholder farmer attributes, such assessments can more effectively inform
- 17 decision-making towards climate change adaptation.
- In Central Asia, a study using the bio-economic farm model (BEFM) found large differences in projected climate change impact ranging from positive income gains in large-scale commercial farms in contrast to negative impacts in small-scale farms (Bobojonov and Aw-Hassan 2014). Negative impacts may be exacerbated if irrigation water availability declines due to climate change and increased water demand in upstream regions. In Iran, changes in rainfall and water endowments are projected to significantly impact crop yield and water requirements, as well as income and welfare of farm families (Karimi et al. 2018).
- Climate change impacts on food, feed and cash crops other than cereals, often grown in smallholder systems or family farms are less often studied, although impacts can be substantial. For example, areas suitable for growing coffee are expected to decrease by 21% in Ethiopia with global warming of 2.4°C (Moat et al. 2017) and more than 90% in Nicaragua (Läderach et al. 2017) with 2.2°C local temperature increase.
- 30 Climate change can modify the relationship between crops and livestock in the landscape, affecting
- 31 mixed crop-livestock systems in many places. Where crop production will become marginal, livestock
- 32 may provide an alternative to cropping. Such transitions could occur in up to 3% of the total area of
- 33 Africa, largely as a result of increases in the probability of season failure in the drier mixed crop-
- 34 livestock systems of the continent (Thornton et al. 2014).
- In Mexico, subsistence agriculture is expected to be the most vulnerable to climate change, due to its intermittent production and reliance on maize and beans (Monterroso et al. 2014). Overall, a decrease in suitability and yield is expected in Mexico and Central America for beans, coffee, maize, plantain
- 38 and rice (Donatti et al. 2018). Municipalities with a high proportional area under subsistence crops in
- 39 Central America tend to have less resources to promote innovation and action for adaptation
- 40 (Bouroncle et al. 2017)..
- 41 In summary, smallholder farmers are especially vulnerable to climate change because their livelihoods
- 42 often depend primarily on agriculture. Further, smallholder farmers often suffer from chronic food
- insecurity (*high confidence*). Climate change is projected to exacerbate risks of pests and diseases and
 extreme weather events in smallholder farming systems.
- 45

1 5.2.3 Climate change impacts on access

Access to food involves the ability to obtain food, including the ability to purchase food at affordableprices.

4

5 5.2.3.1 Impacts on prices and risk of hunger

6 A protocol-based analysis based on AgMIP methods tested a combination of RCPs and SSPs to 7 provide a range of projections for prices, risk of hunger, and land use change (Figure 5.7 and 8 Supplementary Material Table SM5.4.) (Hasegawa et al. 2018). Previous studies have found that 9 decreased agricultural productivity will depress agricultural supply, leading to price increases. Despite 10 different economic models with various representations of the global food system (Valin et al. 2014; 11 Robinson et al. 2014; Nelson et al. 2013; Schmitz et al. 2014), as well as having represented the SSPs 12 in different ways (i.e., technological change, land-use policies, sustainable diets, etc. (Stehfest et al. 2019; Hasegawa et al. 2018)), the ensemble of participating models projected a 1-29% cereal price 13 14 increase in 2050 across SSPs 1, 2, and 3 due to climate change (RCP 6.0), which would impact 15 consumers globally through higher food prices; regional effects will vary. The median cereal price 16 increase was 7%, given current projections of demand. In all cases (across SSPs and global economic 17 models), prices are projected to increase for rice and coarse grains, with only one instance of a price 18 decline (-1%) observed for wheat in SSP1, with price increases projected in all other cases. Animal-19 sourced foods (ASFs) are also projected to see price increases (1%), but the range of projected price 20 changes are about half those of cereals, highlighting that the climate impacts on ASFs is indirect 21 through the cost and availability of feed, and that there is significant scope for feed substitution within 22 the livestock sector.

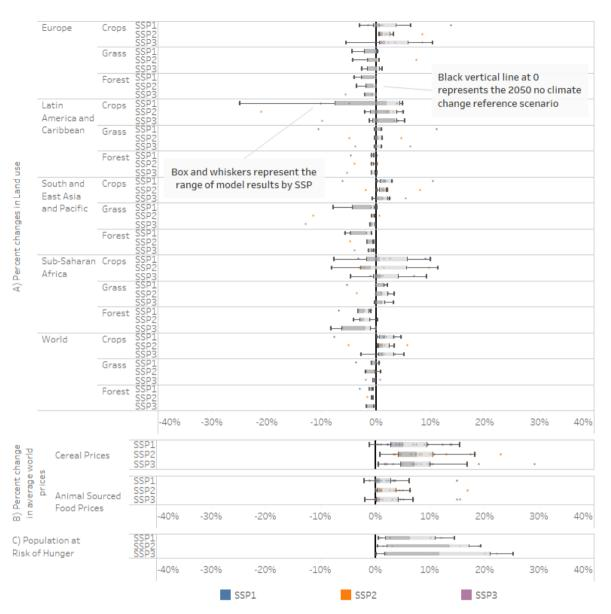


Figure 5.7. Implications of climate change by 2050 on land-use, selected agricultural commodity prices, and the population at risk of hunger based on AgMIP Global Economic Model analysis. (A) Projected % change in land-use by 2050 by land type (cropland, grassland, and forest) and SSP. (B) Projected % changes in average world prices by 2050 for cereals (rice, wheat, and coarse grains) and animal sourced foods (ruminant meat, monogastric, and dairy) by SSP. (C) Percentage change by 2050 in the global population at risk of hunger by SSP.

8 Declining food availability caused by climate change is likely to lead to increasing food cost 9 impacting consumers globally through higher prices and reduced purchasing power, with low-income 10 consumers particularly at risk from higher food prices (Nelson et al. 2010; Springmann et al. 2016a; 11 Nelson et al. 2018). Higher prices depress consumer demand, which in turn will not only reduce 12 energy intake (calories) globally (Hasegawa et al. 2015; Nelson et al. 2010; Springmann et al. 2016a; 13 Hasegawa et al. 2018), but will also likely lead to less healthy diets with lower availability of key 14 micronutrients (Nelson et al. 2018) and increase diet-related mortality in lower and middle-income 15 countries (Springmann et al. 2016a). These changes will slow progress towards the eradication of 16 malnutrition in all its forms.

The extent that reduced energy intake leads to a heightened risk of hunger varies by global economicmodel. However, all models project an increase in the risk of hunger, with the median projection of an

Subject to Copy-editing Do Not Cite, Quote or Distribute

 $\frac{1}{2}$

3

4

5

6

7

increase in the population at risk of insufficient energy intake by 6, 14, and 12 % in 2050 for SSPs 1,
2 and 3 respectively compared to a no climate change reference scenario. This median percentage
increase would be the equivalent of 8, 24, and 80 million (full range 1-183 million) additional people
at risk of hunger due to climate change (Hasegawa et al. 2018).

5

6 5.2.3.2 Impacts on land use

7 Climate change is likely to lead to changes in land use globally (Nelson et al. 2014; Schmitz et al. 8 2014: Wiebe et al. 2015). Hasegawa et al. (2018) found that declining agricultural productivity 9 broadly leads to the need for additional cropland, with 7 of 8 models projecting increasing cropland and the median increase by 2050 projected across all models of 2 % compared to a no climate change 10 11 reference (Figure 5.7). Not all regions will respond to climate impacts equally, with more uncertainty on regional land-use change across the model ensemble than the global totals might suggest. For 12 example, the median land-use change for Latin America is an increase of cropland by 3 %, but the 13 14 range across the model ensemble is significant, with 3 models projecting declines in cropland (-25 - 115 %) compared to the 5 models projecting cropland increase (0 - 5%). For further discussion on land 16 use change and food security see Section 5.6.

17

18 **5.2.4** Climate change impacts on food utilisation

Food utilisation involves nutrient composition of food, its preparation, and overall state of health.Food safety and quality affects food utilisation.

21

22 5.2.4.1 Impacts on food safety and human health

23 Climate change can influence food safety through changing the population dynamics of contaminating 24 organisms due to, for example, changes in temperature and precipitation patterns, and also humidity, 25 increased frequency and intensity of extreme weather events, and changes in contaminant transport 26 pathways. Changes in food and farming systems, e.g., intensification to maintain supply under climate 27 change, may also increase vulnerabilities as the climate changes (Tirado et al. 2010). Climate-related 28 changes in the biology of contaminating organisms include changing the activity of mycotoxin-29 producing fungi, changing the activity of micro-organisms in aquatic food chains that cause disease 30 (e.g., dinoflagellates, bacteria like Vibrio), and increasingly heavy rainfall and floods causing 31 contamination of pastures with enteric microbes (like Salmonella) that can enter the human food 32 chain. Degradation and spoilage of products in storage and transport can also be affected by changing 33 humidity and temperature outside of cold chains, notably from microbial decay but also from potential 34 changes in the population dynamics of stored product pests (e.g., mites, beetles, moths) (Moses et al. 35 2015).

36 Mycotoxin-producing fungi occur in specific conditions of temperature and humidity, so climate change will affect their range, increasing risks in some areas (such as mid-temperate latitudes) and 37 38 reducing them in others (e.g., the tropics) (Paterson and Lima 2010). There is robust evidence from 39 process-based models of particular species (Aspergillus/Aflatoxin B1, Fusarium/deoxynivalenol) with 40 projections of future climate that show that aflatoxin contamination of maize in southern Europe will 41 increase significantly (Battilani et al. 2016), and deoxynivalenol contamination of wheat in north-west Europe will increase by up to 3 times (van der Fels-Klerx et al. 2012b,a). Whilst the downscaled 42 43 climate models make any specific projection for a given geography uncertain (Van der Fels-Klerx et 44 al. 2013), experimental evidence on the small scale suggests that the combination of rising CO_2 levels, 45 affecting physiological processes in photosynthetic organisms, and temperature changes, can be significantly greater than temperature alone (Medina et al. 2014). Risks related to aflatoxins are likely 46

to change, but detailed projections are difficult because they depend on local conditions (Vaughan et
 al. 2016).

3 Foodborne pathogens in the terrestrial environment typically come from enteric contamination (from humans or animals), and can be spread by wind (blowing contaminated soil) or flooding - the 4 5 incidence of both of which are likely to increase with climate change (Hellberg and Chu 2016). 6 Furthermore, water stored for irrigation, which may be increased in some regions as an adaptation 7 strategy, can become an important route for the spread of pathogens (as well as other pollutants); 8 contaminated water and diarrheal diseases are acute threats to food security (Bond et al. 2018). Whilst 9 there is little direct evidence (in terms of modelled projections) the results of a range of reviews, as well as expert groups, suggest that risks from foodborne pathogens are likely to increase through 10 11 multiple mechanisms (Tirado et al. 2010; van der Spiegel et al. 2012; Liu et al. 2013; Kirezieva et al. 12 2015: Hellberg and Chu 2016).

An additional route to climate change impacts on human health can arise from the changing biology of plants altering human exposure levels. This may include climate changing how crops sequester heavy metals (Rajkumar et al. 2013), or how they respond to changing pest pressure (e.g., cassava produces hydrogen cyanide as a defence against herbivore attack).

17 All of these factors will lead to regional differences regarding food safety impacts (Paterson and Lima 18 2011). For instance, in Europe it is expected that most important food safety-related impacts will be 19 mycotoxins formed on plant products in the field or during storage; residues of pesticides in plant 20 products affected by changes in pest pressure; trace elements and/or heavy metals in plant products 21 depending on changes in abundance and availability in soils; polycyclic aromatic hydrocarbons in 22 foods following changes in long-range atmospheric transport and deposition; and presence of 23 pathogenic bacteria in foods following more frequent extreme weather, such as flooding and heat 24 waves (Miraglia et al. 2009).

- In summary, there is *medium evidence*, with *high agreement* that food utilisation via changes in food safety (and potentially food access from food loss) will be impacted by climate change, mostly by increasing risks, but there is *low confidence*, exactly how they may change for any given place.
- 28

29 5.2.4.2 Impacts on food quality

There are two main routes by which food quality may change. First, the direct effects of climate change on plant and animal biology, such as through changing temperatures changing the basic metabolism of plants. Secondly, by increasing carbon dioxide's effect on biology through CO₂ fertilisation.

34 Direct effects on plant and animal biology. Climate affects a range of biological processes, including the metabolic rate in plants and ectothermic animals. Changing these processes can change growth 35 36 rates, and therefore yields, but can also cause organisms to change relative investments in growth vs 37 reproduction, and therefore change the nutrients assimilated. This may decrease protein and mineral 38 nutrient concentrations, as well as alter lipid composition (DaMatta et al. 2010). For example, apples 39 in Japan have been exposed to higher temperatures over 3-4 decades and have responded by 40 blooming earlier. This has led to changes in acidity, firmness, and water content, reducing quality 41 (Sugiura et al. 2013). In other fruit, such as grapes, warming-induced changes in sugar composition 42 affect both colour and aroma (Mira de Orduña 2010). Changing heat stress in poultry can affect yield 43 as well as meat quality (by altering fat deposition and chemical constituents), shell quality of eggs, 44 and immune systems (Lara and Rostagno 2013).

45 *Effects of rising CO*₂ *concentrations.* Climate change is being driven by rising concentrations of 46 carbon dioxide and other greenhouse gases in the atmosphere. As plants use CO_2 in photosynthesis to form sugar, rising CO₂ levels, all things being equal, enhances the process unless limited by water or nitrogen availability. This is known as "CO₂ fertilisation". Furthermore, increasing CO₂ allows the stomata to be open for a shorter period for gas exchange, reducing water loss through transpiration. These two factors affect the metabolism of plants, and, as with changing temperatures, affects plant growth rates, yields and their nutritional quality. Studies of these effects include meta-analyses, modelling, and small-scale experiments (Franzaring et al. 2013; Mishra and Agrawal 2014; Myers et al. 2014; Ishigooka et al. 2017; Zhu et al. 2018; Loladze 2014; Yu et al. 2014)

8 In regard to nutrient quality, a meta-analysis from seven Free-Air Carbon dioxide Enrichment 9 (FACE), (with elevated atmospheric CO₂ concentration of 546–586 ppm) experiments (Myers et al. 10 2014), found that wheat grains had 9.3% lower zinc (CI5.9–12.7%), 5.1% lower iron (CI 3.7–6.5%) 11 and 6.3% lower protein (CI 5.2–7.5%), and rice grains had 7.8% lower protein content (CI 6.8–8.9%). 12 Changes in nutrient concentration in field pea, soybean and C4 crops such as sorghum and maize were 13 small or insignificant. Zhu et al. (2018) report a meta-analysis of FACE trials on a range of rice 14 cultivars. They show that protein declines by an average of 10% under elevated CO₂, iron and zinc 15 decline by 8% and 5% respectively. Furthermore, a range of vitamins show large declines across all 16 rice cultivars, including B1 (-17%), B2 (-17%), B5 (-13%) and B9 (-30%), whereas Vitamin E 17 increased. As rice underpins the diets of many of the world's poorest people in low-income countries, 18 especially in Asia, Zhu et al. (2018) estimate that these changes under high CO₂ may affect the 19 nutrient status of about 600 million people.

20 Decreases in protein concentration with elevated CO₂ are related to reduced nitrogen concentration possibly caused by nitrogen uptake not keeping up with biomass growth, an effect called 21 22 'carbohydrate dilution' or 'growth dilution', and by inhibition of photorespiration which can provide 23 much of the energy used for assimilating nitrate into proteins (Bahrami et al. 2017). Other 24 mechanisms have also been postulated (Feng et al. 2015; Bloom et al. 2014; Taub and Wang 2008). 25 Together, the impacts on protein availability may take as many as 150 million people into protein 26 deficiency by 2050 (Medek et al. 2017). Legume and vegetable yields increased with elevated CO_2 27 concentration of 250 ppm above ambient by 22% (CI 11.6–32.5%), with a stronger effect on leafy 28 vegetables than on legumes and no impact for changes in iron, vitamin C or flavonoid concentration 29 (Scheelbeek et al. 2018).

30 Increasing concentrations of atmospheric CO_2 lower the content of zinc and other nutrients in 31 important food crops. Dietary deficiencies of zinc and iron are a substantial global public health 32 problem (Myers et al. 2014). An estimated two billion people suffer these deficiencies (FAO 2013a), 33 causing a loss of 63 million life-years annually (Myers et al. 2014). Most of these people depend on 34 C3 grain legumes as their primary dietary source of zinc and iron. Zinc deficiency is currently 35 responsible for large burdens of disease globally, and the populations who are at highest risk of zinc 36 deficiency receive most of their dietary zinc from crops (Myers et al. 2015). The total number of 37 people estimated to be placed at new risk of zinc deficiency by 2050 is 138 million. The people likely 38 to be most affected live in Africa and South Asia, with nearly 48 million residing in India alone. 39 Differences between cultivars of a single crop suggest that breeding for decreased sensitivity to atmospheric CO₂ concentration could partly address these new challenges to global health (Myers et 40 al. 2014). 41

42 In summary, while increased CO₂ is projected to be beneficial for crop productivity at lower 43 temperature increases, it is projected to lower nutritional quality (e.g., less protein, zinc, and iron) 44 (*high confidence*).

45

1 5.2.5 Climate change impacts on food stability

Food stability is related to people's ability to access and use food in a steady way, so that there not
intervening periods of hunger. Increasing extreme events associated with climate change can disrupt
food stability. (See Section 5.8.1 for assessment of food price spikes.)

5

6 5.2.5.1 Impacts of extreme events

7 FAO et al. (2018) conducted an analysis of prevalence of undernourishment (PoU) and found that in 8 2017, the average of the prevalence of undernourishment (PoU) was 15.4% for all countries exposed to climate extremes (See Supplementary Material Figure SM5.2). At the same time, the PoU was 20% 9 10 for countries that additionally show high vulnerability of agriculture production/yields to climate 11 variability, or 22.4% for countries with high PoU vulnerability to severe drought. When there is both 12 high vulnerability of agriculture production/yields and high PoU sensitivity to severe drought, the PoU is 9.8 points higher (25.2%). These vulnerabilities were found to be higher when countries had a 13 14 high dependence on agriculture as measured by the number of people employed in the sector. 15 Bangkok experienced severe flooding in 2011-2012 with large-scale disruption of the national food supply chains since they were centrally organised in the capital city (Allen et al. 2017). 16

The IPCC projects that frequency, duration, and intensity of some extreme events will increase in the coming decades (IPCC 2018a, 2012). To test these effects on food security, Tigchelaar et al. (2018) showed rising instability in global grain trade and international grain prices, affecting especially the about 800 million people living in extreme poverty who are most vulnerable to food price spikes (see Section 5.8.1). They used global datasets of maize production and climate variability combined with

future temperature projections to quantify how yield variability will change in the world's major maize-producing and -exporting countries under 2°C and 4°C of global warming.

Tesfaye et al. (2017) projected that the extent of heat-stressed areas in South Asia could increase by up to 12% in 2030 and 21% in 2050 relative to the baseline (1950–2000). Another recent study found that drier regions are projected to dry earlier, more severely and to a greater extent than humid regions, with the population of sub-Saharan Africa most vulnerable (Lickley and Solomon 2018).

28

29 5.2.5.2 Food aid

Food aid plays an important role in providing food security and saving lives after climate disasters. In 2015, 14.5 million people were assisted through disaster-risk reduction, climate change and/or resilience building activities (WFP 2018). However, there is no agreement on how to better use emergency food aid, since it can come with unintended consequences for individuals, groups, regions, and countries (Barrett 2006). These may include negative dependency of food recipients (Lentz et al. 2005) or price increases, among others.

36 Some authors state that tied food aid provided as "in kind" by the donor country hampers local food 37 production (Clay 2006), although others found no evidence of this (Ferrière and Suwa-Eisenmann

37 production (Chay 2000), although others found no evidence of this (Ferrere and Suwa-Esseminant 38 2015). Untied cash aid can be used to buy food locally or in neighbouring countries, which is cheaper

39 and can contribute to improving the livelihoods of local farmers (Clay 2006).

40 Ahlgren et al. (2014) found that food aid dependence of Marshall Islands due to climate change

- 41 impacts can result in poor health outcomes due to the poor nutritional quality of food aid, which may
- 42 result in future increases of chronic diseases. In this regard, Mary et al. (2018) showed that nutrition-

43 sensitive aid can reduce the prevalence of undernourishment.

In summary, based on AR5 and SR1.5 assessments that the likelihood that extreme weather will
 increase, (e.g., increases in heatwaves, droughts, inland and coastal flooding due to sea level rise

depending on region) in both frequency and magnitude, decreases in food stability and thus increases
 in food insecurity will likely rise as well (*medium evidence, high agreement*).

3

4

5.3 Adaptation options, challenges, and opportunities

5 This section assesses the large body of literature on food system adaptation to climate change, 6 including increasing extreme events, within a framework of autonomous, incremental, and 7 transformational adaptation. It focuses primarily on regional and local considerations and adaptation 8 options for both the supply side (production, storage, transport, processing, and trade) and the demand 9 side (consumption and diets) of the food system. Agroecological, social, and cultural contexts are 10 considered throughout. Finally, the section assesses the role of institutional measures at global, 11 regional (multiple countries), national, and local scales and capacity-building.

12

13 **5.3.1** Challenges and opportunities

By formulating effective adaptation strategies, it is possible to reduce or even avoid some of the negative impacts of climate change on food security (See Section 5.2). However, if unabated climate change continues, limits to adaptation will be reached (SR1.5). In the food system, adaptation actions involve any activities designed to reduce vulnerability and enhance resilience of the system to climate change. In some areas, expanded climate envelopes will alter agro-ecological zones, with opportunity for expansion towards higher latitudes and altitudes, soil and water resources permitting (Rosenzweig and Hillel 2015).

More extreme climatic events are projected to lead to more agro-meteorological disasters with associated economic and social losses. There are many options for adapting the food system to extreme events reported in IPCC (2012), highlighting measures that reduce exposure and vulnerability and increase resilience, even though risks cannot fully be eliminated (IPCC 2012). Adaptation responses to extreme events aim to minimise damages, modify threats, prevent adverse impacts, or share losses, thus making the system more resilient (Harvey et al. 2014a).

With current and projected climate change (higher temperature, changes in precipitation, flooding and extremes events), achieving adaptation will require both technological (e.g., recovering and improving orphan crops, new cultivars from breeding or biotechnology) and non-technological (e.g., market, land management, diet change) solutions. Climate interacts with other factors such as market supplies over longer distances and policy drivers (Mbow et al. 2008; Howden et al. 2007), as well as local agricultural productivity to determine access to food locally.

33 Given the site-specific nature of climate change impacts on food system components together with 34 wide variation in agroecosystems types and management, and socio-economic conditions, it is widely 35 understood that adaptation strategies are linked to environmental and cultural contexts at the regional and local levels (high confidence). Developing systemic resilience that integrates climate drivers with 36 37 social and economic drivers would reduce the impact on food security, particularly in developing countries. For example, in Africa, improving food security requires evolving food systems to be 38 39 highly climate resilient, while supporting the need for increasing yield to feed the growing population 40 (Mbow et al. 2014b) (Box 5.2).

41 Adaptation involves producing more food where needed, moderating demand, reducing waste, and 42 improving governance (Godfray and Garnett 2014) (see Section 5.6 for the significant synergies

- 43 between adaptation and mitigation through specific practices, actions and strategies.).
- 44

1 Box 5.2 Sustainable solutions for food systems and climate change in Africa

Climate change, land use change, and food security are important aspects of sustainability policies in Africa. According to the McKinsey Global Institute (2010), Africa has around 60% of the global uncultivated arable land; thus the continent has a high potential for transformative change in food production. With short and long-term climate change impacts combined with local poverty conditions, land degradation and poor farming practices, Africa cannot grow enough food to feed its rapidly growing population. Sustainable improvement of productivity is essential, even as the impacts of climate change on food security in Africa are projected to be plural and severe.

Sustainable Land Management (SLM) of farming systems is important to address climate change
while dealing with these daunting food security needs and the necessity to improve access to
nutritious food to maintain healthy and active lives in Africa (AGRA 2017). SLM has functions
beyond the production of food, such as delivery of water, protection against disease (especially
zoonotic diseases), the delivery of energy, fibre and building materials.

Commodity-based systems—driven by external markets—are increasing in Africa (cotton, cocoa, coffee, oil palm, groundnuts) with important impacts on the use of land and climate. Land degradation, decreasing water resources, loss of biodiversity, excessive use of synthetic fertilisers and pesticides are some of the environmental challenges that influence preparedness to adapt to climate change (Pretty and Bharucha 2015).

A balanced strategy on African agriculture can be based on SLM and multifunctional land use
 approaches combining food production, cash crops, ecosystem services, biodiversity conservation,
 and ecosystem services delivery, and indigenous and local knowledge.

Thus, sustainable food systems in Africa entail multiple dimensions as shown in Figure 5.7.



22

23

Figure 5.7 Factors influencing sustainable food systems in Africa

With rapid urbanisation, it is important to used combined land goals (e.g., zero-carbon energy, smart irrigation systems, and climate-resilient agriculture) to minimise the negative side effects of climate change while securing quality food for a growing population.

Building resilience into productivity and production can be based on simultaneous attention to thefollowing five overarching issues:

1) Closing yield gaps through adapted cultivars, sustainable land management, that
 combine production and preservation of ecosystems essential functions such as sustainable

1 intensification approaches based on conservation agriculture and community-based adaptation with functioning support services and market access (Mbow et al. 2014a). 2

2) Identifying Sustainable Land Management practices (agroecology, agroforestry, etc.) addressing different ecosystem services (food production, biodiversity, reduction of GHG emissions, soil carbon sequestration) for improved land-based climate change adaptation and mitigation (Sanz et al. 2017: Francis 2016).

7 Paying attention to the food-energy-water nexus, especially water use and 3) reutilisation efficiency but also management of rain water (Albrecht et al. 2018).

4) Implementing institutional designs focused on youth, women through new economic models that help access credit and loans to support policies that balance cash and food crops.

Build on and use of local knowledge, culture and traditions while seeking innovations 5) 12 for food waste reduction and transformation of agricultural products.

13 These aspects suppose both incremental and transformational adaptation that may stem from better 14 infrastructure (storage and food processing), adoption of harvest and post-harvest technologies that minimise food waste, and development of new opportunities for farmers to respond to environmental, 15 economic and social shocks that affect their livelihoods (Morton 2017). 16

17 Agriculture in Africa offers a unique opportunity for merging adaption to and mitigation of climate 18 change with sustainable production to ensure food security (CCAFS 2012; FAO 2012). Initiatives 19 throughout the food system on both the supply and demand sides can lead to positive outcomes.

20

3

4 5

6

8

9

10

11

5.3.2 Adaptation framing and key concepts 21

22 5.3.2.1 Autonomous, incremental, and transformational adaptation

23 Framing of adaptation in this section categorises and assesses adaptation measures as autonomous, 24 incremental, and transformational (See Glossary and Table 5.3). Adaptation responses can be reactive 25 or anticipatory.

26 Autonomous. Autonomous adaptation in food systems does not constitute a conscious response to 27 climatic stimuli but is triggered by changes in agroecosystems, markets, or welfare changes. It is also 28 referred to as spontaneous adaptation (IPCC 2007). Examples of autonomous adaptation of rural 29 populations have been documented in the Sahel (IRD 2017). In India, farmers are changing sowing 30 and harvesting timing, cultivating short duration varieties, inter-cropping, changing cropping patterns, 31 investing in irrigation, and establishing agroforestry. These are considered as passive responses or 32 autonomous adaptation, because they do not acknowledge that these steps are taken in response to 33 perceived climatic changes (Tripathi and Mishra 2017).

34 Incremental. Incremental adaptation maintains the essence and integrity of a system or process at a

35 given scale (Park et al. 2012). Incremental adaptation focuses on improvements to existing resources 36 and management practices. The central aim of incremental adaptation is to maintain the essence and

37 integrity of a system or process at a given scale (IPCC 2014a).

38 Transformational. Transformational adaptation changes the fundamental attributes of a socio-39 ecological system either in anticipation of or in response to climate change and its impacts (IPCC 40 2014a). Transformational adaptation seeks alternative livelihoods and land use strategies needed to 41 develop new farming systems (Termeer et al. 2016). For example, limitations in incremental 42 adaptation among smallholder rice farmers in Northwest Costa Rica led to a shift from rice to 43 sugarcane production due to decreasing market access and water scarcity (Warner et al. 2015). 44 Migration from the Oldman River Basin has been described as a transformational adaption to climate

change in the Canadian agriculture sector (Hadarits et al. 2017). If high-end scenarios of climate change eventuate, the food security of farmers and consumers will depend on how transformational change in food systems is managed. An integrated framework of adaptive transition – management of socio-technical transitions and adaptation to socio-ecological changes – may help build transformational adaptive capacity (Mockshell and Kamanda 2018; Pant et al. 2015). Rippke et al. (2016) has suggested overlapping phases of adaptation needed to support transformational change in Africa.

8

9 Table 5.3 Synthesis of food security related adaptation options to address various climate risks (IPCC 2014b; Vermeulen et al. 2013, 2018; Burnham and Ma 2016; Bhatta and Aggarwal 2016)

Key climate drivers and risks	Incremental adaptation	Transformational adaptation	Enabling conditions	
Extreme events and short-term climate variability Stress on water resources, drought stress, dry spells, heat extremes, flooding, shorter rainy seasons, pests	 Change in variety, water management, water harvesting, supplemental irrigation during dry spells, Planting dates, pest control, feed banks, Transhumance, Other sources of revenue (e.g. charcoal, wild fruits, wood, temporary work) Soil management, composting, 	 Early Warning Systems Use of planning and prediction at seasonal to intra-seasonal climate risk to transition to a food safer condition. Abandonment of monoculture, diversification Crop and livestock insurance Alternate cropping, intercropping Erosion control 	 Establishment of climate services Integrated water management policies, integrated land and water governance Seed banks, seed sovereignty and seed distribution policies Capacity building and extension programs 	
Warming trend, drying trend Reduced crop productivity due to persistent heat, long drought cycles, deforestation and land degradation with strong adverse effects on food production and nutrition quality, increased pest and disease damage	 Strategies to reduce effects of recurring food challenges Sustainable intensification, agroforestry, conservation agriculture, SLM Adoption of existing drought-tolerant crop and livestock species Counter season crop production, Livestock fattening New ecosystem-based adaptation (e.g. bee keeping, woodlots) 	 Climate services for new agricultural programs, e.g., sustainable irrigation districts) New technology, e.g., new farming systems, new crops and livestock breeds Switches between cropping and transhumant livelihoods, replacement of pasture or forest to irrigated/rainfed crops Shifting to small ruminants or drought resistant livestock or fish 	 Climate information in local development policies. Stallholders' access to credit and production resources, National food security program based on increased productivity, diversification, transformation and trade Strengthening (budget, capacities, expertise) of local and national institutions to support agriculture and 	

of natural i - Labor rec (e.g., mini developme urban mign - Adjustme	listribution ng, ent projects, eation) ents to	farming Food storage infrastructures, food transformation - Changes in cropping area, land rehabilitation (enclosures, afforestation) perennial	livestock breeding - Devolution to local communities, women empowerment, market opportunities - Incentives for establishing new markets and trade
markets ar	- Adjustments to markets and trade pathways already in place		Ũ

1

2 5.3.2.2 Risk management

Climate risks affect all pillars of food security, particularly stability because extreme events lead to strong variation to food access. The notion of risk is widely treated in IPCC reports (IPCC 2014c) (see also Chapter 7 in this report). With food systems, many risks co-occur or reinforce each other and this can limit effective adaptation planning as they require a comprehensive and dynamic policy approach covering a range of drivers and scales. For example, from the understanding by farmers of change in risk profiles to the establishment of efficient markets that facilitate response strategies will require more than systemic reviews of risk factors (How den et al. 2007).

10 Integration of Climate Change Adaptation (CCA) and Disaster Risk Reduction (DRR) helps to 11 minimise the overlap and duplication of projects and programs (Nalau et al. 2016). Recently, 12 countries started integrating the concept of DRR and CCA. For instance, The Philippines has 13 introduced legislation calling for CCA and DRR integration as current policy instruments were largely 14 unsuccessful in combining agencies and experts across the two areas (Leon and Pittock 2016).

15 Studies reveal that the amplitude of interannual growing-season temperature variability is in general 16 larger than that of long-term temperature change in many locations. Responding better to seasonal 17 climate-induced food supply shocks therefore increases society's capability to adapt to climate 18 change. Given these backgrounds, seasonal crop forecasting and early response recommendations, 19 based on seasonal climate forecasts, are emerging to strengthen existing operational systems for 20 agricultural monitoring and forecasting (FAO 2016a; Ceglar et al. 2018; Iizumi et al. 2018).

While adaptation and mitigation measures are intended to reduce the risk from climate change impacts in food systems, they can also be sources of risk themselves (e.g. investment risk, political risk) (IPCC 2014b). Climate-related hazards are a necessary element of risks related to climate impacts but may have little or nothing to do with risks related to some climate policies/responses

Adoption of agroecological practices could provide resilience for future shocks, spread farmer risk and mitigate the impact of droughts (Niles et al. 2018) (See Section 5.3.2.3). Traditionally, risk management is performed through multifunctional landscape approaches in which resource utilisation is planned across wide areas and local agreements on resource access. Multifunctionality permits vulnerable communities to access various resources at various times and under various risk conditions (Minang et al. 2015).

31 In many countries, governmental compensation for crop-failure and financial losses are used to 32 protect against risk of severe yield reductions. Both public and private sector groups develop 33 insurance markets and improve and disseminate index-based weather insurance programs.

- Catastrophe bonds, microfinance, disaster contingency funds, and cash transfers are other available
 mechanisms for risk management.
- 3 In summary, risk management can be accomplished through agro-ecological landscape approaches
- 4 and risk sharing and transfer mechanisms such as development of insurance markets and improve
- 5 index-based weather insurance programs (*high confidence*).
- 6

7 5.3.2.3 Role of agroecology and diversification

8 Agro-ecological systems are integrated land-use systems that maintain species diversity in a range of 9 productive niches. Diversified cropping systems and practicing traditional agro-ecosystems of crop 10 production where a wide range of crop varieties are grown in various spatial and temporal arrangements, are less vulnerable to catastrophic loss (Zhu et al. 2011). The use of local genetic 11 diversity, soil organic matter enhancement, multiple-cropping or poly-culture systems, and home 12 13 gardening, agro-ecological approaches can build resilience against extreme climate events (Altieri and 14 Koohafkan 2008). However, Nie et al. (2016) argued that while integrated crop-livestock systems 15 present some opportunities such as control of weeds, pests and diseases, and environmental benefits, there are some challenges, including yield reduction, difficulty in pasture-cropping, grazing, and 16 17 groundcover maintenance in high rainfall zones, and development of persistent weeds and pests. 18 Adaptation measures based on agroecology entail enhancement of agrobiodiversity; improvement of ecological processes and delivery of ecosystem services. They also entail strengthening of local 19 20 communities and recognition of the role and value of indigenous and local knowledge. Such practices 21 can enhance the sustainability and resilience of agricultural systems by buffering climate extremes, 22 reducing degradation of soils, and reversing unsustainable use of resources; outbreak of pests and 23 diseases and consequently increase yield without damaging biodiversity. Increasing and conserving 24 biological diversity such as soil microorganisms can promote high crop yields and sustain the 25 environment (Schmitz et al 2015; Bhattacharyya et al 2016; Garibaldi et al 2017).

Diversification of many components of the food system is a key element for increasing performance and efficiency that may translate into increased resilience and reduced risks (integrated land management systems, agrobiodiversity, indigenous and local knowledge, local food systems, dietary diversity, the sustainable use of indigenous fruits, neglected and underutilised crops as a food source) (*medium confidence*) (Makate et al. 2016; Lin 2011; Awodoyin et al. 2015).

- The more diverse the food systems are, the more resilient they are in enhancing food security in the face of biotic and abiotic stresses. Diverse production systems are important for providing regulatory ecosystem services such as nutrient cycling, carbon sequestration, soil erosion control, reduction of GHG emissions and control of hydrological processes (Chivenge et al. 2015). Further options for adapting to change in both mean climate and extreme events are livelihood diversification (Michael 2017; Ford et al. 2015), and production diversity (Sibhatu et al. 2015).
- Crop diversification, maintaining local genetic diversity, animal integration, soil organic matter management, water conservation, and harvesting the role of microbial assemblages. These types of farm management significantly affect communities in soil, plant structure, and crop growth in terms of number, type, and abundance of species (Morrison-Whittle et al. 2017). Complementary strategies towards sustainable agriculture (ecological intensification, strengthening existing diverse farming systems and investment in ecological infrastructure) also address important drivers of pollinator decline (IPBES 2016).
- 44 Evidence also shows that, together with other factors, on-farm agricultural diversity can translate into 45 dietary diversity at the farm level and beyond (Pimbert and Lemke 2018; Kumar et al. 2015; Sibhatu
- 46 et al. 2015a). Dietary diversity is important but not enough as an adaptation option, but results in

positive health outcomes by increasing the variety of healthy products in people's diets and reducing
 exposure to unhealthy environments.

Locally developed seeds and the concept of seed sovereignty can both help protect local agrobiodiversity and can often be more climate resilient than generic commercial varieties (Wattnem 2016; Coomes et al., 2015; van Niekerk and Wynberg 2017; Vasconcelos et al. 2013). Seed exchange networks and banks protect local agrobiodiversity and landraces, and can provide crucial lifelines when crop harvests fail (Coomes et al. 2015; van Niekerk and Wynberg 2017; Vasconcelos et al. 2013).

9 Related to locally developed seeds, neglected and underutilised species (NUS) can play a key role in increasing dietary diversity (*high confidence*) (Baldermann et al. 2016; van der Merwe et al. 2016; Kahane et al. 2013; Muhanji et al. 2011) (see Box 5.3). These species can also improve nutritional and economic security of excluded social groups, such as tribals (Nandal and Bhardwaj 2014; Ghosh-Jerath et al. 2015), indigent (Kucich and Wicht 2016) or rural populations (Ngadze et al. 2017).

14

Box 5.3 Climate change and indigenous food systems in the Hindu-Kush Himalayan Region

Diversification of production systems through promotion of Neglected and Underutilised Species 17 18 (NUS; also known as understudied, neglected, orphan, lost or disadvantaged crops) offers adaptation 19 opportunities to climate change, particularly in mountains. Neglected and Underutilised Species 20 (NUS) have a potential to improve food security and at the same time help protect and conserve 21 traditional knowledge and biodiversity. Scaling-up NUS requires training farmers and other 22 stakeholders on ways to adopt adequate crop management, quality seed, select varieties, farming 23 systems, soil management, development of new products, and market opportunities (Padulosi et al. 24 2013). Farmers in the Rasuwa district, in the mid-hills of Nepal, prefer to cultivate local bean, barley, 25 millet and local maize, rather than commodity crops because they are more tolerant to water stress and 26 extremely cold conditions (Adhikari et al. 2017). Farmers in the high-altitude cold climate of Nepal 27 prefer local barley with its short growing period because of a shorter growing window. Buckwheat is 28 commonly grown in the Hindu-Kush Himalayan (HKH) region mainly because it grows fast and 29 suppresses weeds. In Pakistan, quinoa (Chenopodium quinoa) grew and produced well under saline 30 and marginal soil where other crops would not grow (Adhikari et al. 2017).

At the same time, in many parts of the HKH region, a substantial proportion of the population is facing malnutrition. Various factors are responsible for this, and lack of diversity in food and nutrition resulting from production and consumption of few crops is one of them. In the past, food baskets in this region consisted of many different edible plant species, many of which are now neglected and underutilised. This is because almost all the efforts of the Green Revolution after 1960 focused on major crops. Four crops viz. rice, wheat, maize and potato account for about 60% of global plantderived energy supply (Padulosi et al. 2013).

While the Green Revolution technologies substantially increased the yield of few crops and allowed countries to reduce hunger, they also resulted in inappropriate and excessive use of agrochemicals, inefficient water use, loss of beneficial biodiversity, water and soil pollution and significantly reduced crop and varietal diversity. With farming systems moving away from subsistence-based to commercial farming, farmers are also reluctant to grow these local crops because of low return, poor market value and lack of knowledge about their nutritional environmental value.

However, transition from traditional diets based on local foods to a commercial crop-based diet with
high fats, salt, sugar and processed foods, increased the incidence of non-communicable diseases,
such as diabetes, obesity, heart diseases and certain types of cancer (Abarca-Gómez et al. 2017; NCD-

RisC 2016b, 2017b). This 'hidden hunger' – enough calories, but insufficient vitamins - is
 increasingly evident in mountainous communities including the HKH region.

Internationally, there is rising interest nowadays on NUS, not only because they present tremendous opportunities for fighting poverty, hunger and malnutrition, but also because of their role in mitigating climate risk in agricultural production systems. NUS play an important role in mountain agroecosystems because mountain agriculture is generally low-input agriculture, for which many NUS are well adapted.

8 In the HKH region, mountains are agro-ecologically suitable for cultivation of traditional food crops, 9 such as barley, millet, sorghum, buckwheat, bean, grams, taro, yam and a vast range of wild fruits, vegetables and medicinal plants. In one study carried out in two villages of mid-hills in Nepal, Khanal 10 et al. (2015) reported 52 indigenous crop species belonging to 27 families with their various uses. 11 Farming communities continue to grow various indigenous crops, albeit in marginal land, because of 12 13 their value on traditional food and associated culture. Nepal Agricultural Research Council (NARC) has identified a list of indigenous crops based on their nutritional, medicinal, cultural and other 14 15 values.

Many indigenous crops supply essential micronutrients to the human body, and need to be conserved in mountain food systems. Farmers in HKH region are cultivating and maintaining various indigenous crops such as amaranthus, barley, black gram, horse gram, olarum, yam, rayo, sesame, niger, etc. because of their nutritional value. Most of these indigenous crops are comparable with commercial cereals in terms of dietary energy and protein content, but are also rich in micronutrients. For example, pearl millet has higher content of calcium, iron, zinc, fiboflavin and folic acid than rice or maize (Adhikari et al. 2017).

23 NUS can provide both climate resilience and more options for dietary diversity to the farming 24 communities of mountain ecosystems. Some of these indigenous crops have high medical importance. 25 For example, mountain people in the HKH region have been using *jammun* (i.e., *Syzygium cumini*) to 26 treat diabetes. In the Gilgit-Baltistan province of Pakistan, realising the importance of sea-buckthorn 27 for nutritional and medicinal purposes, local communities have expanded its cultivation to larger 28 areas. Many of these crops can be cultivated in marginal and/or fallow land which otherwise remains 29 fallow. Most of these species are drought resistant and can be easily grown in rainfed conditions in 30 non-irrigated land.

31

Dietary diversity has also been correlated (*medium evidence, medium agreement*) to agricultural diversity in small-holder and subsistence farms (Ayenew et al. 2018; Jones et al. 2014; Jones 2017; Pimbert and Lemke 2018), including both crops and animals, and has been proposed as a strategy to reduce micronutrient malnutrition in developing countries (Tontisirin et al. 2002). In this regard, the capacity of subsistence farming to supply essential nutrients in reasonable balance to the people dependent on them has been considered as a means of overcoming their nutrient limitations in sound agronomic and sustainable ways (Graham et al. 2007).

Ecosystem-based adaptation (EbA). EbA is a set of nature-based methods addressing climate change adaptation and food security by strengthening and conserving natural functions, goods and services that benefit to people. EbA approaches to address food security provide co-benefits such as contributions to health and improved diet, sustainable land management, economic revenue and water security. EbA practices can reduce greenhouse gas emissions and increase carbon storage (USAID 2017).

For example, agroforestry systems can contribute to improving food productivity while enhancing
 biodiversity conservation, ecological balance and restoration under changing climate conditions

1 (Mbow et al. 2014a; Paudela et al. 2017; Newaj et al. 2016; Altieri et al. 2015). Agroforestry systems 2 have been shown to reduce erosion through their canopy cover and their contribution to the micro-

3 climate and erosion control (Sida et al. 2018). Adoption of conservation farming practices such as

4 removing weeds from and dredging irrigation canals, draining and levelling land, and using organic

5 fertilisation were among the popular conservation practices in small-scale paddy rice farming

6 community of northern Iran (Ashoori and Sadegh 2016).

Adaptation potential of ecologically-intensive systems includes also forests and rivers ecosystems,
where improved resources management such as soil conservation, water cycling and agro-biodiversity
support the function of food production affected by severe climate change (Muthee et al. 2017). The

10 use of non-crop plant resources in agro-ecosystems (permaculture, perennial polyculture) can improve

11 ecosystem conservation and may lead to increased crop productivity (Balzan et al. 2016; Crews et al.

12 2018; Toensmeier 2016).

In summary, increasing the resilience of the food system through agroecology and diversification is an effective way to achieve climate change adaptation (*robust evidence, high agreement*). Diversification in the food system is a key adaptation strategy to reduce risks (e.g., implementation of integrated production systems at landscape scales, broad-based genetic resources, and heterogeneous diets) (*medium confidence*).

18

19 5.3.2.4 Role of cultural values

Food production and consumption are strongy influenced by cultures and beliefs. Culture, values and norms are primary factors in most climate change and food system policies. The benefits of integrating cultural beliefs and indigenous and local knowledge (ILK) into formal climate change mitigation and adaptation strategies can add value to the development of sustainable climate change that are rich in local aspirations, and planned with and for local people (Nyong et al. 2007).

25 Cultural dimensions are important in understanding how societies establish food production systems 26 and respond to climate change, since they help to explain differences in responses across populations 27 to the same environmental risks (Adger et al. 2013). There is an inherent adaptability of indigenous people who are particularly connected to land use, developed for many centuries to produce specific 28 29 solutions to particular climate change challenges. Acknowledging that indigenous cultures across the 30 world are supporting many string strategies and beliefs that offer sustainable systems with pragmatic 31 solutions will help move forward the food and climate sustainability policies. For instance, in the 32 Sahel, the local populations have developed and implemented various adaptation strategies that 33 sustain their resilience despite many threats (Nyong et al. 2007). There is an increased consideration 34 of these local knowledge and cultural values and norms in the design and implementation of modern 35 mitigation and adaptation strategies.

36 There are some entrenched cultural beliefs and values that may be barriers to climate change 37 adaptation. For instance, culture has been shown to be a major barrier to adaptation for the Fulbe 38 ethnic group of Burkina Faso (Nielsen and Reenberg 2010). Thus, it is important to understand how 39 beliefs, values, practices and habits interact with the behaviour of individuals and collectivities that 40 have to confront climate change (Heyd and Thomas 2008). Granderson (2014) suggests that making 41 sense of climate change and its responses at the community level demands attention to the cultural 42 and political processes that shape how risk is conceived, prioritised and managed. For a discussion of 43 gender issues related to climate change, see Section 5.2.

44 Culturally sensitive risk analysis can deliver a better understanding of what climate change means for 45 society (O'Brien and Wolf 2010; Persson et al. 2015) and thus, how to better adapt. Murphy et al.

46 (2016) stated that culture and beliefs play an important role in adaptive capacity but that they are not

static. In the work done by Elum et al. (2017) in South Africa about farmers perception of climate
 change, they concluded that perceptions and beliefs often have negative effects on adaptation options.

3 Culture is a key issue in food systems and the relation of people with nature. Food is an intrinsically

cultural process: food production shapes landscapes, which are in turn linked to cultural heritages and 4 5 identities (Koohafkan and Altieri 2011; Fuller and Oingwen 2013), and food consumption has a 6 strong cultural dimension. The loss of subsistence practices in modern cultures and its related 7 indigenous and local knowledge, has resulted in a loss of valuable adaptive capacities (Hernández-8 Morcillo et al. 2014). This is so because these systems are often characterised by livelihood strategies 9 linked to the management of natural resources that that have been evolved to reduce overall vulnerability to climate shocks ('adaptive strategies') and to manage their impacts ex-post ('coping 10 11 strategies') (Morton 2007; López-i-Gelats et al. 2016).

12

13 **5.3.3 Supply-side adaptation**

Supply-side adaptation takes place in the production (of crops, livestock, and aquaculture), storage,transport, processing, and trade of food.

16

17 **5.3.3.1** Crop production

18 There are many current agricultural management practices that can be optimised and scaled up to 19 advance adaptation. Among the often-studied adaptation options include increased soil organic matter, 20 improved cropland management, increased food productivity, prevention and reversal of soil erosion 21 (see Chapter 6 for evaluation of these practices in regard to desertification and land degradation). Many analyses have demonstrated the effectiveness of soil management and changing sowing date, 22 23 crop type or variety (Waongo et al. 2015; Bodin et al. 2016; Teixeira et al. 2017; Waha et al. 2013; 24 Zimmermann et al. 2017; Chalise and Naranpanawa 2016; Moniruzzaman 2015; Sanz et al. 2017). 25 Biophysical adaptation options also include pest and disease management (Lamichhane et al. 2015) 26 and water management (Palmer et al. 2015; Korbel'ová and Kohnová 2017).

In Africa, Scheba (2017) found that conservation agriculture techniques were embedded in an agriculture setting based on local traditional knowledge, including crop rotation, no or minimum tillage, mulching, and cover crops. Cover cropping and no-tillage also improved soil health in a highly commercialised arid irrigated system in California's San Joaquin Valley, US (Mitchell et al. 2017). Biofertilisers can enhance rice yields (Kantachote et al. 2016), and Amanullah and Khalid (2016) found that manure and biofertiliser improve maize productivity under semi-arid conditions.

Adaptation also involves use of current genetic resources as well as breeding programs for both crops and livestock. More drought, flood and heat-resistant crop varieties (Atlin et al. 2017; Mickelbart et al. 2015; Singh et al. 2017) and improved nutrient and water use efficiency, including overabundance as well as water quality (such as salinity) (Bond et al. 2018) are aspects to factor in to the design of adaptation measures. Both availability and adoption of these varieties is a possible path of adaptation and can be facilitated by new outreach policy and capacity building.

Water management is another key area for adaptation. Increasing water availability and reliability of water for agricultural production using different techniques of water harvesting, storage, and its judicious utilisation through farm ponds, dams, and community tanks in rainfed agriculture areas have been presented by Rao et al. (2017) and Rivera-Ferre et al. (2016a). In addition, improved drainage systems (Thiel et al. 2015), and Alternate Wetting and Drying (AWD) techniques for rice cultivation

(Howell et al. 2015; Rahman and Bulbul 2015) have been proposed. Efficient irrigation systems have
been also analysed and proposed by (Jägermeyr et al. 2016) Naresh et al (2017) (Gunarathna et al.

1 2017; Chartzoulakis and Bertaki 2015). Recent innovation includes using farming system with low 2 usage of water such as drip-irrigation or hydroponic systems mostly in urban farming.

3

4 5.3.3.2 Livestock production systems

5 Considering the benefits of higher temperature in temperate climate and the increase of pasture with incremental warming in some humid and temperate grasslands, as well as potential negative effects. 6 7 can be useful in planning adaptation strategies to future climate change. Rivera-Ferre et al. (2016b) 8 characterize adaptation for different livestock systems as managerial, technical, behavioural and 9 policy-related options. Managerial included production adjustments (e.g., intensification, integration with crops, shifting from grazing to browsing species, multispecies herds, mobility, soil and nutrient 10 11 management, water management, pasture management, corralling, feed and food storage, farm 12 diversification or cooling systems); and changes in labor allocation (diversifying livelihoods, shifting to irrigated farming, labor flexibility). Technological options included breeding strategies and 13 14 information technology research. Behavioral options are linked to cultural patterns and included 15 encouraging social collaboration and reciprocity, e.g., livestock loans, communal planning, food 16 exchanges. and information sharing. Policy options are discussed in Section 5.7 and Chapter 7.

17

18 5.3.3.3 Aquaculture, fisheries, and agriculture interactions

19 Options may include livelihood diversification within and across sectors of fisheries, aquaculture and 20 agriculture. Thus, adaptation options need to provide management approaches and policies that build 21 the livelihood asset base, reducing vulnerability to multiple stressors with a multi-sector perspective 22 (Badjeck et al. 2010). In Bangladesh fishing pressure on post-larval prawns has increased as displaced 23 farmers have shifted to fishing following salt-water intrusion of agricultural land (Ahmed et al. 2013). 24 In West Africa, strategies to cope with sudden shifts in fisheries are wider-reaching and have included 25 turning to seafood import (Gephart et al. 2017) or terrestrial food production including farming and 26 bush-meat hunting on land (Brashares et al. 2004). Proposed actions for adaptation include effective 27 governance, improved management and conservation, efforts to maximise societal and environmental 28 benefits from trade, increased equitability of distribution and innovation in food production, and the 29 continued development of low-input and low-impact aquaculture (FAO 2018c).

Particular adaptation strategies proposed by FAO (2014a) include diverse and flexible livelihood 30 31 strategies, such as introduction of fish ponds in areas susceptible to intermittent flood/drought periods; 32 flood-friendly small-scale homestead bamboo pens with trap doors allowing seasonal floods to occur 33 without loss of stocked fish; cage fish aquaculture development using plankton feed in reservoirs created by dam building; supporting the transition to different species, polyculture and integrated 34 35 systems, allowing for diversified and more resilient systems; promotion of rice-fish farming systems 36 reducing overall water needs and providing integrated pest management; and supporting transitions to 37 alternative livelihoods.

38 Risk reduction initiatives include innovative weather-based insurance schemes being tested for applicability in aquaculture and fisheries and climate risk assessments introduced for integrated 39 40 coastal zone management. For aquaculture's contribution to building resilient food systems, Troell et 41 al. (2014) found that aquaculture could potentially enhance resilience through improved resource use 42 efficiencies and increased diversification of farmed species, locales of production, and feeding 43 strategies. Yet, given its high reliance on terrestrial crops and wild fish for feeds, its dependence on 44 freshwater and land for culture sites and its environmental impacts reduce this potential. For instance, 45 the increase in aquaculture worldwide may enhance land competition for feed crops, increasing price 46 levels and volatility and worsening food insecurity among the most vulnerable populations.

47

1 5.3.3.4 Transport and storage

- Fewer studies have been done on adaptation of food system transport and storage compared to themany studies on adaptation to climate in food production.
- 4 Transport. One transport example is found in Bangkok. Between mid-November 2011 and early
- 5 January 2012, Bangkok, the capital city of Thailand, faced its most dramatic flood in approximately
- 6 70 years with most transport networks cut-off or destroyed. This caused large-scale disruption of the
- 7 national food supply chains since they were centrally organised in the capital city (Allen et al. 2017).
- 8 From this experience, the construction and management of 'climate-proof' rural roads and transport
- 9 networks is argued as one the most important adaptation strategies for climate change and food 10 security in Thailand (Rattanachot et al. 2015).
- Similarly in Africa, it has been shown that enhanced transportation networks combined with other measures could reduce the impact of climate change on food and nutrition security (Brown et al. 2017b). This suggests that strengthening infrastructure and logistics for transport would significantly enhance resilience to climate change while improving food and nutrition security in developing counties.
- 16 Storage. Storage refers to both structures and technologies for storing seed as well as produce. 17 Predominant storage methods used in Uganda are single-layer woven polypropylene bags (popularly 18 called "kavera" locally), chemical insecticides and granaries. Evidence from Omotilewa et al. (2018) showed that the introduction of new storage technology called Purdue Improved Crop Storage (PICS) 19 20 could contribute to climate change adaptation. PICS is a chemical-free airtight triple-layered 21 technology consisting of two high-density polyethylene inner liners and one outer layer of woven 22 polypropylene bag. Its adoption has increased the number of households planting hybrid maize 23 varieties that are more susceptible to insect pests in storage than traditional lower-yielding varieties. 24 Such innovations could help to protect crops more safely and for longer periods from postharvest 25 insect pests that are projected to increase as result of climate change, thus contributing to food 26 security. In the Indo-Gangetic Plains many different storage structures based on ILK provide reliable 27 and low-cost options made of local materials. For example, elevated grain stores protect from floods, 28 but also provide for air circulation to prevent rot and to control insects and other vermin (Rivera-Ferre 29 et al. 2013).

30

31 5.3.3.5 Trade and processing

Adaptation measures are also being considered in trade, processing, and packaging, other components of the food system. These will enable availability, stability, and safety of food under changing climate

34 conditions.

35 *Trade*. Brooks & Matthews (2015) found that food trade increases the availability of food by enabling 36 products to flow from surplus to deficit areas, raises incomes and favors access to food, improves 37 utilisation by increasing the diversity of national diets while pooling production risks across 38 individual markets to maintain stability.

- *Processing.* Growth of spoilage bacteria of red meat and poultry during storage due to increasing temperature has been demonstrated by European Food Safety Authority (EFSA Panel on Biological Hazards 2016). In a recent experiment conducted on the optimisation of processing conditions of Chinese traditional smoke-cured bacon (Larou), Liu et al. (2018a) showed that the use of new natural coating solution composed of lysozyme, sodium alginate, and chitosan during storage period resulted in 99.69% rate of reducing deterioration after 30-day storage. Also, the use of High Hydrostatic Pressure (HHP) technology to inactivate pathogenic, spoilage microorganisms and enzymes with little
- 46 or no effects on the nutritional and sensory quality of foods have been described by Wang et al.

1 (2016) and Ali et al. (2018) as new advances in processing and packaging fruits, vegetables, meats, 2 seafood, dairy, and egg products.

In summary, there are many practices that can be optimised and scaled up to advance supply-side adaptation. On-farm adaptation options include increased soil organic matter and erosion control in cropland, improved livestock and grazing land management, and transition to different species, polyculture and integrated systems in aquaculture. Crop and livestock genetic improvements include tolerance to heat, drought, and pests and diseases. Food transport, storage, trade, and processing will likely play increasingly important roles in adapting to climate change-induced food insecurity.

9

10 **5.3.4 Demand-side adaptation**

11 Adaptation in the demand side of the food system involves consumption practices, diets, and reducing 12 food loss and waste. Recent studies showed that supply-side adaptation measures alone will not be 13 sufficient to sustainably achieve food security under climate change (Springmann et al. 2018b; Swinburn et al. 2019; Bajželj et al. 2014). As noted by Godfray (2015), people with higher income 14 15 demand more varied diets, and typically ones that are richer in meat and other food types that require 16 more resources to produce. Therefore, both supply-side (production, processing, transport, trade, etc.) 17 and demand-side solutions (changing diets, food loss and waste reduction, etc.) can be effective in 18 adapting to climate change (Creutzig et al. 2016) (see Section 5.5.2.5 for food loss and waste).

19 The implications of dietary choice can have severe consequences for land. For example, Alexander et al. 2016, found that if every country were to adopt the UK's 2011 average diet and meat consumption, 20 21 95% of global habitable land area would be needed for agriculture – up from 50% of land currently 22 used. For the average US diet, 178% of global land would be needed (relative to 2011) (Alexander et 23 al. 2016); and for "business as usual" dietary trends and existing rates of improvement in yields, 55% 24 more land would be needed above baseline (2009) (Bajželj et al. 2014). Changing dietary habits has 25 been suggested as an effective food route to affect land use (Beheshti et al. 2017) and promote 26 adaptation to climate change through food demand.

27 Most literature has focused on demand-side options that analyse the effects on climate change 28 mitigation by dietary changes. Little focus has been brought on demand-side adaptation measures to 29 adjust the demand to the food challenges related to drivers such as market, climate change, inputs 30 limitations (e.g., fossil fuels, nitrogen, phosphorus), food access, and quality. Adding to that, the high 31 cost of nutritious foods contributes to a higher risk of overweight and obesity (FAO 2018d). 32 Adaptation measures relate also to the implications of easy access to inexpensive, high-calorie, low-33 nutrition foods which have been shown to lead to malnutrition (Section 5.1). Therefore, adaptation 34 related to diet may be weighed against the negative side-effects on health of current food choices.

Reduction in the demand for animal-based food products and increasing proportions of plant-based foods in diets, particularly pulses and nuts; and replacing red meat with other more-efficient protein sources are demand-side adaptation measures (Machovina et al. 2015) (see also Section 5.5.2). For example, replacing beef in the US diet with poultry can meet caloric and protein demands of about 120 to 140 million additional people consuming the average American diet (Shepon et al. 2016). Similar suggestions are made for adopting the benefits of moving to plant-based protein, such as beans (Harwatt et al. 2017).

- The main reason why reducing meat consumption is an adaptation measure is because it reduces pressure on land and water and thus our vulnerability to climate change and inputs limitations (Vanham et al. 2013). For animal feed, ruminants can have positive ecological effects (species diversity soil earbon) if they are fed extensively on existing grees lands. Similarly, reducing weste at
- diversity, soil carbon) if they are fed extensively on existing grasslands. Similarly, reducing waste at

all points along the entire food chain is a significant opportunity for improving demand-side
 adaptation measures (Godfray 2015).

3 It is important to highlight the opportunities for improving the feed-to-meat conversion considered as

a form of food loss. However, the unique capacity of ruminants to produce high-quality food from
low-quality forage, in particular from landscapes that cannot be cropped and from cellulosic biomass
that humans cannot digest could be seen as an effective way to improve the feed:meat ratio (Cawthorn

7 and Hoffman 2015).

8 In summary, there is potential for demand-side adaptation, such as adoption of diets low in animal-9 sourced products, in conjunction with reduction in food loss and waste to contribute to reduction in 10 food demand, land sparing, and thus need for adaptation.

11

12 **5.3.5 Institutional measures**

To facilitate the scaling up of adaptation throughout the food system, institutional measures are needed at global, regional, national, and local levels (See Section 5.7). Institutional aspects including policies and laws depend on scale and context. International institutions (financial and policies) are driving many aspects of global food systems (e.g., UN agencies, international private sector agribusinesses and retailers). Many others operate at local level and strongly influence livelihoods and markets of smallholder farmers. Hence, differentiation in the roles of the organisations, their missions and outcomes related to food and climate change action need to be clearly mapped and understood.

20 Awareness about the institutional context within which adaptation planning decisions are made is 21 essential for the usability of climate change projection (Lorenz 2017) (Chapter 7 SRCCL). In the 22 planning and operational process of food production, handling and consumption, the environment 23 benefits and climate change goals can be mainstreamed under sustainable management approaches 24 that favor alternative solutions for inputs, energy consumption, transformation and diet. For instance, 25 land use planning would guide current and future decision making and planners in exploring 26 uncertainty to increase the resilience of communities (Berke & Stevens 2016). One of the important 27 policy implications for enhanced food security are the trade-offs between agricultural production and 28 environmental concerns, including the asserted need for global land use expansion, biodiversity and 29 ecological restoration (See Section 5.6) (Meyfroidt 2017).

30 There are a number of adaptation options in agriculture in the form of policy, planning, governance 31 and institutions (Lorenz 2017). For example, early spatial planning action is crucial to guide decision-32 making processes and foster resilience in highly uncertain future climate change (Brunner and Grêt-33 Regamey, 2016). Institutions may develop new capacities to empower value chain actors take climate 34 change into account as they develop quality products, promote adoption of improved diet for healthier 35 lifestyles, aid the improvement of livelihoods of communities, and further socioeconomic development (Sehmi et al. 2016). Other adaptation policies include property rights and land tenure 36 37 security as legal and institutional reforms to ensure transparency and access to land that could 38 stimulate adaptation to climate change Antwi-Agyei et al. (2015).

39

40 5.3.5.1 Global initiatives

41 Climate change poses serious wide-ranging risks, requiring a broader approach in fighting the 42 phenomenon. The United Nations Framework Convention on Climate Change (UNFCCC) and its 43 annual Conferences of the Parties (COPs) has been instrumental in ensuring international cooperation 44 in the field of tackling the impacts of climate change in a broader framework (Clémençon 2016). The

- 45 National Adaptation Plan (NAP) program under the UNFCCC, was established to: identify vulnerable
- 46 regions; assess the impacts of climate change on food security; and prioritise adaptation measures for

implementation to increase resilience. The National Adaptation Programs of Action (NAPAs) was also established to support least-developed countries (LDCs) address their particular challenges in adaptation, to enhance food security among other priorities. The Paris Agreement (UNFCCC 2015b) is a major victory for small island states and vulnerable nations that face climate change-related impacts of floods and droughts resulting in food security challenges. Adaptation and mitigation targets set by the parties through their nationally determined commitments (NDCs) are reviewed internationally to ensure consistency and progress towards actions (Falkner 2016).

8 The Food and Agriculture Organization of the United Nations (FAO) also plays a significant role in 9 designing and coordinating national policies to increase adaptation and food security. The five key 10 strategic objectives of FAO (Help eliminate hunger, food insecurity and malnutrition; Make 11 agriculture, forestry and fisheries more productive and sustainable; Reduce rural poverty; Enable 12 inclusive and efficient agricultural and food systems; and increase the resilience of livelihoods to 13 climate threats) (FAO 2018e), all relate to building resilience and increasing global adaptation to 14 climate variability.

15 In support of the Paris Agreement, FAO launched a global policy, "Tracking Adaptation" with the 16 aim of monitoring the adaptation processes and outcomes of the parties to increase food security, and 17 make available technical information for evaluation by stakeholders. In response to the estimated 18 world population of 9.7 billion by 2050, FAO adopted the Climate Smart Agriculture (CSA) approach 19 to increase global food security without compromising environmental quality (See Section 5.6). FAO 20 supports governments at the national level to plan CSA programs and to seek climate finance to fund 21 their adaptation programs.

- 22 The Global Commission on Adaptation, co-managed by World Resources Institute (WRI) and the 23 Global Center on Adaptation, seeks to accelerate adaptation action by elevating the political visibility 24 of adaptation and focusing on concrete solutions (Global Commission on Adaptation 2019). The 25 Commission works to demonstrate that adaptation is a cornerstone of better development, and can 26 help improve lives, reduce poverty, protect the environment, and enhance resilience around the world. 27 The Commission is led by Ban Ki-moon, 8th Secretary-General of the United Nations, Bill Gates, co-28 chair of the Bill & Melinda Gates Foundation, and Kristalina Georgieva, CEO, World Bank. It is 29 convened by 17 countries and guided by 28 commissioners. A global network of research partners and 30 advisors provide scientific, economic, and policy analysis.
- 31

32 5.3.5.2 National policies

33 The successful development of food systems under climate change conditions requires a national-34 level management that involves the cooperation of a number of institutions and governance entities to 35 enable more sustainable and beneficial production and consumption practices.

For example, Nepal has developed a novel multi-level institutional partnership, under the Local Adaptation Plan of Action (LAPA), which is an institutional innovation that aims to better integrate local adaptation planning processes and institutions into national adaptation processes. That includes collaboration with farmers and other non-governmental organisations (Chhetri et al. 2012). By combining conventional technological innovation process with the tacit knowledge of farmers, this new alliance has been instrumental in the innovation of location-specific technologies thereby facilitating the adoption of technologies in a more efficient manner.

43 National Adaptation Planning of Indonesia was officially launched in 2014 and was an important 44 basis for ministries and local governments to mainstream climate change adaptation into their 45 respective sectoral and local development plans Kawanishi et al. (2016). Crop land use policy to 46 switch from crops that are highly impacted by climate change to those that are less vulnerable were

47 suggested for improving climate change adaptation policy processes and outcomes in Nepal (Chalise

and Naranpanawa 2016). Enhancement of representation, democratic and inclusive governance, as well as equity and fairness for improving climate change adaptation policy processes and outcomes in Nepal were also suggested as intuitional measure by Ojha et al. (2015). Further, food, nutrition, and health policy adaptation options such as social safety nets and social protection have been implemented in India, Pakistan, Middle East and North Africa (Devereux 2015; Mumtaz and

6 Whiteford 2017; Narayanan and Gerber 2017).

Financial incentives policies at the national scale used as adaptation options include taxes and subsidies; index-based weather insurance schemes; and catastrophe bonds (Zilberman et al. 2018;
Linnerooth-Bayer and Hochrainer-Stigler 2015; Ruiter et al. 2017; Campillo et al. 2017).
Microfinance, disaster contingency funds, and cash transfers are other mechanisms (Ozaki 2016;
Kabir et al. 2016).

12

13 **5.3.5.3** Community-based adaptation

14 Community-based adaptation (CBA) builds on social organisational capacities and resources to 15 addressing food security and climate change. CBA represents bottom-up approaches and localised 16 adaptation measures where social dynamics serve as the power to respond to the impacts of climate

17 change (Ayers and Forsyth 2009). It identifies, assists, and implements development activities that

18 strengthen the capacity of local people to adapt to living in a riskier and less predictable climate,

- 19 while ensuring their food security.
- 20 Klenk et al. (2017) found that mobilisation of local knowledge can inform adaptation decision-making
- and may facilitate greater flexibility in government-funded research. As an example, rural innovation
- in terrace agriculture developed on the basis of a local coping mechanism and adopted by peasant
- 23 farmers in Latin America may serve as an adaptation option to climate change (Bocco and
- 24 Napoletano, 2017). Clemens et al. (2015) indicated that learning alliances provided social learning
- and knowledge-sharing in Vietnam through an open dialogue platform that provided incentives and
- 26 horizontal exchange of ideas.

Community-based adaptation generates strategies through participatory processes, involving local stakeholders and development and disaster risk-reduction practitioners. Fostering collaboration and community stewardship is central to the success of CBA (Scott et al. 2017). Preparedness behaviours that are encouraged include social connectedness, education, training, and messaging; CBA also can encompass beliefs that might improve household preparedness to climate disaster risk (Thomas et al. 2015). Reliance on social networks, social groups connectivities, or moral economies reflect the importance of collaboration within communities (Reuter 2018; Schramski et al. 2017).

- 34 Yet, community-based adaptation also needs to consider methods that engage with the drivers of vulnerability as part of community-based approaches, particularly questions of power, culture, 35 36 identity and practice (Ensor et al. 2018). The goal is to avoid maladaptation or exacerbation of 37 existing inequalities within the communities (Buggy and McNamara 2016). For example, in the 38 Pacific Islands, elements considered in a CBA plan included people's development aspirations; 39 immediate economic, social and environmental benefits; dynamics of village governance, social rules 40 and protocols; and traditional forms of knowledge that could inform sustainable solutions (Remling 41 and Veitayaki 2016).
- 42 With these considerations, community-based adaptation can help to link local adaptation with 43 international development and climate change policies (Forsyth 2013). In developing CBA programs, 44 barriers exist that may hinder implementation. These include poor coordination within and between 45 organisations implementing adaptation options, poor skills, poor knowledge about climate change, 46 and inadequate communication among stakeholders (Spires et al. 2014). A rights-based approach has

been suggested to address issues of equality, transparency, accountability and empowerment in
 adaptation to climate change (Ensor et al. 2015).

In summary, institutional measures, including risk management, policies, and planning at global, national, and local scales can support adaptation. Advance planning and focus on institutions can aid in guiding decision-making processes and foster resilience. There is evidence that institutional measures can support the scaling up of adaptation and thus there is reason to believe that systemic resilience is achievable.

8

9 **5.3.6 Tools and finance**

10 5.3.6.1 Early Warning Systems

11 Many countries and regions in the world have adopted early warning systems (EWS) to cope with 12 climate variability and change as it helps to reduce interruptions and improve response times before 13 and after extreme weather events (Ibrahim and Kruczkiewicz 2016). The Early Warning and Early 14 Action (EW/EA) framework has been implemented in West Africa (Red Cross 2011) and 15 Mozambique (DKNC 2012). Bangladesh has constructed cyclone shelters where cyclone warnings are 16 disseminated and responses organised (Mallick et al. 2013). In Benin, a Standard Operating Procedure 17 is used to issue early warnings through the UNDP Climate Information and Early Warning Systems

18 Project (UNDP 2016).

19 However, there are some barriers to building effective early warning systems in Africa, such as lack of reliable data and distribution systems, lack of credibility, and limited relationships with media and 20 21 government agencies (UNDP 2016). Mainstreaming early warning systems in adaptation planning 22 could present a significant opportunity for climate disaster risk reduction (Zia and Wagner 2015). 23 Enenkel et al. (2015) suggested that the use of smartphone applications that concentrate on food and 24 nutrition security could help with more frequent and effective monitoring of food prices, availability 25 of fertilisers and drought-resistant seeds, and could help to turn data streams into useful information 26 for decision support and resilience building.

27 GIS and remote sensing technology are used for monitoring and risk quantification for broad-28 spectrum stresses such as drought, heat, cold, salinity, flooding, and pests (Skakun et al. 2017; Senay 29 et al. 2015; Hossain et al. 2015; Brown 2016), while site-specific applications, such as drones, for 30 nutrient management, precision fertilisers, and residue management can help devise context-specific 31 adaptations (Campbell et al. 2016; Baker et al. 2016). Systematic monitoring and remote sensing 32 options, as argued by Aghakouchak et al. (2015), showed that satellite observations provide 33 opportunities to improve early drought warning. Waldner et al. (2015) found that cropland mapping allows strategic food and nutrition security monitoring and climate modelling. 34

Access to a wide range of adaptation technologies for precipitation change is important, such as rainwater harvesting, wastewater treatment, stormwater management and bioswales, water demand reduction, water-use efficiency, water recycling and reuse, aquifer recharge, inter-basin water transfer, desalination, and surface-water storage (ADB 2014).

39

40 5.3.6.2 Financial resources

Financial instruments such as micro-insurance, index-based insurance, provision of post-disaster
finances for recovery and pre-disaster payment are fundamental means to reduce lower and medium
level risks (Linnerooth-Bayer and Hochrainer-Stigler 2014). Fenton & Paavola, 2015; Dowla, 2018).
Hammill et al. (2010) found that microfinance services (MFS) are especially helpful for the poor.

45 MFS can provide poor people with the means to diversify, accumulate and manage the assets needed

46 to become less susceptible to shocks and stresses. As a result, MFS plays an important role in

vulnerability reduction and climate change adaptation among some of the poor. The provision of small-scale financial products to low-income and otherwise disadvantaged groups by financial institutions can serve as adaptation to climate change. Access to finance in the context of climate change adaptation that focuses on poor households and women in particular is bringing encouraging results (Agrawala and Carraro 2010).

6 In summary, effective adaptation strategies can reduce the negative impacts of climate change. Food 7 security under changing climate conditions depends on adaptation throughout the entire food system – 8 production, supply chain, and consumption/demand, as well as reduction of food loss and waste. 9 Adaptation can be autonomous, incremental, or transformative, and can reduce vulnerability and 10 enhance resilience. Local food systems are embedded in culture, beliefs and values, and indigenous 11 and local knowledge can contribute to enhancing food system resilience to climate change (high 12 confidence). Institutional and capacity-building measures are needed to scale up adaptation measures 13 across local, national, regional, and global scales.

14

15 **5.4 Impacts of food systems on climate change**

16 **5.4.1** Greenhouse gas emissions from food systems

17 This chapter assesses the contributions of the entire food system to greenhouse gas (GHG) emissions. Food systems emissions include CO_2 and non- CO_2 gases, specifically those generated from: i) crop 18 19 and livestock activities within the farm gate (Table 5.4, category 'Agriculture'); ii) land use and land 20 use change dynamics associated with agriculture (Table 5.4, category 'Land Use'); and iii) food 21 processing, retail and consumption patterns, including upstream and downstream processes such as 22 manufacture of chemical fertilisers and fuel (Table 5.4, category 'Beyond Farm Gate'). The first two 23 categories comprise emissions reported by countries in the AFOLU (Agriculture, Forestry, and Other 24 Land Use) sectors of national GHG inventories; the latter comprises emissions reported in other 25 sectors of the inventory, as appropriate, for instance, industrial processes, energy use, and food loss 26 and waste.

27 The first two components (agriculture and land use) identified above are well quantified and supported by an ample body of literature (Smith et al. 2014). During the period 2007-2016, global 28 29 agricultural non-CO₂ emissions from crop and livestock activities within the farm gate were 6.2 ± 1.9 30 Gt CO₂-eq yr⁻¹ during 2007-2016, with methane $(142 \pm 43 \text{ Mt CH}_4 \text{ yr}^{-1}, \text{ or } 4.1 \pm 1.2 \text{ Gt CO}_2\text{-eq yr}^{-1})$ 31 contributing in CO2eq about twice as much as nitrous oxide (8.3 \pm 2.3 Mt N₂O yr⁻¹, or 2.1 \pm 0.6 Gt 32 CO_2 -eq yr⁻¹) to this total (see Table 2.2 in Chapter 2). Emissions from land use associated with 33 agriculture in some regions, such as from deforestation and peatland degradation (both processes 34 involved in preparing land for agricultural use), added globally during the same period another 4.8 \pm 35 2.4 Gt CO₂-eq yr⁻¹ (see Chapter 2). These estimates are associated with uncertainties of about 30% (agriculture) and 50% (land use), as per IPCC AR5 (Smith et al. 2014). 36

Agriculture activities within the farm gate and associated land use dynamics are therefore responsible for about 11.0 ± 3.1 Gt CO₂-eq yr⁻¹, or some 20% of total anthropogenic emissions (Table 5.4), consistent with post-AR5 findings (e.g., Tubiello et al. (2015)). In terms of individual gases, the contributions of agriculture to total emissions by gas are significantly larger. For instance, over the period 2010-2016, methane gas emissions within the farm gate represented about half of the total CH₄ emitted by all sectors, while nitrous dioxide gas emissions within the farm gate represented about three-quarters of the total N₂O emitted by all sectors (Tubiello 2019). In terms of carbon, CO₂ emissions from deforestation and peatland degradation linked to agriculture contributed about 10% of
 the CO₂ emitted by all sectors in 2017 (Le Quéré et al. 2018).

3 Food systems emissions beyond the farm gate, such as those upstream from manufacturing of 4 fertilisers, or downstream such as food processing, transport and retail, and food consumption, 5 generally add to emissions from agriculture and land use, but their estimation is very uncertain due to 6 lack of sufficient studies. The IPCC AR5 (Fischedick et al. 2014) provided some information on these 7 other food system components, noting that emissions beyond the farm gate in developed countries 8 may equal those within the farm gate, and cited one study estimating world total food system 9 emissions to be up to 30% of total anthropogenic emissions (Garnett 2011). More recently, Poore and 10 Nemecek (2018), by looking at a database of farms and using a combination of modelling approaches 11 across relevant processes, estimated a total contribution of food systems around 26% of total 12 anthropogenic emissions. Total emissions from food systems may thus account for 25-30% of total 13 GHG emissions (medium confidence).

14 Based on the available literature, a break-down of individual contributions of food systems emissions 15 is show in Table 5.4, between those from agriculture within the farm gate (10-12%) (high confidence); emissions from land use and land use change dynamics such as deforestation and peatland 16 17 degradation, which are associated with agriculture in many regions (8-10%) (high confidence); and 18 those from food supply chain activities past the farm gate, such as storage, processing, transport, and 19 retail (5-10%) (limited evidence, medium agreement). Note that the corresponding lower range of 20 emissions past the farm gate, i.e., 2.5 Gt CO₂-eq yr⁻¹ (Table 5.4), is consistent with recent estimates 21 made by Poore and Nemecek (2018). Contributions from food loss and waste are implicitly included 22 in these estimates of total emissions from food systems (See Section 5.5.2.5). They may account for 23 8-10% of total GHG emissions from agriculture and land use (FAO 2013b) (low confidence).

24

25Table 5.4 GHG emissions (Gt CO2eq yr⁻¹) from the food system and their contribution (%) to total26anthopogenic emissions. Mean of 2007-2016 period.

Food system component	Emissions	Share in mean total emissions
	(Gt CO ₂ eq yr ⁻¹)	(%)
Agriculture	6.2 ± 1.9 a	10-12%
Land use	4.8 ± 2.4 a	8-10%
Beyond farm gate	3.8 ± 1.3 b	5-10%
Food system (Total)	14.8 ± 3.4	25-30%

27 Notes: Food system emissions are estimated by combining emissions data from a) FAOSTAT (2018) and US

EPA (See also Chapter 2) and b) Garnett (2011) and Poore and Nemecek (2018). Percentage shares were computed by using a total emissions value for the period 2007-2016 of nearly 51 Gt CO₂-eq yr⁻¹ (See Chapter 2).

30 GWP values used are those, and by using GWP values of the IPCC AR5 with no climate feedback (GWP-

31 CH4=28; GWP-N2O=265)..

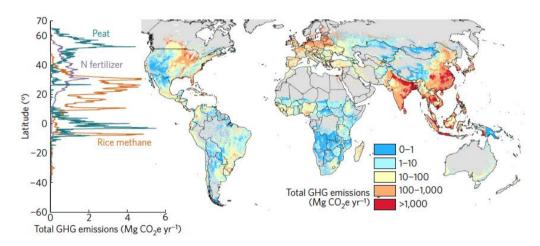
32

33 **5.4.2** Greenhouse gas emissions from croplands and soils

Since AR5, a few studies have quantified separate contributions of crops and soils on the one hand, and livestock on the other, to the total emissions from agriculture and associated land use. For instance, Carlson et al. (2017) estimated emissions from cropland to be in the range of 2–3 GtCO₂-eq

 vr^{-1} , including methane emissions from rice, CO_2 emissions from peatland cultivation, and N_2O 1 2 emissions from fertiliser applications. Data from FAOSTAT (2018), recomputed to use AR5 GWP 3 values, indicated that cropland emissions from these categories were 3.6 ± 1.2 Gt CO₂-eq yr⁻¹ over the 4 period 2010–2016; two-thirds of this were related to peatland degradation, followed by N_2O 5 emissions from synthetic fertilisers and methane emissions from paddy rice fields (Tubiello 2019). 6 These figures are a subset of the total emissions from agriculture and land use reported in Table 5.4. 7 Asia, especially India, China and Indonesia accounted for roughly 50% of global emissions from 8 croplands. Figure 5.8 shows the spatial distribution of emissions from cropland according to Carlson 9 et al. (2017), not including emissions related to deforestation or changes in soil carbon.

10



11

Figure 5.8 Cropland GHGs consist of CH₄ from rice cultivation, CO₂, N₂O, and CH₄ from peatland
 draining, and N₂O from N fertiliser application. Total emissions from each grid cell are concentrated in
 Asia, and are distinct from patterns of production intensity (Carlson et al. 2017).

15 **5.4.3** Greenhouse gas emissions from livestock

Emissions from livestock include non-CO₂ gases from enteric fermentation from ruminant animals and from anaerobic fermentation in manure management processes, as well as non-CO₂ gases from manure deposited on pastures (Smith et al. 2014). Estimates after the AR5 include those from Herrero et al. (2016), who quantified non-CO₂ emissions from livestock to be in the range of 2.0–3.6 GtCO₂eq yr⁻¹, with enteric fermentation from ruminants being the main contributor. FAOSTAT (2018) estimates of these emissions, renormalized to AR5 GWP values, were 4.1 ± 1.2 Gt CO₂-eq yr⁻¹ over the period 2010–2016.

These estimates of livestock emissions are for those generated within the farm gate. Adding emissions from relevant land use change, energy use, and transportation processes, FAO (2014a) and Gerber et al. (2013) estimated livestock emissions of up to 5.3 ± 1.6 GtCO₂-eq yr⁻¹ circa the year 2010 (data from original papers, but scaled to SAR global warming potential (GWP) values for methane, for comparability with previous results).

All estimates agree that cattle are the main source of global livestock emissions (65–77%). Livestock in low and middle-income countries contribute 70% of the emissions from ruminants and 53% from monogastric livestock (animals without ruminant digestion processes such as sheep, goats, pigs, and poultry), and these are expected to increase as demand for livestock products increases in these countries (Figure 5.9). In contrast to the increasing trend in absolute GHG emissions, GHG emissions intensities, defined as GHG emissions per unit produced, have declined globally and are about 60% lower today than in the 1960s. This is largely due to improved meat and milk productivity of cattle

35 breeds (FAOSTAT 2018; Davis et al. 2015).

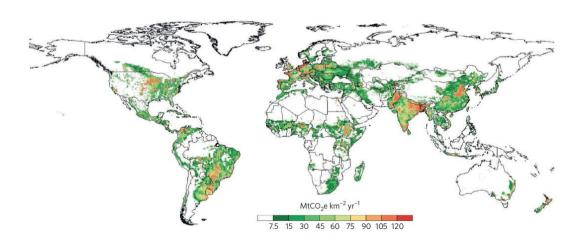
Still, products like red meat remain the most inefficient in terms of emissions per kg of protein 1 2 produced in comparison to milk, pork, eggs and all crop products (IPCC 2014b). Yet, the functional 3 unit used in these measurements is higly relevant and may produce different results (Salou et al. 4 2017). For instance, metrics based on products tend to rate intensive livestock systems as efficient, 5 while metrics based on area or resources used tend to rate extensive system as efficient (Garnett 2011). In ruminant dairy systems, less intensified farms show higher emissions if expressed by 6 7 product, and lower emissions if expressed by Utilizable Agricultural Land (Gutiérrez-Peña et al. 2019; 8 Salvador et al. 2017; Salou et al. 2017).

9 Furthermore, if other variables are used in the analysis of GHG emissions of different ruminant 10 production systems, such as human-edible grains used to feed animals instead of crop waste and 11 pastures of marginal lands, or C sequestration in pasture systems in degraded lands, then the GHG emissions of extensive systems are reduced. Reductions of 26 and 43% have been shown in small 12 13 ruminants, such as sheep and goats (Gutiérrez-Peña et al. 2019; Salvador et al. 2017; Batalla et al. 14 2015; Petersen et al. 2013). In this regard, depending on what the main challenge is in different 15 regions (e.g., undernourishment, overconsumption, natural resources degradation), different metrics 16 could be used as reference. Other metrics that consider nutrient density have been proposed because 17 they provide potential for addressing both mitigation and health targets (Doran-Browne et al. 2015).

18 Uncertainty in worldwide livestock population numbers remain the main source of variation in total 19 emissions of the livestock sector, while at the animal level, feed intake, diet regime, and nutritional 20 composition are the main sources of variation through their impacts on enteric fermentation and 21 manure N excretion.

22 Increases in economies of scale linked to increased efficiencies and decreased emission intensities 23 may lead to more emissions, rather than less, an observed dynamic referred to by economists as a 24 'rebound effect.' This is because increased efficiency allows production processes to be performed 25 using fewer resources and often at lower cost. This in turn influences consumer behaviour and product 26 use, increasing demand and leading to increased production. In this way, the expected gains from new 27 technologies that increase the efficiency of resource use may be reduced (i.e., increase in the total 28 production of livestock despite increased efficiency of production due to increased demand for meat 29 sold at lower prices). Thus, in order for the livestock sector to provide a contribution to GHG 30 mitigation, reduction in emissions intensities need to be accompanied by appropriate governance and 31 incentive mechanisms to avoid rebound effects, such as limits on total production.

32



33



Figure 5.9 Global GHG emissions from lives tock for 1995-2005 (Herrero et al. 2016a)

Variation in estimates of N₂O emissions are due to differing a) climate regimes, b) soil types, and c)
 N transformation pathways (Charles et al. 2017; Fitton et al. 2017). It was recently suggested that

Subject to Copy-editing Do Not Cite, Quote or Distribute N₂O soil emissions linked to livestock through manure applications could be 20%-40% lower than previously estimated in some regions, for instance in Sub-Saharan Africa and Eastern Europe (Gerber et al. 2016) and from smallholder systems in East Africa (Pelster et al. 2017). Herrero et al. (2016a) estimated global livestock enteric methane to range from 1.6–2.7 Gt CO₂-eq, depending on assumptions of body weight and animal diet.

6

7 5.4.4 Greenhouse gas emissions from aquaculture

8 Emissions from aquaculture and fisheries may represent some 10% of total agriculture emissions, or 9 about 0.58 Gt CO₂-eq yr-1 (Barange et al. 2018), with two-thirds being non-CO₂ emissions from 10 aquaculture (Hu et al. 2013; Yang et al. 2015) and the rest due to fuel use in fishing vessels. They 11 were not included in Table 5.4 under agriculture emissions, as these estimates are not included in 12 national GHG inventories and global numbers are small as well as uncertain.

13 Methodologies to measure aquaculture emissions are still being developed (Vasanth et al. 2016). N_2O

emissions from aquaculture are partly linked to fertiliser use for feed as well as aquatic plant growth,

and depend on the temperature of water as well as on fish production (Paudel et al. 2015). Hu et al. (2012) estimated the global N₂O emissions from aquaculture in 2009 to be 0.028 Gt CO₂-eq yr¹, but

17 could increase to 0.114 Gt CO₂-eq yr⁻¹ (that is 5.72% of anthropogenic N₂O–N emissions) by 2030 for

an estimated 7.10% annual growth rate of the aquaculture industry. Numbers estimated by Williams

and Crutzen (2010) were around 0.036 Gt CO₂-eq yr⁻¹, and suggested that this may rise to more than

20 0.179 Gt CO₂-eq yr⁻¹ within 20 years for an estimated annual growth of 8.7%. (Barange et al. 2018)

assessed the contribution of aquaculture to climate change as 0.38 Gt CO₂-eq yr⁻¹ in 2010, around 7%

22 of those from agriculture.

CO₂ emissions coming from the processing and transport of feed for fish raised in aquaculture, and also the emissions associated with the manufacturing of floating cultivation devices (e.g., rafts or floating fish-farms), connecting or mooring devices, artificial fishing banks or reefs, and feeding devices (as well as their energy consumption) may be considered within the emissions from the food system. Indeed, most of the GHG emissions from aquaculture are associated with the production of raw feed materials and secondarily, with the transport of raw materials to mills and finished feed to farms (Barange et al. 2018).

30

31 5.4.5 Greenhouse gas emissions from inputs, processing, storage, and transport

32 Apart from emissions from agricultural activities within the farm gate, food systems also generate 33 emissions from the pre- and post-production stages in the form of input manufacturing (fertilisers, pesticides, feed production) and processing, storage, refrigeration, retail, waste disposal, food service, 34 and transport. The total contribution of these combined activities outside the farm gate is not well 35 documented. Based on information reported in the AR5 (Fischedick et al. 2014), we estimated their 36 37 total contribution to be roughly 15% of total anthropogenic emissions (Table 5.4). There is no post-AR5 assessment at the global level in terms of absolute emissions. Rather, several studies have 38 39 recently investigated how the combined emissions within and outside the farm gate are embedded in 40 food products and thus associated with specific dietary choices (see next section). Below important 41 components of food systems emissions beyond the farm gate are discussed based on recent literature.

42 Refrigerated trucks, trailers, shipping containers, warehouses, and retail displays that are vital parts of 43 food supply chains all require energy and are direct sources of GHG emissions. Upstream emissions

44 in terms of feed and fertiliser manufacture and downstream emissions (transport, refrigeration) in

- 45 intensive livestock production (dairy, beef, pork) can account for up to 24–32% of total livestock
- 46 emissions, with the higher fractions corresponding to commodities produced by monogastric animals

(Weiss and Leip 2012). The proportion of upstream/downstream emissions fall significantly for less intensive and more-localised production systems (Mottet et al. 2017a).

3 Transport and processing. Recent globalisation of agriculture has promoted industrial agriculture and

4 encouraged value-added processing and more distant transport of agricultural commodities, all

5 leading to increased GHG emissions. Although greenhouse gas-intensive, food transportation plays an

6 important role in food chains: it delivers food from producers to consumers at various distances,

particularly to feed people in food-shortage zones from food-surplus zones. (See Section 5.5.2.6 for
 assessment of local food production.)

9 To some extent, processing is necessary in order to make food supplies more stable, safe, long-lived, 10 and in some cases, nutritious (FAO 2007). Agricultural production within the farm gate may 11 contribute 80–86% of total food-related emissions in many countries, with emissions from other 12 processes such as processing and transport being small (Vermeulen et al. 2012). However, in net 13 food-importing countries where consumption of processed food is common, emissions from other 14 parts of the food life cycle generated in other locations are much higher (Green et al. 2015).

15 A study conducted by Wakeland et al. (2012) in the US found that the transportation-related carbon

17 production, distribution, and storage. Most of the GHGs emitted from food processing are a result of 18 the use of electricity, natural gas, coal, diesel, gasoline or other energy sources. Cookers, boilers, and

the use of electricity, natural gas, coal, diesel, gasoline or other energy sources. Cookers, boilers, and furnaces emit carbon dioxide, and wastewater emits methane and nitrous oxide. The most energy-

intensive processing is wet milling of maize, which requires 15% of total US food industry energy

21 (Bernstein et al. 2008); processing of sugar and oils also requires large amounts of energy.

22

23 5.4.6 Greenhouse gas emissions associated with different diets

24 There is now an extensive literature on the relationship between food products and emissions, 25 although the focus of the studies has been on high-income countries. Godfray et al. (2018) updated 26 Nelson et al. (2016), a previous systematic review of the literature on environmental impacts 27 associated with food, and concluded that higher consumption of animal-based foods was associated 28 with higher estimated environmental impacts, whereas increased consumption of plant-based foods 29 was associated with estimated lower environmental impact. Assessment of individual foods within 30 these broader categories showed that meat - sometimes specified as ruminant meat (mainly beef) -31 was consistently identified as the single food with the greatest impact on the environment, most often in terms of GHG emissions and/or land use per unit commodity. Similar hierarchies, linked to well-32 33 known energy losses along trophic chains, from roots to beef were found in another recent review 34 focussing exclusively on GHG emissions (Clune et al. 2017), and one on life-cycle assessments 35 (Poore and Nemecek 2018). Poore and Nemecek (2018) amassed an extensive database that specifies both the hierarchy of emissions intensities and the variance with the production context (i.e., by 36 37 country and farming system).

The emissions intensities of red meat mean that its production has a disproportionate impact on total emissions (Godfray et al. 2018). For example, in the US 4% of food sold (by weight) is beef, which accounts for 36% of food-related emissions (Heller and Keoleian 2015). Food-related emissions are therefore very sensitive to the amount and type of meat consumed. However, 100 g of beef has twice as much protein as the equivalent in cooked weight of beans, for example, and 2.5 times more iron.

43 One can ingest only about 2.5 kg of food per day and not all food items are as dense in nutrition.

44 There is therefore *robust evidence with high agreement* that the mixture of foods eaten can have a

45 highly significant impact on per capita carbon emissions, driven particularly through the amount of

46 (especially grain-fed) livestock and products.

Given the rising costs of malnutrition in all its forms, a legitimate question is often asked: would a 1 2 diet that promotes health through good nutrition also be one that mitigates GHG emissions? Whilst 3 sustainable diets need not necessarily provide more nutrition, there is certainly significant overlap 4 between those that are healthier (e.g., via eating more plant-based material and less livestock-based material), and eating the appropriate level of calories. In their systematic review, Nelson et al. (2016) 5 conclude that, in general, a dietary pattern that is higher in plant-based foods, such as vegetables, 6 7 fruits, whole grains, legumes, nuts, and seeds, and lower in animal-based foods is more healthpromoting and is associated with lesser environmental impact (GHG emissions and energy, land, and 8 9 water use) than is the current average "meat-based" diet.

Recent FAO projections of food and agriculture to 2050 under alternative scenarios characterised by 10 11 different degrees of sustainability, provide global-scale evidence that rebalancing diets is key to 12 increasing the overall sustainability of food and agricultural systems world-wide. A 15% reduction of 13 animal products in the diets of high-income countries by 2050 would contribute to containing the need 14 to expand agricultural output due to upward global demographic trends. Not only would GHG 15 emissions and the pressure on land and water be significantly reduced but the potential for low-16 income countries to increase the intake of animal-based food, with beneficial nutritional outcomes, 17 could be enhanced (FAO 2018a). Given that higher-income countries typically have higher emissions

18 per capita, results are particularly applicable in such places.

However, Springmann et al. (2018a) found that there are locally applicable upper bounds to the footprint of diets around the world, and for lower-income countries undergoing a nutrition transition, adopting "Westernised" consumption patterns (over consumption, large amounts of livestock produce, sugar and fat), even if in culturally applicable local contexts, would increase emissions. The global mitigation potential of healthy but low-emissions diets is discussed in detail in Section 5.5.2.1.

In summary, food system emissions are growing globally due to increasing population, income, and demand for animal-sourced products (*high confidence*). Diets are changing on average toward greater consumption of animal-based foods, vegetable oils and sugar/sweeteners (*high confidence*) (see also Chapter 2), with GHG emissions increasing due to greater amounts of animal-based products in diets (*robust evidence, medium agreement*).

29

30 **5.5 Mitigation options, challenges, and opportunities**

31 The IPCC AR5 WG III concluded that mitigation in agriculture, forestry, and land use (AFOLU) is 32 key to limit climate change in the 21st century, in terms of mitigation of non-CO₂ GHGs, which are 33 predominately emitted in AFOLU, as well as in terms of land-based carbon sequestration. Wollenberg 34 et al. (2016) highlighted the need to include agricultural emissions explicitly in national mitigation 35 targets and plans, as a necessary strategy to meet the $2^{\circ}C$ goal of the Paris Agreement. This chapter 36 expands on these key findings to document how mitigation in the entire food system, from farm ate to consumer, can contribute to reaching the stated global mitigation goals, but in a context of improved 37 38 food security and nutrition. To put the range of mitigation potential of food systems in context, it is 39 worth noting that emissions from crop and livestock are expected to increase by 30-40% from present 40 to 2050, under business-as-usual scenarios that include efficiency improvements as well as dietary 41 changes linked to increased income per capita (FAO 2018a; Tubiello et al. 2014). Using current emissions estimates in this chapter and Chapter 2, these increases translate into projected GHG 42 43 emissions from agriculture of 8-9 Gt CO₂eq yr⁻¹ by 2050 (*medium confidence*).

The AR5 ranked mitigation measures from simple mechanisms such as improved crop and livestock management (Smith et al. 2014) to more complex carbon dioxide reduction interventions, such as afforestation, soil carbon storage and biomass energy projects with carbon capture and storage (BECCS). The AR5 WGIII AFOLU chapter (Smith et al. 2014) identified two primary categories of
 mitigation pathways from the food system:

3 Supply side: Emissions from agricultural soils, land use change, land management, and crop and

4 livestock practices can be reduced and terrestrial carbon stocks can be increased by increased

5 production efficiencies and carbon sequestration in soils and biomass, while emissions from energy

6 use at all stages of the food system can be reduced through improvements in energy efficiency and

7 fossil fuel substitution with carbon-free sources including biomass.

8 *Demand side*: GHG emissions could be mitigated by changes in diet, reduction in food loss and waste,
9 and changes in wood consumption for cooking.

10 In this chapter, supply-side mitigation practices include land use change and carbon sequestration in 11 soils and biomass in both crop and livestock systems. Cropping systems practices include improved 12 land and fertiliser management, land restoration, biochar applications, breeding for larger root 13 systems, and bridging yield gaps (Dooley and Stabinsky 2018). Options for mitigation in livestock 14 systems include better manure management, improved grazing land management, and better feeding 15 practices for animals. Agroforestry also is a supply-side mitigation practice. Improving efficiency in 16 supply chains is a supply-side mitigation measure.

17 Demand-side mitigation practices include dietary changes that lead to reduction of GHG emissions 18 from production and changes in land use that sequester carbon. Reduction of food loss and waste can

19 contribute to mitigation of GHGs on both the supply and demand sides. See Section 5.7 and Chapter 7

20 for the enabling conditions needed to ensure that these food system measures would deliver their

- 21 potential mitigation outcomes.
- 22

23 **5.5.1 Supply-side mitigation options**

24 The IPCC AR5 identified options for GHG mitigation in agriculture including cropland management, 25 restoration of organic soils, grazing land management and livestock, with a total mitigation potential 26 of 1.5–4.0 GtCO₂-eq yr⁻¹ by 2030 (compared to baseline emissions in the same year), at carbon prices 27 from 20 to 100 USD/tCO₂-eq (Smith et al. 2014). Reductions in GHG emissions intensity (emissions 28 per unit product) from livestock and animal products can also be a means to achieve reductions in 29 absolute emissions in specific contexts and with appropriate governance (medium confidence). 30 Agroforestry mitigation practices include rotational woodlots, long-term fallow, and integrated land 31 use.

32 Emissions from food systems can be reduced significantly by the implementation of practices that 33 reduce carbon dioxide, methane, and nitrous oxide emissions from agricultural activities related to the production of crops, livestock, and aquaculture. These include implementation of more sustainable 34 35 and efficient crop and livestock production practices aimed at reducing the amount of land needed per 36 output (reductions in GHG emissions intensity from livestock and animal production can support 37 reductions in absolute emissions if total production is constrained), bridging yield gaps, implementing 38 better feeding practices for animals and fish in aquaculture, and better manure management (FAO 39 2019a). Practices that promote soil improvements and carbon sequestration can also play an important 40 role. In the South America region, reduction of deforestation, restoration of degraded pasture areas, 41 and adoption of agroforestry and no-till agricultural techniques play a major role in the nation's voluntary commitments to reduce GHG emissions in the country's mitigation activities (Box 5.4). 42

The importance of supply-side mitigation options is that these can be directly applied by food system actors (farmers, processors, retailers, etc.) and can contribute to improved livelihoods and income generation. Recognising and empowering farming system actors with the right incentives and

- 1 governance systems will be crucial to increasing the adoption rates of effective mitigation practices 2 and to build convincing cases for enabling GHG mitigation (Section 5.7 and Chapter 7).
- 3

4 Box 5.4 Towards sustainable intensification in South America region

Reconciling the increasing global food demand with limited land resources and low environmental
impact is a major global challenge (FAO 2018a; Godfray and Garnett 2014; Yao et al. 2017). South
America has been a significant contributor of the world's agricultural production growth in the last
three decades (OECD and FAO 2015), driven partly by increased export opportunities for specific
commodities, mainly soybeans and meat (poultry, beef and pork).

Agricultural expansion, however, has driven profound landscape transformations in the region, 10 11 particularly between the 1970s and early 2000s, contributing to increased deforestation rates and 12 associated GHG emissions. High rates of native vegetation conversion were found in Argentina, 13 Bolivia, Brazil, Colombia, Ecuador, Paraguay and Peru (FAO 2016b; Graesser et al. 2015), threatening ecologically important biomes, such as the Amazon, the savannas (Cerrado, Chacos and 14 15 Lannos), the Atlantic Rainforest, the Caatinga, and the Yungas. The Amazon biome is a particularly sensitive biome as it provides crucial ecosystem services including biodiversity, hydrological 16 processes (through evapotranspiration, cloud formation, and precipitation), and biogeochemical cycles 17 (including carbon) (Bogaerts et al. 2017; Fearnside 2015; Beuchle et al. 2015; Greechi et al. 2014; 18 Celentano et al. 2017; Soares-Filho et al. 2014; Nogueira et al. 2018). Further, deforestation 19 20 associated with commodity exports has not led to inclusive socioeconomic development, but rather 21 has exacerbated social inequality and created more challenging living conditions for lower-income 22 people (Celentano et al. 2017); nor has it avoided increased hunger of local populations in the last few 23 vears (FAO 2018b).

In the mid-2000s, governments, food industries, NGOs, and international programs joined forces to put in place important initiatives to respond to the growing concerns about the environmental impacts of agricultural expansion in the region (Negra et al. 2014; Finer et al. 2018). Brazil led regional action by launching the Interministerial Plan of Action for Prevention and Control of Deforestation of the Legal Amazon² (PPCDAm), associated with development of a real-time deforestation warning system. Further, Brazil built capacity to respond to alerts by coordinated efforts of ministries, the federal police, the army and public prosecution (Negra et al. 2014; Finer et al. 2018).

Other countries in the region have also launched similar strategies, including a zero-deforestation plan in Paraguay in 2004 (Gasparri and de Waroux 2015), and no-deforestation zones in Argentina in 2007 (Garcia Collazo et al. 2013). Peru also developed the National System of Monitoring and Control, led by the National Forest Service and Wildlife Authority (SERFOR), to provide information and coordinate response to deforestation events, and Colombia started producing quarterly warning reports on active fronts of deforestation in the country (Finer et al. 2018).

Engagement of the food industry and NGOs, particularly through the Soy Moratorium (from 2006)
and Beef Moratorium (from 2009) also contributed effectively to keep deforestation at low historical
rates in the regions where they were implemented (Nepstad et al. 2014; Gibbs et al. 2015). In 2012,
Brazil also created the national land registry system (SICAR), a georeferenced database, which allows
monitoring of farms' environmental liability in order to grant access to rural credit. Besides the

 $^{^{2}}$ FOOTNOTE: The Legal Amazon is a Brazilian region of 501.6 Mha (ca. 59% of the Brazilian territory) that contains all the Amazon but also 40% of the Cerrado and 40% of the Pantanal biomes, with a total population of 25.47 million inhabitants.

1 governmental schemes, funding agencies and the Amazon Fund provide financial resources to assist 2 smallholder farmers to comply with environmental regulations (Jung et al. 2017).

3 Nevertheless, Azevedo et al. (2017) argue that the full potential of these financial incentives has not been achieved, due to weak enforcement mechanisms and limited supporting public policies. 4 5 Agricultural expansion and intensification have complex interactions with deforestation. While 6 mechanisms have been implemented in the region to protect native forests and ecosystems, control of 7 deforestation rates require stronger governance of natural resources (Ceddia et al. 2013; Oliveira and Hecht 2016), including monitoring programs to evaluate fully the results of land use policies in the 8 9 region.

10 Public and private sector actions resulted in a reduction of the Brazilian legal Amazon deforestation rate from 2.78 Mha yr⁻¹ in 2004, to about 0.75 Mha yr⁻¹ (ca. 0.15%) in 2009 (INPE 2015), oscillating 11 from 0.46 Mha and 0.79 Mha (2016) since then (INPE 2018; Boucher and Chi 2018). The 12 13 governmental forest protection scheme was also expanded to other biomes. As a result, the Brazilian Cerrado deforestation was effectively reduced from 2.9 Mha yr⁻¹ in 2004 to an average of 0.71 Mha 14 15 yr⁻¹ in 2016-2017 (INPE 2018).

16 Overall, deforestation rates in South America have declined significantly, with current deforestation 17 rates being about half of rates in the early 2000s (FAOSTAT 2018). However, inconsistent 18 conservation policies across countries (Gibbs et al. 2015) and recent hiccups (Curtis et al. 2018) 19 indicate that deforestation control still requires stronger reinforcement mechanisms (Tollefson 2018). 20 Further, there are important spill-over effects that need coordinated international governance. Curtis et 21 al. (2018) and Dou et al. (2018) point out that, although the Amazon deforestation rate decreased in 22 Brazil, it has increased in other regions, particularly in Southern Asia, and in other countries in South 23 America, resulting in nearly constant deforestation rates worldwide.

24 Despite the reduced expansion rates into forest land, agricultural production continues to rise steadily 25 in South America, relying on increasing productivity and substitution of extensive pastureland by 26 crops. The average soybean and maize productivity in the region increased from 1.8 and 2.0 t ha⁻¹ in 27 1990 to 3.0 and 5.0 t ha-1, respectively, in 2015 (FAOSTAT 2018). Yet, higher crop productivity was 28 not enough to meet growing demand for cereals and oilseeds and cultivation continued to expand, 29 mainly on grasslands (Richards 2015). The reconciliation of this expansion with higher demand for 30 meat and dairy products was carried out through the intensification of livestock systems (Martha et al. 31 2012). Nevertheless, direct and indirect deforestation still occurs, and recently deforestation rates have 32 increased (INPE 2018), albeit they remain far smaller than observed in the 2000-2010 period.

33 The effort towards sustainable intensification has also been incorporated in agricultural policies. In 34 Brazil, for instance, the reduction of deforestation, the restoration of degraded pasture areas, the adoption of integrated agroforestry systems³ and no-till agricultural techniques play a major role in 35 the nation's voluntary commitments to reduce GHG emissions in the country's NAMAs (Mozzer 36 37 2011) and NDCs (Silva Oliveira et al. 2017; Rochedo et al. 2018). Such commitment under the UNFCCC is operationalised through the Low Carbon Agriculture Plan (ABC)⁴, which is based on low 38 39 interest credit for investment in sustainable agricultural technologies (Mozzer 2011). Direct pasture 40 restoration and integrated systems reduce area requirements (Strassburg et al. 2014), and increase organic matter (Gil et al. 2015; Bungenstab 2012; Maia et al. 2009), contributing to overall life cycle

⁴¹

³ FOOTNOTE: Integrated agroforestry systems are agricultural systems that strategically integrate two or more components among crops, livestock and forestry. The activities can be in consortium, succession or rotation in order to achieve overall synergy.

⁴ FOOTNOTE: ABC - Agricultura de Baixo Carbono in Portuguese.

emissions reduction (Cardoso et al. 2016; de Oliveira Silva et al. 2016a). Also, increased adoption of
supplementation and feedlots, often based on agro-industrial co-products and agricultural crop
residues are central to improve productivity and increase climate resilience of livestock systems
(Mottet et al. 2017a; van Zanten et al. 2018).

5 Despite providing clear environmental and socio-economic co-benefits, including improved resource 6 productivity. socio-environmental sustainability and higher economic competitiveness. 7 implementation of the Brazilian Low Carbon Agriculture Plan is behind schedule (Köberle et al. 8 2016). Structural inefficiencies related to the allocation and distribution of resources need to be 9 addressed to put the plan on track to meet its emissions reduction targets. Monitoring and verification 10 are fundamental tools to guarantee the successful implementation of the plan.

11 Overall, historical data and projections show that South America is one of the regions of the world 12 with the highest potential to increase crop and livestock production in the coming decades in a sustainable manner (Cohn et al. 2014), increasing food supply to more densely populated regions in 13 14 Asia, Middle East and Europe. However, a great and coordinated effort is required from governments, 15 industry, traders, scientists and the international community to improve planning, monitoring and 16 innovation to guarantee sustainable intensification of its agricultural systems, contribution to GHG 17 mitigation, and conservation of the surrounding environment (Negra et al. 2014; Curtis et al. 2018; 18 Lambin et al. 2018).

19

20 5.5.1.1 Greenhouse gas mitigation in croplands and soils

21 The mitigation potential of agricultural soils, cropland and grazing land management has been the 22 subject of much research and was thoroughly summarised in the AR5 (Smith et al. 2014) (See also 23 Chapter 2 Section 2.6.1 and Chapter 6 Section 6.4.1). Key mitigation pathways are related to practices 24 reducing nitrous oxide emissions from fertiliser applications, reducing methane emissions from paddy 25 rice, reducing both gases through livestock manure management and applications, and sequestering carbon or reducing its losses, with practices for improving grassland and cropland management 26 27 identified as the largest mitigation opportunities. Better monitoring reporting and verification (MRV) 28 systems are currently needed for reducing uncertainties and better quantifying the actual mitigation 29 outcomes of these activities.

30 New work since AR5 has focused on identifying pathways for the reductions of GHG emissions from agriculture to help meet Paris Agreement goals (Paustian et al. 2016; Wollenberg et al. 2016). Altieri 31 32 and Nicholls (2017) have characterised mitigation potentials from traditional agriculture. Zomer et al. 33 (2017) have updated previous estimates of global carbon sequestration potential in cropland soils. 34 Mayer et al. (2018) converted soil carbon sequestration potential through agricultural land management into avoided temperature reductions. Fujisaki et al. (2018) identify drivers to increase 35 soil organic carbon in tropical soils. For discussion of integrated practices such as sustainable 36 37 intensification, conservation agriculture and agroecology, see Section 5.6.4.

38 Paustian et al. (2016) developed a decision-tree for facilitating implementation of mitigation practices 39 on cropland and described the features of key practices. They observed that most individual mitigation practices will have a small effect per unit of land, and hence they need to be combined and applied at 40 large scales for their impact to be significant. Examples included aggregation of cropland practices 41 42 (e.g., organic amendments, improved crop rotations and nutrient management and reduced tillage) and grazing land practices (e.g., grazing management, nutrient and fire management and species 43 44 introduction) that could increase net soil C stocks while reducing emissions of N₂O and CH₄. 45 However, it is well-known that the portion of projected mitigation from soil C stock increase (about 90% of the total technical potential) is impermanent, i.e., it would be effective for only 20-30 years 46 47 due to saturation of the soil capacity to sequester carbon, whereas non-CO₂ emission reductions could

- continue indefinitely. "Technical potential" is the maximum amount of GHG mitigation achievable
 through technology diffusion.
- 3 Biochar application and management towards enhanced root systems are mitigation options that have
- 4 been highlighted in recent literature (Dooley and Stabinsky 2018; Hawken 2017; Paustian et al. 2016;
- 5 Woolf et al. 2010; Lenton 2010).
- 6

7 5.5.1.2 Greenhouse gas mitigation in livestock systems

The technical options for mitigating GHG emissions in the livestock sector have been the subject of 8 recent reviews (Mottet et al., 2017b; Hristov et al. 2013a,b; Smithers 2015; Herrero et al. 2016a; 9 10 Rivera-Ferre et al. 2016b) (Figure 5.11). They can be classified as either targeting reductions in enteric methane; reductions in nitrous oxide through manure management; sequestering carbon in 11 pastures; implementation of best animal husbandry and management practices, which would have an 12 13 effect on most GHG; and land use practices that also help sequester carbon. Excluding land use 14 practices, these options have a technical mitigation potential ranging 0.2-2.4 GtCO₂-eq yr⁻¹(Herrero et 15 al. 2016a; FAO 2007). See also Chapters 2 and 6 in this report.

16 The opportunities for carbon sequestration in grasslands and rangelands may be significant (Conant

17 2010), for instance, through changes in grazing intensity or manure recycling aimed at maintaining

18 grassland productivity (Hirata et al. 2013). Recent studies have questioned the economic potential of

19 such practices, i.e., whether they could implement at scale for economic gain (Garnett et al. 2017;

Herrero et al. 2016a; Henderson et al. 2015). For instance, Henderson et al. (2015) found economic potentials below 200 MtCO₂-eq yr⁻¹. Carbon sequestration can occur in situations where grasslands

21 potentials below 200 MtCO₂-eq yr⁻¹. Carbon sequestration can occur in situations where grasslands 22 are highly degraded (Garnett 2016). Carbon sequestration linked to livestock management could thus

be considered as a co-benefit of well-managed grasslands, as well as a mitigation practice.

Different production systems will require different strategies, including the assessment of impacts on food security, and this has been the subject of significant research (e.g., Rivera-Ferre et al. 2016b). Livestock systems are heterogeneous in terms of their agro-ecological orientation (arid, humid or temperate/highland locations), livestock species (cattle, sheep, goats, pigs, poultry and others), structure (grazing only, mixed-crop-livestock systems, industrial systems, feedlots and others), level of intensification, and resource endowment (Robinson 2011).

30 The implementation of strategies presented in Figure 5.10 builds on this differentiation, providing more depth compared to the previous AR5 analysis. Manure management strategies are more 31 32 applicable in confined systems, where manure can be easily collected, such as in pigs and poultry systems or in smallholder mixed crop-livestock systems. More intensive systems, with strong market 33 34 orientation, such as dairy in the US, can implement a range of sophisticated practices like feed 35 additives and vaccines, while many market-oriented dairy systems in tropical regions can improve 36 feed digestibility by improving forage quality and adding larger quantities of concentrate to the rations. Many of these strategies can be implemented as packages in different systems, thus 37 38 maximising the synergies between different options (Mottet et al. 2017b).

See the Supplementary Material Section SM5.5 for detailed description of livestock mitigation
 strategies; synergies and trade-offs with other mitigation and adaptation options are discussed in
 Section 5.6.

42

				Mitig	ation practice			
Land Use	Ente Fermer		Animal Hu	ısbandry	Soil Carbon sequestration	Processing	Manure Management	Others
- Reforestation	Feed additives/vaccines	Improved feed digestibility	Enhancing animal productivity	Animal fertility	Grazing Management	Biogas and cogeneration	Anaerobic digesters	Purchasing carbon offsets
Savanna burning	Inhibitors (3- NOP, algae etc.)	Forage quality and management	— Animal genetics	Mating strategies to improve fertility	Change in pasture species	Using biogas as boiler fuel	Urease, methanogenesis and nitrification inhibitors	Alterative energy sources
Reduced deforestation	Vaccine against methanogens	Concentrate inclusion	Reduced age at —harvest and days on feed	Enhanced fecundity	Optimising stocking rate	Covering — anerobic lagoons	Control of emissions through grazing practices	Reduce transport emissions
Woody biomass growth	Plant bioactive compounds (tannins, saponins and essentail oils)	Precision —feeding and feed analyses	Hormonal — growth promotants	Reduction of stressors		Improving refrigeration technologies	Composting	
- Agroforestry	Dietary lipids — (vegetable and animal oils)	Fill feed gaps	Reduced age at harvest and reduced days on feed	 reproductive technology Periparturient 	Species-rich pastures	Anaerobic digesters	Manure storage and separation	
	Electron receptors — (fumarates, nitrates etc.)			health improvement		Treatment of biogas	Manure storage covers	
	lonophores (monensin etc.)			semen	Inclusion of legumes	Refrigeration technologies	Cover cropping	
	Direct fed microbials						Biomethane	
	Exogenous enzymes							
	Defaunation							

Figure 5.10 Technical supply-side mitigation practices in the livestock sector (adapted from Hristov et al. 2013b; Herrero et al. 2016b; Smith et al. 2014)

4 5.5.1.3 Greenhouse gas mitigation in agroforestry

5 Agroforestry can curb GHG emissions of CO₂, CH₄, and N₂O in agricultural systems in both 6 developed and developing countries (See Glossary for definition) (see Chapter 2, Section 2.6.1 and 7 Figure 2.24). Soil carbon sequestration, together with biological N fixation, improved land health and 8 underlying ecosystem services may be enhanced through agricultural lands management practices 9 used by large-scale and smallholder farmers, such as incorporation of trees within farms or in hedges 10 (manure addition, green manures, cover crops, etc.), whilst promoting greater soil organic matter and nutrients (and thus soil organic carbon) content and improve soil structure (Mbow et al. 2014b) (Table 11 12 5.5). The tree cover increases the microbial activity of the soil and increases the productivity of the grass under cover. CO_2 emissions are furthermore lessened indirectly, through lower rates of erosion 13 14 due to better soil structure and more plant cover in diversified farming systems than in monocultures. 15 There is great potential for increasing above ground and soil C stocks, reducing soil erosion and 16 degradation, and mitigating GHG emissions.

These practices can improve food security through increases in productivity and stability since they contribute to increased soil quality and water-holding capacity. Agroforestry provides economic, ecological, and social stability through diversification of species and products. On the other hand, trade-offs are possible when cropland is taken out of production mainly as a mitigation strategy.

21

22

1

Table 5.5 Carbon sequestration potential for agroforestry (Mbow et al. 2014b)

Source	Carbon sequestration	C stock	Max rotation period	
	(tCO ₂ km ⁻² yr ⁻¹)(range)	(tCO ₂ km ⁻²) (range)	(years)	
Dominant parklands	183 (73–293)	12,257 (2,091–25,983)	50	
Rotational woodlots ^a	1,431 (807–2,128)	6,789 (4,257–9,358)	5	

Tree planting-	220.2	6,973	25
windrows-home gardens	(146–293)	(-)	
Long term fallows,	822	5,761	25
regrowth of woodlands in abandoned farms ^b	(80–2,128)	(-)	
Integrated land use	1,145	28,589	50
-	(367–2,458)	(4,404-83,676)	
Soil carbon	330	33,286	-
	(91–587)	(4,771–110,100)	

^a May be classified as forestry on forest land, depending on the spatial and temporal characteristics of these activities.

^b This is potentially not agro-forestry, but forestry following abandonment of agricultural land.

3 4

1 2

5 Meta-analyses have been done on carbon budgets in agroforestry systems (Zomer et al. 2016; Chatteriee et al. 2018). In a review of 42 studies, (Ramachandran Nair et al. 2009) estimated C 6 7 sequestration potentials of differing agroforestry systems. These include sequestration rates in ranging 8 from 954 (semi-arid); to 1,431 (temperate); 2,238 (sub-humid) and 3,670 tCO₂ km⁻² yr⁻¹ (humid). The 9 global technical potential for agroforestry is 0.1–5.7 Gt CO2e yr-1 (Griscom et al. 2017; Zomer et al. 10 2016; Dickie et al. 2014) (see Chapter 2, Section 2.6.1). Agroforestry-based carbon sequestration can be used to offset N_2O and CO_2 emissions from soils and increase methane sink strength compared to 11 12 annual cropping systems (Rosenstock et al. 2014).

Agroforestry systems with perennial crops, such as coffee and cacao, may be more important carbon sinks than those that combine trees with annual crops. Brandt et al. (2018) showed that farms in semiarid region (300–600 mm precipitation) were increasing in tree cover due to natural regeneration and

that the increased application of agroforestry systems were supporting production and reducing GHG

17 emissions.

18

19 5.5.1.4 Integrated approaches to crop and livestock mitigation

Livestock mitigation in a circular economy. Novel technologies for increasing the integration of components in the food system are being devised to reduce GHG emissions. These include strategies that help decoupling livestock from land use. Work by van Zanten et al. (2018) shows that 7–23 g of animal protein per capita per day could be produced without livestock competing for vital arable land. This would imply a contraction of in the land area utilised by the livestock sector, but also a more efficient use of resources, and would lead to land sparing and overall emissions reductions.

26 Pikaar et al. (2018) demonstrated the technical feasibility of producing microbial protein as a feedstuff 27 from sewage that could replace use of feed crops such as soybean. The technical potential of this 28 novel practice could replace 10–19% of the feed protein required, and would reduce cropland demand 29 and associated emissions by 6-7%. These practices are, however, not economically feasible nor easily 30 upscalable in most systems. Nonetheless, significant progress in Japan and South Korea in the 31 reduction and use of food waste to increase efficiencies in livestock food chains has been achieved, 32 indicating a possible pathway to progress elsewhere (FAO 2017; zu Ermgassen et al. 2016). Better 33 understanding of biomass and food and feed wastes, value chains, and identification of mechanisms 34 for reducing the transport and processing costs of these materials is required to facilitate larger-scale implementation. 35

36 *Waste streams into energy.* Waste streams from manure and food waste can be used for energy 37 generation and thus reduction in overall GHG emissions in terms of recovered methane (for instance

Subject to Copy-editing Do Not Cite, Quote or Distribute

through anaerobic digestion) production (De Clercq et al. 2016) or for the production of microbial 1 2 protein (Pikaar et al. 2018). Second-generation biorefineries, once the underlying technology is 3 improved, may enable the generation of hydro-carbon from agricultural residues, grass, and woody 4 biomass in ways that do not compete with food and can generate, along with biofuel, high-value 5 products such as plastics (Nguyen et al. 2017). Second-generation energy biomass from residues may 6 constitute a complementary income source for farmers that can increase their incentive to produce. 7 Technologies include CHP (combined heat and power) or gas turbines, and fuel types such as bio-8 diesel, bio-pyrolysis (i.e., high temperature chemical transformation of organic material in the absence 9 of oxygen), torrefaction of biomass, production of cellulosic bio-ethanol and of bio-alcohols produced by other means than fermentation, and the production of methane by anaerobic fermentation. (Nguyen 10 11 et al. 2017).

- *Technology for reducing fossil fuel inputs.* Besides biomass and bioenergy, other forms of renewable energy substitution for fossil fuels (e.g., wind, solar, geothermal, hydro) are already being applied on farms and throughout the supply chain. Energy efficiency measures are being developed for refrigeration, conservation tillage, precision farming (e.g., fertiliser and chemical application and precision irrigation.
- 17 Novel technologies. Measures that can reduce livestock emissions given continued research and 18 development include methane and nitriification inhibitors, methane vaccines, targeted breeding of 19 lower-emitting animals, and genetically modified grasses with higher sugar content. New strategies to 20 reduce methanogenesis include supplementing animal diets with antimethanogenic agents (e.g., 3-21 NOP, algae, chemical inhibitors such as chloroform) or supplementing with electron acceptors (e.g., 22 nitrate) or dietary lipids. These could potentially contribute, once economically feasible at scale, to significant reductions of methane emissions from ruminant livestock. A well-tested compound is 3-23 24 nitrooxypropanol (3-NOP), which was shown to decrease methane by up to 40% when incorporated in 25 diets for ruminants (Hristov et al. 2015).
- 26 Whilst these strategies may become very effective at reducing methane, they can be expensive and 27 also impact on animal performance and/or welfare (Llonch et al. 2017). The use of novel fertilisers 28 and/or plant species that secrete biological nitrification inhibitors also have the potential to 29 significantly reduce N_2O emissions from agricultural soils (Subbarao et al. 2009; Rose et al. 2018).
- 30 Economic mitigation potentials of crop and livestock sectors. Despite the large technical mitigation potential of the agriculture sector in terms of crop and livestock activities, its economic potential is 31 32 relatively small in the short term (2030) and at modest carbon prices (less than USD 20 tC⁻¹). For crop and soil management practices, it is estimated that 1.0-1.5 GtCO₂-eq yr¹ could be a feasible 33 34 mitigation target at a carbon price of USD 20/tonne of carbon (Frank et al. 2018, 2017; Griscom et al. 35 2016; Smith et al. 2013; Wollenberg et al. 2016). For the livestock sector, these estimates range from 36 0.12-0.25 GtCO₂-eq yr⁻¹ at similar carbon prices (Herrero et al. 2016c; Henderson et al. 2017). But 37 care in needed in comparing crop and livestock economic mitigation potentials due to differing 38 assumptions.
- Frank et al. (2018) recently estimated that the economic mitigation potential of non-CO₂ emissions from agriculture and livestock to 2030 could be up to four times higher than indicated in the AR5, if structural options such as switching livestock species from ruminants to monogastrics, or allowing for flexibility to relocate production to more efficient regions were implemented, at the same time as the technical options such as those described above. At higher carbon prices (i.e., at about USD 100tC⁻¹), they found a mitigation potential of supply-side measures of 2.6 GtCO₂-eq yr⁻¹.
- In this scenario, technical options would account for 38% of the abatement, while another 38% would be obtained through structural changes, and a further 24% would be obtained through shifts in consumption caused by food price increases. Key to the achievement of this mitigation potential lay in

the livestock sector, as reductions in livestock consumption, structural changes and implementation of technologies in the sector had some of the highest impacts. Regions with the highest mitigation potentials were Latin America, China and Sub-Saharan Africa. The large-scale implementability of such proposed sweeping changes in livestock types and production systems is likely very limited as well as constrained by long-established socio-economic, traditional and cultural habits, requiring significant incentives to generate change.

7 In summary, supply-side practices can contribute to climate change mitigation by reducing crop and 8 livestock emissions, sequestering carbon in soils and biomass, and by decreasing emissions intensity 9 within sustainable production systems (high confidence). The AR5 estimated the total economic 10 mitigation potential of crop and livestock activities as 1.5–4.0 GtCO₂-eq yr⁻¹ by 2030 at prices ranging 11 from 20-100 USD/tCO₂eq (high confidence). Options with large potential for GHG mitigation in 12 cropping systems include soil carbon sequestration (at decreasing rates over time), reductions in N_2O 13 emissions from fertilisers, reductions in CH₄ emissions from paddy rice, and bridging of yield gaps. 14 Options with large potential for mitigation in livestock systems include better grazing land 15 management, with increased net primary production and soil carbon stocks, improved manure 16 management, and higher-quality feed. Reductions in GHG emissions intensity (emissions per unit 17 product) from livestock can support reductions in absolute emissions, provided appropriate governance structures to limit total production is are implemented at the same time (medium 18 19 confidence).

20

21 5.5.1.5 Greenhouse gas mitigation in aquaculture

22 Barange et al. (2018) provide a synthesis of effective options for GHG emissions reduction in 23 aquaculture including reduction of emissions from production of feed material, replacement of fish-24 based feed ingredients with crop-based ingredients; reduction of emissions from feed mill energy use, 25 improvement of feed conversion rates, improvement of input use efficiency, shift of energy supply 26 (from high-carbon fossil fuels to low-carbon fossil fuels or renewables), and improvement of fish 27 health. Conversion of 25% of total aquaculture area to integrated aquaculture-agriculture ponds 28 (greening aquaculture) has the potential to sequester 95.4 millions tonnes carbon per year (Ahmed et 29 al. 2017).

Proposed mitigation in aquaculture includes avoided deforestation. By halting annual mangrove deforestation in Indonesia, associated total emissions would be reduced 10-31% of estimated annual emissions from land use sector at present (Murdiyarso et al. 2015). Globally, 25% mangrove regeneration could sequester 0.54–0.65 millions tonnes carbon per year (Ahmed et al. 2017) of which 0.17-0.21 could be through integrated or organic shrimp culture (Ahmed et al. 2018).

35

36 5.5.1.6 Cellular agriculture

37 The technology for growing muscle tissue in culture from animal stem cells to produce meat, i.e., "cultured" or "synthetic" or "in vitro" or "hydroponic" meat could in theory be constructed with 38 39 different characteristics and be produced faster and more efficiently than traditional meat (Kadim et 40 al. 2015). Cultured meat (CM) is part of so-called cellular agriculture, which includes production of 41 milk, egg white and leather from industrial cell cultivation (Stephens et al. 2018). CM is produced 42 from muscle cells extracted from living animals, isolation of adult skeletal muscle stem cells 43 (myosatellite cells), placement in a culture medium which allow their differentiation into myoblasts 44 and then, through another medium, generation of myocytes which coalesce into myotubes and grow 45 into strands in a stirred-tank bioreactor (Mattick et al. 2015). Current technology enables the creation 46 of beef hamburgers, nuggets, steak chips or similar products from meat of other animals, including 47 wild species, although production currently is far from being economically feasible. Nonetheless, by

- 1 allowing bioengineering from the manipulation of the stem cells and nutritive culture, CM allows for
- 2 reduction of harmful fatty acids, with advantages such as reduced GHG emissions, mostly indirectly
- 3 through reduced land use (Bhat et al. 2015; Kumar et al. 2017b).

4 Tuomisto and de Mattos (2011) made optimistic technological assumptions, relying on cyanobacteria 5 hydrolysate nutrient source, and produced the lowest estimates on energy and land use. Tuomisto and 6 de Mattos (2011) conducted a lifecycle assessment that indicates that cultured meat could have less 7 than 60% of energy use and 1% of land use of beef production and it would have lower GHG 8 emissions than pork and poultry as well. Newer estimates (Alexander et al. 2017; Mattick et al. 2015) 9 indicate a trade-off between industrial energy consumption and agricultural land requirements of conventional and cultured meat and possibly higher GWP than pork or poultry due to higher energy 10 11 use. The change in proportion of CO₂ vs CH₄ could have important implications in climate change projections and, depending on decarbonisation of the energy sources and climate change targets, 12

13 cultured meat may be even more detrimental than exclusive beef production (Lynch 2019).

14 Overall, as argued by Stephens et al. (2018), cultured meat is an "as-yet undefined ontological 15 object" and, although marketing targets people who appreciate meat but are concerned with animal welfare and environmental impacts, its market is largely unknown (Bhat et al. 2015; Slade 2018). In 16 17 this context it will face the competition of imitation meat (meat analogues from vegetal protein) and 18 insect-derived products, which have been evaluated as more environmentally friendly (Alexander et 19 al. 2017) and it may be considered as being an option for a limited resource world, rather than a 20 mainstream solution. Besides, as commercial production process is still largely undefined, its actual 21 contribution to climate change mitigation and food security is largely uncertain and challenges are not 22 negligible. Finally, it is important to understand the systemic nature of these challenges and evaluate 23 their social impacts on rural populations due to transforming animal agriculture into an industrialised 24 activity and its possible rebound effects on food security, which are still understudied in the literature.

- 25 Studies are needed to improve quantification of mitigation options for supply chain activities.
- 26

27 **5.5.2 Demand-side mitigation options**

Although population growth is one of the drivers of global food demand and the resulting environmental burden, demand-side management of the food system could be one of the solutions to curb climate change. Avoiding food waste during consumption, reducing over-consumption, and changing dietary preferences can contribute significantly to provide healthy diets for all, as well as reduce the environmental footprint of the food system. The number of studies addressing this issue have increased in the last few years (see also Chapter 2). (See Section 5.6 for synergies and trade-offs with health and Section 5.7 for discussion of Just Transitions).

35

36 5.5.2.1 Demand-side scenarios of different diets

A systematic review found that higher consumption of animal-based foods was associated with higher estimated environmental impact, whereas increased consumption of plant-based foods was associated with an estimated lower environmental impact (Nelson et al. 2016). Assessment of individual foods within these broader categories showed that meat – especially ruminant meat (beef and lamb) – was consistently identified as the single food with the greatest impact on the environment, on a global basis, most often in terms of GHG emissions and/or land use.

Figure 5.12 shows the technical mitigation potentials of some scenarios of alternative diets examined in the literature. Stehfest et al. (2009) were among the first to examine these questions. They found that under the most extreme scenario, where no animal products are consumed at all, adequate food

46 production in 2050 could be achieved on less land than is currently used, allowing considerable forest

Chapter 5

1 regeneration, and reducing land-based greenhouse gas emissions to one third of the reference 2 "business-as-usual" case for 2050, a reduction of 7.8 Gt CO_2 -eq yr⁻¹. Springmann et al. (2016b) 3 recently estimated similar emissions reduction potential of 8 Gt CO_2 -eq yr⁻¹ from a vegan diet without 4 animal-sourced foods. This defines the upper bound of the technical mitigation potential of demand 5 side measures.

6 Herrero et al. (2016a) reviewed available options, with a specific focus on livestock products, 7 assessing technical mitigation potential across a range of scenarios, including "No animal products", "No meat", "No ruminant meat", and "Healthy diet" (reduced meat consumption). With regard to 8 9 'credible low-meat diets,' where reduction in animal protein intake was compensated by higher intake 10 of pulses, emissions reductions by 2050 could be in the 4.3–6.4 Gt CO₂-eq yr⁻¹, compared to a business-as-usual scenario. Of this technical potential, 1-2 GtCO₂-eq yr⁻¹ come from reductions of 11 mostly non-CO₂ GHG within the farm gate, while the remainder was linked to carbon sequestration 12 on agricultural lands no longer needed for livestock production. When the transition to a low-meat 13 14 diet reduces the agricultural area required, land is abandoned and the re-growing vegetation can take up carbon until a new equilibrium is reached. This is known as the land-sparing effect. 15

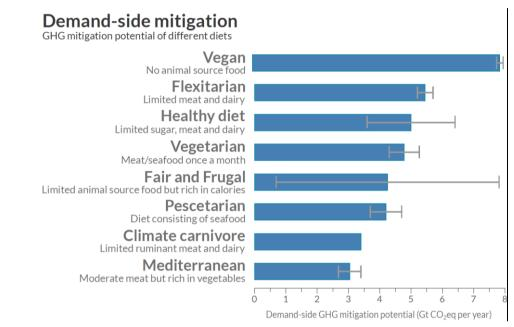


Figure 5.12 Technical mitigation potential of changing diets according to a range of scenarios examined in the literature. Estimates are technical potential only, and include additional effects of carbon sequestration from land-sparing (Springmann et al. 2018b; Herrero et al. 2016a; Springmann et al. 2016b; Hedenus et al. 2014; Bajželj et al. 2014; Tilman and Clark 2014; Smith et al. 2013; Stehfest et al. 2009)

- Other studies have found similar results for potential mitigation linked to diets. For instance, Smith et al. (2013) analysed a dietary change scenario that assumed a convergence towards a global daily percapita calorie intake of 2800 kcal cap⁻¹ day⁻¹ (11.7 MJ cap⁻¹ day⁻¹), paired with a relatively low level of animal product supply, estimated technical mitigation potential in the range 0.7–7.3 Gt CO₂-eq yr⁻¹ for additional variants including low or high-yielding bioenergy, 4.6 Gt CO₂-eq yr⁻¹ if spare land is afforested.
- Bajželj et al. (2014) developed different scenarios of farm systems change, waste management, and
 dietary change on GHG emissions coupled to land use. Their dietary scenarios were based on target
- 30 kilocalorie consumption levels and reductions in animal product consumption. Their scenarios were
- 31 "Healthy Diet"; Healthy Diet with 2500 kcal cap⁻¹ day⁻¹ in 2050; corresponded to technical mitigation
- 32 potentials in the range 5.8 and 6.4 Gt CO_2 -eq yr⁻¹.

16

Hedenus et al. (2014) explored further dietary variants based on the type of livestock product. 1 2 "Climate Carnivore", in which 75% of the baseline-consumption of ruminant meat and dairy was 3 replaced by pork and poultry meat, and "Flexitarian", in which 75% of the baseline-consumption of 4 meat and dairy was replaced by pulses and cereal products. Their estimates of technical mitigation 5 potentials by 2050 ranged 3.4-5.2 Gt CO₂-eq yr⁻¹, the high end achieved under the Flexitarian. Finally, Tilman and Clark (2014) used stylised diets as variants that included "Pescetarian", 6 7 "Mediterranean", "Vegetarian", compared to a reference diet, and estimated technical mitigation potentials within the farm gate of 1.2-2.3 Gt CO₂-eq yr⁻¹, with additional mitigation from carbon 8 9 sequestration on spared land ranging 1.8–2.4 Gt CO₂-eq yr⁻¹.

10 Studies have defined dietary mitigation potential as, for example, 20kg per person per week CO₂-eq

11 for Mediterranean diet, vs 13kg per person per week CO₂-eq for vegan (Castañé and Antón 2017).

12 Rosi et al. (2017) developed seven-day diets in Italy for about 150 people defined as omnivore $4.0 \pm$

13 1.0; ovo-lacto-veggie 2.6 ± 0.6 ; and vegan 2.3 ± 0.5 kg CO₂-eq per capita per day.

14 Importantly, many more studies that compute the economic and calorie costs of these scenarios are

15 needed. Herrero et al. (2016a) estimated that once considerations of economic and calorie costs of

16 their diet-based solutions were included, the technical range of 4.3-6.4 Gt CO₂-eq yr⁻¹ in 2050 was

17 reduced to 1.8-3.4 Gt CO₂-eq yr⁻¹ when implementing a GHG tax ranging from 20-100 USD/tCO₂.

18 While caloric costs where low below 20 USD/tCO₂, they ranged from 27-190 kcal cap⁻¹ day⁻¹ under

19 the higher economic potential, thus indicating possible negative trade-offs with food security.

20 In summary, demand-side changes in food choices and consumption can help to achieve global GHG

21 mitigation targets (*high confidence*). Low-carbon diets on average tend to be healthier and have

smaller land footprints. By 2050, technical mitigation potential of dietary changes ranging from 2.7–

23 6.4 GtCO₂-eq yr⁻¹ for a range of assessed diets healthy diets (*high confidence*). At the same time, the

economic potential of such solutions is lower, ranging from 1.8-3.4 Gt CO₂-eq yr⁻¹ at prices of 20-100

USD/tCO₂, with caloric costs up to 190 kcal cap⁻¹ day⁻¹. The feasibility of how to create economically viable transitions to more sustainable and healthy diets that also respect food security requirements

27 needs to be addressed in future research.

28

29 5.5.2.2 Role of dietary preferences

Food preference is an inherently cultural dimension that can ease or hinder transformations to food systems that contribute to climate change mitigation. Consumer choice and dietary preferences are guided by social, cultural, environmental, and traditional factors as well as economic growth. The food consumed by a given group conveys cultural significance about social hierarchy, social systems and human-environment relationships (Herforth and Ahmed 2015).

As suggested by Springmann et al. (2018a), per capita dietary emissions will translate into different realised diets, according to regional contexts including cultural and gendered norms (e.g, among some groups, eating meat is perceived as more masculine (Ruby and Heine 2011). In some cases, women and men have different preferences in terms of food, with women reporting eating healthier food (Imamura et al. 2015; Kiefer et al. 2005; Fagerli and Wandel 1999): these studies found that men tend to eat more meat, while women eat more vegetables, fruits and dairy products (Kanter and Caballero 2012).

42 Food preferences can change over time, with the nutrition transition from traditional diets to high-

43 meat, high-sugar, high-saturated fat diets being a clear example of significant changes occurring in a

44 short period of time. Meat consumption per capita consistently responds to income with a saturating

trend at high income levels (Sans and Combris 2015; Vranken et al. 2014). Some emerging economies

- have rapidly increased demand for beef, leading to pressure on natural resources (Bowles et al. 2019).
- 47 In another example, by reducing beef consumption between 2005 and 2014, Americans avoided

1 approximately 271 million metric tonnes of emissions (CO₂eq) (NRDC 2017). See Section 5.5.2.1 for

quantitative analysis. Attending farmers markets or buying directly from local producers has been
shown to change worldviews (Kerton and Sinclair 2010), and food habits towards healthier diets
(Pascucci et al. 2011) can be advanced through active learning (Milestad et al. 2010).

5 Regarding the options to reduce meat intake in developed countries, research shows that there is an 6 apparent sympathy of consumers for meat reduction due to environmental impacts (Dagevos and 7 Voordouw 2013) which has not been exploted. Social factors that influence reducing meat 8 consumption in New Zealand include the need for better education or information dispersal regarding 9 perceived barriers to producing meat-reduced/less meals; ensuring there is sensory or aesthetic appeal; 10 and placing emphasis on human health or nutritional benefits (Tucker 2018).

Different and complementary strategies can be used in parallel for different consumer's profiles to 11 12 facilitate step-by-step changes in the amounts and the sources of protein consumed. In the Netherlands, a nationwide sample of 1083 consumers were used to study their dietary choices toward 13 14 smaller portions of meat, smaller portions using meat raised in a more sustainable manner, smaller 15 portions and eating more vegetable protein, and meatless meals with or without meat substitutes. Results showed that strategies to change meat eating frequencies and meat portion sizes appeared to 16 17 overlap and that these strategies can be applied to address consumers in terms of their own 18 preferences (de Boer et al. 2014).

19

20 5.5.2.3 Uncertainties in demand-side technical mitigation potential

21 Both reducing ruminant meat consumption and increasing its efficiency are often identified as main 22 options to reduce greenhouse gases emissions (GHGE) and to lessen pressure on land (Westhoek et al. 23 2014a) (See Section 5.6 for synergies and trade-offs with health and Section 5.7 for discussion of Just 24 Transitions). However, analysing ruminant meat production is highly complex because of the extreme 25 heterogeneity of production systems and due to the numerous products and services associated with 26 ruminants (Gerber et al. 2015). See Supplementary Material Section SM5.5 for further discussion of 27 uncertainties in estimates of livestock mitigation technical potential. Further, current market 28 mechanisms are regarded as insufficient to decrease consumption or increase efficiency, and 29 governmental intervention is often suggested to encourage mitigation in both the supply-side and 30 demand-side of the food system (See Section 5.7) (Wirsenius et al. 2011; Henderson et al. 2018).

Minimising GHG emissions through mathematical programming with near-minimal acceptability constraints can be understood as a reference or technical potential for mitigation through diet shifts. In this context (Macdiarmid et al. 2012) found up to 36% reduction in emissions in UK with similar diet costs applying fixed lifecycle analyses (LCA) carbon footprints (i.e., no rebound effects considered). (Westhoek et al. 2014a) found 25-40 % in emissions by halving meat, dairy and eggs intake in EU, applying standard IPCC fixed emission intensity factors. Uncertainty about the consequences of on-

36 applying standard IPCC fixed emission intensity factors. Uncertainty about the consequences of on-37 the-ground implementation of policies towards low ruminant meat consumption in the food system 38 and their externalities remain noteworthy.

39 Often, all emissions are allocated to only to human edible meat and the boundaries are set only within 40 the farm gate (Henderson et al. 2018; Gerber et al. 2013). However, less than 50% of slaughtered 41 cattle weight is human edible meat, and 1-10% of the mass is lost or incinerated, depending on 42 specified risk materials legislation. The remaining mass provide inputs to multiple industries e.g. clothing, furniture, vehicle coating materials, biofuel, gelatine, soap, cosmetics, chemical and 43 pharmaceutical industrial supplies, pet feed ingredients and fertilisers (Marti et al. 2011; Mogensen et 44 45 al. 2016; Sousa et al. 2017). This makes ruminant meat production one of the most complex problems 46 for LCA in the food system (Place and Mitloehner 2012; de Boer et al. 2011). There are only a few 47 examples taking into account slaughter byproducts e.g., Mogensen et al. (2016).

1

2 5.5.2.4 Insect-based diets

3 Edible insects are, in general, rich in protein, fat, and energy and can be a significant source of 4 vitamins and minerals (Rumpold and Schlüter 2015). Approximately 1,900 insect species are eaten 5 worldwide, mainly in developing countries (van Huis 2013). The development of safe rearing and 6 effective processing methods are mandatory for utilisation of insects in food and feed. Some insect 7 species can be grown on organic side streams, reducing environmental contamination and 8 transforming waste into high-protein feed. Insects are principally considered as meat substitutes, but 9 worldwide meat substitute consumption is still very low, principally due to differences in food 10 culture, and will require transition phases such as powdered forms (Megido et al. 2016; Smetana et al. 11 2015). Wider consumer acceptability will relate to pricing, perceived environmental benefits, and the development of tasty insect-derived protein products (van Huis et al. 2015; van Huis 2013). Clearly 12 13 increasing share of insect-derived protein has the potential to reduce GHG emissions otherwise 14 associated with livestock production. No study to date however has quantified such potential.

15

16 5.5.2.5 Food loss and waste, food security, and land use

17 Food loss and waste impacts food security by reducing global and local food availability, limiting 18 food access due to increase in food price and decrease of producer income, and affecting future food 19 production due to unstainable use of natural resources (HLPE 2014). Food loss is defined as the 20 reduction of edible food during production, postharvest, and processing, whereas food discarded by 21 consumers is considered as food waste (FAO 2011b). Combined food loss and waste amount to a third 22 of global food production (high confidence). During 2010-2016, global food loss and waste equalled 23 8-10% of total GHG emissions (medium confidence); and cost about USD 1 trillion per year (FAO 24 2014b) (low confidence).

25 A large share of produced food is lost in developing countries due to poor infrastructure, while a large 26 share of produced food is wasted in developed countries (Godfray et al. 2010). Changing consumer 27 behaviour to reduce per capita overconsumption offers substantial potential to improve food security 28 by avoiding related health burdens (Alexander et al. 2017; Smith 2013) and reduce emissions 29 associated with the extra food (Godfray et al. 2010). In 2007, around 20% of the food produced went 30 to waste in Europe and North America, while around 30% of the food produced was lost in sub-Saharan Africa (FAO 2011b). During the last 50 years, the global food loss and waste increased from 31 32 around 540 Mt in 1961 to 1630 Mt in 2011 (Porter et al. 2016).

33 In 2011, food loss and waste resulted in about 8–10% of the total anthropogenic greenhouse gas 34 emissions of the entire food system. The mitigation potential of reduced food loss and waste from a full life-cycle perspective, i.e., considering both food supply chain activities and land use change, was 35 36 estimated as 4.4 Gt CO₂-eq yr⁻¹ (FAO 2015a, 2013b). At a global scale, loss and waste of milk, poultry meat, pig meat, sheep meat, and potatoes is associated with 3% of the global agricultural N₂O 37 38 emissions (more than 200 Gg N₂O-N yr⁻¹ or 0.06 Gt CO₂-eq yr⁻¹) in 2009 (Reay et al. 2012). For the 39 United States, 35% of energy use, 34% of blue water use, 34% of GHG emissions, 31% of land use, 40 and 35% of fertiliser use related to an individual's food-related resource consumption were accounted 41 for as food waste and loss in 2010 (Birney et al. 2017).

42 Similar to food waste, overconsumption, defined as food consumption in excess of nutrient 43 requirements, leads to GHG emissions (Alexander et al. 2017). In Australia for example, 44 overconsumption accounts for about 33% GHGs associated with food (Hadjikakou 2017). In addition 45 to GHG emissions, overconsumption also can lead to severe health conditions such as obesity or 46 diabetes. Over-eating was found to be at least as large a contributor to food system losses (Alexander 47 et al. 2017). Similarly, food system losses associated with consuming resource-intensive animal-based 1 products instead of nutritionally-comparable plant-based alternatives are defined as 'opportunity food

2 losses.' These were estimated to be 96, 90, 75, 50, and 40% for beef, pork, dairy, poultry, and eggs,

3 respectively, in the US (Shepon et al. 2018).

4 Avoiding food loss and waste will contribute to reducing emissions from the agriculture sector. By

5 2050, agricultural GHG emissions associated with production of food that might be wasted may

6 increase to 1.9–2.5 Gt CO₂-eq yr⁻¹ (Hiç et al. 2016). When land use change for agriculture expansion 7 is also considered, halving food loss and waste reduces the global need for cropland area by around

8 14% and GHG emissions from agriculture and land use change by 22-28% (4.5 Gt CO₂-eq yr⁻¹)

9 compared to the baseline scenarios by 2050 (Bajželj et al. 2014). The GHG emissions mitigation

- 10 potential of food loss and waste reduction would further increase when life cycle analysis accounts for
- 11 emissions throughout food loss and waste through all food system activities.
- 12 Reducing food loss and waste to zero might not be feasible. Therefore, appropriate options for the prevention and management of food waste can be deployed to reduce food loss and waste and to 13 14 minimise its environmental consequences. Papargyropoulou et al. (2014) proposed the 3Rs (i.e., 15 reduction, recovery and recycle) options to prevent and manage food loss and waste. A wide range of approaches across the food supply chain is available to reduce food loss and waste, consisting of 16 17 technical and non-technical solutions (Lipinski et al. 2013). However, technical solutions (e.g., 18 improved harvesting techniques, on-farm storage, infrastructure, packaging to keep food fresher for 19 longer, etc.) include additional costs (Rosegrant et al. 2015) and may have impacts on local 20 environments (FAO 2018b). Additionally, all parts of food supply chains need to become efficient to 21 achieve the full reduction potential of food loss and waste (Lipinski et al. 2013).

Together with technical solutions, approaches (i.e, non- technical solutions) to changes in behaviours and attitudes of a wide range of stakeholders across the food system will play an important role in

reducing food loss and waste. Food loss and waste can be recovered by distributing food surplus to

25 groups affected by food poverty or converting food waste to animal feed (Vandermeersch et al. 2014).

26 Unavoidable food waste can also be recycled to produce energy based on biological, thermal and

thermochemical technologies (Pham et al. 2015). Additionally, strategies for reducing food loss and

- 28 waste also need to consider gender dynamics with participation of females throughout the food supply
- 29 chain (FAO 2018f).

30 In summary, reduction of food loss and waste can be considered as a climate change mitigation measure that provides synergies with food security and land use (robust evidence, medium 31 32 agreement,). Reducing food loss and waste reduces agricultural GHG emissions and the need for agricultural expansion for producing excess food. Technical options for reduction of food loss and 33 34 waste include improved harvesting techniques, on-farm storage, infrastructure, and packaging. 35 However, the beneficial effects of reducing food loss and waste will vary between producers and 36 consumers, and across regions. Causes of food loss (e.g., lack of refrigeration) and waste (e.g., 37 behaviour) differ substantially in developed and developing countries (robust evidence, medium 38 agreement). Additionally, food loss and waste cannot be avoided completely.

39

40 5.5.2.6 Shortening supply chains

Encouraging consumption of locally produced food and enhancing efficiency of food processing and transportation can in some cases minimise food loss, contribute to food security, and reduce GHG emissions associated with energy consumption and food loss. For example, Michalský and Hooda (2015), through a quantitative assessment of GHG emissions of selected fruits and vegetables in the UK, reported that increased local production offers considerable emissions savings. They also highlighted that when imports are necessary, importing from Europe instead of the Global South can contribute to considerable GHG emissions savings. Similar results were found by Audsley et al. 1 (2010), with exceptions for some foods, such as tomatoes, peppers or sheep and goat meat. Similarly,

a study in India shows that long and fragmented supply chains, which lead to disrupted price signals,
unequal power relations perverse incentives and long transport time, could be a key barrier to

4 reducing post-harvest losses (CIPHET 2007).

5 In other cases, environmental benefits associated with local food can be offset by inefficient 6 production systems with high emission intensity and resource needs, e.g., water, due to local 7 conditions. For example, vegetables produced in open fields can have much lower GHG emissions 8 than locally produced vegetables from heated greenhouses (Theurl et al. 2014). Whether locally 9 grown food has a lower carbon footprint depends on the on-farm emissions intensity as well as the transport emissions. In some cases, imported food may have a lower carbon footprint than locally 10 11 grown food because some distant countries can produce food at much lower emissions intensity. For example, Avetisyan et al. (2014) reported that regional variation of emission intensities associated 12 13 with production of ruminant products have large implications for emissions associated with local 14 food. They showed that consumption of local livestock products can reduce emissions due to short 15 supply chains in countries with low emission intensities; however, this might not be the case in 16 countries with high emission intensities.

17 In addition to improving emission intensity, efficient distribution systems for local food are needed for lowering carbon footprints (Newman et al. 2013). Emissions associated with food transport 18 19 depend on the mode of transport, for example, emissions are lower for rail rather than truck (Brodt et 20 al. 2013). Tobarra et al. (2018) reported that emissions saving from local food may vary across 21 seasons and regions of import. They highlighted that in Spain local production of fruits and vegetables 22 can reduce emissions associated with imports from Africa but imports from France and Portugal can 23 save emissions in comparison to production in Spain. Additionally, local production of seasonal 24 products in Spain reduces emissions, while imports of out-of-season products can save emissions 25 rather than producing them locally.

In summary, consumption of locally produced food can be a climate change mitigation option, whose emission reduction potential varies across regions and seasons, but in some cases may also result in increase in overall emissions (*medium confidence*).

29

5.6 Mitigation, Adaptation, Food Security, and Land Use – Synergies, Trade-Offs, and Co-Benefits

32 Food systems will need to adapt to changing climates and also to reduce their greenhouse gas (GHG) 33 emissions and sequester carbon if Paris Agreement goals are to be met (Springmann et al. 2018a; van Vuuren et al. 2014). The synergies and trade-offs between the food system mitigation and adaptation 34 35 options described in Sections 5.3 and 5.5 are of increasing importance in both scientific and policy communities because of the necessity to ensure food security, i.e., provision of nutritious food for the 36 37 growing population, while responding to climate change (Rosenzweig and Hillel 2015) A special 38 challenge involves interactions between land-based non-food system mitigation, such as negative 39 emissions technologies, and food security. Response options for the food system have synergies and 40 trade-offs between climate change mitigation and adaptation (Figure 5.13; Chapter 6).

Tirado et al. (2013) suggest an integrated approach to address the impacts of climate change to food security that considers a combination of nutrition-sensitive adaptation and mitigation measures, climate-resilient and nutrition-sensitive agricultural development, social protection, improved maternal and child care and health, nutrition-sensitive risk reduction and management, community development measures, nutrition-smart investments, increased policy coherence, and institutional and cross-sectoral collaboration. These measures are a meansto achieve both short-term and long-term
 benefits in poor and marginalised groups.

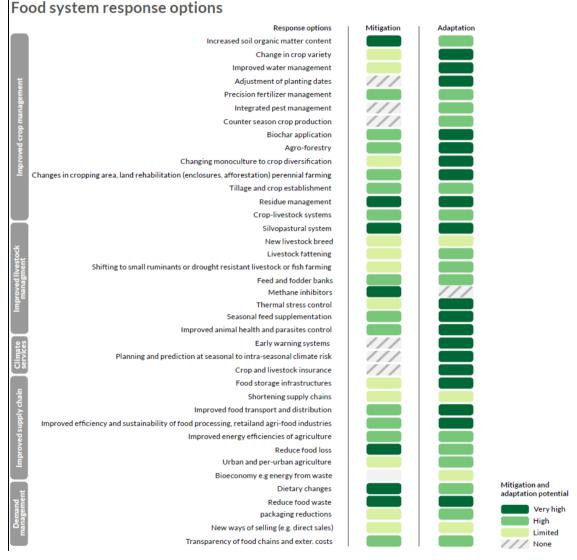
3 This section assesses the synergies and trade-offs for land-based atmospheric carbon dioxide removal

4 measures, effects of mitigation measures on food prices, and links between dietary choices and human

5 health. It then evaluates a range of integrated agricultural systems and practices that combine

- 6 mitigation and adaptation measures, including the role of agricultural intensification. The roles of
- 7 women's empowerment and urban agriculture are examined, as well as interactions between SDG2
- 8 (Zero Hunger) and SDG 13 (Climate Action).

9



10

11 12

Figure 5.13 Response options related to food system and their potential impacts on mitigation and adaptation. Many response options offer significant potential for both mitigation and adaptation.

13 5.6.1 Land-based carbon dioxide removal (CDR) and bioenergy

Large-scale deployment of negative emission technologies (NETs) in emission scenarios has been identified as necessary for avoiding unacceptable climate change (IPCC 2018b). Among the available NETs, carbon dioxide removal (CDR) technologies are receiving increasing attention. Land-based CDRs include afforestation and reforestation (AR), sustainable forest management, biomass energy with carbon capture and storage (BECCS), and biochar (BC) production (Minx et al. 2018a). Most of the literature on global land-based mitigation potential relies on CDRs, particularly on BECCS, as a major mitigation action (Kraxner et al. 2014; Larkin et al. 2018; Rogelj et al. 2018, 2015, 2011). BECCS is not yet deployable at a commercial scale, as it faces challenges similar to fossil fuel carbon capture and storage (CCS) (Fuss et al. 2016; Vaughan and Gough 2016; Nemet et al. 2018). Regardless, the effectiveness of large-scale BECCS to meet Paris Agreement goals has been questioned and other pathways to mitigation have been proposed (Anderson and Peters 2016; van Vuuren et al. 2017, 2018; Grubler et al. 2018; Vaughan and Gough 2016).

Atmospheric CO₂ removal by storage in vegetation depends on achieving net organic carbon accumulation in plant biomass over decadal time scales (Kemper 2015) and, after plant tissue decay, in soil organic matter (Del Grosso et al. 2019). AR, BECCS and BC differ in the use and storage of plant biomass. In BECCS, biomass carbon from plants is used in industrial processes (e.g., for electricity, hydrogen, ethanol, and biogas generation), releasing CO₂, which is then captured and geologically stored (Greenberg et al. 2017; Minx et al. 2018b).

Afforestation and reforestation result in long-term carbon storage in above and below ground plant
 biomass on previously unforested areas, and is effective as a carbon sink during the AR
 establishment period, in contrast to thousands of years for geological C storage (Smith et al. 2016).

17 Biochar is produced from controlled thermal decomposition of biomass in absence of oxygen

(pyrolysis), a process that also yields combustible oil and combustible gas in different proportions.
 Biochar is a very stable carbon form, with storage on centennial timescales (Lehmann et al. 2006)

20 (See also Chapter 4). Incorporated in soils, some authors suggest it may lead to improved water-

holding capacity, nutrient retention, and microbial processes (Lehmann et al. 2015). There is

- however considerable uncertainty about the benefits and risks of this practice (The Royal Society 22 2018).
- Land-based CDRs require high biomass-producing crops. Since not all plant biomass is harvested (e.g., roots and harvesting losses), it can produce co-benefits related to soil carbon sequestration, crop productivity, crop quality, as well improvements in air quality, but the overall benefits strongly depend on the previous land use and soil management practices (Smith et al. 2016; Wood et al. 2018). In addition, CDR effectiveness varies widely depending on type of biomass, crop productivity, and emissions offset in the energy system. Importantly, its mitigation benefits can be easily lost due to
- 30 land-use change interactions (Harper et al. 2018; Fuss et al. 2018; Daioglou et al. 2019).
- 31 Major common challenges of implementing these large-scale CDR solutions, as needed to stabilise
- 32 global temperature "well-below" 2°C by the end of the century, are the large investments and the associated significant changes in land use required. Most of the existing scenarios estimate the 33 34 global area required for BECCS alone in the range of 109-990 Mha (IPCC 2018a), most commonly around 380-700 Mha (Smith et al. 2016), reaching rates of net area expansion rates up to 23.7 M 35 36 ha yr⁻¹ (IPCC 2018b). The upper limit implies unprecedented rates of area expansion for crops and 37 forestry observed historically, for instance as reported by FAO since 1961 (FAOSTAT 2018). By 38 comparison, the sum of recent worldwide rates of expansion in harvested area of soybean and 39 sugarcane has not exceeded 3.5 M ha yr⁻¹ on average. Even at this rate, they have been the source of major concerns for their possible negative environmental and food security impacts (Boerema et 40 41 al. 2016; Popp et al. 2014).

42 Most land area available for CDR is currently pasture, estimated at 3,300 Mha globally (FAOSTAT 43 2018). However, there is *low confidence* about how much low-productivity land is actually available 44 for CDR (Lambin et al. 2013; Gibbs and Salmon 2015). There is also *low confidence* and *low* 45 *agreement* if the transition to BECCS will take place directly on low-productivity grasslands 46 (Johansson and Azar 2007), and uncertainty on the governance mechanisms required to avoid 47 unwanted spill-over effects, for instance causing additional deforestation (Keles et al. 2018). Further, grasslands and rangelands may often occur in marginal areas, in which case they may be exposed to climate risks, including periodic flooding. Grasslands and especially rangelands and savannahs tend to predominate in less-developed regions, often bordering areas of natural vegetation with little infrastructure available for transport and processing of large quantities of CDR-generated biomass (O'Mara 2012; Beringer et al. 2011; Haberl et al. 2010; Magdoff 2007).

6 CDR-driven reductions in available pastureland area is a scenario of constant or increasing global 7 animal protein output as proposed by (Searchinger et al. 2018). However, despite the recent reduction 8 in meat consumption in western countries, this will require productivity improvements (Cohn et al. 9 2014; Strassburg et al. 2014). It would also result in lower emission intensities and create conditions 10 for increased soil carbon stocks (de Oliveira Silva et al. 2016a; Searchinger et al. 2018; Soussana et 11 al. 2019, 2013). At the same time, food security may be threatened if land-based mitigation displaced crops elsewhere, especially if to regions of lower productivity potential, higher climatic risk, and 12 13 higher vulnerability.

- 14 There is *low agreement* about what are the more competitive regions of the world for CDRs. Smith et 15 al. (2016) and Vaughan et al. (2018) identify as candidates relatively poor countries in Latin America, Africa and Asia (except China and India). Others indicate those regions may be more competitive for 16 17 food production, placing Europe as a major BECCS exporter (Muratori et al. 2016). Economically 18 feasible CDR investments are forecast to be directed to regions with high biomass production 19 potential, demand for extra energy production, low leakage potential for deforestation and low 20 competition for food production (Vaughan et al. 2018). Latin America and Africa, for instance, although having high biomass production potential, still have low domestic energy consumption (589 21 22 and 673 MTOE – 24.7 and 28.2 EJ, respectively), with about 30% of primary energy from renewable 23 sources (reaching 50% in Brazil), mainly hydropower and traditional biomass.
- There is *high confidence* that deployment of BECCS will require ambitious investments and policy interventions (Peters and Geden 2017) with strong regulation and governance of bioenergy production to ensure protection of forests, maintain food security and enhance climate benefits (Burns and Nicholson 2017; Vaughan et al. 2018; Muratori et al. 2016), and that such conditions may be challenging for developing countries. Increased value of bioenergy puts pressure on land, ecosystem services, and the prices of agricultural commodities, including food (*high confidence*).
- 30 There is *medium confidence* for the impact of CDR technologies on increased food prices and reduced
- 31 food security, as these depend on several assumptions. Nevertheless, those impacts could be strong,
- 32 with food prices doubling under certain scenario combinations (Popp et al. 2017). The impacts of
- 33 land-mitigation policies on the reduction of dietary energy availability alone, i.e., without climate
- change impacts, is estimated at over 100 kcal.person⁻¹ day⁻¹ by 2050, with highest regional impacts in south Asia and sub-Saharan Africa (Hasegawa et al. 2018) (See Section 5.2). However, only limited
- pilot BECCS projects have been implemented to date (Lenzi et al. 2018). Integrated assessment models (IAMs) use theoretical data based on high-level studies and limited regional data from the few
- 38 on-the-ground BECCS projects.
- Furthermore, it has been suggested that several BECCS IAM scenarios rely on unrealistic assumptions regarding regional climate, soils and infrastructure suitability (Anderson and Peters 2016), as well as international bioenergy trade (Lamers et al. 2011). Current global IAMs usually consider major trends in production potential and projected demand, overlooking major challenges for the development of a reliable international market. Such a market will have to be created from scratch and overcome a series of constraints, including trade barriers, logistics, and supply chains, as well as
- 45 social, ecological and economic impacts (Matzenberger et al. 2015).
- 46 In summary, there is *high agreement* that better assessment of BECCS mitigation potential would 47 need to be based on increased regional, bottom-up studies of biomass potentials, socio-economic

1 consequences (including on food security), and environmental impacts in order to develop more 2 realistic estimates (IPCC 2018a).

3

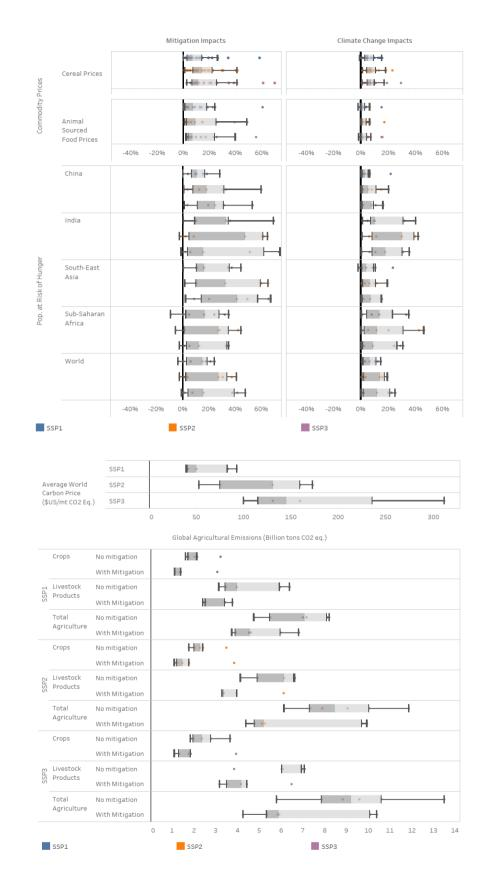
4 **5.6.2** Mitigation, food prices, and food security

5 Food prices are the result of supply, demand and trade relations. Earlier studies (e.g., (Nelson et al. 2009)) showed that recent climate impacts that reduced crop productivity led to higher prices and 6 7 increased trade of commodities between regions, with asymmetric impacts on producers and 8 consumers. In terms of published scenario analyses, the most affected regions tend to be Sub-Saharan 9 Africa and parts of Asia, but there is significant heterogeneity in results between countries. Relocation 10 of production to less affected areas buffers these impacts to a certain extent, as well as potential for 11 improvements in food production technologies (Hasegawa et al. 2018; van Meijl et al. 2017; Wiebe et 12 al. 2015; Lotze-Campen et al. 2014; Valin et al. 2014; Robinson et al. 2014).

13 A newer, less studied impact of climate change on prices and their impacts on food security is the 14 level of land-based mitigation necessary to stabilise global temperature. Hasegawa et al. (2018), using 15 an ensemble of seven global economic models across a range of greenhouse gas emissions pathways 16 and socioeconomic trajectories, suggested that the level of mitigation effort needed to reduce 17 emissions can have a more significant impact on prices than the climate impacts themselves on 18 reduced crop yields (Figure 5.14). This occurs because in the models, taxing GHG emissions leads to 19 higher crop and livestock prices, while land-based mitigation leads to less land availability for food 20 production, potentially lower food supply, and therefore food price increases.

21 Price increases in turn lead to reduced consumption, especially by vulnerable groups, or to shifts 22 towards cheaper food, which are often less nutritious. This leads to significant increases in the number 23 of malnourished people. Frank et al. (2017) and Fujimori et al. (2017) arrived at the same conclusions 24 for the 1.5°C mitigation scenario using the IAM Globiom and ensembles of AgMIP global economic 25 models. While the magnitude of the response differs between models, the results are consistent 26 between them. In contrast, a study based on five global agro-economic models highlights that the 27 global food prices may not increase much when the required land for bioenergy is accessible on the 28 margin of current cropland, or the feedstock does not have a direct completion with agricultural land 29 (Lotze-Campen et al. 2014).

30 These studies highlight the need for careful design of emissions mitigation policies in upcoming 31 decades-for example, targeted schemes encouraging more productive and resilient agricultural 32 production systems and the importance of incorporating complementary policies (such as safety-net 33 programmes for poverty alleviation) that compensate or counteract the impacts of the climate change 34 mitigation policies on vulnerable regions (Hasegawa et al. 2018). Fujimori et al. (2018) showed how 35 an inclusive policy design can avoid adverse side-effects on food security through international aid, 36 bioenergy taxes, or domestic reallocation of income. These strategies can shield impoverished and 37 vulnerable people from the additional risk of hunger that would be caused by the economic effects of 38 policies narrowly focussing on climate objectives only.



2

1

Figure 5.14 Regional impacts of climate change and mitigation on food price (top), population (pop) at risk of hunger or undernourishment (middle), greenhouse gas emissions (bottom) in 2050 under different socio-economic scenarios (SSP1, SSP2 and SSP33). Values indicate changes from no climate change and

6 no climate change mitigation scenario. MAgPIE, a global land use allocation model, is excluded due to

inelastic food demand. The value of India includes that of Other Asia in MAGNET, a global general equilibrium model (Hasegawa et al. 2018)

In summary, food security will be threatened through increasing numbers of malnourished people if hand-based mitigation raises prices, unless other policy mechanisms reduce its impact (*high confidence*). Inclusive policy design can avoid adverse side-effects on food security by shielding vulnerable people from the additional risk of hunger that would be caused by the economic effects of policies narrowly focusing on climate objectives (*medium confidence*).

8

9 **5.6.3** Environmental and health effects of adopting healthy and sustainable diets

Two key questions arise from the potentially significant mitigation potential of dietary change: 1) Are 'low-GHG emission diets' likely to be beneficial for health? and 2) Would changing diets at scale provide substantial benefits? In short, what are the likely synergies and trade-offs between low-GHG emissions diets and food security, health, and climate change? See Supplementary Material Section SM5.6 for further discussion.

15 Are "low GHG emission diets" healthy? Consistent evidence indicates that, in general, a dietary pattern that is higher in plant-based foods, such as vegetables, fruits, whole grains, legumes, nuts, and 16 seeds, and lower in animal-based foods, is more health-promoting and associated with lower 17 environmental impact (GHG emissions and energy, land, and water use) than either the current global 18 19 average diets (Swinburn et al. 2019; Willett et al. 2019; Springmann et al. 2016b), or the current 20 average US diet (Nelson et al. 2016). Another study (Van Mierlo et al. 2017) showed that 21 nutritionally-equivalent diets can substitute plant-based foods for meat and provide reductions in 22 GHG emissions.

23 There are several studies that estimate health adequacy and sustainability and conclude that healthy 24 sustainable diets are possible. These include global studies (e.g., (Willett et al. 2019; Swinburn et al. 25 2019)), as well as localised studies (e.g., (Van Dooren et al. 2014). For example, halving consumption of meat, dairy products and eggs in the European Union would achieve a 40% reduction 26 27 in ammonia emissions, 25–40% reduction in non-CO₂ GHG emissions (primarily from agriculture) 28 and 23% per capita less use of cropland for food production, with dietary changes lowering health 29 risks (Westhoek et al. 2014b). In China, diets were designed that could meet dietary guidelines while 30 creating significant reductions in GHG emissions (between 5% and 28%, depending on scenario) 31 (Song et al. 2017). Changing diets can also reduce non-dietary related health issues caused by 32 emissions of air pollutants; for example, specific changes in diets were assessed for their potential to 33 mitigate PM2.5 in China (Zhao et al. 2017b).

34 A range of studies are starting to estimate both health and environmental benefits from dietary shifts. 35 For example, (Farchi et al. 2017) estimate health (colorectal cancer, cardio-vascular disease) and 36 GHG reductions of "Mediterranean" diets, low in meat, in Italy, finding the potential to reduce deaths 37 from colorectal cancer of 7-10% and CVD from 9-10%, and potential savings of up to 263 CO₂-38 eq.person⁻¹.yr⁻¹. In the US, Hallström et al. (2017) found that adoption of healthier diets (consistent 39 with dietary guidelines, and reducing amounts of red and processed meats) could reduce relative risk 40 of coronary heart disease, colorectal cancer, and type 2 diabetes by 20-45%, US health care costs by USD 77-93 billion per year, and direct GHG emissions by 222-826 kg CO₂-eq/capita yr⁻¹ (69-84 kg 41 42 from the health care system, 153-742 kg from the food system). Broadly similar conclusions were 43 found for the Netherlands (Biesbroek et al. 2014); and the UK (Friel et al. 2009; Milner et al. 2015).

Whilst for any given disease, there are a range of factors, including diet, that can affect it, and evidence is stronger for some diseases than others, a recent review found that an overall trend toward increased cancer risk was associated with unhealthy dietary patterns, suggesting that diet-related choices could significantly affect the risk of cancer (Grosso et al. 2017). Tilman and Clark (2014)
found significant benefits in terms of reductions in relative risk of key diseases: type 2 diabetes,
cancer, coronary mortality and all causes of mortality (Figure 5.11).

4

5 5.6.3.1 Can dietary shifts provide significant benefits?

Many studies now indicate that dietary shifts can significantly reduce GHG emissions. For instance, 6 7 several studies highlight that if current dietary trends are maintained, this could lead to emissions 8 from agriculture of approximately 20 Gt CO₂-eq yr⁻¹ by 2050, creating significant mitigation potential 9 (Pradhan et al. 2013b; Bajželj et al. 2014; Hedenus et al. 2014; Bryngelsson et al. 2017). Additionally 10 in the US, a shift in consumption towards a broadly healthier diet, combined with meeting the USDA and Environmental Protection Agency's 2030 food loss and waste reduction goals, could increase per 11 12 capita food-related energy use by 12%, decrease blue water consumption by 4%, decrease green 13 water use by 23%, decrease GHG emissions from food production by 11%, decrease GHG emissions 14 from landfills by 20%, decrease land use by 32%, and increase fertiliser use by 12% (Birney et al. 15 2017). This study, however, does not account for all potential routes to emissions, ignoring, for example, fertiliser use in feed production. Similar studies have been conducted, for China (Li et al. 16 17 2016), where adoption of healthier diets and technology improvements have the potential to reduce 18 food systems GHG emissions by >40% relative to those in 2010; and India (Green et al. 2017; Vetter 19 et al. 2017), where alternative diet scenarios can affect emissions from the food system by -20 to 20 +15%.



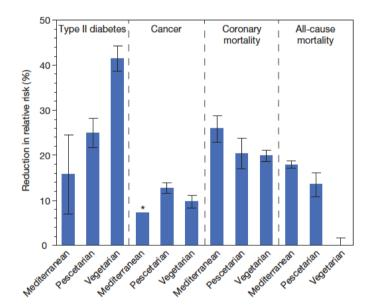




Figure 5.11 Diet and health effects of different consumption scenarios (Tilman and Clark 2014) (* reflects data from a single study, hence no error bars)

Springmann et al (2018a) modelled the role of technology, waste reduction and dietary change in living within planetary boundaries (Rockström et al. 2009), with the climate change boundary being a 66% chance of limiting warming to less than 2°C. They found that all are necessary for achievement of a sustainable food system. Their principal conclusion is that only by adopting a "flexitarian diet", as a global average, would climate change be limited to under two degrees. Their definition of a flexitarian diet is fruits and vegetables, plant-based proteins, modest amounts of animal-based proteins, and limited amounts of red meat, refined sugar, saturated fats, and starchy foods.

Healthy and sustainable diets address both health and environmental concerns (Springmann et al. 1 2 2018b). There is high agreement that there are significant opportunities to achieve both objectives 3 simultaneously. Contrasting results of marginal GHG emissions, i.e variations in emissions as a result 4 of variation in one or more dietary components, are found when comparing low to high emissions 5 self-selected diets (diets freely chosen by consumers). (Vieux et al. 2013) found self-selected 6 healthier diets with higher amounts of plant-based food products did not result in lower emissions, 7 while (Rose et al. 2019) found that the lowest emission diets analysed were lower in meat but 8 higher in oil, refined grains and added sugar. (Vieux et al. 2018) concluded that setting nutritional 9 goals with no consideration for the environment may increase GHG emissions (GHGE).

Tukker et al. (2011) also found a slight increase in emissions by shifting diets towards the European dietary guidelines, even with lower meat consumption. Heller and Keoleian (2015) found a 12% increase in GHGE when shifting to iso-caloric diets, i.e., diets with the same caloric intake of diets currently consumed, following the US guidelines and a 1% decrease in GHGE when adjusting c aloric intake to recommended levels for moderate activity. There is scarce information on the marginal GHGE that would be associated with following dietary guidelines in developing countries.

16 Some studies have found a modest mitigation potential of diet shifts when economic and biophysical 17 systems effects are taken into account in association with current dietary guidelines. Tukker et al. 18 (2011), considering economic rebound effects of diet shifts (i.e., part of the gains would be lost due to 19 increased use at lower prices), found maximum changes in emissions of the EU food system of 8% 20 (less than 2% of total EU emissions) when reducing meat consumption by 40 to 58%. Using an 21 economic optimisation model for studying carbon taxation in food but with adjustments of 22 agricultural production systems and commodity markets in Europe (Zech and Schneider 2019) found a reduction of 0.41% in GHG emissions at a tax level of 50 USDt⁻¹CO₂eq. They estimate a leakage of 23 24 43% of the greenhouse gas emissions reduced by domestic consumption, (i.e., although reducing 25 emissions due to reducing consumption, around 43% of the emissions would not be reduced because 26 part of the production would be directed to exports).

Studying optimised beef production systems intensification technologies in a scenario of no grasslands area expansion (de Oliveira Silva et al. 2016b) found marginal GHG emissions to be negligible in response to beef demand in the Brazilian Cerrado. This was because reducing productivity would lead to increased emission intensities, cancelling out the effect of reduced consumption.

32 In summary, there is significant potential mitigation (high confidence) arising from the adoption of diets in line with dietary recommendations made on the basis of health. These are broadly similar 33 34 across most countries. These are typically capped by at the number of calories and higher in plant-35 based foods, such as vegetables, fruits, whole grains, legumes, nuts and seeds, and lower in animal-36 sourced foods, fats and sugar. Such diets have the potential to be both more sustainable and healthy 37 than alternative diets (but healthy diets are not necessarily sustainable and vice versa). The extent to 38 which the mitigation potential of dietary choices can be realised requires both climate change and 39 health being considered together. Socio-economic (prices, rebound effects), political, and cultural 40 contexts would require significant consideration to enable this mitigation potential to be realised.

41

42 **5.6.4** Sustainable integrated agricultural systems

43 A range of integrated agricultural systems are being tested to evaluate synergies between mitigation 44 and adaptation and lead to low-carbon and climate-resilient pathways for sustainable food security 45 and ecosystem health (*robust evidence, medium agreement*). Integration refers to the use of practices 46 that enhance an agroecosystem's mitigation, resilience, and sustainability functions. These systems 47 follow holistic approaches with the objective of achieving biophysical, socio-cultural, and economic

Subject to Copy-editing Do Not Cite, Quote or Distribute benefits from land management systems (Sanz et al. 2017). These integrated systems may include
 agroecology (FAO et al. 2018; Altieri et al. 2015), climate smart agriculture (FAO 2011c; Lipper et

al. 2014; Aggarwal et al. 2018), conservation agriculture (Aryal et al. 2016; Sapkota et al. 2015), and

4 sustainable intensification (FAO 2011d; Godfray 2015), among others.

5 Many of these systems are complementary in some of their practices, although they tend to be based 6 on diffèrent narratives (Wezel et al. 2015; Lampkin et al. 2015; Pimbert 2015). They have been tested 7 in various production systems around the world (Dinesh et al. 2017; Jat et al. 2016; Sapkota et al. 8 2015; Neufeldt et al. 2013). Many technical innovations, e.g., precision nutrient management 9 (Sapkota et al. 2014) and precision water management (Jat et al. 2015), can lead to both adaptation and mitigation outcomes and even synergies; although negative adaptation and mitigation outcomes 10 11 (i.e., trade-offs) are often overlooked. Adaptation potential of ecologically intensive systems includes crop diversification, maintaining local genetic diversity, animal integration, soil organic management, 12 13 water conservation and harvesting the role of microbial assemblages (See Section 5.3). Technical 14 innovations may encompass not only inputs reduction, but complete redesign of agricultural systems 15 (Altieri et al. 2017) and how knowledge is generated (Levidow et al. 2014), including social and 16 political transformations.

17

18 **5.6.4.1** Agroecology

19 Agroecology (see Glossary) (Francis et al. 2003; Gliessman and Engles 2014; Gliessman 2018), 20 provides knowledge for their design and management, including social, economic, political, and 21 cultural dimensions (Dumont et al. 2016). It started with a focus at the farm level but has expanded to 22 include the range of food system activities (Benkeblia 2018). Agroecology builds systems resilience 23 through knowledge-intensive practices relying on traditional farming systems and co-generation of 24 new insights and information with stakeholders through participatory action research (Menéndez et al. 2013). It provides a multidimensional view of food systems within ecosystems, building on 25 26 indigenous and local knowledge (ILK) and co-evolving with the experiences of local people, available 27 natural resources, access to these resources, and ability to share and pass on knowledge among 28 communities and generations, emphasising the inter-relatedness of all agroecosystem components and 29 the complex dynamics of ecological processes (Vandermeer 1995).

30 At the farm level, agroecological practices recycle biomass and regenerate soil biotic activities. They strive to attain balance in nutrient flows to secure favorable soil and plant growth conditions, 31 32 minimise loss of water and nutrients, and improve use of solar radiation. Practices include efficient microclimate management, soil cover, appropriate planting time and genetic diversity. They seek to 33 34 promote ecological processes and services such as nutrient cycling, balanced predator/prey 35 interactions, competition, symbiosis, and successional changes. The overall goal is to benefit human 36 and non-human communities in the ecological sphere, with fewer negative environmental or social 37 impacts and fewer external inputs (Vandermeer et al. 1998; Altieri et al. 1998). From a food system 38 focus, agroecology provides management options in terms of commercialisation and consumption 39 through the promotion of short food chains and healthy diets (Pimbert and Lemke 2018; Loconto et al. 40 2018).

41 Agroecology has been proposed as a key set of practices in building climate resilience (FAO et al.

42 2018; Altieri et al. 2015). These can enhance on-farm diversity (of genes, species, and ecosystems)
43 through a landscape approach (FAO 2018g). Outcomes include soil conservation and restoration and

thus soil carbon sequestration, reduction of the use of mineral and chemical fertilisers, watershed

45 protection, promotion of local food systems, waste reduction, and fair access to healthy food through

46 nutritious and diversified diets (Pimbert and Lemke 2018; Kremen et al. 2012; Goh 2011; Gliessman

47 and Engles 2014).

1 A principle agroecology is to contribute to food production by smallholder farmers (Altieri 2002).

2 Since climatic events can severely impact smallholder farmers, there is a need to better understand the

3 heterogeneity of small-scale agriculture in order to consider the diversity of strategies that traditional 4 farmers have used and still use to deal with climatic variability. In Africa, many smallholder farmers

4 farmers have used and still use to deal with climatic variability. In Africa, many smallholder farmers 5 cope with and even prepare for climate extremes, minimising crop failure through a series of 6 agroecological practices (e.g., biodiversification, soil management, and water harvesting) (Mbow et 7 al. 2014a). Resilience to extreme climate events is also linked to on-farm biodiversity, a typical

8 feature of traditional farming systems (Altieri and Nicholls 2017).

9 Critiques of agroecology refer to its explicit exclusion of modern biotechnology (Kershen 2013) and 10 the assumption that smallholder farmers are a uniform unit with no heterogeneity in power (and thus 11 gender) relationships (Neira and Montiel 2013; Siliprandi and Zuluaga Sánchez 2014).

12

13 5.6.4.2 Climate-smart agriculture

14 'Climate-smart agriculture' (CSA) is an approach developed to tackle current food security and climate change challenges in a joint and synergistic fashion (Lipper et al. 2014; Aggarwal et al. 2018; 15 FAO 2013c). CSA is designed to be a pathway towards development and food security built on three 16 17 pillars: increasing productivity and incomes, enhancing resilience of livelihoods and ecosystems and 18 reducing, and removing GHG emissions from the atmosphere (FAO 2013c). Climate-smart agricultural systems are integrated approaches to the closely linked challenges of food security, 19 20 development, and climate change adaptation/mitigation to enable countries to identify options with 21 maximum benefits and those where trade-offs need management.

- 22 Many agricultural practices and technologies already provide proven benefits to farmers' food 23 security, resilience and productivity (Dhanush and Vermeulen 2016). In many cases these can be 24 made implemented by changing the suites of management practices. For example, enhancing soil 25 organic matter to improve water-holding capacity of agricultural landscapes also sequesters carbon. In 26 annual cropping systems, changes from conventional tillage practices to minimum tillage can convert 27 the system from one that either provides only adaptation or mitigation benefits or neither types of 28 benefits to one that provides both adaptation and mitigation benefits (Sapkota et al. 2017a; Harvey et 29 al. 2014a).
- Increasing food production by using more fertilisers in agricultural fields could maintain crop yield in the face of climate change, but may result in greater overall GHG emissions. But increasing or maintaining the same level of yield by increasing nutrient-use-efficiency through adoption of better fertiliser management practices could contribute to both food security and climate change mitigation (Sapkota et al. 2017a).
- 35 Mixed farming systems integrating crops, livestock, fisheries and agro-forestry could maintain crop 36 yield in the face of climate change, help the system to adapt to climatic risk, and minimise GHG emissions by increasingly improving the nutrient flow in the system (Mbow et al. 2014a; Newaj et al. 37 38 2016; Bioversity International 2016). Such systems can help diversify production and/or incomes and 39 support efficient and timely use of inputs thus contributing to increased resilience, but require local 40 seed and input systems and extension services. Recent whole farm modelling exercises have shown 41 the economic and environmental (reduced GH emissions, reduced land use) benefits of integrated 42 crop-livestock systems. Gil et al. (2018) compared different soy-livestock systems across multiple 43 economic and environmental indicators, including climate resilience. However it is important to note 44 that potential benefits are very context specific.
- Although climate-smart agriculture involves a holistic approach, some argue that it narrowly focuses
 on technical aspects at the production level (Taylor 2018; Newell and Taylor 2018). Studying barriers
 to the adoption and diffusion of technological innovations for climate-smart agriculture in Europe,

Long et al. (2016) found that there was incompatibility between existing policies and climate-smart
 agriculture objectives, including barriers to the adoption of technological innovations.

3 Climate-smart agricultural systems recognise that the implementation of the potential options will be

shaped by specific country contexts and capacities, as well as enabled by access to better information, aligned policies, coordinated institutional arrangements and flexible incentives and financing mechanisms (Aggarwal et al. 2018). Attention to underlying socio-economic factors that affect adoption of practices and access to technologies is crucial for enhancing biophysical processes, increasing productivity, and reducing GHG emissions at scale. The Government of India, for example, has started a program of climate resilient villages (CRV) as a learning platform to design, implement, evaluate and promote various climate-smart agricultural interventions, with the goal of ensuring

- 11 enabling mechanisms at the community level (Srinivasa Rao et al. 2016).
- 12

13 **5.6.4.3** Conservation agriculture

14 Conservation agriculture (CA) is based on the principles of minimum soil disturbance and permanent 15 soil cover combined with appropriate crop rotation (Jat et al. 2014; FAO 2011e). CA has been shown to respond with positive benefits to smallholder farmers under both economic and environmental 16 17 pressures (Sapkota et al. 2017a, 2015). This agricultural production system uses a body of soil and 18 residues management practices that control erosion (Blanco Sepúlveda and Aguilar Carrillo 2016) and at the same time to improve soil quality, by increasing organic matter content and improving 19 20 porosity, structural stability, infiltration and water retention (Sapkota et al. 2017a, 2015; Govaerts et 21 al. 2009)

Intensive agriculture during the second half of the 20th century led to soil degradation and loss of natural resources and contributed to climate change. Sustainable soil management practices can address both food security and climate change challenges faced by these agricultural systems. For example, sequestration of soil organic carbon (SOC) is an important strategy to improve soil quality and to mitigation of climate change (Lal 2004). CA has been reported to increase farm productivity by reducing costs of production (Aryal et al. 2015; Sapkota et al. 2015; Indoria et al. 2017) as well as to reduce GHG emission (Pratibha et al. 2016).

CA brings favourable changes in soil properties that affect the delivery of nature's contribution to people (NCPs) or ecosystem services including climate regulation through carbon sequestration and GHG emissions (Palm et al. 2013; Sapkota et al. 2017a). However, by analysing datasets for soil carbon in the tropics, Powlson et al. (2014, 2016) argued that the rate of SOC increase and resulting GHG mitigation in CA systems, from zero-tillage in particular, has been overstated (see also Chapter 2).

35 However, there is unanimous agreement that the gain in SOC and its contribution to GHG mitigation 36 by CA in any given soil is largely determined by the quantity of organic matter returned to the soil (Giller et al. 2009; Virto et al. 2011; Sapkota et al. 2017b). Thus, a careful analysis of the production 37 38 system is necessary to minimise the trade-offs among the multiple use of residues, especially where 39 residues remain an integral part of livestock feeding (Sapkota et al. 2017b). Similarly, replacing 40 mono-cropping systems with more diversified cropping systems and agroforestry as well as 41 afforestation and deforestation can buffer temperatures as well as increase carbon storage (Mbow et 42 al. 2014a; Bioversity International 2016), and provide diversified and healthy diets in the face of 43 climate change.

- 44 CA adoption in Africa has been low despite more than three decades of implementation (Giller et al. 45 2009), although there is promising uptake recently in east and southern Africa. This calls for a better
- 45 2009), although there is promising uptake recently in east and southern Arrica. This cans for a better 46 understanding of the social and institutional aspects around CA adoption. Brown et al. (2017a) found

that institutional and community constraints hampered the use of financial, physical, human andinformational resources to implement CA programs.

Gender is another variable to consider since at intra-household level, decision-making and benefits distribution. CA interventions have implications for labour requirements, labour allocation, and investment decisions, all of which impacting the roles of men and women (Farnworth et al. 2016) (see also Section 5.1.3). For example, in the global South, CA generally reduces labour and production costs and generally leads to increased returns to family labour (Aryal et al. 2015) although a gender shift of the labour burden to women have also been described (Giller et al. 2009).

9

10 5.6.4.4 Sustainable intensification

The need to produce about 50% more food by 2050, required to feed the increasing world population 11 (FAO 2018a) may come at the price of significant increases in GHG emissions and environmental 12 13 impacts, including loss of biodiversity. For instance, land conversion for agriculture is responsible for 14 an estimated 8-10% of all anthropogenic GHG emissions currently (see Section 5.4). Recent calls for 15 sustainable intensification (SI) are based on the premise that damage to the environment through 16 extensification outweighs benefits of extra food produced on new lands (Godfray 2015). However, 17 increasing net production area by restoring already degraded land may contribute to increased 18 production on the one hand and increase carbon sequestration on the other (Jat et al. 2016), thereby 19 contributing to both increased agricultural production and improved natural capital outcomes (Pretty 20 et al. 2018).

21 Sustainable intensification is a goal but does not specify *a priori* how it could be attained, e.g., which 22 agricultural techniques to deploy (Garnett et al. 2013). It can be combined with selected other 23 improved management practices, e.g., conservation agriculture (see above) or agroforestry, with 24 additional economic, ecosystem services, and carbon benefits. Sustainable intensification, by 25 improving nutrient-, water- and other input-use-efficiency, not only helps to close yield gaps and 26 contribute to food security (Garnett et al. 2013), but also reduces the loss of such production inputs 27 and associated emissions (Sapkota et al. 2017c; Wollenberg et al. 2016). Closing yield gaps is a way 28 to become more efficient in use of land per unit production. Currently, most regions in Africa and 29 South Asia have attained less than 40% of their potential crop production (Pradhan et al. 2015). 30 Integrated farming systems (e.g., mixed crop-livestock, crop-aquaculture) are strategies to produce 31 more products per unit land, which in regard to food security, becomes highly relevant.

- 32 Sustainable intensification acknowledges that enhanced productivity needs to be accompanied by 33 maintenance of other ecosystem services and enhanced resilience to shocks (Vanlauwe et al. 2014). SI 34 in intensively farmed areas may require a reduction in production in favour of increasing 35 sustainability in the broad sense (Buckwell et al. 2014) (see Cross-Chapter Box 6: Agricultural 36 Intensification). Hence, moving towards sustainability may imply lower yield growth rates than those 37 maximally attainable in such situations. For areas that contain valuable natural ecosystems, such as 38 the primary forest in the Congo basin, intensification of agriculture is one of the pillars of the strategy 39 to conserve forest (Vanlauwe et al. 2014). Intensification in agriculture is recognised as one of the 40 pathways to meet food security and climate change adaptation and mitigation goals (Sapkota et al. 41 2017c).
- However, SI does not always confer co-benefits in terms of food security and climate change adaption/mitigation. For example, in the case of Vietnam, intensified production of rice and pigs reduced GHG emissions in the short term through land sparing, but after two decades, the emissions associated with higher inputs were likely to outweigh the savings from land sparing (Thu Thuy et al. 2009). Intensification needs to be sustainable in all components of food system by curbing agricultural

sprawl, rebuilding soils, restoring degraded lands, reducing agricultural pollution, increasing water
use efficiency, and decreasing the use of external inputs (Cook et al, 2015).

A study conducted by Palm et al. (2010) in sub-Saharan Africa, reported that at low population densities and high land availability, food security and climate mitigation goals can be met with intensification scenarios, resulting in surplus crop area for reforestation. In contrast, for high population density and small farm sizes, attaining food security and reducing GHG emissions require use of more mineral fertilisers to make land available for reforestation. However, some forms of intensification in drylands can increase rather than reduce vulnerability due to adverse effects such as environmental degradation and increased social inequity (Robinson et al. 2015).

10 Sustainable intensification has been critiqued for considering food security only from the supply side. whereas global food security requires attention to all aspects of food system, including access, 11 utilisation, and stability (Godfray 2015). Further, adoption of high-input forms of agriculture under 12 the guise of simultaneously improving yields and environmental performance will attract more 13 14 investment leading to higher rate of adoption but with the environmental component of SI quickly 15 abandoned (Godfray 2015). Where adopted, SI needs to engage with the sustainable development 16 agenda to (i) identify SI agricultural practices that strengthen rural communities, improve smallholder 17 livelihoods and employment, and avoid negative social and cultural impacts, including loss of land 18 tenure and forced migration; (ii) invest in the social, financial, natural, and physical capital needed to 19 facilitate SI implementation; and (iii) develop mechanisms to pay poor farmers for undertaking 20 sustainability measures (e.g., GHG emissions mitigation or biodiversity protection) that may carry economic costs (Garnett et al. 2013). 21

- In summary, integrated agricultural systems and practices can enhance food system resilience to climate change and reduce GHG emissions, while helping to achieve sustainability (*high confidence*).
- 24

25 Cross-Chapter Box 6: Agricultural intensification: land sparing, land 26 sharing and sustainability

Eamon Haughey (Ireland), Tim Benton (United Kingdom), Annette Cowie (Australia), LennartOlsson (Sweden), Pete Smith (United Kingdom)

29 Introduction

30 The projected demand for more food, fuel and fibre for a growing human population necessitates intensification of current land use to avoid conversion of additional land to agriculture and potentially 31 32 allow the sparing of land to provide other ecosystem services, including carbon sequestration, 33 production of biomass for energy, and the protection of biodiversity (Benton et al. 2018; Garnett et al. 34 2013). Land use intensity may be defined in terms of three components; (i) intensity of system inputs 35 (land/soil, capital, labour, knowledge, nutrients and other chemicals), (ii) intensity of system outputs (yield per unit land area or per specific input) and (iii) the impacts of land use on ecosystem services 36 such as changes in soil carbon or biodiversity (Erb et al. 2013). Intensified land use can lead to 37 38 ecological damage as well as degradation of soil resulting in a loss of function which underpins many 39 ecosystem services (Wilhelm and Smith 2018); (Smith et al. 2016). Therefore, there is a risk that 40 increased agricultural intensification could deliver short-term production goals at the expense of future productive potential, jeopardising long term food security (Tilman et al. 2011). 41

42 Agroecosystems which maintain or improve the natural and human capital and services they provide

- 43 may be defined as sustainable systems, while those which deplete these assets as unsustainable (Pretty
- 44 and Bharucha 2014). Producing more food, fuel and fibre without the conversion of additional non-
- 45 agricultural land while simultaneously reducing environmental impacts requires what has been termed

sustainable intensification (Godfray et al. 2010; FAO 2011e); see glossary and Cross-Chapter Box 6, 1 2 Figure 1). Sustainable intensification (SI) may be achieved through a wide variety of means; from 3 improved nutrient and water use efficiency via plant and animal breeding programs, to the 4 implementation of integrated soil fertility and pest management practices, as well as by smarter land 5 use allocation at a larger spatial scale: for example, matching land use to the context and specific capabilities of the land (Benton et al. 2018). However, implementation of SI is broader than simply 6 7 increasing the technical efficiency of agriculture ("doing more with less"); it sometimes may require a 8 reduction of yields to raise sustainability, and successful implementation can be dependent on place 9 and scale. (Pretty et al. 2018), following (Hill 1985), highlights three elements to SI: (i) increasing 10 efficiency, (ii) substitution of less beneficial or efficient practices for better ones, and (iii) system 11 redesign to adopt new practices and farming systems (see Cross-Chapter Box 6, Table 1).

12 Under a land sparing strategy, intensification of land use in some areas, generating higher productivity 13 per unit area of land, can allow other land to provide other ecosystem services such as increased 14 carbon sequestration and the conservation of natural ecosystems and biodiversity (Balmford et al. 2018; Strassburg et al. 2014). Conversely under a land sharing strategy less, or no, land is set aside, 15 16 but lower levels of intensification are applied to agricultural land, providing a combination of 17 provisioning and other functions such as biodiversity conservation from the same land (Green et al. 18 2005). The two approaches are not mutually exclusive and the suitability of their application is 19 generally system-, scale- and/or location specific (Fischer et al. 2014). One crucial issue for the 20 success of a land sparing strategy is that spared land is protected from further conversion: as the 21 profits from the intensively managed land increase, there is an incentive for conversion of additional 22 land for production (Byerlee et al. 2014). Furthermore, it is implicit that there are limits to the SI of 23 land at a local and also planetary boundary level (Rockström et al. 2009). These may relate to the 24 "health" of soil, the presence of supporting services, such as pollination, local limits to water 25 availability, or limits on air quality. This implies that it may not be possible to meet demand 26 "sustainably" if demand exceeds local and global limits. There are no single global solutions to these 27 challenges and specific in situ responses for different farming systems and locations are required. 28 Bajželj et al. (2014) showed that implementation of SI, primarily through yield gap closure, had better 29 environmental outcomes compared with business as usual trajectories. However, SI alone will not be 30 able to deliver the necessary environmental outcomes from the food system – dietary change and reduced food waste are also required (Springmann et al. 2018a; Baiželi et al. 2014). 31

32

33

Cross-Chapter Box 6, Table 1 Approaches to sustainable intensification of agriculture (Pretty et al. 2018; Hill 1985)

Approach	Sub-category	Examples/notes
Improving	Precision agriculture	High and low-technology options to optimise resource use.
efficiency	Genetic improvements	Improved resource use efficiency through crop or livestock breeding.
	Irrigation technology	Increase production in areas currently limited by precipitation
		(sustainable water supply required).
	Organisational scale-up	Increasing farm organisational scale (e.g. co-operative schemes) can
		increase efficiency via facilitation of mechanisation and precision techniques.
Substitution	Green fertiliser	Replacing chemical fertiliser with green manures, compost
		(including vermicompost), biosolids and digestate (by product of
		anaerobic digestion) to maintain and improve soil fertility.
	Biological control	Pest control through encouraging natural predators.
	Alternative crops	Replacement of annual with perennial crops reducing the need for
		soil disturbance and reducing erosion.
	Premium products	Increase farm-level income for less output by producing a premium product.
System	System diversification	Implementation of alternative farming systems: organic, agroforestry
redesign		and intercropping (including the use of legumes).
	Pest management	Implementing integrated pest and weed management to reduce the
		quantities of inputs required.
	Nutrient management	Implementing integrated nutrient management by using crop and soil
		specific nutrient management – guided by soil testing.
	Knowledge transfer	Using knowledge sharing and technology platforms to accelerate the uptake of good agricultural practices.

1 2

Improved efficiency – example of precision agriculture

Precision farming usually refers to optimising production in fields through site-specific choices of crop varieties, agrochemical application, precise water management (e.g. in given areas or threshold moistures) and management of crops at a small scale (or livestock as individuals) (Hedley 2015).
Precision agriculture has the potential to achieve higher yields in a more efficient and sustainable manner compared with traditional low-precision methods.

8 *Precision agriculture*

9 Precision agriculture is a technologically advanced approach that uses continual monitoring of crop and livestock performance to actively inform management practices. Precise monitoring of crop 10 performance over the course of the growing season will enable farmers to economise on their inputs 11 12 in terms of water, nutrients and pest management. Therefore, it can contribute to both the food security (by maintaining yields), sustainability (by reducing unnecessary inputs) and land sparing 13 14 goals associated with SI. The site-specific management of weeds allows a more efficient application of herbicide to specific weed patches within crops (Jensen et al. 2012). Such precision weed control 15 16 has resulted in herbicide savings of 19 - 22% for winter oilseed rape, 46 - 57% for sugar beet and 60 17 -77% for winter wheat production (Gutjahr and Gerhards 2010). The use of on-farm sensors for real 18 time management of crop and livestock performance can enhance farm efficiency (Ageel-Ur-Rehman et al. 2014). Mapping soil nutrition status can allow for more targeted and therefore effective nutrient 19 20 management practices (Hedley 2015). Using wireless sensors to monitor environmental conditions 21 such as soil moisture, has the potential to allow more efficient crop irrigation (Srbinovska et al. 2015). 22 Controlled traffic farming, where farm machinery is confined to permanent tracks, using automatic 23 steering and satellite guidance, increases yields by minimising soil compaction. However, barriers to 24 the uptake of many of these high-tech precision agriculture technologies remain. In what is described 25 as the 'implementation problem', despite the potential to collect vast quantities of data on crop or livestock performance, applying these data to inform management decisions remains a challenge 26 27 (Lindblom et al. 2017).

Chapter 5

1 *Low-tech precision agriculture*

2 The principle of precision agriculture can be applied equally to low capital-input farming, in the form of low-tech precision agriculture (Conway 2013). The principle is the same but instead of adopting 3 4 capital-heavy equipment (such as sensor technology connected to the 'internet of things', or large 5 machinery and expensive inputs), farmers use knowledge and experience and innovative approaches 6 often re-purposed, such as a bottle cap as a fertiliser measure for each plant, applied by hand (Mondal 7 and Basu 2009). This type of precision agriculture is particularly relevant to small-scale farming in 8 the global South, where capital investment is major limiting factor. For example, the application of a 9 simple seed priming technique resulted in a 20 to 30% increase in yields of pearl millet and sorghum 10 in semi-arid West Africa (Aune et al. 2017). Low-tech precision agriculture has the potential to increase the economic return per unit land area while also creating new employment opportunities. 11



13 14

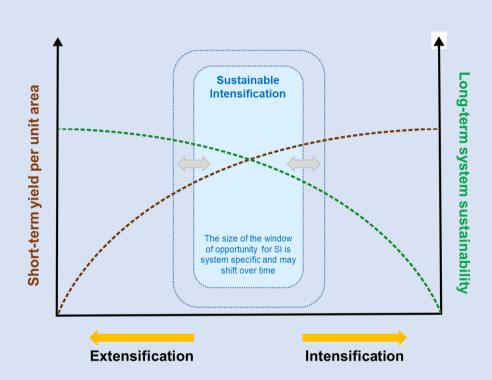
15

16

17

18 19

20



Cross-Chapter Box 6, Figure 1 There is a need to balance increasing demands for food, fuel and fibre with long-term sustainability of land use. Sustainable intensification can, in theory, offer a window of opportunity for the intensification of land use without causing degradation. This potentially allows the sparing of land to provide other ecosystem services, including carbon sequestration and the protection of biodiversity. However, the potential for SI is system specific and may change through time (indicated by grey arrows). Current practice may already be outside of this window and be unsustainable in terms of negative impacts on the long-term sustainability of the system

21 Sustainable intensification through farming system redesign

SI requires equal weight to be placed on the sustainability and intensification components (Benton
 2016; Garnett et al. 2013), Cross-Chapter Box 6, Figure 1 outlines the trade-offs which SI necessitates
 between the intensity of land use against long-term sustainability. One approach to this challenge is
 through farming system redesign including increased diversification.

26 Diversification of intensively managed systems

Incorporating higher levels of plant diversity in agroecosystems can improve the sustainability of farming systems (Isbell et al. 2017). Where intensive land use has led to land degradation more diverse land use systems such as intercropping can provide a more sustainable land use option with 1 co-benefits for food security, adaptation and mitigation objectives. For example, in temperate regions, 2 highly productive agricultural grasslands used to produce meat and dairy products are characterised 3 by monoculture pastures with high agrochemical inputs. Multi-species grasslands may provide a route 4 to SI, as even a modest increase in species richness in intensively managed grasslands can result in 5 higher forage yields without increased inputs, such as chemical fertiliser (Finn et al. 2013; Sanderson 6 et al. 2013; Tilman et al. 2011). Recent evidence also indicates multispecies grasslands have greater 7 resilience to drought, indicating co-benefits for adaptation (Hofer et al. 2016; Haughey et al. 2018).

8 *Diversification of production systems*

9 Agroforestry systems (see glossary) can promote regional food security and provide many additional ecosystem services when compared with monoculture crop systems. Co-benefits for mitigation and 10 adaptation include increased carbon sequestration in soils and biomass, improved water and nutrient 11 use efficiency and the creation of favourable micro-climates (Waldron et al. 2017). Silvopasture 12 systems, which combine grazing of livestock and forestry, are particularly useful in reducing land 13 14 degradation where the risk of soil erosion is high (Murgueitio et al. 2011). Crop and livestock systems 15 can also be combined to provide multiple services. Perennial wheat derivatives produced both high 16 quality forage and substantial volumes of cereal grains (Newell and Hayes 2017), and show promise 17 for integrating cereal and livestock production while sequestering soil carbon (Ryan et al. 2018). A 18 key feature of diverse production systems is the provision of multiple income streams for farming 19 households, providing much needed economic resilience in the face of fluctuation of crop yields and 20 prices.

21 Landscape Approaches

22 The land sparing and land sharing approaches which may be used to implement SI are inherently 23 "landscape approaches" (e.g., (Hodgson et al. 2010)). While the term landscape is by no means 24 precise (Englund et al. 2017), landscape approaches, focused for example at catchment scale, are 25 generally agreed to be the best way to tackle competing demands for land (e.g. Saver et al. 2013), and 26 are the appropriate scale at which to focus the implementation of sustainable intensification. The 27 landscape approach allots land to various uses - cropping, intensive and extensive grazing, forestry, 28 mining, conservation, recreation, urban, industry, infrastructure – through a planning process that 29 seeks to balance conservation and production objectives. With respect to SI, a landscape approach is 30 pertinent to achieving potential benefits for biodiversity conservation, ensuring that land "spared" through SI remains protected, and that adverse impacts of agriculture on conservation land are 31 32 minimised. Depending on the land governance mechanisms applied in the jurisdiction, different approaches will be appropriate/required. However, benefits are only assured if land use restrictions 33 34 are devised and enforced.

35 Summary

Intensification needs to be achieved sustainably, necessitating a balance between productivity today and future potential (*high agreement, medium evidence*). Improving efficiency of agriculture systems can increase production per unit of land through greater resource use efficiency. To achieve SI some intensively managed agricultural systems may have to be diversified as they cannot be further intensified without land degradation. A combination of land sparing and sharing options can be utilised to achieve SI – their application is most likely to succeed if applied using a landscape approach.

43

44 **5.6.5 Role of urban agriculture**

45 Cities are an important actor in the food system in regard to both demand for food for urban dwellers 46 and production of food in urban and peri-urban areas (see also cross-chapter box 4: Climate Change 1 and Urbanisation in Chapter 2). Both the demand side and supply side roles are important relative to

2 climate change mitigation and adaptation strategies. Urban areas are home to more than half of the 3 world's population, and a minimal proportion of the production; thus, they are important drivers for the development of the complex food systems in place today, in regard to supply chains and dietary 4 5 preferences.

6 The increasing separation of urban and rural populations with regard to territory and culture is one of 7 the factors favouring the nutrition transition towards urban diets (Weber and Matthews 2008; Neira et al. 2016). These are primarily based on a high diversity of food products, independent of season and 8 9 local production, and on the extension of the distances that food travels between production and consumption The transition of traditional diets to more homogeneous diets has also become tied to 10 11 consumption of animal protein, which has increased GHG emissions globally (see also Section 5.4.6).

- 12 Cities are becoming key actors in developing strategies of mitigation to climate change, in their food procurement and in sustainable urban food policies alike (McPhearson et al. 2018). These are being 13 14 developed by big and medium-sized cities in the world, often integrated within climate change 15 policies (Moragues et al. 2013; Calori and Magarini 2015). A review conducted of 100 cities across the world shows that urban food consumption is one of the largest sources of urban material flows, 16 17 urban carbon footprint, and land footprint (Goldstein et al. 2017). Additionally, the urban poor have 18 limited capacity to adapt to climate-related impacts, which place their food security at risk under
- 19 climate change (Dubbeling and de Zeeuw 2011).

20 Urban and peri-urban areas. In 2010, around 14% of the global population was nourished by food 21 grown in urban and peri-urban areas (Kriewald et al.). A review study on sub-Saharan Africa shows 22 that urban and peri-urban agriculture contributes to climate change adaptation and mitigation (Lwasa 23 et al. 2014, 2015). Urban and peri-urban agriculture reduces food carbon footprint by avoiding long 24 distance food transport and limits GHG emissions by recycling organic waste and wastewater that would otherwise releases methane from landfill and dumping sites (Lwasa et al. 2014). Urban and 25 26 peri-urban agriculture also contributes in adapting to climate change including extreme events, by 27 reducing urban heat island effect, increasing water infiltration and slowing down run-offs to prevent 28 flooding, etc. (Lwasa et al. 2014, 2015; Kumar et al. 2017a). For example, a scenario analysis shows 29 that urban gardens reduce the surface temperature up to 10°C in comparison to the temperature 30 without vegetation (Tsilini et al. 2015). Urban agriculture can also improve biodiversity and 31 strengthen associated ecosystem services (Lin et al. 2015).

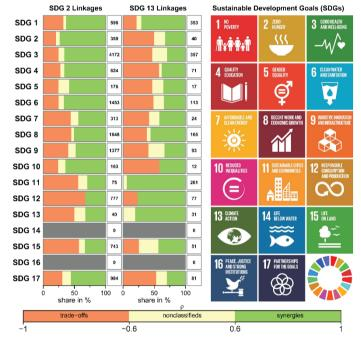
32 Urban and peri-urban agriculture is exposed to climate risks and urban growth that may undermine its long-term potential to address urban food security (Padgham et al. 2015). Therefore, there is a need to 33 34 better understand the impact of urban sprawl on peri-urban agriculture; the contribution of urban and peri-urban agriculture to food self-sufficiency of cities; the risks posed by pollutants from urban areas 35 36 to agriculture and vice-versa; the global and regional extent of urban agriculture; and the role that 37 urban agriculture could play in climate resilience and abating malnutrition (Mok et al. 2014; Hamilton 38 et al. 2014). Globally, urban sprawl is projected to consume 1.8-2.4% and 5% of the current cultivated land by 2030 and 2050 respectively, leading to crop calorie loss of 3-4% and 6-7%, 39 40 respectively (Pradhan et al. 2014; Bren d'Amour et al. 2017). Kriewald et al. shows that the urban growth has the largest impacts in most of the sub-continents (e.g., Western, Middle, and Eastern 41 42 Africa) while climate change will mostly reduce potential of urban and peri-urban agriculture in Southern Europe and Northern Africa. 43

44 In summary, urban and peri-urban agriculture can contribute to improving urban food security, 45 reducing greenhouse gas emissions, and adapting to climate change impacts (robust evidence, medium 46 agreement).

47

1 **5.6.6** Links to the Sustainable Development Goals

- 2 In 2015, the Sustainable Development Goals (SDGs) and the Paris Agreement were two global major
- 3 international policies adopted by all countries to guide the world to overall sustainability, within the
- 4 2030 Sustainable Development Agenda and UNFCCC processes respectively. The 2030 Sustainable
- 5 Development agenda includes 17 goals and 169 targets, including zero hunger, sustainable agriculture
- 6 and climate action (United Nations 2015).
- 7 This section focuses on intra- and inter-linkages of SDG 2 and SDG 13 based on the official SDG
- 8 indicators (Figure 5.16), showing the current conditions (see (Roy et al. 2018) and Chapter 7 for
- 9 further discussion). The second goal (Zero Hunger SDG 2) aims to end hunger and all forms of
- 10 malnutrition by 2030 and commits to universal access to safe, nutritious and sufficient food at all
- 11 times of the year. SDG 13 (Climate Action) calls for urgent action to combat climate change and its
- 12 impacts. Integrating the SDGs into the global food system can provide opportunities for mitigation
- 13 and adaptation and enhancement of food security.



14

15 Figure 5.16. Intra and inter-linkages for SDG2 (Zero hunger) and SDG13 (Climate action) at the global 16 level using the official indicators of Sustainable Development Goals that consists data for 122 indicators 17 for a total of 227 countries between the years 1983 and 2016 (United Nations Statistics Division 2016) and 18 applying a statistical approach (Pradhan et al. 2017). Pradhan et al. (2017) defined synergy and trade-offs 19 as significant positive ($\rho > 0.6$, red bar) and negative ($\rho < -0.6$, green bar) spearman correlation between 20 SDG indicators, respectively. The ρ between 0.6 and -0.6 is considered as nonclassifieds (vellowbar). The 21 correlation between unique pairs of indicator time-series is carried based on country data, e.g., betweem 22 "prevalence of undernourishment" (an indicator for SDG 2.1) and "maternalmortality ratio" (an 23 indicator for SDG 3.1). The data pairs can belong to the same goal or to two distinct goals. At the global 24 level, intra-linkages of SDGs are quantified by the percentage of synergies, trade-offs, and nonclassifieds 25 of indicator pairs belonging to the same SDG (here, SDG 2 and SDG13) for all the countries. Similarly, 26 SDG interlinkages are estimated by the percentage of synergies, trade-offs, and nonclassifieds between 27 indicator pairs that fall into two distinct goals for all the countries. The grey bar shows insufficient data 28 for analysis. The number of data pair used for the analysis is presented in the grey box.

Ensuring food security (SDG 2) shows positive relations (synergies) with most goals (Pradhan et al. 2017; International Council for Science (ICSU) 2017), but has trade-offs with SDG 12 (*Responsible Consumption and Production*) and SDG 15 (*Life on Land*) under current development paradigms

(Pradhan et al. 2017). Sustainable transformation of traditional consumption and production 1 2 approaches can overcome these trade-offs based on several innovative methods (Shove et al. 2012). 3 For example, sustainable intensification and reduction of food waste can minimise the observed 4 negative relations between SDG 2 and other goals (Obersteiner et al. 2016) (see also Cross-Chapter 5 Box 6 and Section 5.5.2). Achieving the target 12.3 of SDG 12 (Responsible Consumption and Production) "by 2030, to halve per capita global food waste at the retail and consumer levels and 6 7 reduce food losses along production and supply chains, including post-harvest losses" will contribute 8 to climate change mitigation.

9 Doubling productivity of smallholder farmers and halving food loss and waste by 2030 are targets of 10 SDG 2 and SDG 12, respectively (United Nations Statistics Division 2016). Agroforestry that 11 promotes biodiversity and sustainable land management also contributes to food security (Montagnini 12 and Metzel 2017). Land restoration and protection (SDG 15) can increase crop productivity (SDG 2) 13 (Wolff et al. 2018). Similarly, efficient irrigation practices can reduce water demand for agriculture 14 that could improve health of the freshwater ecosystem (SDG 6 and SDG 15) without reducing food 15 production (Jägermeyr et al. 2017).

16 Climate action (SDG 13) shows negative relations (trade-offs) with most goals and antagonistic to the 17 2030 development agenda under the current development paradigm (Figure 5.16) (Lusseau and 18 Mancini 2019; Pradhan 2019). The targets for SDG 13 have a high focus on climate change 19 adaptation and the data for the SDG 13 indicators are limitedly available. SDG 13 shares two 20 indicators with SDG 1 and SDG 11 (United Nations 2017) and therefore, has mainly positive linkages 21 with these two goals. Trade-offs was observed between SDG 2 and SDG 13 for around 50% of the 22 case (Pradhan et al. 2017).

Transformation from current development paradigms and breaking of these lock-in effects can protect climate and achieve food security in future. Sustainable agriculture practices can provide climate change adaptation and mitigation synergies, linking SDG 2 and SDG 13 more positively (International Council for Science (ICSU) 2017). IPCC highlights that most of the current observed trade-offs between SDG 13 and other SDGs can be converted into synergies based on various mitigation options that can be deployed to limit the global warming well below 1.5°C (IPCC 2018b).

In summary, there are fundamental synergies that can facilitate the joint implementation of strategies to achieve SDGs and climate action, with particular reference to those climate response strategies related to both supply side (production and supply chains) and demand side (consumption and dietary choices) described in this chapter (*high agreement and medium evidence*).

33

34 **5.7 Enabling conditions and knowledge gaps**

To achieve mitigation and adaptation to climate change in food systems, enabling conditions are needed to scale up the adoption of effective strategies (such as those described in Sections 5.3 to 5.6 and Chapter 6). These enabling conditions include multi-level governance and multi-sector institutions (Supplementary Material Section SM5.7) and multiple policy pathways (Section 5.7.1, 5.7.2). In this regard, the subnational level is gaining relevance both in food systems and climate change. Just Transitions are needed to address both climate change and food security (Section 5.7.3). Mobilisation of knowledge, education, and capacity will be required (Section 5.7.4) to fill knowledge

42 gaps (Section 5.7.5).

Effective governance of food systems and climate change requires the establishment of institutions responsible for coordinating among multiple sectors (education, agriculture, environment, welfare, consumption, economic, health), levels (local, regional, national, global) and actors (governments, CSO, public sector, private sector, international bodies). Positive outcomes will be enegenderd by participation, learning, flexibility, and cooperation. See Supplementary Material Section SM5.7 for
 further discussion.

3

4 5.7.1 Enabling policy environments

5 The scope for responses to make sustainable land use inclusive of climate change mitigation and 6 adaptation, and the policies to implement them, are covered in detail in Chapters 6 and 7. Here we 7 highlight some of the major policy areas that have shaped the food system, and might be able to shape 8 responses in future. Although two families of policy – agriculture and trade – have been instrumental 9 in shaping the food system in the past (and potentially have led to conditions that increase climate 10 vulnerability) (Benton and Bailey 2019), a much wider family of policy instruments can be deployed 11 to reconfigure the food system to deliver healthy diets in a sustainable way.

12

13 5.7.1.1 Agriculture and trade policy

Agriculture. The thrust of agricultural policies over the last 50 years has been to increase productivity, even if at the expense of environmental sustainability (Benton and Bailey 2019). For example, in 2007-9 46% of OECD support for agriculture was based on measures of output (price support or payments based on yields), 37% of support was based on the current or historical area planted, herd size (or correlated measures of the notional costs of farming), and 13% was payments linked to input prices. In a similar vein, non-OECD countries have promoted productivity growth for their agricultural sectors.

21 Trade. Along with agricultural policy to grow productivity, the development of frameworks to liberalise trade (such as the General Agreement on Tariffs and Trade (GATT) Uruguay Round, now 22 23 incorporated into the World Trade Organisation) have been essential in stimulating the growth of a globalised food system. Almost every country has a reliance on trade to fulfil some or all of its local 24 25 food needs, and trade networks have grown to be highly complex (Puma et al. 2015; MacDonald et al. 26 2015; Fader et al. 2013; Ercsey-Ravasz et al. 2012). This is because many countries lack the capacity 27 to produce sufficient food due to climatic conditions, soil quality, water constraints, and availability of 28 farmland (FAO 2015b). In a world of liberalised trade, using comparative advantage to maximise 29 production in high-yielding commodities, exporting excess production, and importing supplies of 30 other goods supports economic growth.

31 City states as well as many small island states, do not have adequate farmland to feed their 32 populations, while sub-Saharan African countries are projected experience high population growth as 33 well as to be negatively impacted by climate change, and thus will likely find it difficult to produce all 34 of their own food supplies (Agarwal et al. 2002). One study estimates that some 66 countries are 35 currently incapable of being self-sufficient in food (Pradhan et al. 2014). Estimates of the proportion of people relying on trade for basic food security vary from ~16% to ~22% (Fader et al. 2013; 36 37 Pradhan et al. 2014), with this figure rising to between 1.5 and 6 billion people by 2050, depending on 38 dietary shifts, agricultural gains, and climate impacts (Pradhan et al. 2014).

Global trade is therefore essential for achieving food and nutrition security under climate change because it provides a mechanism for enhancing the efficiency of supply chains, reducing the vulnerability of food availability to changes in local weather, and moving production from areas of surplus to areas of deficit (FAO 2018d). However, the benefits of trade will only be realised if trade is managed in ways that maximise broadened access to new markets while minimising the risks of increased exposure to international competition and market volatility (Challinor et al. 2018; Brown et al. 2017b). 1 As described in Section 5.8.1, trade acts to buffer exposure to climate risks when the market works

well. Under certain conditions – such as shocks, or the perception of a shock, coupled with a lack of
food stocks or lack of transparency about stocks (Challinor et al. 2018; Marchand et al. 2016) – the
market can fail and trade can expose countries to food price shocks

4 market can fail and trade can expose countries to food price shocks.

5 Furthermore, Clapp (2016) showed that trade, often supported by high levels of subsidy support to 6 agriculture in some countries, can depress world prices and reduce incomes for other agricultural 7 exporters. Lower food prices that result from subsidy support may benefit urban consumers in 8 importing countries, but at the same time they may hurt farmers' incomes in those same countries. The 9 outmigration of smallholder farmers from the agriculture sector across the Global South is significantly attributed to these trade patterns of cheap food imports (Wittman 2011; McMichael 10 11 2014; Akram-Lodhi and others 2013). Food production and trade cartels, as well as financial speculation on food futures markets, affect low-income market-dependent populations. 12

13 Food sovereignty is a framing developed to conceptualise these issues (Reuter 2015). They directly relate to the ability of local communities and nations to build their food systems, based among other 14 15 aspects, on diversified crops and indigenous and local knowledge. If a country enters international markets by growing more commodity crops and reducing local crop varieties, it may get economic 16 17 benefits, but may also expose itself to climate risks and food insecurity by increasing reliance on 18 trade, which may be increasingly disrupted by climate risks. These include a local lack of resilience 19 from reduced diversity of products, but also exposure to food price spikes, which can become 20 amplified by market mechanisms such as speculation.

In summary, countries must determine the balance between locally produced vs imported food (and feed) such that it both minimises climate risks and ensures sustainable food security. There is *medium*

23 *evidence* that trade has positive benefits but also creates exposure to risks (Section 5.3).

24

25 5.7.1.2 Scope for expanded policies

There are a range of ways that policy can intervene to stimulate change in the food system – through agriculture, research and development, food standards, manufacture and storage, changing the food environment and access to food, changing practices to encourage or discourage trade (Table 5.6). Novel incentives can stimulate the market, for example, through reduction in waste or changes in diets to gain benefits from a health or sustainability direction. Different contexts with different needs will require different set of policies at local, regional and national levels. See Supplementary Material Section SM5.7 for further discussion on expanded policies.

33

34Table 5.6 Potential policy "families" for food-related adaptation and mitigation of climate change. The35column "scale" refers to scale of implementation: International (I), national (N), sub-national-regional

(R), and local (L).

36

Family	Sub-family	Scale	Interventions	Examples
Supply- side efficiency	Increasing agricultural efficiency and yields	I, N	Agricultural R&D	Investment in research, innovation, knowledge exchange, e.g., on genetics, yield gaps, resilience
		I, N	Supporting precision agriculture	Agricultural engineering, robotics, big data, remote sensing, inputs
		I, N	Sustainable intensification	Soils, nutrients, capital, labour (see

			projects	Cross-Chapter Box 6)
		N, R	Improving farmer training and knowledge sharing	Extension services, online access, field schools, farmer-to-farmer networks (CABI 2019)
	Land use planning	N, R, L	Land use planning for ecosystem services (remote sensing, indigenous and local knowledge	Zoning, protected area networks, multifunctional landscapes, "land sparing" (see Cross-Chapter Box 6; Benton et al. 2018; Jones et al. 2013)
		N, R, L	Conservation agriculture programs	Soil and water erosion control, soil quality improvement (Conservation Evidence 2019)
		N	Payment for ecosystem services	Incentives for farmers/landowners to choose lower-profit but environmentally benign resource use, e.g., Los Negros Valley in Bolivia (Ezzine-de-Blas et al. 2016)
	Market approaches	I, N	Mandated carbon cost reporting in supply chains; public/private incentivised insurance products	Carbon and natural capital accounts (CDP 2019), crop insurance (Müller et al. 2017a)
	Trade	Ι	Liberalising trade flows; green trade	Reduction in GHG emissions from supply chains (Neumayer 2001)
Raising profitabili ty and quality	Stimulating markets for premium goods	N, R	Sustainable farming standards, agroecology projects, local food movements	Regional policy development, public procurement of sustainable food (Mairie de Paris 2015)
Modifying demand	Reducing food waste	I, N, L	Regulations, taxes	'Pay-As-You-Throw (PAYT)' schemes; EU Landfill Directives; Japan Food Waste Recycling Law 2008; South Africa Draft Waste Classification and Management Regulations 2010 (Chalak et al. 2016)
		I, N, L	Awareness campaigns, education	FAO Global Initiative on Food Loss and Waste Reduction (FAO 2019b)
		I, N	Funding for reducing food waste	Research and investment for shelf life, processing, packaging, cold storage (MOFPI 2019)
		I, N, L	Circular economy using waste as inputs	Biofuels, distribution of excess food to charities (Baglioni et al. 2017)
	Reducing consumptio	I, N, L	Carbon pricing for selected food commodities	Food prices reflective of GHG gas emissions throughout production and

n of carbon- intensive food			supply chain (Springmann et al. 2017; Hasegawa et al. 2018)
	I, N, L	Changing food choice through education	Nutritional and portion-size labelling, 'nudge' strategies (positive reinforcement, indirect suggestion) (Arno and Thomas 2016)
	I, N, L	Changing food choices through money transfers	Unconditional cash transfers; e- vouchers exchanged for set quantity or value of specific, pre-selected goods (Fenn 2018)
	N, L	Changing food environments through planning	Farmers markets, community food production, addressing 'food deserts' (Ross et al. 2014)
Combining carbon and health objectives	I, N, L	Changing subsidies, standards, regulations to healthier and more sustainably produced foods	USDA's "Smart Snacks for School" regulation mandating nutritional guidelines (USDA 2016) Incentivising production via subsidies (direct to producer based on output or indirect via subsidising inputs)
	N	Preventative vs curative public health care incentives	Health insurance cost reductions for healthy and sustainable diets
	I, N, L	Food system labelling	Organic certification, nutrition labels, blockchain ledgers (Chadwick 2017)
	N, L	Education and awareness campaigns	School curricula; public awareness campaigns
	N, L	Investment in disruptive technologies (e.g., cultured meat)	Tax breaks for R&D, industrial strategies (European Union 2018)
	N, L	Public procurement	For health: Public Procurement of Food for Health (Caldeira et al. 2017)
			For environment: Paris Sustainable Food Plan 2015-2020 Public Procurement Code (Mairie de Paris 2015)

1

2 In summary, although agriculture is often thought to be shaped predominantly by agriculture and trade

3 policies, there are over twenty families of policy areas that can shape agricultural production directly

4 or indirectly (through environmental regulations or through markets, including by shaping consumer

behaviour). Thus, delivering outcomes promoting climate change adaptation and mitigation can arise
 from policies across many departments, if suitably designed and aligned.

3

4 5.7.1.3 Health-related policies and cost savings

5 The co-benefits arising from mitigating climate change through changing dietary patterns, and thus 6 demand, have potentially important economic impacts (*high confidence*). The gross value added from 7 agriculture to the global economy (GVA) was USD 1.9tn (in 2013 (FAO 2015c)), from a global 8 agriculture economy (GDP) of USD 2.7tn (in 2016). In 2013, the FAO estimated an annual cost of 9 USD 3.5tn for malnutrition (FAO 2013a).

10 However, this is likely to be an underestimate of the economic health costs of current food systems for several reasons: (1) Lack of data - for example there is little robust data in the UK on the 11 prevalence of malnutrition in the general population (beyond estimates of obesity and surveys of 12 13 malnourishment of patients in hospital and care homes, from which estimates over 3 million people in 14 the UK are undernourished (BAPEN 2012)); (2) Lack of robust methodology to determine, for example, the exact relationship between overconsumption of poor diets, obesity and non-15 communicable diseases like diabetes, cardio-vascular disease, a range of cancers or Alzheimer's 16 17 disease (Pedditizi et al. 2016), (3) Unequal healthcare spending around the world.

18 In the US, the economic cost of diabetes, a disease strongly associated with obesity and affecting 19 about 23 million Americans, is estimated at USD 327bn in 2017 (American Diabetes Association 20 2018), with direct healthcare costs of USD 9,600 per person. By 2025, it is estimated that globally 21 there will be over 700 million people with diabetes (NCD-RisC 2016b), over 30 times the number in 22 the US. Even if a global average cost of diabetes per capita were a quarter of that in the US, the total 23 economic cost of diabetes would be approximately the same as global agricultural GDP. Finally, (4) 24 the role of agriculture in causing ill-health beyond dietary health, such as through degrading air 25 quality (e.g., (Paulot and Jacob 2014)).

Whilst data of the healthcare costs associated with the food system and diets are scattered and the proportion of costs directly attributable to diets and food consumption is uncertain, there is potential for more preventative healthcare systems to save significant costs that could incentivise agricultural business models to change what is grown, and how. The potential of moving towards more preventative healthcare is widely discussed in the health economics literature, particularly in order to reduce the life-style-related (including dietary-related) disease component in aging populations (e.g., (Bloom et al. 2015)).

33

34 5.7.1.4 Multiple policy pathways

As discussed in more detail in Chapters 6 and 7, there is a wide potential suite of interventions and policies that can potentially enhance the adaptation of food systems to climate change, as well as enhance the mitigation potential of food systems on climate change. There is an increasing number of studies that argue that the key to sustainable land management is not in land management practices but in the factors that determine the demand for products from land (such as food). Public health policy therefore has the potential to affect dietary choice and thus the demand for different amounts of, and types of, food.

42 Obersteiner et al. (2016) show that increasing the average price of food is an important policy lever 43 that, by reducing demand, reduces food waste, pressure on land and water, impacts on biodiversity 44 and through reducing emissions, mitigates climate change and potentially helps to achieve multiple 45 SDGs. Whilst such policy responses – such as a carbon tax applied to goods including food – has the 46 potential to be regressive, affecting the poor differentially (Frank et al. 2017; Hasegawa et al. 2018;

- Kehlbacher et al. 2016), and increasing food insecurity further development of social safety nets can 1
- 2 help to avoid the regressive nature (Hasegawa et al. 2018). Hasegawa et al. (2018) point out that such 3 safety nets for vulnerable populations could be funded from the revenues arising from a carbon tax.

4 The evidence suggests, as with SR1.5 (IPCC 2018a) and its multiple pathways to climate change 5 solutions, that there is no single solution that will address the problems of food and climate change, but instead there is a need to deploy many solutions simultaneously adapted to the needs and options 6 7 available in a given context. For example, Springmann et al. (2018a) indicate that maintaining the 8 food system within planetary boundaries at mid-century, including equitable climate, requires 9 increasing the production (and resilience) of agricultural outputs (i.e., closing yield gaps), reducing 10 waste, and changes in diets towards ones often described as flexitarian (low-meat dietary patterns that 11 are in line with available evidence on healthy eating). Such changes can have significant co-benefits 12 for public health, as well as facing significant challenges to ensure equity (in terms of affordability for

- 13 those in poverty).
- 14 Significant changes in the food system require them to be acceptable to the public ("public license").
- 15 or they will be rejected. Focus groups with members of the public around the world, on the issue of
- 16 changing diets, have shown that there is a general belief that the government plays a key role in 17 leading efforts for change in consumption patterns (Wellesley et al. 2015). If governments are not
- 18 leading on an issue, or indicating the need for it through leading public dialogue, it signals to their
- 19 citizens that the issue is unimportant or undeserving of concern

20 In summary, there is significant potential (high confidence) that, through aligning multiple policy 21 goals, multiple benefits can be realised that positively impact public health, mitigation and adaptation 22 (e.g. adoption of healthier diets, reduction in waste, reduction in environmental impact). These 23 benefits may not occur without the alignment across multiple policy areas (high confidence).

24

25 5.7.2 Enablers for changing markets and trade

26 "Demand" for food is not an exogenous variable to the food system but is shaped crucially by its 27 ability to produce, market, and supply food of different types and prices. These market dynamics can 28 be influenced by a variety of factors beyond consumer preferences (e.g., corporate power and 29 marketing, transparency, the food environment more generally), and the ability to reshape the market 30 can also depend on its internal resilience and/or external shocks (Challinor et al. 2018; Oliver et al. 31 2018)).

32

33 5.7.2.1 Capital markets

34 Two areas are often discussed in regard to role of capital markets in shaping the food system. First, 35 investment in disruptive technologies might stimulate climate-smart food systems (WEF/McKinsey & 36 Company 2018; Bailey and Wellesley 2017), including alternative proteins, such as laboratory or 37 "clean meat" (which has significant ability to impact on land use requirements) (Alexander et al. 2017) (See Section 5.5.1.6). An innovation environment through which disruptive technology can 38 39 emerge typically requires the support of public policy, whether in directly financing small and 40 emerging enterprises, or funding research and development via reducing tax burdens.

41 Second, widespread adoption of (and perhaps underpinned by regulation for) natural capital 42 accounting as well as financial accounting are needed. Investors can then be aware of the risk exposure of institutions, which can undermine sustainability through externalising costs onto the 43 44 environment. The prime example of this in the realm of climate change is the Carbon Disclosure 45 Project, with around 2500 companies voluntarily disclosing their carbon footprint, representing nearly 60% of the world's market capital (CDP 2018). 46

5 - 108

Subject to Copy-editing

1

2 5.7.2.2 Insurance and re-insurance

The insurance industry can incentivise actors' behaviour towards greater climate mitigation or adaptation, including building resilience. For example, Lloyd's of London analysed the implications of extreme weather for the insurance market, and conclude that the insurance industry needs to examine their exposure to risks through the food supply chain and develop innovative risk-sharing products can make an important contribution to resilience of the global food system (Lloyd 2015).

8 Many of these potential areas for enabling healthy and sustainable food systems are also knowledge 9 gaps, in that whilst the levers are widely known, their efficacy and the ability to scale-up, in any given 10 context, are poorly understood.

11

12 **5.7.3 Just transitions to sustainability**

13 Research is limited on how land use transitions would proceed from ruminant production to other 14 socio-ecological farming systems. Ruminants have been associated with humans since the early 15 development of agriculture, and the role of ruminants in many agricultural systems and smallholder 16 communities is substantial. Ruminant production systems have been adapted to a wide range of socioeconomic and environmental conditions in crop, forestry, and food processing settings (Čolović 17 et al. 2019), bioenergy production (de Souza et al. 2019), and food waste recycling (Westendorf 18 19 2000). Pasture cultivation in succession to crops is recognised as important to management of pest 20 and diseases cycles and to improve soil carbon stocks and soil quality (Carvalho and Dedieu 2014). 21 Grazing livestock is important as a reserve of food and economic stocks for some smallholders (Ouma 22 et al. 2003).

23 Possible land-use options for transitions away from livestock production in a range of systems include 24 (a) retain land but reduce investments to run a more extensive production system; (b) change land use 25 by adopting a different production activity; (c) abandon land (or part of the farm) to allow secondary 26 vegetation regrowth (Carvalho et al. 2019; Laue and Arima 2016); and (d) invest in afforestation or 27 reforestation (Baynes et al. 2017). The extensification option could lead to increases rather than 28 decreases in GHG emissions related to reduction in beef consumption. Large-scale abandonment, 29 afforestation, or reforestation would probably have more positive environmental outcomes, but could 30 result in economic and social issues that would require governmental subsidies to avoid decline and 31 migration in some regions (Henderson et al. 2018). Alternative economic use of land, such as 32 bioenergy production, could balance the negative socioeconomic impact of reducing beef output, 33 reduce the tax values needed to reduce consumption, and avoid extensification of ruminant production 34 systems (Wirsenius et al. 2011). However, the analysis of the transition of land use for ruminants to 35 other agricultural production systems is still a literature gap (Cross-Chapter Box 7: Bioenergy and 36 BECCS in mitigation scenarios, in Chapter 6).

Finally, it is important to recognise that, while energy alternatives produce the same function for the consumer, it is questionable that providing the same nutritional value through an optimised mix of dietary ingredients provides the same utility for humans. Food has a central role in human pleasure, socialisation, cultural identity, and health (Röös et al. 2017), including some of the most vulnerable groups, so just transitions and their costs need to be taken into account. Pilot projects are important to provide greater insights for large-scale policy design, implementation, and enforcement.

In summary, more research is needed on how land use transitions would proceed from ruminant
 production to other farming systems and affect the farmers and other food system actors involved.

- 45 There is *limited evidence* on what the decisions of farmers under lower beef demand would be.
- 46

1 5.7.4 Mobilising knowledge

2 Addressing climate change-related challenges and ensuring food security requires all types of knowledge (formal/non-formal, scientific/indigenous, women, youth, technological). Miles et al. 3 4 (2017) stated that a research and policy feedback that allows transitions to sustainable food systems 5 must have at first a whole system approach. Currently, in transmitting knowledge for food security 6 and land sustainability under climate change there are three major approaches: (1) public technology 7 transfer with demonstration (extension agents); (2) public and private advisory services (for 8 intensification techniques) and; (3) non-formal education with many different variants such as farmers 9 field schools, rural resource centers; facilitation extension where front-line agents primarily work as "knowledge brokers" in facilitating the teaching-learning process among all types of farmers 10 (including women and rural young people), or farmer-to-farmer, where farmers act themselves as 11 12 knowledge transfer and sharing actors through peer processes.

13

14 5.7.4.1 Indigenous and local knowledge

15 Recent discourse has a strong orientation towards scaling-up innovation and adoption by local farmers. However, autonomous adaptation, indigenous knowledge and local knowledge are both 16 17 important for agricultural adaptation (Biggs et al. 2013) (See Section 5.3). These involve the 18 promotion of farmer participation in governance structures, research, and the design of systems for the 19 generation and dissemination of knowledge and technology, so that farmers needs and knowledge can 20 be taken into consideration. Klenk et al. (2017) found that mobilisation of local knowledge can inform 21 adaptation decision-making and may facilitate greater flexibility in government-funded research. As 22 an example, rural innovation in terrace agriculture developed on the basis of a local coping 23 mechanism and adopted by peasant farmers in Latin America may serve as an adaptation option or 24 starting place for learning about climate change responses (Bocco and Napoletano 2017). Clemens et 25 al. (2015) found that an open dialogue platform enabled horizontal exchange of ideas and alliances for 26 social learning and knowledge-sharing in Vietnam. Improving local technologies in a participatory 27 manner, through on-farm experimentation, farmer-to-farmer exchange, consideration of women and 28 youths, is also relevant in mobilising knowledge and technologies.

29

30 5.7.4.2 Citizen science

Citizen science has been tested as a useful tool with potential for biodiversity conservation (Schmitz et al. 2015) and mobilising knowledge from society. In food systems, knowledge-holders (e.g., farmers and pastoralists) are trained to gather scientific data in order to promote conservation and resource management (Fulton et al. 2019) or to conserve and use traditional knowledge in developed countries relevant to climate change adaptation and mitigation through the use of ICT (Calvet-Mir et al. 2018).

37

38 5.7.4.3 Capacity building and education

Mobilis ing knowledge may also require significant efforts on capacity building and education to scale up food system responses to climate change. This may involve increasing the capacity of farmers to manage current climate risks and to mitigate and adapt in their local contexts, and of citizens and consumers to understand the links between food demand and climate change emissions and impacts, as well as policy makers to take a systemic view of the issues. Capacity building may also require institutional change. For example, alignment of policies towards sustainable and healthy food systems may require building institutional capacity across policy silos. As a tool for societal transformation, education is a powerful strategy to accelerate changes in the way we produce and consume food. Education refers to early learning and life-long acquisition of skills for higher awareness and actions for solving food system challenges (FAO 2005). Education also entails, vocational training, research and institutional strengthening (Hollinger 2015). Educational focus changes according to the supply side (e.g., crop selection, input resource management, yield improvement, and diversification) and the demand since (nutrition and dietary health implications).

7 Education on food loss and waste spans both the supply and demand sides.

8 In developing countries, extension learning such as Farmer Field Schools – also known as Rural 9 Resources Centers – are established to promote experiential learning on improved production and 10 food transformation (FAO 2016c). While in developed countries, mass education campaigns are rising 11 to reduce food waste, improved diets or acceptable food, and ultimately changes the structure of food 12 industries that is based on the large-scale food products (Heller 2019; UNCCD 2017).

13 The design of new education modules from primary to secondary to tertiary education could help 14 create new jobs in the realm of sustainability (e.g., certification programs). For example, one area 15 could be educating managers of recycling programs for food-efficient cities where food and organic waste are recycled to fertilisers (Jara-Samaniego et al. 2017). Research and education need to be 16 17 coordinated so that knowledge gaps can be filled and greater trust established in shifting behavior of 18 individuals from conventional options to more sustainable ones. Education campaigns can also 19 influence policy and legislation, and help to advance successful outcomes for climate change 20 mitigation and adaptation in regard to supply-side innovations, technologies, trade, and investment, 21 and demand-side evolution of food choices for health and sustainability, and greater gender equality 22 throughout the entire food system. (Heller 2019).

23

24 **5.7.5** Knowledge gaps and key research areas

Knowledge gaps around options and solutions and their (co-)benefits and trade-offs are increasingly
 important now that implementation of mitigation and adaptation measures is scaling up.

Research is needed on how a changing climate and interventions to respond to it will affect all aspects of food security, including access, utilisation and stability, not just availability. Knowledge gaps across all the food security pillars are one of the barriers hindering mitigation and adaptation to climate change in the food system and its capacity to deliver food security. The key areas for climate change, food systems, and food security research are enlisted below.

32

33 5.7.5.1 Impacts and adaptation

Climate Services (Food availability). Agriculture and food security is a priority area for the Global 34 35 Framework for Climate Services (GFCS) a program of the World Meteorological Organization 36 (WMO). The GFCS enables vulnerable sectors and populations to better manage climate variability 37 and adapt to climate change (Hansen et al. 2018). Global precipitation datasets and remote sensing technologies can be used to detect local to regional anomalies in precipitation as a tool for devising 38 39 early-warning systems for drought-related impacts, such as famine (Huntington et al. 2017). Crop 40 model improvements are needed for evapotranspiration to guide crop water management in future 41 climate (Cammarano et al. 2016).

42 *Crop and livestock genetics (Food availability, utilisation).* Advances in plant breeding are crucial for 43 enhancing food security under changing climate for a wide variety of crops including fruits and 44 vegetables as well as staples. Genetics improvement is needed in order to breed crops and livestock 45 that can both reduce greenhouse gas emissions, increase drought and heat tolerance (e.g., rice), and 46 enhance nutrition and food security (Nankishore and Farrell 2016; Kole et al. 2015a). Many of these characteristics already exist in traditional varieties, including orphan crops and autochthonous breeds,
 so research in needed to recuperate such varieties and evaluate their potential for adaptation and

3 mitigation.

4 Phenomics-assisted breeding appears to be a promising tool for deciphering the stress responsiveness

5 of crop and animal species (Papageorgiou 2017; Kole et al. 2015; Lopes et al. 2015; Boettcher et al.

6 2015). Initially discovered in bacteria and archaea, CRISPR-Cas9 is an adaptive immune system

- 7 found in prokaryotes and since 2013 has been used as a genome editing tool in plants. The main use
- 8 of CRISPR systems is to achieve improved yield performance, biofortification, biotic and abiotic
- 9 stress tolerance, with rice (Oryza sativa) being the most studied crop (Gao 2018; Ricroch et al. 2017).

10 *Climate impact models (Food availability).* Understanding the full range of climate impacts on staple 11 crops (especially those important in developing countries), fruits and vegetables is missing in the 12 current climate impact models. Further, CO_2 effects on nutrition quality of different crops are just 13 beginning to be parameterised in the models (Müller et al. 2014). Bridging these gap is essential for 14 projecting future dietary diversity, healthy diets, and food security (Bisbis et al. 2018). Crop model 15 improvements are needed for evapotranspiration to guide crop water management in future climate (Cammarano et al. 2016). Similarly, mores studies are needed to understand the impacts of climate 16 17 change on global rangelands and livestock and aquaculture, which have received comparatively less 18 attention than the impacts on crop production.

Resilience to extreme events (Food availability, access, utilisation, and stability). On the adaptation side, knowledge gaps include impacts of climate shocks (Rodríguez Osuna et al. 2014) as opposed to impacts of slow-onset climate change, how climate-related harvest failures in one continent may influence food security outcomes in others, impacts of climate change on fruits and vegetables and their nutrient contents.

24

25 5.7.5.2 Emissions and mitigation

26 GHG emissions inventory techniques (Food utilisation). Knowledge gaps include food consumption-27 based emissions at national scales, embedded emissions (overseas footprints) of food systems, comparison of GHG emissions per type of food systems (e.g., smallholder and large-scale commercial 28 29 food system), and GHG emissions from land-based aquaculture. An additional knowledge gap is the 30 need for more socio-economic assessments of the potential of various integrated practices to deliver 31 the mitigation potential estimated from a biophysical perspective. While studies often project how 32 much CO_2 could theoretically be sequestered in soil, for instance, there is not yet discussion of the potential for this to be effectively monitored, verified, and implemented, once barriers and incentives 33 to adoption of the techniques, practices, and technologies are considered. Thus, future research needs 34 fill the gaps on evaluation of climate actions in the food system. 35

Food supply chains (Food availability). The expansion of the cold chain into developing economies means increased energy consumption and GHG emissions at the consumer stages of the food system, but its net impact on GHG emissions for food systems as a whole is complex and uncertain (Heard and Miller 2016). Further understanding of negative side effects in intensive food processing systems is still needed.

Blockchains, as a distributed digital ledger technology which ensures transparency, traceability, and security, is showing promise for easing some global food supply chain management challenges, including the need for documentation of sustainability and the circular economy for stakeholders including governments, communities, and consumers to meet sustainability goals. Blockchain-led transformation of food supply chains is still in its early stages; research is needed on overcoming barriers to adoption (Tripoli and Schmidhuber 2018; Casado-Vara et al. 2018; Mao et al. 2018; Saberi et al. 2019). 1

2 5.7.5.3 Synergies and trade-offs

Supply-side and demand-side mitigation and adaptation (Food availability, utilisation). Knowledge gaps exit on potential and risk associated with novel mitigation technologies on supply side (e.g., inhibitors, targeted breeding, cellular agriculture, etc.). Additionally, most integrated assessment models (IAMs) currently have limited regional data on BECCS projects because of little BECCS implementation (Lenzi et al. 2018). Hence, several BECCS scenarios seem to rely on unrealistic assumptions regarding regional climate, soils and infrastructure suitability (Köberle et al. 2019) as well as trade of international trade of bioenergy (Lamers et al. 2011).

Areas for study include how to incentivise, regulate, and raise awareness on the co-benefits of healthy consumption patterns and climate change mitigation and adaptation; to improve access to healthy diets for vulnerable groups through food assistance programs; and to implement policies and campaigns to reduce food loss and food waste. Knowledge gaps also exist on the role of different policies, and underlying uncertainties, to promote changes in food habits towards climate resilience and healthy diets.

16 Food systems, land use change, and telecoupling (Food availability, access, utilisation). The 17 analytical framework of telecoupling has recently been proposed to address this complexity, 18 particularly the connections, flows, and feedbacks characterising food systems (Friis et al. 2016; 19 Easter et al. 2018). For example, how will climate-induced shifts in livestock and crop diseases affect 20 food production and consumption in the future. Investigating the social and ecological consequences 21 of these changes will contribute to decision making under uncertainty in the future. Research areas 22 include food systems and their boundaries, hierarchies, and scales through metabolism studies, 23 political ecology and cultural anthropology.

24 Food-Energy-Water Nexus (Food availability, utilisation, stability). Emerging interdisciplinary 25 science efforts are providing new understanding of the interdependence of food, energy, and water 26 systems and these interdependencies are beginning to take into account climate change, food security, 27 and AFOLU assessments (Scanlon et al. 2017; Liu et al. 2017). These science advances, in turn, 28 provide critical information for coordinated management to improve the affordability, reliability, and 29 environmental sustainability of food, energy, and water systems. Despite significant advances within 30 the past decade, there are still many challenges for the scientific community. These include the need for interdisciplinary science related to the food-energy-water nexus; ground-based monitoring and 31 32 modelling at local-to-regional scales (Van Gaelen et al. 2017); incorporating human and institutional behaviour in models; partnerships among universities, industry, and government to develop policy-33 34 relevant data; and systems modelling to evaluate trade-offs associated with food-energy-water 35 decisions (Scanlon et al. 2017). However, the nexus approach, as a conceptual framework, requires 36 the recognition that, although land and the goods and services it provides is finite, potential demand 37 for the goods and services may be greater than the ability to supply them sustainably (Benton et al. 38 2018). By addressing demand-side issues, as well as supply-side efficiencies, it provides a potential 39 route for minimising trade-offs for different goods and services (Benton et al. 2018) and (Section 5.6).

40

41 **5.8 Future challenges to food security**

42 A particular concern in regard to the future of food security is the potential for the impacts of 43 increasing climate extremes on food production to contribute to multi-factored complex events such 44 as food price spikes. In this section, we assess literature on food price spikes and potential strategies 45 for increasing resilience to such occurrences. We then assess the potential for such food system events 46 to affect migration and conflict.

1

2 **5.8.1 Food price spikes**

3 Under average conditions, global food system markets may function well, and equilibrium approaches 4 can estimate demand and supply with some confidence; however, if there is a significant shock, the 5 market can fail to smoothly link demand and supply through price, and a range of factors can act to 6 amplify the effects of the shock, and transmit it across the world (Box 5.5). Given the potential for 7 shocks driven by changing patterns of extreme weather to increase with climate change, there is the 8 potential for market volatility to disrupt food supply through creating food price spikes. This potential 9 is exacerbated by the interconnectedness of the food system (Puma et al. 2015) with other sectors (i.e., 10 the food system depends on water, energy, transport, etc.) (Homer-Dixon et al. 2015), so the impact of shocks can propagate across sectors and geographies (Homer-Dixon et al. 2015). There is also less 11 12 spare land globally than there has been in the past, such that if prices spike, there are fewer options to 13 bring new production on stream (Marianela et al. 2016).

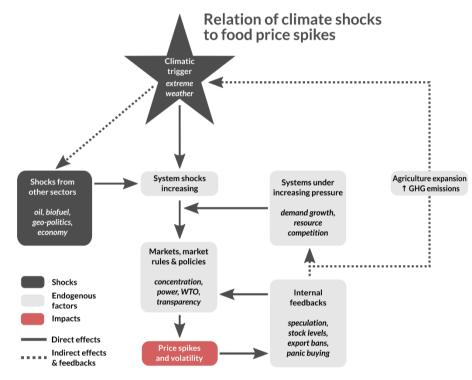
14 Increasing extreme weather events can disrupt production and transport logistics. For example, in 15 2012 the US Corn Belt suffered a widespread drought; US corn yield declined 16% compared to 2011 16 and 25% compared to 2009. A record yield loss of 2016 in French that is attributed to a conjunction of 17 abnormal warmness in late autumn and abnormal wet in the following spring (Ben-Ari et al. 2018) is 18 another well-documented example. To the extent that such supply shocks are associated with climate 19 change, they may become more frequent and contribute to greater instability in agricultural markets in the future. Furthermore, analogue conditions of past extremes might create significantly greater 20 21 impacts in a warmer world. A study simulating analogous conditions to the Dustbowl drought in 22 today's agriculture suggests that Dust-Bowl-type droughts today would have unprecedented 23 consequences, with yield losses about 50% larger than the severe drought of 2012 (Glotter and Elliott 24 2016). Damages at these extremes are highly sensitive to temperature, worsening by about 25% with 25 each degree centigrade of warming. By mid-century, over 80% of summers are projected to have average temperatures that are likely to exceed the hottest summer in the Dustbowl years (1936) 26 27 (Glotter and Elliott 2016).

28 How a shortfall in production – or an interruption in trade due to an event affecting a logistics chokepoint (Wellesley et al. 2017) – of any given magnitude may create impacts depends on many 29 30 interacting factors (Homer-Dixon et al. 015; Tadasse et al. 2016; Challinor et al. 2018). The principal 31 route is by affecting agricultural commodity markets, which respond to a perturbation through 32 multiple routes as in Figure 5.17. This includes pressures from other sectors (such as if biofuels policy 33 is incentivising crops for the production of ethanol, as happened in 2007–2008). The market response 34 can be amplified by poor policies, setting up trade and non-trade barriers to exports, from countries seeking to ensure their local food security (Bailey et al. 2015). Furthermore, the perception of 35 36 problems can fuel panic buying on the markets that in turn drives up prices.

Thus, the impact of an extreme weather event on markets has both a *trigger* component (the event) and a risk *perception* component (Challinor et al. 2016, 2018). Through commodity markets, prices change across the world because almost every country depends, to a greater or lesser extent, on trade to fulfil local needs. Commodity prices can also affect local market prices by altering input prices, changing the cost of food aid, and through spill-over effects; for example, in 2007–2008 the grain affected by extreme weather was wheat, but there was a significant price spike in rice markets (Dawe 2010).

As discussed by Bailey et al. (2015), there are a range of adaptation measures that can be put in place
to reduce the impact of climate-related production shortfalls. These include (a) ensuring transparency
of public and private stocks, as well as improved seasonal forecasting to signal forthcoming yield
shortfalls (FAO 2016a; Ceglar et al. 2018; Iizumi et al. 2018), (b) building real or virtual

- 1 stockholdings, (c) increasing local productivity and diversity (as a hedge against a reliance on trade)
- 2 and (d) ensuring smoother market responses, through, for example, avoiding the imposition of export
- 3 bans.
- 4 In summary, given the likelihood that extreme weather will increase, in both frequency and magnitude
- 5 (Hansen et al. 2012; Coumou et al. 2014; Mann et al. 2017; Bailey et al. 2015), and the current state
- 6 of global and cross-sectoral interconnectedness, the food system is at increasing risk of disruption
- 7 (*medium evidence, medium agreement*), with large uncertainty about how this could manifest. There
- 8 is therefore a need to build resilience into international trade as well as local supplies.
- 9
- 10



- 11
- 12 13

Figure 5.17 Underlying processes that affect the development of a food price spike in agricultural commodity markets (Challinor et al. 2018)

14 Box 5.5 Market drivers and the consequences of extreme weather in 2010-2011

The 2010–2011 food price spike was initially triggered by the exceptional heat in summer 2010, with an extent from Europe to the Ukraine and Western Russia (Barriopedro et al. 2011; Watanabe et al. 2013; Hoag 2014). The heatwave in Russia was extreme in both temperature (over 40°C) and duration (from July to mid-August in 2010). This reduced wheat yields by approximately one third (Wegren 2011; Marchand et al. 2016). Simultaneously, in the Indus Valley in Pakistan, unprecedented rainfall led to flooding, affecting the lives and livelihoods of 20 million people. There is evidence that these effects were both linked and made more likely through climate change (Mann et al. 2017).

In response to its shortfall in yields, Russia imposed an export ban in order to maintain local food supplies. Other countries responded in a largely uncoordinated ways, each of them driven by internal politics as well as national self-interests (Jones and Hiller 2017). Overall, these measures led to rapid price rises on the global markets (Welton 2011), partly through panic buying, but also through financial speculation (Spratt 2013).

Analysis of responses to higher food prices in the developing world showed that lower-income groups 1 2 responded by taking on more employment, reducing food intake, limiting expenditures, spending 3 savings (if available), and participating in demonstrations. People often identified their problems as 4 stemming from collusion between powerful incumbent interests (e.g., of politicians and big business) 5 and disregard for the poor (Hossain and Green 2011). This politicised social response helped spark 6 food-related civil protest, including riots, across a range of countries in 2010–2011 (Natalini et al. 7 2017). In Pakistan, food price rises were exacerbated by the economic impacts of the floods, and 8 which further contributed to food-related riots in 2010.

9 Price spikes also impact on food security in the developed world. In the UK, global commodity price 10 inflation influenced local food prices, increasing food-price inflation by ~ 5 times at the end of 2010. Comparing household purchases over the five year period from 2007 to 2011 showed that the amount 11 12 of food bought declined, on average, by 4.2%, whilst paying 12% more for it. The lowest income 13 decile spent 17% more by 2011 than they did in 2007 (Holding et al. 2013; Tadasse et al. 2016). 14 Consumers also saved money by trading down for cheaper alternatives. For the poorest, in the 15 extreme situation, food became unaffordable: the Trussell Trust, a charity supplying emergency food 16 handouts for people in crisis, noted a 50% increase in handouts in 2010.

17

18 **5.8.2 Migration and conflict**

Since the IPCC AR5 (Porter et al. 2014; Cramer et al. 2014), new work has advanced multi-factor methodological issues related to migration and conflict (e.g., Kelley et al. 2015, 2017; Werrell et al. 2015; Challinor et al. 2018; Pasini et al. 2018). These in particular have addressed systemic risks to food security that result from cascading impacts triggered by droughts and floods and how these are related to a broad range of societal influences.

24 Climate variability and extremes have short-, medium- and long-term impacts on livelihoods and 25 livelihood assets – especially of the poor – contributing to greater risk of food insecurity and 26 malnutrition (FAO et al. 2018). Drought threatens local food security and nutrition and aggravates humanitarian conditions, which can trigger large-scale human displacement and create a breeding 27 28 ground for conflict (Maystadt and Ecker 2014). There is *medium agreement* that existing patterns of 29 conflict could be reinforced under climate change affecting food security and livelihood opportunities, for example, already fragile regions with ethnic divides such as North and Central Africa as well as 30 31 Central Asia (Buhaug 2016; Schleussner et al. 2016) (Box 5.6).

Challinor et al. (2018) have developed a typology for transboundary and transboundary risk transmission that distinguishes the roles of climate and social and economic systems. To understand these complex interactions, they recommend a combination of methods that include expert judgement; interactive scenario building; global systems science and big data; and innovative use of climate and integrated assessment models; and social science techniques (e.g., surveys, interviews, and focus groups).

38

39 5.8.2.1 Migration

There has been a surge in international migration in recent years, with around five million people migrating permanently in 2016 (OECD 2017). Though the initial driver of migration may differ across populations, countries and contexts, migrants tend to seek the same fundamental objective: to provide security and adequate living conditions for their families and themselves. Food insecurity is a critical 'push' factor driving international migration, along with conflict, income inequality, and population 1 growth. The act of migration itself causes food insecurity, given the lack of income opportunities and 2 adverse conditions compounded by conflict situations.

3 Warner et al. (2012) found the interrelationships between changing rainfall patterns, food and

4 livelihood security in eight countries in Asia, Africa and Latin America. Several studies in Africa

5 have found that persistent droughts and land degradation contributed to both seasonal and permanent

6 migration (Gray 2011; Gray and Mueller 2012; Hummel 2015; Henry et al. 2004; Folami and Folami

7 2013), worsening contextual vulnerability conditions of different households (Dasgupta et al. 2014).

8 Dependency on rainfed agriculture is from 13% in Mexico to more than 30% in Guatemala, 9 Honduras, and Nicaragua, suggesting a high degree of sensitivity to climate variability and change, and undermined food security (Warner et al. 2009). Studies have demonstrated that Mexican 10 migration (Feng et al. 2010; Nawrotzki et al. 2013) and Central American migration (WFP 2017) 11 12 fluctuate in response to climate variability. The food system is heavily dependent on maize and bean production and long-term climate change and variability significantly affect the productivity of these 13 14 crops and the livelihoods of smallholder farmers (WFP 2017). In rural Ecuador, adverse 15 environmental conditions prompt out-migration, although households respond to these challenges in 16 diverse ways resulting in complex migratory responses (Gray and Bilsborrow 2013).

17 Migration patterns have been linked to heat stress in Pakistan (Mueller et al. 2014) and climate 18 variability in the Sundarbans due to decline in food security (Guha and Roy 2016). In Bangladesh, the 19 impacts of climate change have been on the rise throughout the last three decades with increasing 20 migration, mostly of men leaving women and children to cope with increasing effects of natural 21 disasters (Rabbani et al. 2015).

22

23 **Box 5.6 Migration in the Pacific region: Impacts of climate change on food security**

24 Climate change-induced displacement and migration in the Pacific has received wide attention in the 25 scientific discourse (Fröhlich and Klepp 2019). The processes of climate change and their effects in the region have serious implications for Pacific Island nations as they influence the environments that 26 27 are their 'life-support systems' (Campbell 2014). Climate variability poses significant threats to both 28 agricultural production and food security. Rising temperatures and reductions in groundwater 29 availability, as well as increasing frequency and severity of disaster events translate into substantial impacts on food security causing human displacement, a trend that will be aggravated by future 30 31 climate impacts (ADB 2017). Declining soil productivity, groundwater depletion, and non-availability 32 of freshwater threatens agricultural production in many remote atolls.

Many countries in the Pacific devote a large share of available land area to agricultural production. For example, more than 60% of land area is cultivated in the Marshall Islands and Tuvalu and more than 40% in Kiribati and Tonga. With few options to expand agricultural area, the projected impacts of climate change on food production are of particular concern (ADB 2013, 2017). The degradation of available land area for traditional agriculture, adverse disruptions of agricultural productivity and diminishing livelihood opportunities through climate change impacts leads to increasing poverty and food insecurity, incentivising migration to urban agglomerations (ADB 2017; FAO et al. 2018).

Campbell (2014) describe the trends that lead to migration. First, climate change, including sea level rise, affect communities' land security, which is the physical presence on which to live and sustain livelihoods. Second, they impinge on livelihood security (especially food security) of island communities where the productivity of both subsistence and commercial food production systems is reduced. Third, the effects of climate change are especially severe on small-island environments since they result in declining ecological habitat. The effects on island systems are mostly manifested in atolls through erosion and inundation, and on human populations through migration. Population growth and scenarios of climate change is *likely* to further induce food stress as impacts unfolds in
 coming decades (Campbell 2015).

3 While the populations of several islands and island groups in the Pacific (e.g., Tuvalu, Carteret Islands, and Kiribati) have been perceived as the first probable victims of rising seas so that their 4 5 inhabitants would become, and in some quarters already are seen to be, the first 'environmental' or 6 'climate change refugees,' migration patterns vary. Especially in small islands, the range and nature of 7 the interactions among economic, social, and/or political drivers are complex. For example, in the 8 Maldives, Stojanov et al. (2017) show that while collective perceptions support climate change 9 impacts as being one of the key factors prompting migration, individual perceptions give more 10 credence to other cultural, religious, economic or social factors.

- 11 In the Pacific, Tuvalu has long been a prime candidate to disappear due to rising sea level, forcing human migration. However, results of a recent study (Kench et al. 2018) challenge perceptions of 12 island loss in Tuvalu, reporting despite sea level rise, a net increase in land area of 73.5 ha. The 13 14 findings suggest that islands are dynamic features likely to persist as habitation sites over the next 15 century, presenting opportunities for adaptation that embrace the heterogeneity of island types and processes. Farbotko (2010) and Farbotko and Lazrus (2012) present Tuvalu as a site of 'wishful 16 17 sinking,' in the climate change discourse. These authors argue that representations of Tuvalu as a 18 laboratory for global climate change migration are visualisations by non-locals.
- In Nanumea (Tuvalu), forced displacements and voluntary migrations are complex decisions made
 by individuals, families and communities in response to discourses on risk, deteriorating
 infrastructure and other economic and social pressures (Marino and Lazrus 2015). In many atoll
 nations in western Pacific, migration has increasingly become a sustainable livelihood strategy,
 irrespective of climate change (Connell 2015).
- In Lamen Bay, Vanuatu, migration is both a cause and consequence of local vulnerabilities. While migration provides an opportunity for households to meet their immediate economic needs, it limits the ability of the community to foster longer-term economic development. At the same time, migration adversely affects the ability of the community to maintain food security due to lost labour and changing attitudes towards traditional ways of life among community members (Craven 2015).
- Small islands are very sensitive to climate change impacts (*high confidence*) (Nurse et al. 2014) and impacted by multiple climatic stressors (see (IPCC 2018a) and SROCC). Food security in the Pacific, especially in Micronesia, has worsened in the past half century and climate change is *likely* to further hamper local food production, especially in low-lying atolls (Connell 2016) Migration in small islands (internally and internationally) occurs for multiple reasons and purposes, mostly for better livelihood opportunities (*high confidence*).
- 35 Beyond sea level rise, effects of increasing frequency and intensity of extreme events such as severe 36 tropical cyclones are *likely* to affect human migration in the Pacific (Connell 2015; Krishnapillai and Gavenda 2014; Charan et al. 2017; Krishnapillai 2017). On Yap Island, extreme weather events are 37 affecting every aspect of atoll communities' existence, mainly due to islands' small size, their low 38 39 elevation, and extensive coastal areas (Krishnapillai 2018). Displaced atoll communities on Yap 40 Island grow a variety of nutritious vegetables and use alternative crop production methods such as 41 small-plot intensive farming, raised bed gardening, as part of a community-based adaptation program 42 (Krishnapillai and Gavenda 2014; Krishnapillai 2018).
- Recurrences of natural disasters and crises threaten food security through impacts on traditional
 agriculture, causing the forced migration and displacement of coastal communities to highlands in
 search of better living conditions. Although considerable differences occur in the physical
 manifestations of severe storms, such climate stressors threaten the life-support systems of many atoll

communities (Campbell et al. 2014). Failure of these systems resulting from climate disasters propel
 vulnerable atoll communities into poverty traps, and low adaptive capacity could eventually force
 these communities to migrate.

4

5 5.8.2.2 Conflict

6 While climate change will not alone cause conflict, it is often acknowledged as having the potential to 7 exacerbate or catalyse conflict in conjunction with other factors. Increased resource competition can 8 aggravate the potential for migration to lead to conflict. When populations continue to increase, 9 competition for resources will also increase, and resources will become even scarcer due to climate 10 change (Hendrix and Glaser 2007). In agriculture-dependent communities in low-income contexts, droughts have been found to increase the likelihood of violence and prolonged conflict at the local 11 level, which eventually pose a threat to societal stability and peace (FAO et al. 2017). In contrast, 12 13 conflicts can also have diverging effects on agriculture due to land abandonment, resulting in forest 14 growth, or agriculture expansion causing deforestation, e.g., in Colombia (Landholm et al. 2019).

15 Several studies have explored the causal links among climate change, drought, impacts on agricultural

production, livelihoods, and civil unrest in Syria from 2007-2010, but without agreement as to the role 16 played by climate in subsequent migration (Kelley et al. 2015, 2017; Challinor et al. 2018; Selby et al. 17 18 2017; Hendrix 2018). Contributing factors that have been examined include rainfall deficits, population growth, agricultural policies, and influx of refugees that had placed burdens on the 19 20 region's water resources (Kelley et al. 2015). Drought may have played a role as a trigger, as this drought was the longest and the most intense in the last 900 years (Cook et al. 2016; Mathbout et al. 21 22 2018). Some studies linked the drought to widespread crop failure, but the climate hypothesis has been contested (Selby et al. 2017; Hendrix 2018). Recent evidence shows that the severe drought 23 24 triggered agricultural collapse and displacement of rural farm families with approximately 300,000 25 families going to Damascus, Aleppo and other cities (Kelley et al. 2017).

25 Tammes going to Damascus, Aleppo and other cities (Keney et al. 2017).
 26 Densistent drought in Managea during the early 1080s negulated in feed rists on

26 Persistent drought in Morocco during the early 1980s resulted in food riots and contributed to an 27 economic collapse (El-Said and Harrigan 2014). A drought in Somalia that fuelled conflict through 28 livestock price changes, establishing livestock markets as the primary channel of impact (Maystadt 29 and Ecker 2014). Cattle raiding as a normal means of restocking during drought in the Great Horn of 30 Africa led to conflict (ICPAC and WFP 2017) whereas a region-wide drought in northern Mali in 2012 wiped out thousands of livestock and devastated the livelihoods of pastoralists, in turn swelling 31 32 the ranks of armed rebel factions and forcing others to steal and loot for survival (Breisinger et al. 33 2015).

On the other hand, inter-annual adjustments in international trade can play an important role in shifting supplies from food surplus regions to regions facing food deficits which emerge as a consequence of extreme weather events, civil strife, and/or other disruptions (Baldos and Hertel 2015). A more freely functioning global trading system is tested for its ability to deliver improved long run food security in 2050.

- In summary, given increasing extreme events and global and cross-sectoral interconnectedness, the
 food system is at increasing risk of disruption, e.g., via migration and conflict (*high confidence*).
 {5.2.3, 5.2.4}
- 42

43 44

Frequently Asked Questions

45 **FAQ 5.1 How does climate change affect food security?**

Climate change negatively affects all four pillars of food security: availability, access, utilisation and 1 2 stability. Food availability may be reduced by negative climate change impacts on productivity of 3 crops, livestock and fish, for instance due to increases in temperature and changes in rainfall patterns. 4 Productivity is also negatively affected by increased pests and diseases, as well as changing 5 distributions of pollinators under climate change. Food access and its stability may be affected 6 through disruption of markets, prices, infrastructure, transport, manufacture, and retail, as well as 7 direct and indirect changes in income and food purchasing power of low-income consumers. Food 8 utilisation may be directly affected by climate change due to increases in mycotoxins in food and feed with rising temperatures and increased frequencies of extreme events, and indirectly through effects 9 10 on health. Elevated atmospheric CO_2 concentrations can increase yields at lower temperature increases, but tend to decrease protein content in many crops, reducing their nutritional values. 11 12 Extreme events, e.g., flooding, will affect the stability of food supply directly through disruption of 13 transport and markets.

14

15

FAQ 5.2 How can changing diets help address climate change?

16 Agricultural activities emit substantial amounts of greenhouse gases (GHGs). Food supply chains activities past the farm gate (e.g., transportation, storage, packaging) also emit GHGs, for instance due 17 18 to consumption of energy. GHG emissions from food production vary across food types. Producing 19 animal-sourced food (i.e., meat and dairy) emits larger amount of GHGs than growing crops, especially in intensive, industrial livestock systems. This is mainly true for commodities produced by 20 21 ruminant livestock such as cattle, due to enteric fermentation processes that are large emitters of 22 methane. Changing diets towards a lower share of animal-sourced food, once implemented at scale, 23 reduces the need to raise livestock and changes crop production from animal feed to human food. This 24 reduces the need for agricultural land compared to present and thus generates changes in the current 25 food system. From field to consumer this would reduce overall GHG emissions. Changes in consumer 26 behaviour beyond dietary changes can also have, at scale, effects on overall GHG emissions from 27 food systems, consuming regional and seasonal food can reduce GHG emissions, if they are grown 28 efficiently.

29

30 **References**

- Abarca-Gómez, L., and Coauthors, 2017: Worldwide trends in body-mass index, underweight,
 overweight, and obesity from 1975 to 2016: a pooled analysis of 2416 population-based
 measurement studies in 128.9 million children, adolescents, and adults. *Lancet*,
 doi:10.1016/S0140-6736(17)32129-3.
- 35 http://linkinghub.elsevier.com/retrieve/pii/S0140673617321293 (Accessed October 26, 2017).
- Abbas, G., and Coauthors, 2017: Quantification the impacts of climate change and crop management
 on phenology of maize-based cropping system in Punjab, Pakistan. *Agric. For. Meteorol.*, 247,
 42–55, doi:10.1016/j.agrformet.2017.07.012.
- 39 https://linkinghub.elsevier.com/retrieve/pii/S0168192317302289 (Accessed November 4, 2018).
- Aberman, N.-L., and C. Tirado, 2014: Impacts of Climate Change on Food Utilization. *Glob. Environ. Chang.*, 717–724, doi:10.1007/978-94-007-5784-4. http://link.springer.com/10.1007/978-94 007-5784-4.
- Abiona, B. G., E. O. Fakoya, and J. Esun, 2016: The Impacts of Climate Change on the Livelihood of
 Arable Crop Farmers in Southwest, Nigeria. Springer, Cham, 289–296
 http://link.springer.com/10.1007/978-3-319-25814-0_20 (Accessed November 4, 2018).
- 46 ADB, 2013: Food Security Challenges in Asia. 2014.

1 2	, 2014: TECHNOLOGIES TO SUPPORT CLIMATE CHANGE ADAPTATION IN DEVELOPING ASIA.
$\frac{2}{3}$	https://www.google.com/url?sa=t&rct=j&q=&esrc=s&source=web&cd=1&cad=rja&uact=8&ve
4 5	d=2ahUKEwi7zIaYvaveAhWHF8AKHcjUA1wQFjAAegQICRAB&url=https%3A%2F%2Fww w.adb.org%2Fpublications%2Ftechnologies-support-climate-change-adaptation-developing-
6	asia&usg=AOvVaw3eRGXZ.
7 8 9	, 2017: Food Insecurity in Asia: Why Institutions Matter. 415 pp pp. https://www.adb.org/sites/default/files/publication/366791/adbi-food-insecurity-asia-why-institutions-matter.pdf.
0	

- 10 Adger, W. N., J. Barnett, K. Brown, N. Marshall, and K. O'Brien, 2013: Cultural dimensions of 11 climate change impacts and adaptation. Nat. Clim. Chang. 3. 112-117. doi:10.1038/nclimate1666. http://www.nature.com/articles/nclimate1666 (Accessed January 11, 12 13 2018).
- Adhikari, L., A. Hussain, and G. Rasul, 2017: Tapping the potential of neglected and underutilized
 food crops for sustainable nutrition security in the mountains of Pakistan and Nepal. *Sustain.*, 9,
 doi:10.3390/su9020291.
- Adiku, S. G. K., and Coauthors, 2015: Climate change impacts on west african agriculture: an
 integrated regional assessment (CIWARA). Handbook of Climate Change and agroecosystems:
 The Agricultural Model Intercomparison and Improvement Project Integrated Crop and Economic Assessments, Part 2, 25–73.
- Agarwal, C., G. M. Green, J. M. Grove, T. P. Evans, and C. M. Schweik, 2002: A review and *assessment of land-use change models: dynamics of space, time, and human choice*. Newton
 Square, PA: U.S., 61 pp. https://www.fs.usda.gov/treesearch/pubs/5027 (Accessed June 5, 2018).
- Aggarwal, P. K., and Coauthors, 2018: The climate-smart village approach : framework of an integrative strategy for scaling up adaptation options in agriculture. *Ecol. Soc.*, 23, 14.
- Aghakouchak, A., A. Farahmand, F. S. Melton, J. Teixeira, M. C. Anderson, B. D. Wardlow, and C.
 R. Hain, 2015: Reviews of Geophysics Remote sensing of drought : Progress, challenges. *Rev. Geophys*, 53, 452–480, doi:10.1002/2014RG000456.Received.
- AGRA, 2017: Africa Agriculture Status Report: The Business of Smallholder Agriculture in Sub Saharan Africa. Nairobi, Kenya, 180 pp. https://agra.org/wp-content/uploads/2017/09/Final AASR-2017-Aug-28.pdf.
- Agrawala, S., and M. Carraro, 2010: Assessing the Role of Microfinance in Fostering Adaptation to
 Climate Change. *Ssrn*, doi:10.2139/ssrn.1646883.
- 35 Ahlgren, I., S. Yamada, and A. Wong, 2014: Rising Oceans, Climate Change, Food Aid and Human 36 Rights in the Marshall Islands. Heal. Hum. Rights J., 16. 69-81. 37 doi:10.2307/healhumarigh.16.1.69. https://www.jstor.org/stable/pdf/healhumarigh.16.1.69.pdf (Accessed October 30, 2018). 38
- Ahmad, A., and Coauthors, 2015: Impact of climate change on the rice--wheat cropping system of
 Pakistan. Handbook of Climate Change and Agroecosystems: The Agricultural Model
 Intercomparison and Improvement Project Integrated Crop and Economic Assessments, Part 2,
 World Scientific, 219–258.
- Ahmed, N., A. Occhipinti-Ambrogi, and J. F. Muir, 2013: The impact of climate change on prawn
 postlarvae fishing in coastal Bangladesh: Socioeconomic and ecological perspectives. *Mar. Policy*, **39**, 224–233, doi:10.1016/j.marpol.2012.10.008.
- 46 —, S. W. Bunting, M. Glaser, M. S. Flaherty, and J. S. Diana, 2017: Can greening of aquaculture
 47 sequester blue carbon? *Ambio*, 46, 468–477, doi:10.1007/s13280-016-0849-7.
 48 http://link.springer.com/10.1007/s13280-016-0849-7 (Accessed April 14, 2019).

- _____, S. Thompson, and M. Glaser, 2018: Integrated mangrove-shrimp cultivation: Potential for blue
 carbon sequestration. *Ambio*, **47**, 441–452, doi:10.1007/s13280-017-0946-2.
 http://www.ncbi.nlm.nih.gov/pubmed/28980188 (Accessed April 14, 2019).
- Aipira, C., A. Kidd, and K. Morioka, 2017: Climate Change Adaptation in Pacific Countries:
 Fostering Resilience Through Gender Equality. Springer, Cham, 225–239
 http://link.springer.com/10.1007/978-3-319-50094-2_13 (Accessed April 7, 2019).
- Ajani, E., E. Onwubuya, and R. Mgbenka, 2013: Approaches to Economic Empowerment of Rural
 Women for Climate Change Mitigation and Adaptation: Implications for Policy. *J. Agric. Ext.*, **17**, 23, doi:10.4314/jae.v17i1.3. http://www.ajol.info/index.php/jae/article/view/90252
 (Accessed March 13, 2019).
- Akram-Lodhi, A. H., and others, 2013: *Hungry for Change: farmers, food justice and the agrarian question.* Kumarian Press Inc.,.
- Albrecht, T. R., A. Crootof, and C. A. Scott, 2018: The Water-Energy-Food Nexus: A systematic
 review of methods for nexus assessment. *Environ. Res. Lett.*, 13, 43002, doi:10.1088/17489326/aaa9c6. http://dx.doi.org/10.1088/1748-9326/aaa9c6.
- Alexander, P., C. Brown, A. Arneth, J. Finnigan, and M. D. A. Rounsevell, 2016: Human
 appropriation of land for food: The role of diet. *Glob. Environ. Chang.*, 41, 88–98,
 doi:10.1016/J.GLOENVCHA.2016.09.005.
- 19https://www.sciencedirect.com/science/article/abs/pii/S0959378016302370?via%3Dihub20(Accessed March 9, 2019).
- 21 _____, ____, ____, D. Moran, and M. D. A. A. Rounsevell, 2017: Losses, inefficiencies and
 22 waste in the global food system. *Agric. Syst.*, **153**, 190–200, doi:10.1016/j.agsy.2017.01.014.
 23 http://dx.doi.org/10.1016/j.agsy.2017.01.014.
- Ali, A., W. K. Yeoh, C. Forney, and M. W. Siddiqui, 2018: Advances in postharvest technologies to
 extend the storage life of minimally processed fruits and vegetables. *Crit. Rev. Food Sci. Nutr.*,
 58, 2632–2649, doi:10.1080/10408398.2017.1339180.
 http://dx.doi.org/10.1080/10408398.2017.1339180.
- Allen, A., L. Griffin, and C. Johnson, 2017: *Environmental justice and urban resilience in the global south*. 1-307 pp.
- Alston, M., 2009: Drought policy in Australia: gender mainstreaming or gender blindness? *Gender*,
 Place Cult., **16**, 139–154, doi:10.1080/09663690902795738.
 http://www.tandfonline.com/doi/full/10.1080/09663690902795738 (Accessed November 3,
 2018).
- 34 —, 2014: Gender mainstreaming and climate change. *Womens. Stud. Int. Forum*, 47, 287–294, doi:10.1016/J.WSIF.2013.01.016.
- https://www.sciencedirect.com/science/article/abs/pii/S0277539513000204 (Accessed October
 29, 2018).
- Altieri, M., C. Nicholls, R. Montalba, M. A. Altieri, C. I. Nicholls, and R. Montalba, 2017:
 Technological Approaches to Sustainable Agriculture at a Crossroads: An Agroecological
 Perspective. *Sustainability*, 9, 349, doi:10.3390/su9030349. http://www.mdpi.com/20711050/9/3/349 (Accessed March 3, 2019).
- Altieri, M. A., 2002: Agroecology: the science of natural resource management for poor farmers in marginal environments. *Agric. Ecosyst. Environ.*, **93**, 1–24, doi:10.1016/S0167-8809(02)00085https://www.sciencedirect.com/science/article/pii/S0167880902000853 (Accessed October 27, 2018).
- Altieri, M. A., and P. Koohafkan, 2008: *Enduring Farms: Climate Change, Smallholders and Traditional Farming Communities*. Third World Network, Pinang, 72 pp.
- 48 —, and C. I. Nicholls, 2017: The adaptation and mitigation potential of traditional agriculture in a

- 1
 changing climate.
 Clim.
 Change,
 140,
 33–45,
 doi:10.1007/s10584-013-0909-y.

 2
 http://link.springer.com/10.1007/s10584-013-0909-y (Accessed May 18, 2018).
- P. Rosset, and L. A. Thrupp, 1998: *The potential of agroecology to combat hunger in the developing world*. Washington D.C., 1-2 pp.
 http://ebrary.ifpri.org/utils/getfile/collection/p15738coll2/id/126481/filename/126692.pdf.
- 6 ——, C. I. Nicholls, A. Henao, and M. A. Lana, 2015: Agroecology and the design of climate change-7 resilient farming systems. *Agron. Sustain. Dev.*, **35**, 869–890, doi:10.1007/s13593-015-0285-2.
- Amanullah, A., and S. Khalid, 2016: Integrated Use of Phosphorus, Animal Manures and
 Biofertilizers Improve Maize Productivity under Semiarid Condition. *Organic Fertilizers*, p. 20
 pp.
- American Diabetes Association, 2018: Economic Costs of Diabetes in the US in 2017. *Diabetes Care*,
 41, 917.
- Anderson, K., and G. Peters, 2016: The trouble with negative emissions. *Science (80-.).*, 354, 182–183, doi:10.1126/science.aah4567. http://www.ncbi.nlm.nih.gov/pubmed/27738161 (Accessed November 4, 2018).
- Antle, J. M., and Coauthors, 2015: AgMIP's transdisciplinary agricultural systems approach to
 regional integrated assessment of climate impacts, vulnerability, and adaptation. Handbook of
 Climate Change and Agroecosystems: The Agricultural Model Intercomparison and
 Improvement Project Integrated Crop and Economic Assessments, Part 1, World Scientific, 27–
 44.
- Antwi-Agyei, P., A. J. Dougill, and L. C. Stringer, 2015: Impacts of land tenure arrangements on the
 adaptive capacity of marginalized groups: The case of Ghana's Ejura Sekyedumase and Bongo
 districts. *Land use policy*, doi:10.1016/j.landusepol.2015.08.007.
- Aqeel-Ur-Rehman, A. Z. Abbasi, N. Islam, and Z. A. Shaikh, 2014: A review of wireless sensors and networks' applications in agriculture. *Comput. Stand. Interfaces*, doi:10.1016/j.csi.2011.03.004.
- Arndt, C., M. A. Hussain, V. Salvucci, and L. P. Østerdal, 2016: Effects of food price shocks on child
 malnutrition: The Mozambican experience 2008/2009. *Econ. Hum. Biol.*, 22, 1–13,
 doi:10.1016/j.ehb.2016.03.003. http://www.ncbi.nlm.nih.gov/pubmed/26991234 (Accessed
 November 3, 2018).
- Arno, A., and S. Thomas, 2016: The efficacy of nudge theory strategies in influencing adult dietary
 behaviour: a systematic review and meta-analysis. *BMC Public Health*, 16, 676,
 doi:10.1186/s12889-016-3272-x.
- http://bmcpublichealth.biomedcentral.com/articles/10.1186/s12889-016-3272-x (Accessed
 November 5, 2018).
- Arora-Jonsson, S., 2011: Virtue and vulnerability: Discourses on women, gender and climate change.
 Glob. Environ. Chang., 21, 744–751, doi:10.1016/J.GLOENVCHA.2011.01.005.
 https://www.sciencedirect.com/science/article/pii/S0959378011000069 (Accessed May 3, 2018).
- Aryal, J. P., T. B. Sapkota, M. L. Jat, and D. K. Bishnoi, 2015: On-Farm Economic and
 Environmental Impact of Zero-Tillage Wheat: a Case of North-West India. *Exp. Agric.*, 51, 1–
 doi:10.1017/S001447971400012X.
- Aryal, J. P., T. B. Sapkota, C. M. Stirling, M. Jat, H. S. Jat, M. Rai, S. Mittal, and J. M. Sutaliya,
 2016: Conservation agriculture-based wheat production better copes with extreme climate events
 than conventional tillage-based systems: A case of untimely excess rainfall in Haryana, India. *Agric. Ecosyst. Environ.*, 233, 325–335, doi:10.1016/j.agee.2016.09.013.
- Ashoori, D., and M. Sadegh, 2016: Adoption of conservation farming practices for sustainable rice
 production among small-scale paddy farmers in northern Iran. *Paddy Water Environ.*,
 doi:10.1007/s10333-016-0543-1.
- 48 Aslam, N. M., and J. Varani, 2016: The Western-Style Diet, Calcium Deficiency and Chronic Subject to Copy-editing

Do Not Cite, Quote or Distribute

1 Disease. J Nutr. Food Sci., 6. 1-6. doi:10.4172/2155-9600.1000496. 2 https://www.omicsonline.org/open-access/the-westernstyle-diet-calcium-deficiency-andchronic-disease-2155-9600-1000496.php?aid=72703. 3 4 Asseng, S., and Coauthors, 2015: Rising temperatures reduce global wheat production. Nat. Clim. 5 Chang., 5, 143-147, doi:10.1038/nclimate2470. http://www.nature.com/doifinder/10.1038/nclimate2470. 6 7 Atlin, G. N., J. E. Cairns, and B. Das, 2017: Rapid breeding and varietal replacement are critical to adaptation of cropping systems in the developing world to climate change. Glob. Food Sec., 12, 8 9 31-37, doi:10.1016/j.gfs.2017.01.008. 10 Audsley, E., M. Brander, J. C. Chatterton, D. Murphy-Bokern, C. Webster, and A. G. Williams, 2010: 11 How low can we go? An assessment of greenhouse gas emissions from the UK foodsystem and the scope reduction by 2050. Report for the WWF and Food ClimateResearch Network. 12 13 https://dspace.lib.cranfield.ac.uk/handle/1826/6503 (Accessed April 17, 2019). 14 Auffhammer, M., and W. Schlenker, 2014: Empirical studies on agricultural impacts and adaptation. 15 doi:10.1016/J.ENECO.2014.09.010. Econ., **46**, 555-561, Energy 16 https://www.sciencedirect.com/science/article/pii/S0140988314002205?via%3Dihub (Accessed March 7, 2019). 17 18 Aune, J. B., A. Coulibaly, and K. E. Giller, 2017: Precision farming for increased land and labour productivity in semi-arid West Africa. A review. Agron. Sustain. Dev., doi:10.1007/s13593-017-19 20 0424-z. 21 Avetisyan, M., T. Hertel, and G. Sampson, 2014: Is Local Food More Environmentally Friendly? The 22 GHG Emissions Impacts of Consuming Imported versus Domestically Produced Food. Environ. 23 Resour. Econ., **58**. 415-462. doi:10.1007/s10640-013-9706-3. http://link.springer.com/10.1007/s10640-013-9706-3 (Accessed December 6, 2017). 24 25 Awodovin, R., O. Olubode, J. Ogbu, R. Balogun, J. Nwawuisi, and K. Orji, 2015: Indigenous Fruit 26 Trees of Tropical Africa: Status, Opportunity for Development and Biodiversity Management. 27 Agric. Sci., 6, 31–41, doi:10.4236/as.2015.61004. 28 Ayenew, H. Y., S. Biadgilign, L. Schickramm, G. Abate-Kassa, and J. Sauer, 2018: Production 29 diversification, dietary diversity and consumption seasonality: panel data evidence from Nigeria. 30 BMC Public Health. 18. 988. doi:10.1186/s12889-018-5887-6. 31 http://www.ncbi.nlm.nih.gov/pubmed/30089472 (Accessed October 22, 2018). 32 Ayers, J., and T. Forsyth, 2009: Community-Based Adaptation to Climate Change. Environ. Sci. 33 Policy Sustain. 22-31. doi:10.3200/ENV.51.4.22-31. Dev., 51. 34 http://www.tandfonline.com/doi/abs/10.3200/ENV.51.4.22-31 (Accessed January 11, 2018). 35 Azevedo, A. A., and Coauthors, 2017: Limits of Brazil's Forest Code as a means to end illegal deforestation. Proc. Natl. Acad. Sci., 114, 7653-7658, doi:10.1073/pnas.1604768114. 36 37 http://www.pnas.org/content/114/29/7653. 38 Backlund, P., A. Janetos, and D. Schimel, 2008: The effects of climate change on agriculture, land 39 resources, water resources, and biodiversity in the United States. 40 Badjeck, M.-C., E. H. Allison, A. S. Halls, and N. K. Dulvy, 2010: Impacts of climate variability and 41 change fishery-based livelihoods. Mar. 375-383. on Policy. 34. 42 doi:10.1016/J.MARPOL.2009.08.007. 43 https://www.sciencedirect.com/science/article/pii/S0308597X09001237 (Accessed April 12, 44 2019). 45 Baglioni, S., B. De Pieri, U. Soler, J. Rosell, and T. Tallarico, 2017: Public Policy Interventions in 46 Surplus Food Recovery in France, Germany, Italy and Spain. Foodsaving in Europe, Springer 47 International Publishing, Cham, 37-48 http://link.springer.com/10.1007/978-3-319-56555-2_3 48 (Accessed March 5, 2019).

- Bahrami, H., L. J. De Kok, R. Armstrong, G. J. Fitzgerald, M. Bourgault, S. Henty, M. Tausz, and S.
 Tausz-posch, 2017: The proportion of nitrate in leaf nitrogen, but not changes in root growth,
 are associated with decreased grain protein in wheat under elevated [CO 2]. *J. Plant Physiol.*,
 216, 44–51, doi:10.1016/j.jplph.2017.05.011.
- Bailey, R., and L. Wellesley, 2017: *Chokepoints and Vulnerabilities in Global Food Trade*. Chatham
 House,.
- 7 —, and Coauthors, 2015: Extreme weather and resilience of the global food system. Final Project
 8 Report from the UK-US Taskforce on Extreme Weather and Global Food System Resilience.
 9 United Kingdom, 17 pp. http://www.foodsecurity.ac.uk/assets/pdfs/extreme-weather-resilience10 of-global-food-system.pdf.
- Bajželj, B., K. S. Richards, J. M. Allwood, P. Smith, J. S. Dennis, E. Curmi, and C. A. Gilligan, 2014:
 Importance of food-demand management for climate mitigation. *Nat. Clim. Chang.*, 4, 924–929,
 doi:10.1038/nclimate2353. http://www.nature.com/doifinder/10.1038/nclimate2353.
- Baker, B. H., R. Kröger, J. D. Prevost, T. Pierce, J. J. Ramirez-Avila, J. M. P. Czarnecki, D. Faust,
 and C. Flora, 2016: A field-scale investigation of nutrient and sediment reduction efficiencies of
 a low-technology best management practice: Low-grade weirs. *Ecol. Eng.*, 91, 240–248,
 doi:10.1016/j.ecoleng.2016.02.038. http://dx.doi.org/10.1016/j.ecoleng.2016.02.038.
- 18
 Baldermann, S., and Coauthors, 2016: Are Neglected Plants the Food for the Future? CRC. Crit. Rev.

 19
 Plant
 Sci.,
 35,
 106–119,
 doi:10.1080/07352689.2016.1201399.

 20
 https://www.tandfonline.com/doi/full/10.1080/07352689.2016.1201399 (Accessed October 21,

 21
 2018).
- Baldos, U. L. C., and T. W. Hertel, 2015: The role of international trade in managing food security
 risks from climate change. *Food Secur.*, 7, 275–290, doi:10.1007/s12571-015-0435-z.
- Balmford, A., and Coauthors, 2018: The environmental costs and benefits of high-yield farming. *Nat. Sustain.*, doi:10.1038/s41893-018-0138-5.
- Balzan, M. V., G. Bocci, and A. C. Moonen, 2016: Utilisation of plant functional diversity in
 wildflower strips for the delivery of multiple agroecosystem services. *Entomol. Exp. Appl.*, 158, 304–319, doi:10.1111/eea.12403.
- BAPEN, 2012: Nutrition screening survey in the uk and republic of ireland in 2011. Redditch, UK, 1 76 pp.
- Barange, M., T. Bahri, M. C. M. Beveridge, K. L. Cochrane, S. Funge-Smith, and F. Poulain, 2018:
 Impacts of climate change on fisheries and aquaculture: synthesis of current knowledge, adaptation and mitigation options. FAO Fisheries and Aquaculture Technical Paper No. 627.
 Rome, Italy, 628 pp.
- Barrett, C. B., 2006: Food Aid's Intended and Unintended Consequences. Rome, Italy, 27 pp.
 http://www.fao.org/3/a-ag301t.pdf.
- Barriopedro, D., E. M. Fischer, J. Luterbacher, R. M. Trigo, and R. García-Herrera, 2011: The Hot
 Summer of 2010: Redrawing the Temperature Record Map of Europe. *Science (80-.).*, 332,
 220–224, doi:10.1126/science.1201224.
- Bartlett, S., 2008: Climate change and urban children: impacts and implications for adaptation in lowand middle-income countries. *Environ. Urban.*, 20, 501–519, doi:10.1177/0956247808096125.
 http://journals.sagepub.com/doi/10.1177/0956247808096125 (Accessed May 25, 2018).
- Batalla, I., M. T. Knudsen, L. Mogensen, Ó. del Hierro, M. Pinto, and J. E. Hermansen, 2015: Carbon
 footprint of milk from sheep farming systems in Northern Spain including soil carbon
 sequestration in grasslands. J. Clean. Prod., 104, 121–129,
 doi:10.1016/J.JCLEPRO.2015.05.043.
- 47 https://www.sciencedirect.com/science/article/pii/S0959652615005909 (Accessed April 17, 2019).

1Bates, B., C. Roberts, H. Lepps, and L. Porter, 2017: The Food and You Survey Wave 4 Combined2Report for England, Wales and Northern Ireland.3https://www.food.gov.uk/sites/default/files/media/document/food-and-you-w4-combined-4report_0.pdf (Accessed October 8, 2018).

Batima, P., L. Natsagdorj, and N. Batnasan, 2008: Vulnerability of Mongolia's Pastoralists to Climate
Extrems and Changes. *Climate Change and Vulnerability and Adaptation*, N. Leary, C. Conde,
J. Kulkarni, A. Nyong, and J. Pulin, Eds., Earthscan/Taylor and Francis, London, 67–87
https://books.google.es/books?hl=es&lr=&id=yUb5AQAAQBAJ&oi=fnd&pg=PA67&dq=pasto
ralist+climate+change&ots=tuXQQ4agcx&sig=c45GUR0Ak0OtBBGFu4cWfStCxCk#v=onepa
ge&q=pastoralist climate change&f=false (Accessed March 15, 2019).

- Battersby, J., 2012: Beyond the food desert: finding ways to speak about urban food security in south
 africa. *Geogr. Ann. Ser. B, Hum. Geogr.*, 94, 141–159, doi:10.1111/j.1468-0467.2012.00401.x.
 https://www.tandfonline.com/doi/full/10.1111/j.1468-0467.2012.00401.x (Accessed March 20,
 2019).
- Battilani, P., and Coauthors, 2016: Aflatoxin B1 contamination in maize in Europe increases due to
 climate change. *Sci. Rep.*, 6, 24328, doi:10.1038/srep24328.
 http://www.nature.com/articles/srep24328 (Accessed January 8, 2018).
- Baynes, J., J. Herbohn, and W. Unsworth, 2017: Reforesting the grasslands of Papua New Guinea:
 The importance of a family-based approach. J. Rural Stud., 56, 124–131, doi:10.1016/J.JRURSTUD.2017.09.012.
- Bebber, D. P., 2015: Range-Expanding Pests and Pathogens in a Warming World. Annual Review of
 Phytopathology, Vol 53, N.K. VanAlfen, Ed., Vol. 53 of, 335–356.
- 23 —, and S. J. Gurr, 2015: Crop-destroying fungal and oomycete pathogens challenge food security.
 24 *Fungal Genet. Biol.*, **74**, 62–64, doi:10.1016/j.fgb.2014.10.012.
- T. Holmes, and S. J. Gurr, 2014: The global spread of crop pests and pathogens. *Glob. Ecol. Biogeogr.*, 23, 1398–1407, doi:10.1111/geb.12214.
- Bee, B. A., 2016: Power, perception, and adaptation: Exploring gender and social-environmental risk
 perception in northern Guanajuato, Mexico. *Geoforum*, 69, 71–80,
 doi:10.1016/J.GEOFORUM.2015.12.006.
- https://www.sciencedirect.com/science/article/pii/S0016718515301548?via%3Dihub (Accessed
 October 29, 2018).
- Beheshti, R., J. C. Jones-Smith, and T. Igusa, 2017: Taking dietary habits into account: A
 Computational method for modeling food choices that goes beyond price. *PLoS One*, 12, 1–13,
 doi:10.1371/journal.pone.0178348.
- Beletse, Y. G., and Coauthors, 2015: Projected Impacts of Climate Change Scenarios on the
 Production of Maize in Southern Africa: An Integrated Assessment Case Study of the
 Bethlehem District, Central Free State, South Africa. Handbook of Climate Change and
 agroecosystems: The Agricultural Model Intercomparison and Improvement Project Integrated
 Crop and Economic Assessments, Part 2, World Scientific, 125–157.
- Ben-Ari, T., J. Boé, P. Ciais, R. Lecerf, M. Van der Velde, and D. Makowski, 2018: Causes and implications of the unforeseen 2016 extreme yield loss in the breadbasket of France. *Nat. Commun.*, 9, 1627, doi:10.1038/s41467-018-04087-x.
 http://www.ncbi.nlm.nih.gov/pubmed/29691405 (Accessed April 4, 2019).
- Benjaminsen, T. A., K. Alinon, H. Buhaug, and J. T. Buseth, 2012: Does climate change drive landuse conflicts in the Sahel? *J. Peace Res.*, 49, 97–111, doi:10.1177/0022343311427343.
 http://journals.sagepub.com/doi/10.1177/0022343311427343 (Accessed March 15, 2019).
- Benkeblia, N., 2018: Climate Change and Crop Production. Foundations for Agroecosystem *Resilience*. N. Benkeblia, Ed. CRC Press, Boca Raton, FL: Taylor & Francis, 2018. | Series:
 Advances in agroecology, 207 pp. https://www.taylorfrancis.com/books/9781315391854

- 1 (Accessed March 9, 2019).
- Benton, T. G., and T. Bailey, 2019: The paradox of productivity: agricultural productivity promotes
 food system inefficiency. *Glob. Sustain.*, **In Press**.
- Benton, T. G., R. Bailey, A. Froggatt, R. King, B. Lee, and L. Wellesley, 2018: Designing sustainable
 landuse in a 1.5° world: the complexities of projecting multiple ecosystem services from land. *Curr. Opin. Environ. Sustain.*, 31, 88–95, doi:https://doi.org/10.1016/j.cosust.2018.01.011.
- Beringer, T., W. Lucht, and S. Schaphoff, 2011: Bioenergy production potential of global biomass
 plantations under environmental and agricultural constraints. *GCB Bioenergy*, 3, 299–312,
 doi:10.1111/j.1757-1707.2010.01088.x. http://doi.wiley.com/10.1111/j.1757-1707.2010.01088.x
 (Accessed April 17, 2019).
- Berke, P. R., and M. R. Stevens, 2016: Land Use Planning for Climate Adaptation : Theory and Practice. J. Plan. Educ. Res., 36, doi:10.1177/0739456X16660714.
- Bernstein, L. E., E. T. Auer, M. Wagner, and C. W. Ponton, 2008: Spatiotemporal dynamics of
 audiovisual speech processing. *Neuroimage*, 39, 423–435,
 doi:10.1016/j.neuroimage.2007.08.035.
- Bett, B., P. Kiunga, J. Gachohi, C. Sindato, D. Mbotha, T. Robinson, J. Lindahl, and D. Grace, 2017:
 Effects of climate change on the occurrence and distribution of livestock diseases. *Prev. Vet. Med.*, **137**, 119–129, doi:10.1016/j.prevetmed.2016.11.019.
 https://www.sciencedirect.com/science/article/pii/S0167587716306316 (Accessed October 20, 2018).
- Betts, R. A., and Coauthors, 2018: Changes in climate extremes, fresh water availability and
 vulnerability to food insecurity projected at 1.5°C and 2°C global warming with a higherresolution global climate model. *Philos. Trans. R. Soc. A Math. Eng. Sci.*, 376, 20160452,
 doi:10.1098/rsta.2016.0452.
- http://rsta.royalsocietypublishing.org/lookup/doi/10.1098/rsta.2016.0452 (Accessed April 16, 2019).
- 27 Beuchle, R., R. C. Grecchi, Y. E. Shimabukuro, R. Seliger, H. D. Eva, E. Sano, and F. Achard, 2015: 28 Land cover changes in the Brazilian Cerrado and Caatinga biomes from 1990 to 2010 based on a 29 systematic remote sensing sampling approach. Appl. Geogr., 58, 116–127, 30 doi:10.1016/J.APGEOG.2015.01.017.
- https://www.sciencedirect.com/science/article/pii/S0143622815000284?via%3Dihub (Accessed
 May 18, 2018).
- Bhat, Z. F., S. Kumar, and H. Fayaz, 2015: In vitro meat production: Challenges and benefits over
 conventional meat production. *J. Integr. Agric.*, 14, 241–248, doi:10.1016/S20953119(14)60887-X. https://www.sciencedirect.com/science/article/pii/S209531191460887X
 (Accessed November 4, 2018).
- Bhatta, G. D., and P. K. Aggarwal, 2016: Coping with weather adversity and adaptation to climatic
 variability: a cross-country study of smallholder farmers in South Asia. *Clim. Dev.*, 8, 145–157,
 doi:10.1080/17565529.2015.1016883. https://doi.org/10.1080/17565529.2015.1016883.
- Bhattacharyya, P. N., M. P. Goswami, and L. H. Bhattacharyya, 2016: Perspective of beneficial
 microbes in agriculture under changing climatic scenario: A review. J. Phytol., 8, 26–41,
 doi:10.19071/jp.2016.v8.3022.
- Biesbroek, S., H. B. Bueno-de-Mesquita, P. H. M. Peeters, W. M. Verschuren, Y. T. van der Schouw,
 G. F. H. Kramer, M. Tyszler, and E. H. M. Temme, 2014: Reducing our environmental footprint
 and improving our health: greenhouse gas emission and land use of usual diet and mortality in
 EPIC-NL: a prospective cohort study. *Environ. Health*, 13, 27, doi:10.1186/1476-069X-13-27.
 http://www.scopus.com/inward/record.url?eid=2-s2.0-84907670666&partnerID=tZOtx3y1.
- 48 Biggs, E. M., E. L. Tompkins, J. Allen, C. Moon, and R. Allen, 2013: Agricultural adaptation to 49 climate change: observations from the Mid-Hills of Nepal. *Clim. Dev.*, **5**, 165–173,

1

- doi:10.1080/17565529.2013.789791.
- http://www.tandfonline.com/doi/abs/10.1080/17565529.2013.789791 (Accessed November 1, 2018).
- Bioversity International, 2016: Mainstreaming Agrobiodiversity in Sustainable Food Systems:
 Scientific Foundations for an Agrobiodiversity Index-Summary. 30 pp.
- Birney, C. I., K. F. Franklin, F. T. Davidson, and M. E. Webber, 2017: An assessment of individual
 foodprints attributed to diets and food waste in the United States. *Environ. Res. Lett.*, 12, 105008, doi:10.1088/1748-9326/aa8494. http://stacks.iop.org/1748-9326/12/i=10/a=105008.
- Bisbis, M. B., N. Gruda, and M. Blanke, 2018: Potential impacts of climate change on vegetable
 production and product quality A review. J. Clean. Prod., 170, 1602–1620,
 doi:10.1016/j.jclepro.2017.09.224.
- Blanchard, J. L., and Coauthors, 2017: Linked sustainability challenges and trade-offs among
 fisheries, aquaculture and agriculture. *Nat. Ecol. Evol.*, 1, 1240–1249, doi:10.1038/s41559-017 0258-8.
- Blanco Sepúlveda, R., and A. Aguilar Carrillo, 2016: The erosion threshold for a sustainable
 agriculture in cultures of bean (*Phaseolus vulgaris* L.) under conventional tillage and no-tillage
 in Northern Nicaragua. *Soil Use Manag.*, **32**, 368–380, doi:10.1111/sum.12271.
 http://doi.wiley.com/10.1111/sum.12271 (Accessed April 24, 2019).
- Bloom, A. J., M. Burger, B. A. Kimball, and P. J. Pinter, 2014: Nitrate assimilation is inhibited by
 elevated CO2in field-grown wheat. *Nat. Clim. Chang.*, 4, 477–480, doi:10.1038/nclimate2183.
- Bloom, D. E., S. Chatterji, P. Kowal, P. Lloyd-Sherlock, M. McKee, B. Rechel, L. Rosenberg, and J.
 P. Smith, 2015: Macroeconomic implications of population ageing and selected policy responses. *Lancet*, 385, 649–657.
- Bobojonov, I., and A. Aw-Hassan, 2014: Impacts of climate change on farm income security in
 Central Asia: An integrated modeling approach. *Agric. Ecosyst. Environ.*, 188, 245–255,
 doi:10.1016/j.agee.2014.02.033. http://dx.doi.org/10.1016/j.agee.2014.02.033.
- Bocco, G., and B. M. Napoletano, 2017: The prospects of terrace agriculture as an adaptation to climate change in Latin America. *Geogr. Compass*, **11**, 1–13, doi:10.1111/gec3.12330.
- Bodin, P., S. Olin, T. a. M. Pugh, and a. Arneth, 2016: Accounting for interannual variability in agricultural intensification: The potential of crop selection in Sub-Saharan Africa. *Agric. Syst.*, 148, 159–168, doi:10.1016/j.agsy.2016.07.012.
- de Boer, I., and Coauthors, 2011: Greenhouse gas mitigation in animal production: towards an
 integrated life cycle sustainability assessment. *Curr. Opin. Environ. Sustain.*, 3, 423–431,
 doi:10.1016/J.COSUST.2011.08.007.
- de Boer, J., H. Schösler, and H. Aiking, 2014: "Meatless days" or "less but better"? Exploring
 strategies to adapt Western meat consumption to health and sustainability challenges. *Appetite*, **76**, 120–128, doi:10.1016/J.APPET.2014.02.002.
 https://www.sciencedirect.com/science/article/pii/S0195666314000907 (Accessed April 8,
 2019).
- Boerema, A., A. Peeters, S. Swolfs, F. Vandevenne, S. Jacobs, J. Staes, and P. Meire, 2016: Soybean
 Trade: Balancing Environmental and Socio-Economic Impacts of an Intercontinental Market. *PLoS One*, **11**, e0155222, doi:10.1371/journal.pone.0155222.
 https://dx.plos.org/10.1371/journal.pone.0155222 (Accessed November 5, 2018).
- Boettcher, P. J., and Coauthors, 2015: Genetic resources and genomics for adaptation of livestock to
 climate change STRATEGIES. *Front. Genet.*, 5, 2014–2016, doi:10.3389/fgene.2014.00461.
- Boetto, H., and J. McKinnon, 2013: Rural Women and Climate Change: A Gender-inclusive
 Perspective. *Aust. Soc. Work*, 66, 234–247, doi:10.1080/0312407X.2013.780630.
 http://www.tandfonline.com/doi/abs/10.1080/0312407X.2013.780630 (Accessed March 20,

- 1 2019).
- Bogaerts, M., L. Cirhigiri, I. Robinson, M. Rodkin, R. Hajjar, C. Costa Junior, and P. Newton, 2017:
 Climate change mitigation through intensified pasture management: Estimating greenhouse gas
 emissions on cattle farms in the Brazilian Amazon. J. Clean. Prod., 162, 1539–1550,
 doi:10.1016/J.JCLEPRO.2017.06.130.
- https://www.sciencedirect.com/science/article/pii/S0959652617313008 (Accessed May 18, 2018).
- 8 van den Bold, M., A. Dillon, D. Olney, M. Ouedraogo, A. Pedehombga, and A. Quisumbing, 2015: 9 Can Integrated Agriculture-Nutrition Programmes Change Gender Norms on Land and Asset 10 Burkina Ownership? Evidence from Faso. J Dev. Stud. 51. 1155-1174. 11 doi:10.1080/00220388.2015.1036036.
- 12 http://www.tandfonline.com/doi/full/10.1080/00220388.2015.1036036 (Accessed October 29, 2018).
- Bond, H., and Coauthors, 2018: Developing a Global Compendium on Water Quality Guidelines. 1 79 pp. https://www.iwra.org/wp-content/uploads/2018/11/WQ-compendium-final-1.pdf
 (Accessed April 24, 2019).
- Boone, R. B., R. T. Conant, J. Sircely, P. K. Thornton, and M. Herrero, 2017: Climate Change
 Impacts on Selected Global Rangeland Ecosystem Services. *Glob. Chang. Biol.*,
 doi:10.1111/gcb.13995. http://doi.wiley.com/10.1111/gcb.13995 (Accessed December 21,
 2017).
- Boucher, D., and D. Chi, 2018: Amazon Deforestation in Brazil: What Has Not Happened and How
 the Global Media Covered It. *Trop. Conserv. Sci.*, **11**, 1940082918794325,
 doi:10.1177/1940082918794325. https://doi.org/10.1177/1940082918794325.
- Bouroncle, C., P. Imbach, B. Rodríguez-Sánchez, C. Medellín, A. Martinez-Valle, and P. Läderach,
 2017: Mapping climate change adaptive capacity and vulnerability of smallholder agricultural
 livelihoods in Central America: ranking and descriptive approaches to support adaptation
 strategies. *Clim. Change*, 141, 123–137, doi:10.1007/s10584-016-1792-0.
 http://link.springer.com/10.1007/s10584-016-1792-0 (Accessed April 16, 2019).
- Bowles, N., S. Alexander, and M. Hadjikakou, 2019: The livestock sector and planetary boundaries:
 A "limits to growth" perspective with dietary implications. *Ecol. Econ.*, 160, 128–136, doi:10.1016/J.ECOLECON.2019.01.033.
- Brandt, M., and Coauthors, 2018: Reduction of tree cover in West African woodlands and promotion
 in semi-arid farmlands. *Nat. Geosci.*, **11**, 328–333, doi:10.1038/s41561-018-0092-x.
 https://doi.org/10.1038/s41561-018-0092-x.
- Brashares, J. S., P. Arcese, M. K. Sam, P. B. Coppolillo, a R. E. Sinclair, and A. Balmford, 2004:
 Bushmeat hunting, wildlife declines, and fish supply in West Africa. *Science (80-.).*, **306**, 1180–1183, doi:10.1126/science.1102425.
- Breisinger, C., O. Ecker, J.-F. Trinh Tan, and others, 2015: Conflict and food insecurity: How do we
 break the links? *IFPRI B. chapters*, 51–60.
- 40Bren d'Amour, C., and Coauthors, 2017: Future urban land expansion and implications for global41croplands. Proc. Natl. Acad. Sci., 114, 893942http://www.pnas.org/content/114/34/8939.abstract.
- Brodt, S., K. J. Kramer, A. Kendall, and G. Feenstra, 2013: Comparing environmental impacts of
 regional and national-scale food supply chains: A case study of processed tomatoes. *Food Policy*, 42, 106–114, doi:https://doi.org/10.1016/j.foodpol.2013.07.004.
 http://www.sciencedirect.com/science/article/pii/S0306919213001012.
- Brooks, J., and A. Matthews, 2015: Trade Dimensions of Food Security. *OECD Food, Agric. Fish. Pap.*, 1–45, doi:10.1787/5js65xn790nv-en.

- Brown, B., I. Nuberg, and R. Llewellyn, 2017a: Negative evaluation of conservation agriculture:
 perspectives from African smallholder farmers. *Int. J. Agric. Sustain.*, 15, 467–481, doi:10.1080/14735903.2017.1336051.
- 4 https://www.tandfonline.com/doi/full/10.1080/14735903.2017.1336051 (Accessed October 29, 2018).
- Brown, M. E., 2016: Remote sensing technology and land use analysis in food security assessment
 security assessment. 4248, doi:10.1080/1747423X.2016.1195455.
- Brown, M. E., E. R. Carr, K. L. Grace, K. Wiebe, C. C. Funk, W. Attavanich, P. Backlund, and L.
 Buja, 2017b: Do markets and trade help or hurt the global food system adapt to climate change? *Food Policy*, **68**, 154–159, doi:10.1016/j.foodpol.2017.02.004.
 http://dx.doi.org/10.1016/j.foodpol.2017.02.004.
- Brunner, S. H., and A. Grêt-Regamey, 2016: Policy strategies to foster the resilience of mountain
 social-ecological systems under uncertain global change. *Environ. Sci. Policy*, 66, 129–139,
 doi:10.1016/j.envsci.2016.09.003. http://dx.doi.org/10.1016/j.envsci.2016.09.003.
- Bryan, E., and J. A. Behrman, 2013: Community-based adaptation to climate change: A theoretical
 framework, overview of key issues and discussion of gender differentiated priorities and
 participation. Washington, D.C.,.
- Bryngelsson, D., F. Hedenus, D. Johansson, C. Azar, and S. Wirsenius, 2017: How Do Dietary
 Choices Influence the Energy-System Cost of Stabilizing the Climate? *Energies*, 10, 182, doi:10.3390/en10020182. http://www.mdpi.com/1996-1073/10/2/182.
- Buckwell, A., and Coauthors, 2014: The Sustainable Intensification of European Agriculture: A
 review sponsored by The Rise Foundation. 98 pp.
- Buggy, L., and K. E. McNamara, 2016: The need to reinterpret "community" for climate change
 adaptation: a case study of Pele Island, Vanuatu. *Clim. Dev.*, 8, 270–280,
 doi:10.1080/17565529.2015.1041445.
- Buhaug, H., 2016: Climate change and conflict: taking stock. *Peace Econ. Peace Sci. Public Policy*,
 27 22, 331–338.
- Bungenstab, D. J., 2012: Pecuária de corte brasileira: redução do aquecimento global pela eficiência
 dos sistemas de produção. Brasilia, Brasil: Embrapa Gado de Corte,.
- Burney, J., and V. Ramanathan, 2014: Recent climate and air pollution impacts on Indian agriculture.
 doi:10.1073/pnas.1317275111. http://www.pnas.org/content/pnas/111/46/16319.full.pdf
 (Accessed May 6, 2018).
- Burnham, M., and Z. Ma, 2016: Linking smallholder farmer climate change adaptation decisions to
 development. *Clim. Dev.*, **8**, 289–311, doi:10.1080/17565529.2015.1067180.
 https://doi.org/10.1080/17565529.2015.1067180.
- Burns, W., and S. Nicholson, 2017: Bioenergy and carbon capture with storage (BECCS): the
 prospects and challenges of an emerging climate policy response. *J. Environ. Stud. Sci.*, 7, 527–
 534, doi:10.1007/s13412-017-0445-6. http://link.springer.com/10.1007/s13412-017-0445-6.
- Byerlee, D., J. Stevenson, and N. Villoria, 2014: Does intensification slow crop land expansion or
 encourage deforestation? *Glob. Food Sec.*, 3, 92–98, doi:10.1016/J.GFS.2014.04.001.
 https://www.sciencedirect.com/science/article/pii/S221191241400011X (Accessed March 8, 2018).
- CABI, 2019: About Plantwise. https://www.plantwise.org/about-plantwise/ (Accessed March 5, 2019).
- Caldeira, S., S. S. Bonsmann, I. Bakogianni, C. Gauci, A. Calleja, and A. Furtado, 2017: *Public Procurement of Food for Health.* 86 pp. https://ec.europa.eu/jrc/sites/jrcsh/files/public procurement-food-health-technical-report.pdf.

Calori, A., and A. Magarini, 2015: Food and the cities: politiche del cibo per città sostenibili.
 Edizioni Ambiente,.

Calvet-Mir, L., and Coauthors, 2018: The Contribution of Traditional Agroecological Knowledge as a
 Digital Commons to Agroecological Transitions: The Case of the CONECT-e Platform.
 Sustainability, 10, 3214, doi:10.3390/su10093214. http://www.mdpi.com/2071-1050/10/9/3214
 (Accessed March 2, 2019).

- Caminade, C., J. van Dijk, M. Baylis, and D. Williams, 2015: Modelling recent and future climatic
 suitability for fasciolosis in Europe. *Geospat. Health*, 2, 301–308.
- Cammarano, D., and Coauthors, 2016: Uncertainty of wheat water use: Simulated patterns and
 sensitivity to temperature and CO2. *F. Crop. Res.*, **198**, 80–92, doi:10.1016/j.fcr.2016.08.015.
 http://dx.doi.org/10.1016/j.fcr.2016.08.015.
- 12Campbell, B. M., and Coauthors, 2016: Reducing risks to food security from climate change. Glob.13FoodSec.,11,34–43,doi:10.1016/j.gfs.2016.06.002.14http://linkinghub.elsevier.com/retrieve/pii/S2211912415300262.
- Campbell, J., R. Bedford, and R. Bedford, 2014: Migration and Climate Change in Oceania. *People on the Move in a Changing Climate: The Regional Impact of Environmental Change on Migration*, E. Piguet and F. Laczko, Eds., Springer Netherlands, Dordrecht, 177–204
 https://doi.org/10.1007/978-94-007-6985-4_8.
- Campbell, J. R., 2014: Climate-Change Migration in the Pacific. Contemp. Pac., 26, 1–28, doi:10.1353/cp.2014.0023.
- 21 http://muse.jhu.edu/content/crossref/journals/contemporary_pacific/v026/26.1.campbell.html.
- Campbell, J. R., 2015: Development, global change and traditional food security in Pacific Island
 countries. *Reg. Environ. Chang.*, 15, 1313–1324, doi:10.1007/s10113-014-0697-6.
- Campillo, G., M. Mullan, and L. Vallejo, 2017: Climate Change Adaptation and Financial Protection.
 OECD Environ. Work. Pap.,.
- Canto, T., M. A. Aranda, and A. Fereres, 2009: Climate change effects on physiology and population
 processes of hosts and vectors that influence the spread of hemipteran-borne plant viruses. *Glob. Chang. Biol.*, 15, 1884–1894, doi:10.1111/j.1365-2486.2008.01820.x.
- Cardoso, A. S., A. Berndt, A. Leytem, B. J. R. Alves, I. das N. O. de Carvalho, L. H. de Barros
 Soares, S. Urquiaga, and R. M. Boddey, 2016: Impact of the intensification of beef production in
 Brazil on greenhouse gas emissions and land use. *Agric. Syst.*, 143, 86–96,
 doi:10.1016/j.agsy.2015.12.007.
- 33 https://linkinghub.elsevier.com/retrieve/pii/S0308521X15300652.
- Carlson, K. M., and Coauthors, 2017: Greenhouse gas emissions intensity of global croplands. *Nat. Clim. Chang.*, 7, 63–72, doi:10.1038/nclimate3158.
- Carvalho, P. C. de F., and B. Dedieu, 2014: Integrated crop–livestock systems: Strategies to achieve
 synergy between agricultural production and environmental quality. *Agric. Ecosyst. Environ.*,
 190, 4–8, doi:10.1016/J.AGEE.2013.08.009.
- Carvalho, R., M. Adami, S. Amaral, F. G. Bezerra, and A. P. D. de Aguiar, 2019: Changes in
 secondary vegetation dynamics in a context of decreasing deforestation rates in Pará, Brazilian
 Amazon. *Appl. Geogr.*, **106**, 40–49, doi:10.1016/J.APGEOG.2019.03.001.
- 42 Casado-Vara, R., J. Prieto, F. De la Prieta, and J. M. Corchado, 2018: How blockchain improves the
 43 supply chain: case study alimentary supply chain. *Procedia Comput. Sci.*, 134, 393–398,
 44 doi:10.1016/J.PROCS.2018.07.193.
- https://www.sciencedirect.com/science/article/pii/S187705091831158X (Accessed April 17, 2019).
- 47 Castañé, S., and A. Antón, 2017: Assessment of the nutritional quality and environmental impact of 48 two food diets: A Mediterranean and a vegan diet. J. Clean. Prod.,

- 1 doi:10.1016/j.jclepro.2017.04.121.
- 2 http://linkinghub.elsevier.com/retrieve/pii/S095965261730848X.
- Cawthorn, D.-M., and L. C. Hoffman, 2015: The bushmeat and food security nexus: A global account
 of the contributions, conundrums and ethical collisions. *Food Res. Int.*, v. 76, 906-925–2015
 v.76, doi:10.1016/j.foodres.2015.03.025.
- 6 CCAFS, 2012: Agriculture's role in both adaptation and mitigation discussed during climate talks.
- CDP, 2018: Tracking climate progress 2017 CDP. https://www.cdp.net/en/research/global-reports/tracking-climate-progress-2017 (Accessed May 30, 2018).
- 9 —, 2019: Carbon Disclosure Project. https://www.cdp.net/en (Accessed April 24, 2019).
- Ceddia, M. G., S. Sedlacek, N. O. Bardsley, and S. Gomez-y-Paloma, 2013: Sustainable agricultural intensification or Jevons paradox? The role of public governance in tropical South America.
 Glob. Environ. Chang., 23, 1052–1063, doi:10.1016/j.gloenvcha.2013.07.005.
 https://linkinghub.elsevier.com/retrieve/pii/S0959378013001118.
- Ceglar, A., A. Toreti, C. Prodhomme, M. Zampieri, M. Turco, and F. J. Doblas-Reyes, 2018: Land surface initialisation improves seasonal climate prediction skill for maize yield forecast. *Sci. Rep.*, 8, 1322, doi:10.1038/s41598-018-19586-6. https://doi.org/10.1038/s41598-018-19586-6.
- Celentano, D., and Coauthors, 2017: Towards zero deforestation and forest restoration in the Amazon
 region of Maranhão state, Brazil. *Land use policy*, 68, 692–698,
 doi:10.1016/J.LANDUSEPOL.2017.07.041.
- https://www.sciencedirect.com/science/article/pii/S0264837717302296?via%3Dihub (Accessed
 May 18, 2018).
- Chabejong, N. E., 2016: A Review on the Impact of Climate Change on Food Security and
 Malnutrition in the Sahel Region of Cameroon. *Climate Change and Health*, Springer, 133–148.
- Chadwick, V., 2017: Banks to incentivize sustainable supply chains under DFID-backed pilot |
 Devex. https://www.devex.com/news/banks-to-incentivize-sustainable-supply-chains-under dfid-backed-pilot-91730 (Accessed April 24, 2019).
- Chalak, A., C. Abou-Daher, J. Chaaban, and M. G. Abiad, 2016: The global economic and regulatory
 determinants of household food waste generation: A cross-country analysis. *Waste Manag.*, 48,
 418–422, doi:10.1016/J.WASMAN.2015.11.040.
 https://www.sciencedirect.com/science/article/pii/S0956053X15302221 (Accessed November 5,
- 31 2018).
 32 Chalica S and A Narannanawa 2016: Climate change adaptation in agriculture: A computable
- Chalise, S., and A. Naranpanawa, 2016: Climate change adaptation in agriculture: A computable
 general equilibrium analysis of land-use change in Nepal. *Land use policy*, 59, 241–250,
 doi:10.1016/j.landusepol.2016.09.007. http://dx.doi.org/10.1016/j.landusepol.2016.09.007.
- Challinor, A., W. N. Adger, T. G. Benton, D. Conway, M. Joshi, and D. Frame, 2018: Transmission
 of climate risks across sectors and borders. *Philos. Trans. R. Soc. A Math. Phys. Eng. Sci.*,.
- Challinor, A. J., and Coauthors, 2016: UK Climate Change Risk Assessment Evidence Report:
 Chapter 7, International Dimensions. Report prepared for the Adaptation Sub-Committee of the
 Committee on Climate Change. London, UK, 85 pp pp.
- Charan, D., M. Kaur, and P. Singh, 2017: Customary Land and Climate Change Induced Relocation—
 A Case Study of Vunidogoloa Village, Vanua Levu, Fiji. *Climate Change Adaptation in Pacific Countries*, 19–34 http://link.springer.com/10.1007/978-3-319-50094-2.
- Charles, A., P. Rochette, J. K. Whalen, D. A. Angers, M. H. Chantigny, and N. Bertrand, 2017:
 Global nitrous oxide emission factors from agricultural soils after addition of organic
 amendments: A meta-analysis. *Agric. Ecosyst. Environ.*, 236, 88–98,
 doi:10.1016/J.AGEE.2016.11.021.
- 47 https://www.sciencedirect.com/science/article/pii/S0167880916305795 (Accessed May 25, 2018).

- Chartzoulakis, K., and M. Bertaki, 2015: Sustainable Water Management in Agriculture under
 Climate Change. Agric. Agric. Sci. Procedia, 4, 88–98, doi:10.1016/j.aaspro.2015.03.011.
 http://linkinghub.elsevier.com/retrieve/pii/S2210784315000741.
- Chatterjee, N., P. K. R. Nair, S. Chakraborty, and V. D. Nair, 2018: Changes in soil carbon stocks
 across the Forest-Agroforest-Agriculture/Pasture continuum in various agroecological regions:
 A meta-analysis. *Agric. Ecosyst. Environ.*, 266, 55–67.
- Chen, Y., and Coauthors, 2018: Great uncertainties in modeling grazing impact on carbon sequestration: a multi-model inter-comparison in temperate Eurasian Steppe. *Environ. Res. Lett.*, **13**, 75005, doi:10.1088/1748-9326/aacc75. http://stacks.iop.org/1748-9326/13/i=7/a=075005?key=crossref.8c1ea2666d647d78ac753b12554f5bb7.
- Chhetri, N., P. Chaudhary, P. R. Tiwari, and R. B. Yadaw, 2012: Institutional and technological innovation: Understanding agricultural adaptation to climate change in Nepal. *Appl. Geogr.*, 33, 142–150, doi:10.1016/J.APGEOG.2011.10.006.
- http://www.sciencedirect.com/science/article/pii/S0143622811001834 (Accessed January 11, 2018).
- Chivenge, P., T. Mabhaudhi, A. T. Modi, and P. Mafongoya, 2015: The potential role of neglected
 and underutilised crop species as future crops under water scarce conditions in Sub-Saharan
 Africa. Int. J. Environ. Res. Public Health, 12, 5685–5711, doi:10.3390/ijerph120605685.
- Christmann, S., and Coauthors, 2009: Food security and climate change in Central Asia and the
 Caucasus. Tashkent, Uzbekistan, 75 pp pp.
- Chuwah, C., T. van Noije, D. P. van Vuuren, E. Stehfest, and W. Hazeleger, 2015: Global impacts of
 surface ozone changes on crop yields and land use. *Atmos. Environ.*, **106**, 11–23,
 doi:10.1016/j.atmosenv.2015.01.062. http://dx.doi.org/10.1016/j.atmosenv.2015.01.062.
- CIPHET, 2007: Vision 2025 CIPHET Perspective Plan, Central Institute of Post Harvest
 Engineering and Technology. P.O. PAU, LUDHIANA 141 004, 74 pp.
 https://www.ciphet.in/upload/files/vision_2025.pdf.
- Clapp, J., 2016: Food security and international trade--Unpacking disputed narratives. Background
 paper prepared for The State of Agricultural Commodity Markets 2015--16. FAO: Rome.
- 29 Clay, E., 2006: Is food aid effective? *Id21 insights*, **61**, 6.
- Clémençon, R., 2016: The Two Sides of the Paris Climate Agreement : Dismal Failure or Historic
 Breakthrough ? doi:10.1177/1070496516631362.
- Clemens, M., J. Rijke, A. Pathirana, and J. Evers, 2015: Uncorrected Proof Uncorrected Proof. J.
 Water Clim. Chang., 1–13, doi:10.2166/wcc.2015.004.
- 34 De Clercq, D., Z. Wen, F. Fan, and L. Caicedo, 2016: Biomethane production potential from 35 restaurant food waste in megacities and project level-bottlenecks: A case study in Beijing. 59, 1676–1685, 36 Rev., doi:10.1016/J.RSER.2015.12.323. Renew. Sustain. Energy 37 https://www.sciencedirect.com/science/article/pii/S1364032115017062 (Accessed May 30, 38 2018).
- Clune, S., E. Crossin, and K. Verghese, 2017: Systematic review of greenhouse gas emissions for
 different fresh food categories. *J. Clean. Prod.*, 140, 766–783,
 doi:10.1016/j.jclepro.2016.04.082.
- 42 Cohen, M. J., and J. L. Garrett, 2010: The food price crisis and urban food (in)security. *Environ.* 43 *Urban.*, 22, 467–482, doi:10.1177/0956247810380375.
 44 http://journals.sagepub.com/doi/10.1177/0956247810380375 (Accessed November 3, 2018).
- Cohn, A. S., A. Mosnier, P. Havlik, H. Valin, M. Herrero, E. Schmid, M. O'Hare, and M. Obersteiner,
 2014: Cattle ranching intensification in Brazil can reduce global greenhouse gas emissions by
 sparing land from deforestation. *Proc. Natl. Acad. Sci.*, **111**, 7236–7241,
 doi:10.1073/pnas.1307163111.

- Coleman-Jensen, A., M. P. Rabbitt, C. A. Gregory, and A. Singh, 2018: *Household Food Security in* the United States in 2017, ERR-256. 44 pp pp. www.ers.usda.gov (Accessed October 8, 2018).
- Čolović, D., S. Rakita, V. Banjac, O. Đuragić, and I. Čabarkapa, 2019: Plant Food By-Products as
 Feed: Characteristics, Possibilities, Environmental Benefits, and Negative Sides. *Food Rev. Int.*,
 1–27, doi:10.1080/87559129.2019.1573431.
- Conant, R. T., 2010: Challenges and opportunities for carbon sequestration in grassland systems A
 technical report on grassland management and climate change mitigation. Rome, 1-65 pp.
 https://pdfs.semanticscholar.org/9223/6427bd051d05cb2e5f5da13e3d68723c86cb.pdf (Accessed
 April 17, 2019).
- Connell, J., 2015: Vulnerable islands: Climate change, tectonic change, and changing livelihoods in
 the Western Pacific. *Contemp. Pac.*, 27, 1–36, doi:10.1353/cp.2015.0014.
- 12 —, 2016: Last days in the Carteret Islands? Climate change, livelihoods and migration on coral
 13 atolls. *Asia Pac. Viewp.*, **57**, 3–15, doi:10.1111/apv.12118.
 14 http://doi.wiley.com/10.1111/apv.12118 (Accessed April 16, 2019).
- 15ConservationEvidence,2019:ConservationEvidence:Synopses.16https://www.conservationevidence.com/synopsis/index (Accessed April 24, 2019).Synopses.
- Le Conte, Y., and M. Navajas, 2008: Climate change: impact on honey bee populations and diseases.
 Rev. Sci. Tech., 27, 485–497, 499–510. http://www.ncbi.nlm.nih.gov/pubmed/18819674
 (Accessed October 29, 2018).
- 20 Conway, G., 2013: Sustainable Intensification: A New Paradigm for African Agriculture. Montpelllier
 21 Panel.
- Cook, B. I., K. J. Anchukaitis, R. Touchan, D. M. Meko, and E. R. Cook, 2016: Spatiotemporal
 drought variability in the Mediterranean over the last 900 years. *J. Geophys. Res. Atmos.*, 121,
 24 2060–2074, doi:10.1002/2015JD023929. http://doi.wiley.com/10.1002/2015JD023929
 25 (Accessed May 22, 2018).
- Cook, S., L. Silici, B. Adolph, and S. Walker, 2015: *Sustainable intensification revisited*. IIED, 32 pp. http://pubs.iied.org/pdfs/146511IED.pdf.
- Coomes, O., S. McGuire, E. Garine, S. Caillon, D. M.-F. Policy, and undefined 2015, Farmer seed
 networks make a limited contribution to agriculture? Four common misconceptions. *Elsevier*,.
- Coomes, O. T., and Coauthors, 2015: Farmer seed networks make a limited contribution to
 agriculture? Four common misconceptions. *Food Policy*, 56, 41–50,
 doi:10.1016/J.FOODPOL.2015.07.008.
- Coumou, D., V. Petoukhov, S. Rahmstorf, S. Petri, and H. J. Schellnhuber, 2014: Quasi-resonant circulation regimes and hemispheric synchronization of extreme weather in boreal summer.
 Proc. Natl. Acad. Sci., **111**, 12331–12336, doi:10.1073/pnas.1412797111.
 http://www.pnas.org/content/111/34/12331.abstract.
- Cramer, W., G. W. Yohe, M. Auffhammer, C. Huggel, U. Molau, M. A. F. da S. Dias, and R.
 Leemans, 2014: Detection and attribution of observed impacts. *Climate Climate Change 2014: Impacts, Adaptation, and Vulnerability*, Cambridge University Press, 979–1038.
- 40 Craven, L. K., 2015: Migration-affected change and vulnerability in rural Vanuatu. *Asia Pac. Viewp.*,
 41 56, 223–236, doi:10.1111/apv.12066.
- 42 Creutzig, F., B. Fernandez, H. Haberl, R. Khosla, Y. Mulugetta, and K. C. Seto, 2016: Beyond
 43 Technology: Demand-Side Solutions for Climate Change Mitigation. *Annu. Rev. Environ.*44 *Resour.*, **41**, 173–198, doi:10.1146/annurev-environ-110615-085428.
 45 http://www.annualreviews.org/doi/10.1146/annurev-environ-110615-085428.
- Crews, T. E., W. Carton, and L. Olsson, 2018: Is the future of agriculture perennial? Imperatives and
 opportunities to reinvent agriculture by shifting from annual monocultures to perennial

- 1 polycultures. *Glob. Sustain.*, **1**, e11, doi:DOI: 10.1017/sus.2018.11. 2 https://www.cambridge.org/core/article/is-the-future-of-agriculture-perennial-imperatives-and-3 opportunities-to-reinvent-agriculture-by-shifting-from-annual-monocultures-to-perennial-4 polycultures/0F69B1DBF3493462B4D46EB8F0F541EE.
- Cruz-Blanco, M., C. Santos, P. Gavilán, and I. J. Lorite, 2015: Uncertainty in estimating reference
 evapotranspiration using remotely sensed and forecasted weather data under the climatic
 conditions of Southern Spain. *Int. J. Climatol.*, 35, 3371–3384, doi:10.1002/joc.4215.
- 8 Curtis, P. G., C. M. Slay, N. L. Harris, A. Tyukavina, and M. C. Hansen, 2018: Classifying drivers of
 9 global forest loss. *Science* (80-.)., 361, 1108–1111, doi:10.1126/science.aau3445.
 10 http://science.sciencemag.org/content/361/6407/1108.
- 11
 Dagevos, H., and J. Voordouw, 2013: Sustainability and meat consumption: is reduction realistic?

 12
 Sustain. Sci. Pract. Policy, 9, 60–69, doi:10.1080/15487733.2013.11908115.

 13
 https://www.tandfonline.com/doi/full/10.1080/15487733.2013.11908115 (Accessed April 5, 2019).
- Daioglou, V., J. C. Doelman, B. Wicke, A. Faaij, and D. P. van Vuuren, 2019: Integrated assessment
 of biomass supply and demand in climate change mitigation scenarios. *Glob. Environ. Chang.*,
 54, 88–101, doi:10.1016/J.GLOENVCHA.2018.11.012.
- DaMatta, F. M., A. Grandis, B. C. Arenque, and M. S. Buckeridge, 2010: Impacts of climate changes
 on crop physiology and food quality. *Food Res. Int.*, 43, 1814–1823,
 doi:10.1016/J.FOODRES.2009.11.001.
- https://www.sciencedirect.com/science/article/pii/S0963996909003421 (Accessed April 23, 2018).
- Darmon, N., and A. Drewnowski, 2015: Contribution of food prices and diet cost to socioeconomic
 disparities in diet quality and health: a systematic review and analysis. *Nutr. Rev.*, 73, 643–660,
 doi:10.1093/nutrit/nuv027. +.
- Darnton-Hill, I., and B. Cogill, 2010: Maternal and Young Child Nutrition Adversely Affected by
 External Shocks Such As Increasing Global Food Prices. J. Nutr., 140, 162S–169S,
 doi:10.3945/jn.109.111682. https://academic.oup.com/jn/article/140/1/162S/4600327 (Accessed
 November 3, 2018).
- Dasgupta, P., J. Morton, D. Dodman, B. Karapinar, F. Meza, M. Rivera-Ferre, A. Toure Sarr, and K.
 Vincent, 2014: Rural Areas. *Climate Change 2014: Impacts, Adaptation, and Vulnerability. Part A: Global and Sectoral Aspects. Contribution of Working Group II to the Fifth Assessment Report of the Intergovernmental Panel on Climate Change*, C.B. Field et al., Eds., Cambridge
 University Press, Cambridge, New York, 613–657 http://www.ipcc.ch/pdf/assessment report/ar5/wg2/WGIIAR5-Chap9_FINAL.pdf (Accessed December 8, 2017).
- Davis, K. F., K. Yu, M. Herrero, P. Havlik, J. A. Carr, and P. D'Odorico, 2015: Historical trade-offs
 of livestock's environmental impacts. *Environ. Res. Lett.*, 10, 125013.
- Dawe, D., 2010: *The Rice Crisis: Markets, Policies and Food Security.* FAO and Earthscan, Rome,
 Italy, 393 pp pp.
- Deryng, D., D. Conway, N. Ramankutty, J. Price, and R. Warren, 2014: Global crop yield response to
 extreme heat stress under multiple climate change futures. *Environ. Res. Lett.*, 9, 34011,
 doi:10.1088/1748-9326/9/3/034011. http://stacks.iop.org/17489326/9/i=3/a=034011?key=crossref.dbe03166b591fb71af81975aae0cc1ee.
- 44 Descheemaeker, K., M. Zijlstra, P. Masikati, O. Crespo, and S. Homann-Kee Tui, 2018: Effects of 45 climate change and adaptation on the livestock component of mixed farming systems: A from 46 modelling study semi-arid Zimbabwe. Agric. Syst., 282-295. 159. 47 doi:10.1016/j.agsy.2017.05.004. https://doi.org/10.1016/j.agsy.2017.05.004.
- 48 Deutsch, C. A., J. J. Tewksbury, M. Tigchelaar, D. S. Battisti, S. C. Merrill, R. B. Huey, and R. L.
 49 Naylor, 2018: Increase in crop losses to insect pests in a warming climate. *Science*, 361, 916–

- 1 919, doi:10.1126/science.aat3466. http://www.ncbi.nlm.nih.gov/pubmed/30166490 (Accessed 2 March 4, 2019).
- Development Initiatives, 2017: *Global Nutrition Report 2017: Nourishing the SDGs*. Bristol, UK, 115
 pp. https://www.globalnutritionreport.org/files/2017/11/Report_2017.pdf (Accessed January 11, 2018).
- 6 —, 2018: 2018 Global Nutrition Report: Shining a light to spur action on nutrition. Bristol, UK, 1 7 161 pp. http://ebrary.ifpri.org/cdm/ref/collection/p15738coll2/id/128484.
- Bevereux, S., 2015: Social Protection and Safety Nets in the Middle East and North Africa.
 www.ids.ac.uk/publications.
- Dhanush, D., and S. Vermeulen, 2016: Climate change adaptation in agriculture: practices and
 technologies Opportunities for climate action in agricultural systems. 1–7,
 doi:10.13140/RG.2.1.4269.0321.
- Dickie, I. A., and Coauthors, 2014: Conflicting values: ecosystem services and invasive tree
 management. *Biol. Invasions*, 16, 705–719, doi:10.1007/s10530-013-0609-6.
 http://link.springer.com/10.1007/s10530-013-0609-6 (Accessed April 25, 2019).
- Din, K., S. Tariq, A. Mahmood, and G. Rasul, 2014: Temperature and Precipitation: GLOF
 Triggering Indicators in Gilgit-Baltistan, Pakistan. *Pakistan J. Meteorol.*, 10.
 http://www.pmd.gov.pk/rnd/rndweb/rnd_new/journal/vol10_issue20_files/4.pdf (Accessed
 January 9, 2018).
- Dinesh, D., P. Aggarwal, A. Khatri-chhetri, A. Maria, L. Rodríguez, C. Mungai, L. Sebastian, and R.
 Zougmoré, 2017: The rise in Climate-Smart Agriculture strategies, policies, partnerships and
 investments across the globe. *Agric. Dev.*, 30, 4–9.
 https://cgspace.cgiar.org/handle/10568/81372.
- DKNC, D. K. N. C., 2012: Managing Climate Extremes and Disasters in the Agriculture Sector:
 Lessons from the IPCC SREX Report Contents. *Clim. Dev. Knowl. Netw.*, 36.
 http://www.africaportal.org/dspace/articles/managing-climate-extremes-and-disasters agriculture-sector-lessons-ipcc-srex-report.
- Doak, C. M., and B. M. Popkin, 2017: Overweight and Obesity. *Nutrition and Health in a Developing World*, M.W. De Pee, Saskia, Taren, Douglas, Bloem, Ed., Springer, 143–158
 http://link.springer.com/10.1007/978-3-319-43739-2.
- Doelman, J. C., and Coauthors, 2018: Exploring SSP land-use dynamics using the IMAGE model:
 Regional and gridded scenarios of land-use change and land-based climate change mitigation.
 Glob. Environ. Chang., 48, 119–135, doi:https://doi.org/10.1016/j.gloenvcha.2017.11.014.
- Donatti, C. I., C. A. Harvey, M. R. Martinez-Rodriguez, R. Vignola, and C. M. Rodriguez, 2018:
 Vulnerability of smallholder farmers to climate change in Central America and Mexico: current
 knowledge and research gaps. *Clim. Dev.*, 1–23, doi:10.1080/17565529.2018.1442796.
 https://www.tandfonline.com/doi/full/10.1080/17565529.2018.1442796 (Accessed April 16, 2019).
- Booley, K., and D. Stabinsky, 2018: *Missing Pathways to 1.5°C: The role of the land sector in ambitious climate action*. climatelandambitionrightsalliance.org/report.
- Van Dooren, C., M. Marinussen, H. Blonk, H. Aiking, and P. Vellinga, 2014: Exploring dietary guidelines based on ecological and nutritional values: A comparison of six dietary patterns. *Food Policy*, 44, 36–46, doi:10.1016/j.foodpol.2013.11.002.
 http://dx.doi.org/10.1016/j.foodpol.2013.11.002.
- 45 Doran-Browne, N. A., R. J. Eckard, R. Behrendt, and R. S. Kingwell, 2015: Nutrient density as a
 46 metric for comparing greenhouse gas emissions from food production. *Clim. Change*, **129**, 73–
 47 87, doi:10.1007/s10584-014-1316-8. http://link.springer.com/10.1007/s10584-014-1316-8
 48 (Accessed April 5, 2019).

- 1 Dou, Y., R. Silva, H. Yang, and J. Lliu, 2018: Spillover effect offsets the conservation effort in the Amazon. Geogr. Sci., 28, 1715–1732, doi:10.1007/s11442-018-1539-0. 2
- 3 Dowla, A., 2018: Climate change and microfinance. Bus. Strateg. Dev., 1, 78-87, 4 doi:10.1002/bsd2.13.
- 5 Dubbeling, M., and H. de Zeeuw, 2011: Urban Agriculture and Climate Change Adaptation: Ensuring Food Security Through Adaptation BT - Resilient Cities. K. Otto-Zimmermann, Ed., Dordrecht, 6 7 Springer Netherlands, 441–449.
- Dumont, A. M., G. Vanloqueren, P. M. Stassart, and P. V. Baret, 2016: Clarifying the socioeconomic 8 9 dimensions of agroecology: between principles and practices. Agroecol. Sustain. Food Syst., 40, 10 24-47. doi:10.1080/21683565.2015.1089967.
- 11 http://www.tandfonline.com/doi/full/10.1080/21683565.2015.1089967 (Accessed March 4, 12 2019).
- 13 Dunne, J. P., R. J. Stouffer, and J. G. John, 2013: Reductions in labour capacity from heat stress under 14 climate warming. Nat. Clim. Chang., 3. 563. doi:10.1038/nclimate1827 15 https://www.nature.com/articles/nclimate1827#supplementary-information.
- 16 http://dx.doi.org/10.1038/nclimate1827.
- 17 Easter, T. S., A. K. Killion, and N. H. Carter, 2018: Climate change, cattle, and the challenge of 18 sustainability in a telecoupled system in Africa. Ecol. Soc., 23, art10, doi:10.5751/ES-09872-19 230110. https://www.ecologyandsociety.org/vol23/iss1/art10/ (Accessed April 17, 2019).
- Edvardsson Björnberg, K., and S. O. Hansson, 2013: Gendering local climate adaptation. Local 20 21 Environ... 217-232. doi:10.1080/13549839.2012.729571. 18 22 http://www.tandfonline.com/doi/abs/10.1080/13549839.2012.729571 (Accessed November 3, 23 2018).
- 24 EFSA Panel on Biological Hazards, 2016: Growth of spoilage bacteria during storage and transport of 25 meat. EFSA J., 14, doi:10.2903/j.efsa.2016.4523.
- 26 Egeru, A., 2016: Climate risk management information, sources and responses in a pastoral region in 27 Risk doi:10.1016/J.CRM.2015.12.001. East Africa. Clim. Manag., 11. 1-14, 28 https://www.sciencedirect.com/science/article/pii/S2212096315000418 (Accessed March 16, 29 2019).
- 30 El-Said, H., and J. Harrigan, 2014: Economic reform, social welfare, and instability: Jordan, Egypt, 31 Morocco, and Tunisia, 1983--2004. Middle East J., 68, 99-121.
- 32 Elum, Z. A., D. M. Modise, and A. Marr, 2017: Farmer's perception of climate change and responsive 33 strategies in three selected provinces of South Africa. Clim. Risk Manag., 16, 246-257. 34 doi:10.1016/j.crm.2016.11.001. http://dx.doi.org/10.1016/j.crm.2016.11.001.
- 35 Emberson, L. D., and Coauthors, 2018: Ozone effects on crops and consideration in crop models. Eur. 36 J. Agron., 0–1, doi:10.1016/j.eja.2018.06.002. https://doi.org/10.1016/j.eja.2018.06.002.
- 37 End Hunger UK, 2018: Shocking figures showing hidden hunger show why we need to find out more - End Hunger UK. http://endhungeruk.org/shocking-figures-showing-hidden-hunger-show-need-38 39 find/#more-274 (Accessed October 8, 2018).
- 40 Enenkel, M., and Coauthors, 2015: Drought and food security - Improving decision-support via new 41 technologies and innovative collaboration. Glob. Food Sec. 4. 51-55. 42 doi:10.1016/j.gfs.2014.08.005. http://dx.doi.org/10.1016/j.gfs.2014.08.005.
- Englund, O., G. Berndes, and C. Cederberg, 2017: How to analyse ecosystem services in 43 landscapes—A systematic review. Ecol. Indic., doi:10.1016/j.ecolind.2016.10.009. 44
- 45 Ensor, J. E., S. E. Park, E. T. Hoddy, and B. D. Ratner, 2015: A rights-based perspective on adaptive 46 capacity. Glob. Environ. Chang., 31, 38–49, doi:10.1016/J.GLOENVCHA.2014.12.005.
- 47 Ensor, J. E., S. E. Park, S. J. Attwood, A. M. Kaminski, and J. E. Johnson, 2018: Can community-

- 1
 based adaptation increase resilience?
 Clim.
 Dev.,
 10,
 134–151,

 2
 doi:10.1080/17565529.2016.1223595.

 </
- https://www.tandfonline.com/doi/full/10.1080/17565529.2016.1223595 (Accessed October 23, 2018).
- Erb, K.-H., T. Fetzel, T. Kastner, C. Kroisleitner, C. Lauk, A. Mayer, and M. Niedertscheider, 2016:
 Livestock Grazing, the Neglected Land Use. *Social Ecology*, Springer International Publishing,
 Cham, 295–313 http://link.springer.com/10.1007/978-3-319-33326-7_13 (Accessed April 5, 2019).
- Erb, K. H., H. Haberl, M. R. Jepsen, T. Kuemmerle, M. Lindner, D. Müller, P. H. Verburg, and A.
 Reenberg, 2013: A conceptual framework for analysing and measuring land-use intensity. *Curr. Opin. Environ. Sustain.*, doi:10.1016/j.cosust.2013.07.010.
- Ercsey-Ravasz, M., Z. Toroczkai, Z. Lakner, and J. Baranyi, 2012: Complexity of the international
 agro-food trade network and its impact on food safety. *PLoS One*, 7, e37810.
- European Union, 2018: Public-private startup accelerators in regional business support ecosystems.
 13.
- https://www.interregeurope.eu/fileadmin/user_upload/plp_uploads/policy_briefs/Policy_Brief_ Public-private_startup_accelerators_in_regional_business_support_ecosystems_2018-12 20_VALIDATED.pdf.
- Eze, S. O., 2017: Constraints to climate change adaptation among cassava women farmers:
 Implications for agricultural transformation and food security in ebonyi state, nigeria. *Int. J. Ecosyst. Ecol. Sci.*, 7, 219–228. http://paper.researchbib.com/view/paper/103189 (Accessed December 20, 2017).
- Ezzine-de-Blas, D., S. Wunder, M. Ruiz-Pérez, and R. del P. Moreno-Sanchez, 2016: Global Patterns
 in the Implementation of Payments for Environmental Services. *PLoS One*, **11**, e0149847,
 doi:10.1371/journal.pone.0149847. https://dx.plos.org/10.1371/journal.pone.0149847 (Accessed
 November 5, 2018).
- Fader, M., D. Gerten, M. Krause, W. Lucht, and W. Cramer, 2013: Spatial decoupling of agricultural production and consumption: quantifying dependences of countries on food imports due to domestic land and water constraints. *Environ. Res. Lett.*, 8, 14046, doi:10.1088/1748-9326/8/1/014046. http://stacks.iop.org/1748-0226/8/i_1/a_014046?html.acmedia.com/page/2014/014022cface/h00e002 (Accessed Margh 27)
- 31
 9326/8/i=1/a=014046?key=crossref.7dd1e79e39bbfb5d7423efaecb00e003 (Accessed March 27, 2013).
- Fagerli, R. A., and M. Wandel, 1999: Gender Differences in Opinions and Practices with Regard to a
 "Healthy Diet." *Appetite*, **32**, 171–190, doi:10.1006/APPE.1998.0188.
 https://www.sciencedirect.com/science/article/pii/S019566639890188X (Accessed April 5, 2019).
- Falkner, R., 2016: The Paris Agreement and the new logic of international climate politics. 5, 1107–
 1125.
- Fanzo, J., R. McLaren, C. Davis, and J. Choufani, 2017: Climate change and variability: What are the
 risks for nutrition, diets, and food systems? *IFPRI*,.
- FAO, 2001a: Food Insecurity in the World 2001. http://www.fao.org/3/a-y1500e.pdf (Accessed
 December 6, 2017).
- 43 —, 2001b: *Food Balance Sheets: A Handbook (Rome: FAO).* Rome, Italy, 99 pp. 44 http://www.fao.org/3/a-x9892e.pdf.
- 45 —, 2005: Voluntary Guidelines to support the progressive realization of the right to adequate food
 46 in the context of the national food security. The Right to Food. Food and Agriculture
 47 Organization of the United Nations, Rome, Italy, 48 pp. http://www.fao.org/right-to48 food/resources/resources-detail/en/c/44965/ (Accessed April 14, 2019).

- 1 —, 2007: *The State of Food and Agriculture 2007*. Rome, Italy, 222p pp.
- 2 ----, 2008: Food security in mountains High time for action. Rome, Italy,
 3 http://www.fao.org/fileadmin/templates/mountainday/docs/pdf_2008/IMD08_leaflet_En_LR.pdf
 4 .
- 5 —, 2011a: The State of Food and Agriculture. Women in Agriculture: Closing the gender gap for
 6 development. Rome, 160 pp. http://www.fao.org/docrep/013/i2050e/i2050e.pdf (Accessed
 7 December 8, 2017).
- 8 —, 2011b: Global food losses and food waste: extent, causes and prevention. FAO, Rome,.
- 9 —, 2011c: *Dietary protein quality evaluation in human nutrition*. 1-79 pp. 10 http://www.fao.org/ag/humannutrition/35978-02317b979a686a57aa4593304ffc17f06.pdf.
- 11 —, 2011d: Save and Grow. A Policymaker's Guide to the Sustainable Intensification of
 12 Smallholder Crop Production. Rome, 1-116 pp. http://www.fao.org/policy 13 support/resources/resources-details/en/c/421716/.
- 14 —, 2011e: Save and Grow. A Policymaker's Guide to the Sustainable Intensification of
 15 Smallholder Crop Production. Rome, 1-116 pp.
- 16 —, 2012: Incorporating climate change considerations into agricultural investment. 148 pp.
- 17 —, 2013a: *The State of Food and Agriculture*. Rome, 114 pp. 18 http://www.fao.org/docrep/018/i3300e.jdf (Accessed April 20, 2018).
- 19—, 2013b: Food wastage footprint. Impacts on natural resources.63 pp.20http://www.fao.org/docrep/018/i3347e.jdf.
- 21 —, 2013c: Climate-Smart Agriculture: Managing Ecosystems for Sustainable Livelihoods. 1-14 pp.
 22 http://www.fao.org/3/a-an177e.pdf (Accessed April 24, 2019).
- 23 —, 2014a: The State of Food Insecurity in the World (SOFI) 2014. Rome, Italy,.
- 24 —, 2014b: Food Wastage Footprint: Full-cost Accounting. 98 pp. http://www.fao.org/3/a 25 i3991e.pdf.
- 26 —, 2015a: Food Wastage Footprint and Climate Change. Rome, 4 pp.
 27 http://www.fao.org/fileadmin/templates/nr/sustainability_pathways/docs/FWF_and_climate_cha
 28 nge.pdf (Accessed May 24, 2018).
- 29 —, 2015b: L'Insécurité Alimentaire Dans Le Monde.
- 30 —, 2015c: Global trends in GDP and Agriculture Value Added (1970-2013). Rome, Italy, 1-6 pp.
 31 http://www.fao.org/fileadmin/templates/ess/documents/GDP/IND_NewsRelease_EN__27Apr20
 32 15_.pdf.
- 33 —, 2016a: 2015–2016 El Niño Early action and response for agriculture, food security and
 34 nutrition UPDATE #10. Rome (Italy), 43 pp. http://www.fao.org/3/a-i6049e.pdf (Accessed
 35 March 9, 2019).
- 36 —, 2016b: *State of the World's forests*. Rome, Italy, 126 pp pp. http://www.fao.org/3/a-i5588e.pdf.
- 37 —, 2016c: Farmer Field School: Guidance Document Planning for Quality Programmes. Food and
 38 Agriculture Organization of the United Nations, Ed. Food and Agriculture Organization of the
 39 United Nations, https://fr.scribd.com/book/313692418/Farmer-Field-School-Guidance 40 Document-Planning-for-Quality-Programmes (Accessed April 14, 2019).
- 41 —, 2017: *Livestock solutions for climate change*. Rome, 1-8 pp. http://www.fao.org/3/a-i8098e.pdf
 42 (Accessed April 17, 2019).
- 43 —, 2018a: The future of food and agriculture: Alternative pathways to 2050. 228 pp.
 44 http://www.fao.org/publications/fofa/en/.
- 45 —, 2018b: The future of food and agriculture: Trends and challenges. Rome, 180 pp.

- 1 http://www.fao.org/3/a-i6583e.pdf (Accessed May 18, 2018).
- 2 —, 2018c: *The state of world fisheries and aquaculture 2018 : meeting the sustainable development* 3 goals. 210 pp. http://www.fao.org/documents/card/en/c/I9540EN (Accessed April 13, 2019).
- 4 —, 2018d: *The State of Agricultural Commodity Markets 2018*. Rome, Italy, 112 pp. http://www.fao.org/3/I9542EN/i9542en.pdf.
- 6 _____, 2018e: *The FAO Strategic Objectives*. Rome, Italy, http://www.fao.org/3/a-mg994e.pdf.
- 7 —, 2018f: Gender and food loss in sustainable food value chains: A guiding note. Rome, 1-56 pp.
 8 http://www.fao.org/3/I8620EN/i8620en.pdf (Accessed April 17, 2019).
- 9 —, 2018g: Globally Important Agricultural Heritage Systems (GIAHS). Combining agricultural
 10 biodiversity, resilient ecosystems, traditional farming practices and cultural identity. Rome, 1 11 48 pp. http://www.fao.org/3/i9187en/I9187EN.pdf (Accessed April 17, 2019).
- 12 —, 2019a: Context for Sustainable Intensification of Agriculture. *Sustain. Food Agric.*, 171–172, doi:10.1016/B978-0-12-812134-4.00010-8.
- https://www.sciencedirect.com/science/article/pii/B9780128121344000108 (Accessed April 16, 2019).
- 16 —, 2019b: SAVE FOOD: Global Initiative on Food Loss and Waste Reduction | Food and
 17 Agriculture Organization of the United Nations. http://www.fao.org/save-food/en/ (Accessed
 18 April 24, 2019).
- Mountain Partnership, UNCCD, SDC, and CDE, 2011: *Highlands and Drylands Mountains, a source of resilience in arid regions*. Food and Agriculture Organization of FAO, UNCCD,
 Mountain Partnership, Swiss Agency for Development and Cooperation, and CDE, Rome, 115
 pp. https://boris.unibe.ch/6754/1/i2248e00.pdf.
- 23 —, IFAD, UNICEF, WFP, and WHO, 2017: *The State of Food Security and Nutrition in the World* 24 2017. Building resilience for peace and food security. Rome, Italy, 132 pp.
 25 http://www.fao.org/3/a-I7695e.pdf.
- 26 _____, ____, ____, and _____, 2018: The State of Food Security and Nutrition in the World 2018.
 27 Building climate resilience for food security and nutrition. Rome, www.fao.org/publications
 28 (Accessed October 1, 2018).
- FAOSTAT, 2018: Food and Agriculture Organization Corporate Statistical Database (FAOSTAT).
 http://www.fao.org/faostat/en/#home (Accessed December 3, 2017).
- Farbotko, C., 2010: Wishful sinking: Disappearing islands, climate refugees and cosmopolitan
 experimentation. *Asia Pac. Viewp.*, **51**, 47–60, doi:10.1111/j.1467-8373.2010.001413.x.
 http://doi.wiley.com/10.1111/j.1467-8373.2010.001413.x (Accessed May 8, 2018).
- , and H. Lazrus, 2012: The first climate refugees? Contesting global narratives of climate change
 in Tuvalu. *Glob. Environ. Chang.*, 22, 382–390, doi:10.1016/J.GLOENVCHA.2011.11.014.
 https://www.sciencedirect.com/science/article/pii/S0959378011002019?via%3Dihub (Accessed
 May 8, 2018).
- Farchi, S., M. De Sario, E. Lapucci, M. Davoli, and P. Michelozzi, 2017: Meat consumption reduction
 in Italian regions: Health co-benefits and decreases in GHG emissions. *PLoS One*, 12, 1–19, doi:10.1371/journal.pone.0182960. http://dx.doi.org/10.1371/journal.pone.0182960.
- 41 Farnworth, C. R., F. Baudron, J. A. Andersson, M. Misiko, L. Badstue, and C. M. Stirling, 2016: 42 Gender and conservation agriculture in East and Southern Africa: towards a research agenda. 43 Int. J. Agric. Sustain., 14, 142-165, doi:10.1080/14735903.2015.1065602. 44 https://www.tandfonline.com/doi/full/10.1080/14735903.2015.1065602 (Accessed October 29, 45 2018).
- Faye, B., and Coauthors, 2018a: Impacts of 1.5 versus 2.0 °c on cereal yields in the West African
 Sudan Savanna. *Environ. Res. Lett.*, 13, doi:10.1088/1748-9326/aaab40.

- H. Webber, M. Diop, M. L. Mbaye, J. D. Owusu-Sekyere, J. B. Naab, and T. Gaiser, 2018b:
 Potential impact of climate change on peanut yield in Senegal, West Africa. *F. Crop. Res.*, 219, 148–159, doi:10.1016/j.fcr.2018.01.034. https://doi.org/10.1016/j.fcr.2018.01.034.
- 4 Fearnside, P. M., 2015: Environment: Deforestation soars in the Amazon. Nat. 2015 5217553,.
- 5 van der Fels-Klerx, H. J., J. E. Olesen, M. S. Madsen, and P. W. Goedhart, 2012a: Climate change increases deoxynivalenol contamination of wheat in north-western Europe. Food Addit. Contam. 6 7 Part a-Chemistrv Anal. Control 29. 1593-1604. Expo. Risk Assess. doi:10.1080/19440049.2012.691555. 8
- 9 —, ____, L. J. Naustvoll, Y. Friocourt, M. J. B. Mengelers, and J. H. Christensen, 2012b: Climate
 10 change impacts on natural toxins in food production systems, exemplified by deoxynivalenol in
 11 wheat and diarrhetic shellfish toxins. *Food Addit. Contam. Part a-Chemistry Anal. Control* 12 *Expo. Risk Assess.*, 29, 1647–1659, doi:10.1080/19440049.2012.714080.
- Van der Fels-Klerx, H. J., E. D. van Asselt, M. S. Madsen, and J. E. Olesen, 2013: Impact of Climate
 Change Effects on Contamination of Cereal Grains with Deoxynivalenol. *PLoS One*, 8, doi:10.1371/journal.pone.0073602.
- Feng, S., A. B. Krueger, and M. Oppenheimer, 2010: Linkages among climate change, crop yields
 and Mexico--US cross-border migration. *Proc. Natl. Acad. Sci.*, 107, 14257–14262.
- Feng, Z., and Coauthors, 2015: Constraints to nitrogen acquisition of terrestrial plants under elevated
 CO2. *Glob. Chang. Biol.*, 21, 3152–3168, doi:10.1111/gcb.12938.
- Fenghua, S., Y. Xiuqun, L. Shuang, and others, 2006: The contrast analysis on the average and extremum temperature trend in Northeast China. *Sci. Meteorol. Sin.*, **26**, 157–163.
- Fenn, B., 2018: Impacts of CASH on Nutrition Outcomes: From Available Scientific Evidence to
 Informed Actions. 1-24 pp. http://www.cashlearning.org/downloads/user-submitted resources/2018/06/1529400438.WFP-0000071735.pdf.
- Fenton, A., and J. Paavola, 2015: Microfinance and climate change adaptation : an overview of the
 current literature. 26.
- Ferrière, N., and A. Suwa-Eisenmann, 2015: Does Food Aid Disrupt Local Food Market? Evidence
 from Rural Ethiopia. *World Dev.*, 76, 114–131, doi:10.1016/J.WORLDDEV.2015.07.002.
 https://www.sciencedirect.com/science/article/pii/S0305750X15001618 (Accessed October 30, 2018).
- Fetzel, T., and Coauthors, 2017: Quantification of uncertainties in global grazing systems assessment.
 Global Biogeochem. Cycles, **31**, 1089–1102, doi:10.1002/2016GB005601.
 http://doi.wiley.com/10.1002/2016GB005601 (Accessed November 4, 2018).
- Finer, M., S. Novoa, M. J. Weisse, R. Petersen, J. Mascaro, T. Souto, F. Stearns, and R. G. Martinez,
 2018: 1Combating deforestation: From satellite to intervention. *Science* (80-.)., 360, 1303–
 doi:10.1126/science.aat1203.
- 37 http://www.sciencemag.org/lookup/doi/10.1126/science.aat1203.
- Finn, J. A., and Coauthors, 2013: Ecosystem function enhanced by combining four functional types of
 plant species in intensively managed grassland mixtures: a 3-year continental-scale field
 experiment. J. Appl. Ecol., 50, 365–375, doi:10.1111/1365-2664.12041.
- Fischedick, M., and Coauthors, 2014: Industry. *Climate Change 2014: Mitigation of Climate Change. Contribution of Working Group III to the Fifth Assessment Report of the Intergovernmental Panel on Climate Change*, O. Edenhofer et al., Eds., Cambridge University Press, Cambridge,
 United Kingdom and New York, NY, USA.
- Fischer, J., and Coauthors, 2014: Land Sparing Versus Land Sharing: Moving Forward. Conserv.
 Lett., 7, 149–157, doi:10.1111/conl.12084.
- 47 FishStat, 2019: FishStatJ Software for Fishery and Aquaculture Statistical Time Series.

- 1 http://www.fao.org/fishery/statistics/software/fishstatj/en.
- Fitton, N., and Coauthors, 2017: Modelling spatial and inter-annual variations of nitrous oxide
 emissions from UK cropland and grasslands using DailyDayCent. *Agric. Ecosyst. Environ.*, 250,
 1–11, doi:10.1016/J.AGEE.2017.08.032.
- https://www.sciencedirect.com/science/article/pii/S0167880917303894 (Accessed May 25, 2018).
- Fjelde, H., and N. von Uexkull, 2012: Climate triggers: Rainfall anomalies, vulnerability and
 communal conflict in Sub-Saharan Africa. *Polit. Geogr.*, 31, 444–453,
 doi:10.1016/J.POLGEO.2012.08.004.
- 10https://www.sciencedirect.com/science/article/pii/S0962629812001072 (Accessed March 15,112019).
- Folami, O. M., and A. O. Folami, 2013: Climate Change and Inter-Ethnic Conflict in Nigeria. *Peace Rev.*, 25, 104–110, doi:10.1080/10402659.2013.759783.
- Ford, J. D., L. Berrang-Ford, A. Bunce, C. McKay, M. Irwin, and T. Pearce, 2015: The status of
 climate change adaptation in Africa and Asia. *Reg. Environ. Chang.*, 15, 801–814,
 doi:10.1007/s10113-014-0648-2. http://dx.doi.org/10.1007/s10113-014-0648-2.
- Forsyth, T., 2013: Community-based adaptation: a review of past and future challenges. *Wiley Interdiscip. Rev. Clim. Chang.*, 4, 439–446, doi:10.1002/wcc.231.
 http://doi.wiley.com/10.1002/wcc.231 (Accessed October 23, 2018).
- Francis, C., 2016: The carbon farming solution: a global toolkit of perennial crops and regenerative
 agriculture practices for climate change mitigation and food security, by Eric Toensmeier.
 Agroecol. Sustain. Food Syst., 40, 1039–1040, doi:10.1080/21683565.2016.1214861.
 https://doi.org/10.1080/21683565.2016.1214861.
- Francis, C., and Coauthors, 2003: Agroecology: The Ecology of Food Systems. J. Sustain. Agric., 22, 99–118, doi:10.1300/J064v22n03_10.
 http://www.tandfonline.com/doi/abs/10.1300/J064v22n03_10 (Accessed March 3, 2019).
- Frank, S., and Coauthors, 2017: Reducing greenhouse gas emissions in agriculture without compromising food security? *Environ. Res. Lett.*, **12**, 105004, doi:10.1088/1748-9326/aa8c83.
- Frank, S., and Coauthors, 2018: Structural change as a key component for agricultural non-CO2
 mitigation efforts. *Nat. Commun.*, 9, 1060, doi:10.1038/s41467-018-03489-1.
 http://www.nature.com/articles/s41467-018-03489-1.
- Franzaring, J., I. Holz, and A. Fangmeier, 2013: Responses of old and modern cereals to CO2 fertilisation. *Crop Pasture Sci.*, 64, 943–956, doi:10.1071/cp13311.
- Fratkin, E., E. A. Roth, and M. A. Nathan, 2004: Pastoral Sedentarization and Its Effects on
 Children?s Diet, Health, and Growth Among Rendille of Northern Kenya. *Hum. Ecol.*, 32, 531–
 559, doi:10.1007/s10745-004-6096-8. http://link.springer.com/10.1007/s10745-004-6096-8
 (Accessed March 24, 2019).
- Friel, S., and Coauthors, 2009: Public health benefits of strategies to reduce greenhouse-gas
 emissions: food and agriculture. *Lancet*, **374**, 2016–2025, doi:10.1016/S0140-6736(09)61753-0.
 http://dx.doi.org/10.1016/S0140-6736(09)61753-0.
- Friis, C., J. Ø. Nielsen, I. Otero, H. Haberl, J. Niewöhner, and P. Hostert, 2016: From teleconnection to telecoupling: taking stock of an emerging framework in land system science. *J. Land Use Sci.*, **11**, 131–153, doi:10.1080/1747423X.2015.1096423.
 http://www.tandfonline.com/doi/full/10.1080/1747423X.2015.1096423 (Accessed April 17, 2019).
- Fröhlich, C., and S. Klepp, 2019: Effects of Climate Change on Migration Crises in Oceania. *The Oxford Handbook of Migration Crises*, C. Menjívar, M. Ruiz, and I. Ness, Eds., Oxford
 University
 Press,
 330–346

- 1 http://oxfordhandbooks.com/view/10.1093/oxfordhb/9780190856908.001.0001/oxfordhb-
- 2 9780190856908-e-52 (Accessed April 1, 2019).
- Fujimori, S., T. Hasegawa, T. Masui, K. Takahashi, D. S. Herran, H. Dai, Y. Hijioka, and M.
 Kainuma, 2017: SSP3: AIM implementation of Shared Socioeconomic Pathways. *Glob. Environ. Chang.*, 42, 268–283, doi:10.1016/j.gloenvcha.2016.06.009.
 http://dx.doi.org/10.1016/j.gloenvcha.2016.06.009.
- 7 , —, J. Rogelj, X. Su, P. Havlik, V. Krey, K. Takahashi, and K. Riahi, 2018: Inclusive climate
 8 change mitigation and food security policy under 1.5 °C climate goal. *Environ. Res. Lett.*, 13,
 9 74033, doi:10.1088/1748-9326/aad0f7. http://stacks.iop.org/174810 9326/13/i=7/a=074033?key=crossref.a32ea879418f0f13056428c7ab426997.
- 11 Fujisaki, K., T. Chevallier, L. Chapuis-Lardy, A. Albrecht, T. Razafimbelo, D. Masse, Y. B. Ndour, 12 and J. L. Chotte, 2018: Soil carbon stock changes in tropical croplands are mainly driven by 13 carbon inputs: synthesis. Agric. Ecosvst. Environ.. 259. 147-158. А doi:10.1016/j.agee.2017.12.008. 14
- Fuller, T., and M. Qingwen, 2013: Understanding Agricultural Heritage Sites as Complex Adaptive
 Systems: The Challenge of Complexity. *J. Resour. Ecol.*, 4, 195–201, doi:10.5814/j.issn.1674764x.2013.03.002. http://www.bioone.org/doi/abs/10.5814/j.issn.1674-764x.2013.03.002
 (Accessed November 3, 2018).
- Fulton, S., and Coauthors, 2019: From Fishing Fish to Fishing Data: The Role of Artisanal Fishers in
 Conservation and Resource Management in Mexico. *Viability and Sustainability of Small-Scale Fisheries in Latin America and The Caribbean*, S. Salas, M.J. Barragán-Paladines, and R.
 Chuenpagdee, Eds., Springer, Cham, 151–175 http://link.springer.com/10.1007/978-3-31976078-0_7 (Accessed November 2, 2018).
- 24
 Fuss, S., and Coauthors, 2016: Research priorities for negative emissions. *Environ. Res. Lett.*, **11**,

 25
 115007, doi:10.1088/1748-9326/11/11/115007. http://stacks.iop.org/1748

 26
 9326/11/i=11/a=115007?key=crossref.0d8b5da77c87ad502a8129cad2731d44.
- Fuss, S., and Coauthors, 2018: Negative emissions Part 2: Costs, potentials and side effects. *Environ. Res. Lett.*, 13, 63002, doi:10.1088/1748-9326/aabf9f. https://doi.org/10.1088%2F1748-9326% 2Faabf9f.
- Gabrielsson, S., and V. Ramasar, 2013: Widows: agents of change in a climate of water uncertainty. J.
 Clean. Prod., 60, 34–42, doi:10.1016/J.JCLEPRO.2012.01.034.
 https://www.sciencedirect.com/science/article/pii/S0959652612000546?via% 3Dihub (Accessed
 October 29, 2018).
- Van Gaelen, H., E. Vanuytrecht, P. Willems, J. Diels, and D. Raes, 2017: Bridging rigorous
 assessment of water availability from field to catchment scale with a parsimonious agrohydrological model. *Environ. Model. Softw.*, 94, 140–156, doi:10.1016/j.envsoft.2017.02.014.
 http://dx.doi.org/10.1016/j.envsoft.2017.02.014.
- Gale, P., T. Drew, L. P. Phipps, G. David, and M. Wooldridge, 2009: The effect of climate change on
 the occurrence and prevalence of livestock diseases in Great Britain: a review. J. Appl.
 Microbiol., 106, 1409–1423, doi:10.1111/j.1365-2672.2008.04036.x.
- Gamba, R. J., J. Schuchter, C. Rutt, and E. Y. W. Seto, 2015: Measuring the Food Environment and its Effects on Obesity in the United States: A Systematic Review of Methods and Results. J. *Community Health*, 40, 464–475, doi:10.1007/s10900-014-9958-z.
 http://link.springer.com/10.1007/s10900-014-9958-z (Accessed October 8, 2018).
- Gao, C., 2018: The future of CRISPR technologies in agriculture. *Nat. Rev. Mol. Cell Biol.*, 19, 275–276, doi:10.1038/nrm.2018.2. http://www.nature.com/doifinder/10.1038/nrm.2018.2 (Accessed April 17, 2019).
- Garcia Collazo, M. A., A. Panizza, and J. M. Paruelo, 2013: Ordenamiento Territorial de Bosques
 Nativos: Resultados de la Zonificación realizada por provincias del Norte. *Ecol. Aust.*, 23, 97–

- 2 Garibaldi, L. A., and Coauthors, 2016: Mutually beneficial pollinator diversity and crop yield 388-391, 3 and large farms. Science (80-. outcomes in small)., 351. https://science.sciencemag.org/content/351/6271/388 4 doi:10.1126/SCIENCE.AAC7287. 5 (Accessed April 25, 2019).
- 6 —, B. Gemmill-Herren, R. D'Annolfo, B. E. Graeub, S. A. Cunningham, and T. D. Breeze, 2017:
 7 Farming Approaches for Greater Biodiversity, Livelihoods, and Food Security. *Trends Ecol.*8 *Evol.*, **32**, 68–80, doi:10.1016/j.tree.2016.10.001. http://dx.doi.org/10.1016/j.tree.2016.10.001.
- Garnett, T., 2011: Where are the best opportunities for reducing greenhouse gas emissions in the food
 system (including the food chain)? *Food Policy*, **36**, S23–S32,
 doi:10.1016/J.FOODPOL.2010.10.010.
- https://www.sciencedirect.com/science/article/pii/S0306919210001132 (Accessed April 16, 2019).
- 14 —, 2016: Plating up solutions. *Science* (80-.)., **353**, 1202–1204, doi:10.1126/science.aah4765.
- Garnett, T., and Coauthors, 2013: Sustainable Intensification in Agriculture: Premises and Policies.
 Science (80-.)., **341**, 33–34, doi:10.1126/science.1234485.
 http://www.sciencemag.org/cgi/doi/10.1126/science.1234485.
- 18 Garnett, T., and Coauthors, 2017: Grazed and confused? 127 pp.
- Gasparri, N. I., and Y. le P. de Waroux, 2015: The Coupling of South American Soybean and Cattle
 Production Frontiers: New Challenges for Conservation Policy and Land Change Science.
 Conserv. Lett., 8, 290–298, doi:10.1111/conl.12121. http://doi.wiley.com/10.1111/conl.12121.
- Gasper, R., A. Blohm, and M. Ruth, 2011: Social and economic impacts of climate change on the
 urban environment. *Curr. Opin. Environ. Sustain.*, 3, 150–157,
 doi:10.1016/J.COSUST.2010.12.009.
- https://www.sciencedirect.com/science/article/pii/S187734351000148X (Accessed May 25, 2018).
- Gephart, J. A., L. Deutsch, M. L. Pace, M. Troell, and D. A. Seekell, 2017: Shocks to fish production:
 Identification, trends, and consequences. *Glob. Environ. Chang.*, 42, 24–32,
 doi:10.1016/j.gloenvcha.2016.11.003.
- Gerber, J. S., and Coauthors, 2016: Spatially explicit estimates of N2O emissions from croplands
 suggest climate mitigation opportunities from improved fertilizer management. *Glob. Chang. Biol.*, 22, 3383–3394, doi:10.1111/gcb.13341.
- Gerber, P. J., H. Steinfeld, B. Henderson, and others, 2013: *Tackling climate change through livestock: a global assessment of emissions and mitigation opportunities*. Food and Agriculture
 Organization of the United Nations, Rome,.
- Gerber, P. J., A. Mottet, C. I. Opio, A. Falcucci, and F. Teillard, 2015: Environmental impacts of beef
 production: Review of challenges and perspectives for durability. *Meat Sci.*, 109, 2–12,
 doi:10.1016/J.MEATSCI.2015.05.013.
- Ghosh-Jerath, S., A. Singh, P. Kamboj, G. Goldberg, and M. S. Magsumbol, 2015: Traditional
 Knowledge and Nutritive Value of Indigenous Foods in the Oraon Tribal Community of
 Jharkhand: An Exploratory Cross-sectional Study. *Ecol. Food Nutr.*, 54, 493–519,
 doi:10.1080/03670244.2015.1017758.
- 43 http://www.tandfonline.com/doi/full/10.1080/03670244.2015.1017758 (Accessed October 21, 2018).
- Ghude, S. D., C. Jena, D. M. Chate, G. Beig, G. G. Pfister, R. Kumar, and V. Ramanathan, 2014:
 Reductions in India's crop yield due to ozone. *Geophys. Res. Lett.*, 41, 5685–5691,
 doi:10.1002/2014GL060930. http://doi.wiley.com/10.1002/2014GL060930 (Accessed April 10, 2018).

^{1 107.}

- Gibbs, H. K., and J. M. Salmon, 2015: Mapping the world's degraded lands. *Appl. Geogr.*, 57, 12–21, doi:10.1016/J.APGEOG.2014.11.024.
- Gibbs, H. K., and Coauthors, 2015: Brazil's Soy Moratorium. *Science* (80-.)., 347, 377–378,
 doi:10.1126/science.aaa0181. http://science.sciencemag.org/content/347/6220/377.
- Gil, J., M. Siebold, and T. Berger, 2015: Adoption and development of integrated crop-livestockforestry systems in Mato Grosso, Brazil. *Agric. Ecosyst. Environ.*, 199, 394–406,
 doi:10.1016/j.agee.2014.10.008.
- Gil, J. D. B., and Coauthors, 2018: Tradeoffs in the quest for climate smart agricultural intensification
 in Mato Grosso, Brazil. *Environ. Res. Lett.*, 13, 64025, doi:10.1088/1748-9326/aac4d1.
- Giller, K. E., E. Witter, M. Corbeels, and P. Tittonell, 2009: Conservation agriculture and smallholder
 farming in Africa: The heretics' view. F. Crop. Res., 114, 23–34, doi:10.1016/j.fcr.2009.06.017.
- Gliessman, S., 2018: Defining Agroecology. Agroecol. Sustain. Food Syst., 42, 599–600,
 doi:10.1080/21683565.2018.1432329.
- 14 https://www.tandfonline.com/doi/full/10.1080/21683565.2018.1432329 (Accessed April 24, 2019).
- Gliessman, S. R., and E. Engles, 2014: Agroecology : the ecology of sustainable food systems. CRC
 Press, Taylor & Francis Group, 405 pp. https://www.crcpress.com/Agroecology-The-Ecology of-Sustainable-Food-Systems-Third-Edition/Gliessman/p/book/9781439895610 (Accessed
 March 4, 2019).
- 20 Global Commission on Adaptation, 2019: Global Commission on Adaptation. 21 https://www.wri.org/our-work/project/global-commission-adaptation (Accessed April 18, 2019).
- Glotter, M., and J. Elliott, 2016: Simulating US agriculture in a modern Dust Bowl drought. *Nat. Plants*, **3**, 16193,
 doi:10.1038/nplants.2016.193https://www.nature.com/articles/nplants2016193#supplementary information. http://dx.doi.org/10.1038/nplants.2016.193.
- Godfray, H. C. J., 2015: The debate over sustainable intensification. *Food Secur.*, 7, 199–208, doi:10.1007/s12571-015-0424-2. http://link.springer.com/10.1007/s12571-015-0424-2.
- 28 —, and T. Garnett, 2014: Food security and sustainable intensification. *Philos. Trans. R. Soc. B* 29 *Biol. Sci.*, **369**, 20120273–20120273, doi:10.1098/rstb.2012.0273.
 30 http://rstb.royalsocietypublishing.org/cgi/doi/10.1098/rstb.2012.0273 (Accessed September 18, 2018).
- Godfray, H. C. J., and Coauthors, 2010: Food security: the challenge of feeding 9 billion people.
 Science, 327, 812–818, doi:10.1126/science.1185383.
- Godfray, H. C. J., and Coauthors, 2018: Meat consumption, health, and the environment. *Science (80-*).
 .)., 361, eaam5324, doi:10.1126/science.aam5324.
 http://www.ncbi.nlm.nih.gov/pubmed/30026199 (Accessed November 4, 2018).
- Goh, A. H. X., 2012: A Literature Review of the Gender-Differentiated Impacts of Climate Change on
 Women's and Men's Assets and Well-Being in Developing Countries. Washington, D.C., 43 pp.
 http://www.worldagroforestry.org/sites/default/files/4.pdf (Accessed May 30, 2018).
- Goh, K. M., 2011: Greater Mitigation of Climate Change by Organic than Conventional Agriculture:
 A Review. *Biol. Agric. Hortic.*, 27, 205–229, doi:10.1080/01448765.2011.9756648.
 http://www.tandfonline.com/doi/abs/10.1080/01448765.2011.9756648 (Accessed March 4, 2019).
- Goldstein, B., M. Birkved, J. Fernández, and M. Hauschild, 2017: Surveying the Environmental
 Footprint of Urban Food Consumption. J. Ind. Ecol., 21, 151–165, doi:10.1111/jiec.12384.
- González-Varo, J. P., and Coauthors, 2013: Combined effects of global change pressures on animal mediated pollination. *Trends Ecol. Evol.*, 28, 524–530, doi:10.1016/j.tree.2013.05.008.

- 1 http://www.ncbi.nlm.nih.gov/pubmed/23746938 (Accessed October 29, 2018).
- Goulson, D., E. Nicholls, C. Botias, and E. L. Rotheray, 2015: Bee declines driven by combined stress
 from parasites, pesticides, and lack of flowers. *Science* (80-.)., 347, 1255957–1255957,
 doi:10.1126/science.1255957. http://www.ncbi.nlm.nih.gov/pubmed/25721506 (Accessed
 October 29, 2018).
- Govaerts, B., N. Verhulst, A. Castellanos-Navarrete, K. D. Sayre, J. Dixon, and L. Dendooven, 2009:
 Conservation Agriculture and Soil Carbon Sequestration: Between Myth and Farmer Reality.
 CRC. Crit. Rev. Plant Sci., 28, 97–122, doi:10.1080/07352680902776358.
- Graesser, J., T. M. Aide, H. R. Grau, and N. Ramankutty, 2015: Cropland/pastureland dynamics and
 the slowdown of deforestation in Latin America. *Environ. Res. Lett.*, 10, 34017,
 doi:10.1088/1748-9326/10/3/034017. http://stacks.iop.org/17489326/10/i=3/a=034017?key=crossref.962de1d0c78a7b5affbabdd2f20c7f19.
- Graham, R. D., and Coauthors, 2007: Nutritious Subsistence Food Systems. Adv. Agron., 92, 1–74, doi:10.1016/S0065-2113(04)92001-9.
- https://www.sciencedirect.com/science/article/pii/S0065211304920019 (Accessed April 5, 2019).
- Granderson, A. A., 2014: Making sense of climate change risks and responses at the community level:
 A cultural-political lens. *Clim. Risk Manag.*, 3, 55–64, doi:10.1016/J.CRM.2014.05.003.
 https://www.sciencedirect.com/science/article/pii/S2212096314000217?via%3Dihub (Accessed October 23, 2018).
- Gray, C., and V. Mueller, 2012: Drought and Population Mobility in Rural Ethiopia. *World Dev.*, 40, 134–145, doi:10.1016/j.worlddev.2011.05.023.
 http://dx.doi.org/10.1016/j.worlddev.2011.05.023.
- Gray, C. L., 2011: Soil quality and human migration in Kenya and Uganda. *Glob. Environ. Chang.*,
 25 21, 421–430, doi:10.1016/j.gloenvcha.2011.02.004.
 http://dx.doi.org/10.1016/j.gloenvcha.2011.02.004.
- Gray, C. L., and R. Bilsborrow, 2013: Environmental Influences on Human Migration in Rural
 Ecuador. *Demography*, 50, 1217–1241, doi:10.1007/s13524-012-0192-y.Environmental.
- von Grebmer, K., and Coauthors, 2014: 2014 Global Hunger Index The Challenge of Hidden Hunger.
 Welthungerhilfe, International Food Policy Research Institute, and Concern Worldwide,
 Washington, D.C., and Dublin, 56 pp.
 http://ebrary.ifpri.org/cdm/ref/collection/p15738coll2/id/128360 (Accessed April 20, 2018).
- Grecchi, R. C., Q. H. J. Gwyn, G. B. Bénié, A. R. Formaggio, and F. C. Fahl, 2014: Land use and
 land cover changes in the Brazilian Cerrado: A multidisciplinary approach to assess the impacts
 of agricultural expansion. *Appl. Geogr.*, 55, 300–312, doi:10.1016/J.APGEOG.2014.09.014.
 https://www.sciencedirect.com/science/article/pii/S0143622814002240?via%3Dihub (Accessed
 May 18, 2018).
- Green, R., J. Milner, A. D. Dangour, A. Haines, Z. Chalabi, A. Markandya, J. Spadaro, and P.
 Wilkinson, 2015: The potential to reduce greenhouse gas emissions in the UK through healthy
 and realistic dietary change. *Clim. Change*, 129, 253–265.
- 41 —, and Coauthors, 2017: Environmental Impacts of Typical Dietary Patterns in India. *FASEB J.*,
 42 31, 651.2-651.2. http://www.fasebj.org/cgi/content/short/31/1_Supplement/651.2 (Accessed
 43 December 3, 2017).
- 44 Green, R. E., S. J. Cornell, J. P. W. Scharlemann, and A. Balmford, 2005: Farming and the fate of 45 wild nature. *Science*, **307**, 550–555, doi:10.1126/science.1106049.
- Greenberg, S. E., R. Bauer, R. Will, R. Locke II, M. Carney, H. Leetaru, and J. Medler, 2017:
 Geologic Carbon Storage at a One Million Tonne Demonstration Project: Lessons Learned from
 the Illinois Basin--Decatur Project. *Energy Procedia*, **114**, 5529–5539.

- Griscom, B. W., and Coauthors, 2016: Natural Climate Solutions. *Proc. Natl. Acad. Sci.*, 11–12, doi:10.1073/pnas.1710465114.
- Griscom, B. W., and Coauthors, 2017: Natural climate solutions. *Proc. Natl. Acad. Sci. U. S. A.*, 114, 11645–11650, doi:10.1073/pnas.1710465114. http://www.ncbi.nlm.nih.gov/pubmed/29078344
 (Accessed May 27, 2018).
- Grosso, G., F. Bella, J. Godos, S. Sciacca, D. Del Rio, S. Ray, F. Galvano, and E. L. Giovannucci,
 2017: Possible role of diet in cancer: systematic review and multiple meta-analyses of dietary
 patterns, lifestyle factors, and cancer risk. *Nutr. Rev.*, **75**, 405–419, doi:10.1093/nutrit/nux012.
 http://academic.oup.com/nutritionreviews/article/75/6/405/3861189/Possible-role-of-diet-incancer-systematic-review (Accessed April 4, 2019).
- Del Grosso, S. J., W. J. Parton, O. Wendroth, R. J. Lascano, and L. Ma, 2019: History of Ecosystem
 Model Development at Colorado State University and Current Efforts to Address Contemporary
 Ecological Issues. *Bridging Among Disciplines by Synthesizing Soil and Plant Processes*, Vol.
 advancesin of, American Society of Agronomy, Crop Science Society of America, and Soil
 Science Society of America, Inc.
- Grubler, A., and Coauthors, 2018: A low energy demand scenario for meeting the 1.5 °c target and
 sustainable development goals without negative emission technologies. *Nat. Energy*, 3, 515–
 527, doi:10.1038/s41560-018-0172-6. http://dx.doi.org/10.1038/s41560-018-0172-6.
- Guha, I., and C. Roy, 2016: Climate Change, Migration and Food Security: Evidence from Indian
 Sundarbans. *Int. J. Theor. Appl. Sci.*, 8, 45–49.
- Gunarathna, M. H. J. P., K. Sakai, T. Nakandakari, M. Kazuro, T. Onodera, H. Kaneshiro, H. Uehara,
 and K. Wakasugi, 2017: Optimized subsurface irrigation system (OPSIS): Beyond traditional
 subsurface irrigation. *Water (Switzerland)*, 9, doi:10.3390/w9080599.
- Gupta, R., E. Somanathan, and S. Dey, 2017: Global warming and local air pollution have reduced
 wheat yields in India. *Clim. Change*, 140, 593–604, doi:10.1007/s10584-016-1878-8.
 http://link.springer.com/10.1007/s10584-016-1878-8 (Accessed May 17, 2018).
- Gutiérrez-Peña, R., Y. Mena, I. Batalla, and J. M. Mancilla-Leytón, 2019: Carbon footprint of dairy
 goat production systems: A comparison of three contrasting grazing levels in the Sierra de
 Grazalema Natural Park (Southern Spain). J. Environ. Manage., 232, 993–998,
 doi:10.1016/J.JENVMAN.2018.12.005.
- 31https://www.sciencedirect.com/science/article/pii/S0301479718314142(Accessed April 16,322019).
- Gutjahr, C., and R. Gerhards, 2010: Decision rules for site-specific weed management. *Precision Crop Protection The Challenge and Use of Heterogeneity*, E.-C. Oerke, R. Gerhards, G. Menz,
 and R.A. Sikora, Eds., Springer, Dordrecht, 223–240.
- Haberl, H., T. Beringer, S. C. Bhattacharya, K.-H. Erb, and M. Hoogwijk, 2010: The global technical
 potential of bio-energy in 2050 considering sustainability constraints. *Curr. Opin. Environ. Sustain.*, 2, 394–403, doi:10.1016/J.COSUST.2010.10.007.
 https://www.sciencedirect.com/science/article/pii/S1877343510001132 (Accessed April 17, 2019).
- Hadarits, M., J. Pittman, D. Corkal, H. Hill, K. Bruce, and A. Howard, 2017: The interplay between
 incremental, transitional, and transformational adaptation: a case study of Canadian agriculture. *Reg. Environ. Chang.*, **17**, 1515–1525, doi:10.1007/s10113-017-1111-y.
- Hadjikakou, M., 2017: Trimming the excess: environmental impacts of discretionary food
 consumption in Australia. *Ecol. Econ.*, **131**, 119–128, doi:10.1016/j.ecolecon.2016.08.006.
 http://dx.doi.org/10.1016/j.ecolecon.2016.08.006.
- Haines, A., M. Amann, N. Borgford-Parnell, S. Leonard, J. Kuylenstierna, and D. Shindell, 2017:
 Short-lived climate pollutant mitigation and the Sustainable Development Goals. *Nat. Clim. Chang.*, 7, 863–869, doi:10.1038/s41558-017-0012-x. http://www.nature.com/articles/s41558-

- 1 017-0012-x (Accessed March 28, 2019).
- Hallström, E., Q. Gee, P. Scarborough, and D. A. Cleveland, 2017: A healthier US diet could reduce
 greenhouse gas emissions from both the food and health care systems. *Clim. Change*, 142, 199–
 212, doi:10.1007/s10584-017-1912-5.
- Hamilton, A. J., K. Burry, H. F. Mok, S. F. Barker, J. R. Grove, and V. G. Williamson, 2014: Give
 peas a chance? Urban agriculture in developing countries. A review. *Agron. Sustain. Dev.*, 34, 45–73, doi:10.1007/s13593-013-0155-8.
- Hammill, A., R. Matthew, and E. McCarter, 2010: Microfinance and Climate Change Adaptation. *IDS Bull.*, 39, 113–122, doi:10.1111/j.1759-5436.2008.tb00484.x.
- Hanley, N., T. D. Breeze, C. Ellis, and D. Goulson, 2015: Measuring the economic value of
 pollination services: Principles, evidence and knowledge gaps. *Ecosyst. Serv.*, 14, 124–132,
 doi:http://dx.doi.org/10.1016/j.ecoser.2014.09.013.
- 13 http://www.sciencedirect.com/science/article/pii/S2212041614001156.
- Hannah, L., and Coauthors, 2017: Regional modeling of climate change impacts on smallholder
 agriculture and ecosystems in Central America. *Clim. Change*, 141, 29–45, doi:10.1007/s10584 016-1867-y. http://link.springer.com/10.1007/s10584-016-1867-y (Accessed April 4, 2019).
- Hansen, J., M. Sato, and R. Ruedy, 2012: Perception of climate change. *Proc. Natl. Acad. Sci. U. S.* A., 109, E2415–E2423, doi:10.1073/pnas.1205276109.
- 19 —, K. Fara, K. Milliken, C. Boyce, L. Chang'a, and E. Allis, 2018: Strengthening climate services
 20 for the food security sector. World Meteorological Organization,
 21 https://cgspace.cgiar.org/handle/10568/100218 (Accessed April 17, 2019).
- Harper, A. B., and Coauthors, 2018: Land-use emissions play a critical role in land-based mitigation
 for Paris climate targets. *Nat. Commun.*, 9, 2938.
- Harvey, C. A., and Coauthors, 2014a: Climate-Smart Landscapes: Opportunities and Challenges for
 Integrating Adaptation and Mitigation in Tropical Agriculture. *Conserv. Lett.*, 7, 77–90,
 doi:10.1111/conl.12066.
- Harvey, C. A., Z. L. Rakotobe, N. S. Rao, R. Dave, H. Razafimahatratra, R. H. Rabarijohn, H. Rajaofara, and J. L. Mackinnon, 2014b: Extreme vulnerability of smallholder farmers to agricultural risks and climate change in Madagascar. *Philos. Trans. R. Soc. Lond. B. Biol. Sci.*, 30 369, 20130089, doi:10.1098/rstb.2013.0089. http://www.ncbi.nlm.nih.gov/pubmed/24535397
 (Accessed October 1, 2018).
- Harwatt, H., J. Sabaté, G. Eshel, S. Soret, and W. Ripple, 2017: Substituting beans for beef as a
 contribution toward US climate change targets. *Clim. Change*, 143, 1–10, doi:10.1007/s10584017-1969-1. http://dx.doi.org/10.1007/s10584-017-1969-1.
- Hasegawa, T., S. Fujimori, K. Takahashi, and T. Masui, 2015: Scenarios for the risk of hunger in the
 twenty-first century using Shared Socioeconomic Pathways. *Environ. Res. Lett.*, 10, 14010,
 doi:10.1088/1748-9326/10/1/014010.
- 38 —, and Coauthors, 2018: Risk of increased food insecurity under stringent global climate change
 39 mitigation policy. *Nat. Clim. Chang.*, **8**, 699–703, doi:10.1038/s41558-018-0230-x.
 40 http://www.nature.com/articles/s41558-018-0230-x (Accessed August 16, 2018).
- Haughey, E., M. Suter, D. Hofer, N. J. Hoekstra, J. C. McElwain, A. Lüscher, and J. A. Finn, 2018:
 Higher species richness enhances yield stability in intensively managed grasslands with
 experimental disturbance. *Sci. Rep.*,.
- Havlík, P., D. Leclère, H. Valin, M. Herrero, E. Schmid, J.-F. Soussana, C. Müller, and M.
 Obersteiner, 2015: Global climate change, food supply and livestock production systems: A
 bioeconomic analysis. *Climate change and food systems: global assessments and implications for food security and trade*, Food Agriculture Organization of the United Nations (FAO), 176–
 196.

- Hawken, P., 2017: Drawdown: the most comprehensive plan ever proposed to reverse global warming. Penguin Books, 240 pp.
- He, J., 2015: Chinese public policy on fisheries subsidies: Reconciling trade, environmental and food
 security stakes. *Mar. Policy*, 56, 106–116, doi:10.1016/j.marpol.2014.12.021.
 http://dx.doi.org/10.1016/j.marpol.2014.12.021.
- Heard, B. R., and S. A. Miller, 2016: Critical research needed to examine the environmental impacts of expanded refrigeration on the food system. *Environ. Sci. Technol.*, 50, 12060–12071.

Hedenus, F., S. Wirsenius, and D. J. a. Johansson, 2014: The importance of reduced meat and dairy
consumption for meeting stringent climate change targets. *Clim. Change*, 124, 79–91,
doi:10.1007/s10584-014-1104-5. http://link.springer.com/10.1007/s10584-014-1104-5
(Accessed August 31, 2014).

- Hedley, C., 2015: The role of precision agriculture for improved nutrient management on farms. J.
 Sci. Food Agric., doi:10.1002/jsfa.6734.
- Hellberg, R. S., and E. Chu, 2016: Effects of climate change on the persistence and dispersal of
 foodborne bacterial pathogens in the outdoor environment: A review. *Crit. Rev. Microbiol.*, 42,
 548–572, doi:10.3109/1040841x.2014.972335.
- Heller, M., 2019: Waste Not, Want Not: Reducing Food Loss and Waste in North America Through
 Life Cycle-Based Approaches. One planet. United Nations Environment Programme (United
 Nations / intergovernmental organizations), Washington, DC, USA, 83 pp.
 http://www.oneplanetnetwork.org/sites/default/files/food_loss_and_waste_report.pdf (Accessed
 April 14, 2019).
- Heller, M. C., and G. A. Keoleian, 2015: Greenhouse Gas Emission Estimates of U.S. Dietary
 Choices and Food Loss. J. Ind. Ecol., 19, 391–401, doi:10.1111/jiec.12174.
- Henderson, B., A. Falcucci, A. Mottet, L. Early, B. Werner, H. Steinfeld, and P. Gerber, 2017:
 Marginal costs of abating greenhouse gases in the global ruminant livestock sector. *Mitig. Adapt. Strateg. Glob. Chang.*, 22, 199–224, doi:10.1007/s11027-015-9673-9.
 http://link.springer.com/10.1007/s11027-015-9673-9 (Accessed May 31, 2018).
- Henderson, B., A. Golub, D. Pambudi, T. Hertel, C. Godde, M. Herrero, O. Cacho, and P. Gerber,
 2018: The power and pain of market-based carbon policies: a global application to greenhouse
 gases from ruminant livestock production. *Mitig. Adapt. Strateg. Glob. Chang.*, 23, 349–369,
 doi:10.1007/s11027-017-9737-0. http://dx.doi.org/10.1007/s11027-017-9737-0.
- Henderson, B. B., P. J. Gerber, T. E. Hilinski, A. Falcucci, D. S. Ojima, M. Salvatore, and R. T.
 Conant, 2015: Greenhouse gas mitigation potential of the world's grazing lands: Modeling soil
 carbon and nitrogen fluxes of mitigation practices. *Agric. Ecosyst. Environ.*, 207, 91–100.
- Hendrix, C., and S. Glaser, 2007: Trends and triggers: Climate, climate change and civil conflict in
 Sub-Saharan Africa. *Polit. Geogr.*, 26, 695–715,
 doi:https://doi.org/10.1016/j.polgeo.2007.06.006.
- Hendrix, C. S., 2018: Searching for climate-conflict links. *Nat. Clim. Chang.*, 8, 190–191,
 doi:10.1038/s41558-018-0083-3. http://www.nature.com/articles/s41558-018-0083-3 (Accessed
 May 22, 2018).
- Henry, S., B. Schoumaker, C. Beauchemin, S. Population, and N. May, 2004: The Impact of Rainfall
 on the First Out-Migration : A Multi-level Event-History Analysis in Burkina Faso All use
 subject to JSTOR Terms and Conditions The Impact of Rainfall on the First Out-Migration : A
 Multi-level Event-History Analysis in Burkina Faso. *Popul. Environ.*, 25, 423–460.
- Herforth, A., and S. Ahmed, 2015: The food environment, its effects on dietary consumption, and
 potential for measurement within agriculture-nutrition interventions. *Food Secur.*, 7, 505–520,
 doi:10.1007/s12571-015-0455-8.
- 48 Hernández-Morcillo, M., J. Hoberg, E. Oteros-Rozas, T. Plieninger, E. Gómez-Baggethun, and V.

- Reyes-García, 2014: Traditional Ecological Knowledge in Europe: Status Quo and Insights for
 the Environmental Policy Agenda. *Environ. Sci. Policy Sustain. Dev.*, 56, 3–17,
 doi:10.1080/00139157.2014.861673.
- 4 http://www.tandfonline.com/doi/abs/10.1080/00139157.2014.861673 (Accessed November 3, 2018).
- Herrero, M., and Coauthors, 2016a: Greenhouse gas mitigation potentials in the livestock sector. *Nat. Clim. Chang.*, **6**, 452–461, doi:10.1038/nclimate2925.
 http://www.nature.com/doifinder/10.1038/nclimate2925 (Accessed December 8, 2017).
- Herrero, M., J. Addison, Bedelian, E. Carabine, P. Havlik, B. Henderson, J. Van de Steeg, and P. K.
 Thornton, 2016b: Climate change and pastoralism: impacts, consequences and adaptation. *Rev. Sci. Tech. l'OIE*, **35**, 417–433, doi:10.20506/rst.35.2.2533.
 http://www.ncbi.nlm.nih.gov/pubmed/27917982 (Accessed March 15, 2019).
- Herrero, M., D. Mayberry, J. Van De Steeg, D. Phelan, A. Ash, and K. Diyezee, 2016c:
 Understanding Livestock Yield Gaps for Poverty Alleviation, *Food Security and the Environment*. https://research.csiro.au/livegaps/wp-content/uploads/sites/37/2015/08/Herrero-et al.-2016.-Understanding-livestock-yield-gaps-for-poverty-alleviation-food-security-and-the environment.pdf.
- Herrero, M. T., and Coauthors, 2010: Climate variability and climate change and their impacts on
 Kenya's agricultural sector. https://cgspace.cgiar.org/handle/10568/3840 (Accessed March 16,
 2019).
- Heyd, T., and Thomas, 2008: Cultural Responses to Natural Changes such as Climate Change. *Espac. Popul. sociétés*, 83–88, doi:10.4000/eps.2397. http://journals.openedition.org/eps/2397
 (Accessed October 23, 2018).
- Hiç, C., P. Pradhan, D. Rybski, and J. P. Kropp, 2016: Food Surplus and Its Climate Burdens.
 Environ. Sci. Technol., 50, 4269–4277, doi:10.1021/acs.est.5b05088.
- Hill, S. B., 1985: Redesigning the food system for sustainability. *Alternatives*, **12**, 32–36.
- 27 Hirata, R., and Coauthors, 2013: Carbon dioxide exchange at four intensively managed grassland sites 28 across different climate zones of Japan and the influence of manure application on ecosystem 29 budgets. Meteorol. carbon and greenhouse gas Agric. For. 177. 57-68, 30 doi:10.1016/J.AGRFORMET.2013.04.007.
- https://www.sciencedirect.com/science/article/pii/S0168192313000841 (Accessed April 17, 2019).
- HLPE, 2012: Food security and climate change. A report by the High Level Panel of Experts on Food
 Security and Nutrition of the Committee on World Food Security. Rome, 102 pp.
 http://www.fao.org/fileadmin/user_upload/hlpe/hlpe_documents/HLPE_Reports/HLPE-Report 3-Food_security_and_climate_change-June_2012.pdf (Accessed March 19, 2018).
- 37 —, 2014: Food losses and waste in the context of sustainable food systems. A report by The High
 38 Level Panel of Experts on Food Security and Nutrition of the Committee on World Fod Security.
 39 1-6 pp. www.fao.org/cfs/cfs-hlpe.
- 40 —, 2017: Nutrition and food systems. A report by the High Level Panel of Experts on Food Security
 41 and Nutrition of the Committee on World Food Security. Rome, 152 pp. http://www.fao.org/3/a 42 i7846e.pdf (Accessed April 4, 2018).
- 43 Hoag, H., 2014: Russian summer tops "universal" heatwave index. *Nature*, 16.
- Hochman, Z., D. L. Gobbett, and H. Horan, 2017: Climate trends account for stalled wheat yields in
 Australia since 1990. *Glob. Chang. Biol.*, 23, 2071–2081, doi:10.1111/gcb.13604.
 http://doi.wiley.com/10.1111/gcb.13604 (Accessed May 17, 2018).
- Hodgson, J. A., W. E. Kunin, C. D. Thomas, T. G. Benton, and D. Gabriel, 2010: Comparing organic
 farming and land sparing: Optimizing yield and butterfly populations at a landscape scale. *Ecol.*

- 1 *Lett.*, **13**, 1358–1367, doi:10.1111/j.1461-0248.2010.01528.x.
- Hofer, D., M. Suter, E. Haughey, J. A. Finn, N. J. Hoekstra, N. Buchmann, and A. Lüscher, 2016:
 Yield of temperate forage grassland species is either largely resistant or resilient to experimental summer drought. *J. Appl. Ecol.*, 53, 1023–1034, doi:10.1111/1365-2664.12694.
- Holding, J., J. Carr, and K. Stark, 2013: Food Statistics Pocketbook 2012. 86 pp.
 https://assets.publishing.service.gov.uk/government/uploads/system/uploads/attachment_data/fil
 e/183302/foodpocketbook-2012edition-09apr2013.pdf.
- Hollinger, F., 2015: Agricultural growth in West Africa market and policy drivers. FAO,
 http://www.fao.org/family-farming/detail/en/c/335194/ (Accessed April 14, 2019).
- Homer-Dixon, T., and Coauthors, 2015: Synchronous failure: The emerging causal architecture of
 global crisis. *Ecol.* Soc., 20, doi:10.5751/ES-07681-200306.
 http://www.ecologyandsociety.org/vol20/iss3/art6/.
- Hossain, M. A., J. Canning, S. Ast, P. J. Rutledge, and A. Jamalipour, 2015: Early warning
 smartphone diagnostics for water security and analysis using real-time pH mapping. *Photonic Sensors*, 5, 289–297, doi:10.1007/s13320-015-0256-x.
- Hossain, N., and D. Green, 2011: Living on a Spike: How is the 2011 food price crisis affecting poor
 people? Oxfam Policy Pract. Agric. Food L., 11, 9–56.
- Howden, S. M., J.-F. Soussana, F. N. Tubiello, N. Chhetri, M. Dunlop, and H. Meinke, 2007:
 Adapting agriculture to climate change. *Proc. Natl. Acad. Sci.*, 104, 19691–19696,
 doi:10.1073/pnas.0701890104. http://www.pnas.org/content/104/50/19691.abstract
 http://www.pnas.org/content/104/50/19691.full.pdf.
- Howell, K. R., P. Shrestha, and I. C. Dodd, 2015: Alternate wetting and drying irrigation maintained
 rice yields despite half the irrigation volume, but is currently unlikely to be adopted by
 smallholder lowland rice farmers in Nepal. *Food Energy Secur.*, 4, 144–157,
 doi:10.1002/fes3.58. http://doi.wiley.com/10.1002/fes3.58.
- Hristov, A. N., and Coauthors, 2013a: SPECIAL TOPICS Mitigation of methane and nitrous oxide
 emissions from animal operations: III . A review of animal management mitigation options. J.
 Anim. Sci., 91, 5095–5113, doi:10.2527/jas2013-6585.
- 29 —, and Coauthors, 2013b: SPECIAL TOPICS Mitigation of methane and nitrous oxide
 30 emissions from animal operations: I. A review of enteric methane mitigation options. J. Anim.
 31 Sci., 91, 5045–5069, doi:10.2527/jas2013-6583.
- Hristov, A. N., and Coauthors, 2015: An inhibitor persistently decreased enteric methane emission
 from dairy cows with no negative effect on milk production. *Proc. Natl. Acad. Sci.*, **112**, 10663–
 10668.
- Hu, Z., J. W. Lee, K. Chandran, S. Kim, and S. K. Khanal, 2012: Nitrous Oxide (N₂ O) Emission
 from Aquaculture: A Review. *Environ. Sci. Technol.*, 46, 6470–6480, doi:10.1021/es300110x.
 http://pubs.acs.org/doi/10.1021/es300110x (Accessed April 23, 2018).
- 38 _____, ____, ____, K. Sharma, A. C. Brotto, and S. K. Khanal, 2013: Nitrogen transformations
 39 in intensive aquaculture system and its implication to climate change through nitrous oxide
 40 emission. *Bioresour. Technol.*, 130, 314–320, doi:10.1016/J.BIORTECH.2012.12.033.
 41 https://www.sciencedirect.com/science/article/pii/S0960852412018895 (Accessed April 23,
 42 2018).
- Huang, J., and F. Ji, 2015: Effects of climate change on phenological trends and seed cotton yields in
 oasis of arid regions. *Int. J. Biometeorol.*, **59**, 877–888, doi:10.1007/s00484-014-0904-7.
 http://link.springer.com/10.1007/s00484-014-0904-7 (Accessed April 12, 2019).
- Huddleston, B., E. Ataman, P. De Salvo, M. Zanetti, M. Bloise, J. Bel, G. Francheschini, and L.
 Fed'Ostiani, 2003: *Towards a GIS-based analysis of mountain environments and populations*.
 FAO Rome, 34 pp pp.

- van Huis, A., 2013: Potential of Insects as Food and Feed in Assuring Food Security. *Annu. Rev. Entomol.*, 58, 563–583, doi:10.1146/annurev-ento-120811-153704.
 http://www.annualreviews.org/doi/10.1146/annurev-ento-120811-153704 (Accessed April 17, 2019).
- van Huis, A., M. Dicke, and J. J. A. van Loon, 2015: Insects to feed the world. *J. Insects as Food Feed*, 1, 3–5, doi:10.3920/JIFF2015.x002.
 https://www.wageningenacademic.com/doi/10.3920/JIFF2015.x002 (Accessed April 17, 2019).
- 8 Hummel, D., 2015: Climate change, environment and migration in the Sahel. *Rural* 21, 40–43.
- Huntington, J. L., K. C. Hegewisch, B. Daudert, C. G. Morton, J. T. Abatzoglou, D. J. McEvoy, and
 T. Erickson, 2017: Climate engine: Cloud computing and visualization of climate and remote
 sensing data for advanced natural resource monitoring and process understanding. *Bull. Am. Meteorol. Soc.*, 98, 2397–2409, doi:10.1175/BAMS-D-15-00324.1.
- Hussain, A., G. Rasul, B. Mahapatra, and S. Tuladhar, 2016: Household food security in the face of
 climate change in the Hindu-Kush Himalayan region. *Food Secur.*, 8, 921–937,
 doi:10.1007/s12571-016-0607-5. http://dx.doi.org/10.1007/s12571-016-0607-5.
- Huynh, P. T. A., and B. P. Resurreccion, 2014: Women's differentiated vulnerability and adaptations
 to climate-related agricultural water scarcity in rural Central Vietnam. *Clim. Dev.*, 6, 226–237,
 doi:10.1080/17565529.2014.886989.
- 19
 http://www.tandfonline.com/doi/abs/10.1080/17565529.2014.886989 (Accessed November 3, 20

 20
 2018).
- 21 Iannotti, L. L., M. Robles, H. Pachón, and C. Chiarella, 2012: Food Prices and Poverty Negatively 22 Micronutrient Intakes in Guatemala. J. Nutr.. 142. 1568-1576. Affect 23 doi:10.3945/jn.111.157321. http://www.ncbi.nlm.nih.gov/pubmed/22695968 (Accessed October 24 21, 2018).
- IAP, 2018: Opportunities for future research and innovation on food and nutrition security and agriculture: The InterAcademy Partnership's global perspective. 1-94 pp.
- Ibrahim, M., and A. Kruczkiewicz, 2016: Learning from experience: a review of early warning
 systems- Moving towards Early Action 2016. 30.
- ICPAC, and WFP, 2017: Atlas of Climate Risk and Food Security in the Greater Horn of Africa
 Region. 93 pp pp.
- Ifeanyi-obi, C. C., A. O. Togun, and R. Lamboll, 2016: Influence of Climate Change on Cocoyam
 Production in Aba Agricultural Zone of Abia State, Nigeria. Springer, Cham, 261–273 http://link.springer.com/10.1007/978-3-319-25814-0_18 (Accessed November 4, 2018).
- 34
 Iizumi, T., and N. Ramankutty, 2016: Changes in yield variability of major crops for 1981–2010

 35
 explained by climate change. Environ. Res. Lett., 11, 34003, doi:10.1088/1748

 36
 9326/11/3/034003.

 37
 9326/11/i=3/a=034003?key=crossref.5949feec63894c33a477f83fc562d2ea (Accessed April 4, 2019).
- J. Furuya, Z. Shen, W. Kim, M. Okada, S. Fujimori, T. Hasegawa, and M. Nishimori, 2017:
 Responses of crop yield growth to global temperature and socioeconomic changes. *Sci. Rep.*, 7, doi:10.1038/s41598-017-08214-4.
- 42 http://www.ncbi.nlm.nih.gov/pmc/articles/PMC5552729/.
- H. Shiogama, Y. Imada, N. Hanasaki, H. Takikawa, and M. Nishimori, 2018: Crop production
 losses associated with anthropogenic climate change for 1981-2010 compared with preindustrial
 levels. *Int. J. Climatol.*, doi:10.1002/joc.5818. http://doi.wiley.com/10.1002/joc.5818 (Accessed
 October 18, 2018).
- Imamura, F., R. Micha, S. Khatibzadeh, S. Fahimi, P. Shi, J. Powles, and D. Mozaffarian, 2015:
 Dietary quality among men and women in 187 countries in 1990 and 2010: A systematic

1 assessment. Lancet Glob. Heal., 3 , e132–e142, doi:10.1016/S2214-109X(14)70)381-X.
--	---------

- Indoria, A. K., C. Srinivasa Rao, K. L. Sharma, and K. Sammi Reddy, 2017: Conservation agriculture
 a panacea to improve soil physical health. *Curr. Sci.*, **112**, 52–61,
 doi:10.18520/cs/v112/i01/52-61.
- Innes, P. J., D. K. Y. Tan, F. Van Ogtrop, and J. S. Amthor, 2015: Effects of high-temperature
 episodes on wheat yields in New South Wales, Australia. *Agric. For. Meteorol.*, 208, 95–107,
 doi:10.1016/J.AGRFORMET.2015.03.018.
- https://www.sciencedirect.com/science/article/pii/S0168192315000969 (Accessed April 4, 2019).
- INPE, 2015: Nota tecnica: INPE apresenta taxa de desmatamento consolidada do PRODES 2015.
 Brazil, 3 pp pp. http://www.obt.inpe.br/prodes/Prodes_Taxa2015_consolidada.pdf (Accessed
 September 19, 2018).
- 13 ----, 2018: Projeto de Monitoramento do Desmatamento na Amazônia Legal PRODES (INPE).
 14 Natl. Inst. Sp. Res., http://www.obt.inpe.br/prodes/index.php (Accessed September 18, 2018).
- International Council for Science (ICSU), 2017: A Guide to SDG Interactions: from Science to
 Implementation. Paris, 239 pp pp.
- IPBES, 2016: Summary for policymakers of the assessment report of the Intergovernmental Science Policy Platform on Biodiversity and Ecosystem Services on pollinators, pollination and food
 production. Intergovernmental Science-Policy Platform on Biodiversity and Ecosystem Services
 (IPBES), Bonn, Germany, 1-30 pp. http://centaur.reading.ac.uk/69028/ (Accessed November 4, 2018).
- 22 IPCC, 2007: Climate Change 2007: Impacts, Adaptation and Vulnerability. Contribution of Working 23 Group II to the Fourth Assessment Report of the Intergovernmental Panel on Climate Change. M.L. Parry, O.F. Canziani, J.P. Palutikof, P.J. Van der Linden, and C.E. Hanson, Eds. 24 25 Cambridge University Press. Cambridge. UK. 976 pp. 26 https://www.ipcc.ch/site/assets/uploads/2018/03/ar4_wg2_full_report.pdf.
- 27 —, 2012: Managing the Risks of Extreme Events and Disasters to Advance Climate Change
 28 Adaptation. A Special Report of Working Groups I and II of the Intergovernmental Panel on
 29 Climate Change. [Field, C.B., V. Barros, T.F. Stocker, D. Qin, D.J. Dokken, K.L. Ebi, M.D.
 30 Mastrandrea, K.J. Mach, G.-K. Plattner, S.K. Allen, M. Tignor, and P.M. Midgley (eds.)].
 31 Cambridge, UK, and New York, NY, USA, 582 pp. https://www.ipcc.ch/report/managing-the32 risks-of-extreme-events-and-disasters-to-advance-climate-change-adaptation/ (Accessed March
 33 7, 2019).
- 34 —, 2014a: Climate Change 2014: Mitigation of Climate Change: Working Group III Contribution
 35 to the IPCC Fifth Assessment Report. Cambridge University Press, Cambridge, 1435 pp.
 36 https://www.cambridge.org/core/books/climate-change-2014-mitigation-of-climate 37 change/81F2F8D8D234727D153EC10D428A2E6D.
- 38 —, 2014b: Climate Change 2014: Synthesis Report. Contribution of Working Groups I, II and III to
 39 the Fifth Assessment Report of the Intergovernmental Panel on Climate Change [Core Writing
 40 Team, R.K. Pachauri and L.A. Meyer (eds.)]. IPCC, Geneva,.
- 41 —, 2014c: Climate Change 2014: Impacts, Adaptation, and Vulnerability: Working Group II
 42 Contribution to the Fifth Assessment Report of the Intergovernmental Panel on Climate Change.
 43 Cambridge, https://www.ipcc.ch/report/ar5/wg2/.
- 44 —, 2018a: Global Warming of 1.5 °C an IPCC special report on the impacts of global warming of
 45 1.5 °C above pre-industrial levels and related global greenhouse gas emission pathways, in the
 46 context of strengthening the global response to the threat of climate change.
 47 http://www.ipcc.ch/report/sr15/.
- 48 —, 2018b: Summary for Policymakers. Global Warming of 1.5 °C an IPCC special report on the
 49 impacts of global warming of 1.5 °C above pre-industrial levels and related global greenhouse

- 1 gas emission pathways, in the context of strengthening the global response to the threat of 2 climate change, O. Edenhofer et al., Eds., Cambridge University Press, Cambridge, United 3 Kingdom and New York, NY, USA. http://report.ipcc.ch/sr15/pdf/sr15_spm_final.pdf (Accessed 4 October 29, 2018).
- IRD, 2017: *Rural societies in the face of climatic and environmental changes in West Africa*. S.M.A.
 (ed. . Sultan Benjamin (ed.), Lalou Richard (ed.), Amadou Sanni M. (ed.), Oumarou A. (ed.),
 Ed. Marseille, 432 pp. http://www.editions.ird.fr/produit/462/9782709924269 (Accessed April 14, 2019).
- 9 Isbell, F., and Coauthors, 2017: Benefits of increasing plant diversity in sustainable agroecosystems.
 10 *J. Ecol.*, doi:10.1111/1365-2745.12789.
- Ishigooka, Y., S. Fukui, T. Hasegawa, T. Kuwagata, M. Nishimori, and M. Kondo, 2017: Large-scale
 evaluation of the effects of adaptation to climate change by shifting transplanting date on rice
 production and quality in Japan. J. Agric. Meteorol., 73, 156–173, doi:10.2480/agrmet.D-1600024.
- Jaberalansar, Z., M. Tarkesh, M. Bassiri, and S. Pourmanafi, 2017: Modelling the impact of climate
 change on rangeland forage production using a generalized regression neural network: a case
 study in Isfahan Province, Central Iran. J. Arid Land, 9, 489–503, doi:10.1007/s40333-0170058-7. http://link.springer.com/10.1007/s40333-017-0058-7 (Accessed April 25, 2019).
- Jägermeyr, J., D. Gerten, S. Schaphoff, J. Heinke, W. Lucht, and J. Rockström, 2016: Integrated crop
 water management might sustainably halve the global food gap. *Environ. Res. Lett.*, 11, 25002,
 doi:10.1088/1748-9326/11/2/025002. http://iopscience.iop.org/article/10.1088/17489326/11/2/025002% 5Cnhttp://stacks.iop.org/17480326/11/2/025002% 5Cnhttp://stacks.iop.org/1748-
- 23 9326/11/i=2/a=025002?key=crossref.bc805e58c0fb73d1402f4ae22c75639a.
- Jägermeyr, J., A. Pastor, H. Biemans, and D. Gerten, 2017: Reconciling irrigated food production
 with environmental flows for Sustainable Development Goals implementation. *Nat. Commun.*,
 8, 15900, doi:10.1038/ncomms15900. http://www.nature.com/doifinder/10.1038/ncomms15900.
- Jara-Samaniego, J., and Coauthors, 2017: Development of organic fertilizers from food market waste
 and urban gardening by composting in Ecuador. *PLoS One*, **12**, e0181621,
 doi:10.1371/journal.pone.0181621. https://dx.plos.org/10.1371/journal.pone.0181621 (Accessed
 April 14, 2019).
- Jat, M. L., Yadvinder-Singh, G. Gill, H. S. Sidhu, J. P. Aryal, C. Stirling, and B. Gerard, 2015: Laser Assisted Precision Land Leveling Impacts in Irrigated Intensive Production Systems of South
 Asia. Advances in Soil Science, 323–352.
- 34 —, and Coauthors, 2016: Climate change and agriculture: Adaptation strategies and mitigation
 35 opportunities for food security in South Asia and Latin America. *Advances in Agronomy*, Vol.
 36 137 of, 127–235.
- Jat, R. K., T. B. Sapkota, R. G. Singh, M. L. Jat, M. Kumar, and R. K. Gupta, 2014: Seven years of
 conservation agriculture in a rice–wheat rotation of Eastern Gangetic Plains of South Asia: Yield
 trends and economic profitability. *F. Crop. Res.*, doi:http://dx.doi.org/10.1016/j.fcr.2014.04.015.
- Jensen, H. G., L. B. Jacobsen, S. M. Pedersen, and E. Tavella, 2012: Socioeconomic impact of
 widespread adoption of precision farming and controlled traffic systems in Denmark. *Precis. Agric.*, doi:10.1007/s11119-012-9276-3.
- Jessoe, K., D. T. Manning, and J. E. Taylor, 2018: Climate Change and Labour Allocation in Rural
 Mexico: Evidence from Annual Fluctuations in Weather. *Econ. J.*, **128**, 230–261,
 doi:10.1111/ecoj.12448. https://academic.oup.com/ej/article/128/608/230-261/5068979
 (Accessed March 20, 2019).
- Jha, B., and A. Tripathi, 2017: How Susceptible Is India's Food Basket to Climate Change? Soc.
 Change, 47, 11–27.

- Johansson, D. J. A., and C. Azar, 2007: A scenario based analysis of land competition between food
 and bioenergy production in the US. *Clim. Change*, 82, 267–291, doi:10.1007/s10584-006-9208 1.
- Jones, A., and B. Hiller, 2017: Exploring the Dynamics of Responses to Food Production Shocks.
 Sustainability, 9, 960. http://www.mdpi.com/2071-1050/9/6/960.
- Jones, A. D., 2017: On-Farm Crop Species Richness Is Associated with Household Diet Diversity and
 Quality in Subsistence- and Market-Oriented Farming Households in Malawi. J. Nutr., 147, 86–
 96, doi:10.3945/jn.116.235879. https://academic.oup.com/jn/article/147/1/86-96/4584667
 9 (Accessed October 29, 2018).
- F. M. Ngure, G. Pelto, and S. L. Young, 2013: What Are We Assessing When We Measure
 Food Security? A Compendium and Review of Current Metrics 1, 2. Am. Soc. Nutr. Adv. Nutr,
 481–505, doi:10.3945/an.113.004119.disciplines.
- Jones, A. D., A. Shrinivas, and R. Bezner-Kerr, 2014: Farm production diversity is associated with
 greater household dietary diversity in Malawi: Findings from nationally representative data.
 Food Policy, 46, 1–12, doi:10.1016/J.FOODPOL.2014.02.001.
 https://www.sciencedirect.com/science/article/abs/pii/S0306919214000256 (Accessed October
 27, 2018).
- Jost, C., and Coauthors, 2016: Understanding gender dimensions of agriculture and climate change in
 smallholder farming communities. *Clim. Dev.*, 8, 133–144,
 doi:10.1080/17565529.2015.1050978.
- Jung, S., L. V. Rasmussen, C. Watkins, P. Newton, and A. Agrawal, 2017: Brazil's National
 Environmental Registry of Rural Properties: Implications for Livelihoods. *Ecol. Econ.*, 136, 53–61,
 doi:10.1016/j.ecolecon.2017.02.004.
 https://linkinghub.elsevier.com/retrieve/pii/S0921800916308758.
- Juroszek, P., and A. von Tiedemann, 2013: Climate change and potential future risks through wheat
 diseases: a review. *Eur. J. Plant Pathol.*, **136**, 21–33, doi:10.1007/s10658-012-0144-9.
- Kabir, M., S. Rafiq, S. M. K. Salema, and H. Scheyvens, 2016: Approaches of MFIs to Disasters and
 Climate Change Adaptation in Bangladesh Working Paper No . 49 Approaches of MFIs to
 Disasters and Climate Change Adaptation in Bangladesh. *Inst. Incl. Financ. Dev. (InM), Work. Pap.*, Working Pa.
- Kadim, I. T., O. Mahgoub, S. Baqir, B. Faye, and R. Purchas, 2015: Cultured meat from muscle stem
 cells: A review of challenges and prospects. *J. Integr. Agric.*, 14, 222–233, doi:10.1016/S20953119(14)60881-9. https://www.sciencedirect.com/science/article/pii/S2095311914608819
 (Accessed April 23, 2019).
- Kahane, R., and Coauthors, 2013: Agrobiodiversity for food security, health and income. *Agron. Sustain. Dev.*, **33**, 671–693, doi:10.1007/s13593-013-0147-8.
 http://link.springer.com/10.1007/s13593-013-0147-8 (Accessed March 24, 2019).
- 38
 Kaijser, A., and A. Kronsell, 2014: Climate change through the lens of intersectionality. *Env. Polit.*,

 39
 23, 417–433, doi:10.1080/09644016.2013.835203.

 40
 http://www.tandfonline.com/doi/abs/10.1080/09644016.2013.835203 (Accessed October 28,

 41
 2018).
- Kantachote, D., T. Nunkaew, T. Kantha, and S. Chaiprapat, 2016: Biofertilizers from
 Rhodopseudomonas palustris strains to enhance rice yields and reduce methane emissions. *Appl. Soil Ecol.*, **100**, 154–161, doi:10.1016/j.apsoil.2015.12.015.
 http://dx.doi.org/10.1016/j.apsoil.2015.12.015.
- Kanter, R., and B. Caballero, 2012: Global gender disparities in obesity: a review. *Adv. Nutr.*, 3, 491–
 doi:10.3945/an.112.002063. http://www.ncbi.nlm.nih.gov/pubmed/22797984 (Accessed December 8, 2017).

- Karimi, V., E. Karami, and M. Keshavarz, 2018: Climate change and agriculture: Impacts and
 adaptive responses in Iran. J. Integr. Agric., 17, 1–15, doi:10.1016/S2095-3119(17)61794-5.
 https://www.sciencedirect.com/science/article/pii/S2095311917617945 (Accessed April 24, 2019).
- Kawanishi, M., B. L. Preston, and N. A. Ridwan, 2016: Evaluation of National Adaptation Planning:
 A Case Study in Indonesia. *Climate Change Policies and Challenges in Indonesia*.
- Kehlbacher, A., R. Tiffin, A. Briggs, M. Berners-Lee, and P. Scarborough, 2016: The distributional and nutritional impacts and mitigation potential of emission-based food taxes in the UK. *Clim. Change*, 137, 121–141, doi:10.1007/s10584-016-1673-6. http://link.springer.com/10.1007/s10584-016-1673-6 (Accessed April 5, 2019).
- Keles, D., J. Choumert-Nkolo, P. Combes Motel, and E. Nazindigouba Kéré, 2018: Does the
 expansion of biofuels encroach on the forest? J. For. Econ., 33, 75–82,
 doi:10.1016/J.JFE.2018.11.001.
- Kelley, C., S. Mohtadi, M. Cane, R. Seager, and Y. Kushnir, 2017: Commentary on the Syria case:
 Climate as a contributing factor. *Polit. Geogr.*, 60, 245–247, doi:10.1016/j.polgeo.2017.06.013.
 http://dx.doi.org/10.1016/j.polgeo.2017.06.013.
- Kelley, C. P., S. Mohtadi, M. A. Cane, R. Seager, and Y. Kushnir, 2015: Climate change in the Fertile
 Crescent and implications of the recent Syrian drought. *Proc. Natl. Acad. Sci.*, **112**, 3241–3246,
 doi:10.1073/pnas.1421533112. http://www.pnas.org/lookup/doi/10.1073/pnas.1421533112.
- Kemper, J., 2015: Biomass and carbon dioxide capture and storage: A review. Int. J. Greenh. Gas
 Control, 40, 401–430.
- Kench, P. S., M. R. Ford, and S. D. Owen, 2018: Patterns of island change and persistence offer
 alternate adaptation pathways for atoll nations. *Nat. Commun.*, 9, 605, doi:10.1038/s41467-01802954-1. http://www.nature.com/articles/s41467-018-02954-1 (Accessed May 8, 2018).
- Kerr, R. B., E. Chilanga, H. Nyantakyi-Frimpong, I. Luginaah, and E. Lupafya, 2016: Integrated agriculture programs to address malnutrition in northern Malawi. *BMC Public Health*, 16, 1197, doi:10.1186/s12889-016-3840-0. http://www.ncbi.nlm.nih.gov/pubmed/27894303 (Accessed October 28, 2018).
- Kershen, D. L.-, 2013: The Contested Vision for Agriculture's Future: Sustainable Intensive
 Agriculture and Agroecology Agriculture. *Creighton Law Rev.*, 46, 591–618.
 https://heinonline.org/HOL/Page?handle=hein.journals/creigh46&id=625&collection=journals&
 index= (Accessed April 13, 2019).
- Kerton, S., and A. J. Sinclair, 2010: Buying local organic food: a pathway to transformative learning.
 Agric. Human Values, 27, 401–413, doi:10.1007/s10460-009-9233-6.
 http://link.springer.com/10.1007/s10460-009-9233-6 (Accessed March 25, 2019).
- Ketiem, P., P. M. Makeni, E. K. Maranga, and P. A. Omondi, 2017: Integration of climate change
 information into drylands crop production practices for enhanced food security: A case study of
 Lower Tana Basin in Kenya. *African J. Agric. Res.*, 12, 1763–1771.
- Khanal, R., A. Timilsina, P. Pokhrel, and R. K. P. Yadav, 2015: Documenting Abundance and Use of
 Underutilized Plant Species in the Mid Hill Region of Nepal. *Ecoprint An Int. J. Ecol.*, 21, 63–
 71, doi:10.3126/eco.v21i0.11906.
- Kiefer, I., T. Rathmanner, and M. Kunze, 2005: Eating and dieting differences in men and women. J.
 Men's Heal. Gend., 2, 194–201, doi:10.1016/j.jmhg.2005.04.010.
 http://online.liebertpub.com/doi/pdfplus/10.1016/j.jmhg.2005.04.010 (Accessed April 5, 2019).
- Kihara, J., and Coauthors, 2015: Perspectives on climate effects on agriculture: The international
 efforts of AgMIP in Sub-Saharan Africa. *Handbook of Climate Change and agroecosystems: The Agricultural Model Intercomparison and Improvement Project Integrated Crop and Economic Assessments, Part 2*, World Scientific, 3–23.

- Kim, K. H., and J. Cho, 2016: Predicting potential epidemics of rice diseases in Korea using multimodel ensembles for assessment of climate change impacts with uncertainty information. *Clim. Change*, 134, 327–339, doi:10.1007/s10584-015-1503-2.
- 4 —, —, Y. H. Lee, and W. S. Lee, 2015: Predicting potential epidemics of rice leaf blast and
 5 sheath blight in South Korea under the RCP 4.5 and RCP 8.5 climate change scenarios using a
 6 rice disease epidemiology model, EPIRICE. *Agric. For. Meteorol.*, 203, 191–207,
 7 doi:10.1016/j.agrformet.2015.01.011.
- Kim, T. J., and O. von dem Knesebeck, 2018: Income and obesity: what is the direction of the
 relationship? A systematic review and meta-analysis. *BMJ Open*, 8.
 http://bmjopen.bmj.com/content/8/1/e019862.abstract.
- Kirezieva, K., L. Jacxsens, M. van Boekel, and P. A. Luning, 2015: Towards strategies to adapt to
 pressures on safety of fresh produce due to climate change. *Food Res. Int.*, 68, 94–107,
 doi:10.1016/j.foodres.2014.05.077.
- Klein, A. M., B. E. Vaissiere, J. H. Cane, I. Steffan-Dewenter, S. A. Cunningham, C. Kremen, and T.
 Tscharntke, 2007: Importance of pollinators in changing landscapes for world crops. *Proc. R. Soc. B-Biological Sci.*, 274, 303–313, doi:10.1098/rspb.2006.3721.
- Klenk, N., A. Fiume, K. Meehan, and C. Gibbes, 2017: Local knowledge in climate adaptation
 research: moving knowledge frameworks from extraction to co-production. *Wiley Interdiscip. Rev. Clim. Chang.*, 8, doi:10.1002/wcc.475.
- Köberle, A. C., I. Schmidt Tagomori, J. Portugal-Pereira, and R. Schaeffer, 2016: *Policy Case Study: Evaluation of the Plano ABC in Brazil*. Brazil, 105-133 pp.
- Köberle, A. C., J. Portugal-Pereira, B. Cunha, R. Garaffa, A. F. Lucena, A. Szklo, and R. Schaeffer,
 2019: Brazilian ethanol expansion subject to limitations. *Nat. Clim. Chang.*, 209.
- Kole, C., and Coauthors, 2015a: Application of genomics-assisted breeding for generation of climate
 resilient crops: progress and prospects. *Front. Plant Sci.*, 6, 1–16, doi:10.3389/fpls.2015.00563.
 http://journal.frontiersin.org/Article/10.3389/fpls.2015.00563/abstract.
- M. Muthamilarasan, R. Henry, and D. Edwards, 2015b: Application of genomics-assisted
 breeding for generation of climate resilient crops: progress and prospects. 6, 1–16,
 doi:10.3389/fpls.2015.00563.
- Koohafkan, P., and M. A. Altieri, 2011: *Globally important agricultural heritage systems: a legacy for the future*. Food and Agriculture Organization of the United Nations Rome, Rome, Italy, 1 49 pp.
- Korbel'ová, L., and S. Kohnová, 2017: Methods for Improvement of the Ecosystem Services of Soil
 by Sustainable Land Management in the Myjava River Basin. *Slovak J. Civ. Eng.*, 25, 29–36,
 doi:10.1515/sjce-2017-0005. http://www.degruyter.com/view/j/sjce.2017.25.issue-1/sjce-2017 0005/sjce-2017-0005.xml.
- Kraxner, F., and Coauthors, 2014: BECCS in South Korea—analyzing the negative emissions
 potential of bioenergy as a mitigation tool. *Renew. Energy*, 61, 102–108.
- Kremen, C., A. Iles, and C. Bacon, 2012: Diversified Farming Systems: An Agroecological, Systems based Alternative to Modern Industrial Agriculture. *Ecol. Soc.*, 17, art44, doi:10.5751/ES 05103-170444. http://www.ecologyandsociety.org/vol17/iss4/art44/ (Accessed March 4, 2019).
- Kriewald, S., P. Pradhan, L. Costa, R. A. Cantu, and J. Kropp, Hungry cities: how local food self sufficiency relates to climate change, life styles and demographic development. *Environ. Res. Lett.*,.
- Krishnapillai, M., 2018: Enhancing Adaptive Capacity and Climate Change Resilience of Coastal
 Communities in Yap. *Climate Change Impacts and Adaptation Strategies for Coastal Communities*, W.L. Filho, Ed., Springer International Publishing AG, Cham, 87–118
 http://link.springer.com/10.1007/978-3-319-70703-7_5 (Accessed January 12, 2018).

- 1 Krishnapillai, M., and R. Gavenda, 2014: From barren land to biodiverse home gardens. 26-28 pp.
- Krishnapillai, M. V, 2017: Climate-Friendly Adaptation Strategies for the Displaced Atoll Population
 in Yap. *Climate Change Adaptation in Pacific Countries: Fostering Resilience and Improving the Quality of Life*, W. Leal Filho, Ed., Springer International Publishing, Cham, 101–117
 https://doi.org/10.1007/978-3-319-50094-2_6.
- Kucich, D. A., and M. M. Wicht, 2016: South African indigenous fruits Underutilized resource for
 boosting daily antioxidant intake among local indigent populations? *South African J. Clin. Nutr.*,
 29, 150–156, doi:10.1080/16070658.2016.1219470.
- 9 https://www.tandfonline.com/doi/full/10.1080/16070658.2016.1219470 (Accessed October 21, 2018).
- Kumar, N., and A. R. Quisumbing, 2013: Gendered impacts of the 2007–2008 food price crisis:
 Evidence using panel data from rural Ethiopia. *Food Policy*, 38, 11–22, doi:10.1016/J.FOODPOL.2012.10.002.
- 14https://www.sciencedirect.com/science/article/abs/pii/S0306919212001029(Accessed15November 3, 2018).
- ..., J. Harris, and R. Rawat, 2015: If They Grow It, Will They Eat and Grow? Evidence from
 Zambia on Agricultural Diversity and Child Undernutrition. J. Dev. Stud., 51, 1060–1077,
 doi:10.1080/00220388.2015.1018901.
- 19
 http://www.tandfonline.com/doi/full/10.1080/00220388.2015.1018901 (Accessed October 28, 2018).
- Kumar, R., V. Mishra, J. Buzan, R. Kumar, D. Shindell, and M. Huber, 2017a: Dominant control of
 agriculture and irrigation on urban heat island in India. *Sci. Rep.*, 7, 14054, doi:10.1038/s41598017-14213-2. https://doi.org/10.1038/s41598-017-14213-2.
- Kumar, Y., R. Berwal, A. Pandey, A. Sharma, and V. Sharma, 2017b: Hydroponics meat: An
 envisaging boon for sustainable meat production through biotechnological approach A review. *Int. J. Vet. Sci. Anim. Husb.*, 2, 34–39. http://www.veterinarypaper.com/archives/2017/2/1/A/13-25 (Accessed November 4, 2018).
- Läderach, P., J. R. Villegas, C. Navarro-racines, C. Zelaya, A. M. Valle, and A. Jarvis, 2017: Climate
 change adaptation of coffee production in space and time. *Clim. Change*, 141, 47–62,
 doi:10.1007/s10584-016-1788-9.
- Lal, R., 2004: Soil Carbon Sequestration Impacts on Global Climate Change and Food Security.
 Science (80-.)., **304**, 1623–1627.
- Lal, S., and Coauthors, 2017: Loss of crop yields in India due to surface ozone: an estimation based
 on a network of observations. *Environ. Sci. Pollut. Res.*, 24, 20972–20981, doi:10.1007/s11356 017-9729-3. http://link.springer.com/10.1007/s11356-017-9729-3 (Accessed April 25, 2019).
- Lambin, E. F., and Coauthors, 2013: Estimating the world's potentially available cropland using a
 bottom-up approach. *Glob. Environ. Chang.*, 23, 892–901,
 doi:10.1016/j.gloenvcha.2013.05.005.
- Lambin, E. F., and Coauthors, 2018: The role of supply-chain initiatives in reducing deforestation.
 Nat. Clim. Chang., 8, 109–116, doi:10.1038/s41558-017-0061-1.
 http://www.nature.com/articles/s41558-017-0061-1.
- Lamers, P., C. Hamelinck, M. Junginger, and A. Faaij, 2011: International bioenergy trade—A review
 of past developments in the liquid biofuel market. *Renew. Sustain. Energy Rev.*, 15, 2655–2676,
 doi:10.1016/J.RSER.2011.01.022.
- Lamichhane, J. R., and Coauthors, 2015: Robust cropping systems to tackle pests under climate change. A review. *Agron. Sustain. Dev.*, **35**, 443–459, doi:10.1007/s13593-014-0275-9.
- 47 Lampkin, N., and Coauthors, 2015: The Role of Agroecology in Sustainable Intensification.
 48 http://orgprints.org/33067/ (Accessed March 3, 2019).

- Landholm, D. M., P. Pradhan, and J. P. Kropp, 2019: Diverging forest land use dynamics induced by
 armed con fl ict across the tropics. *Glob. Environ. Chang.*, 56, 86–94,
 doi:10.1016/j.gloenvcha.2019.03.006.
- Langer, A., and Coauthors, 2015: Women and Health: the key for sustainable development. *Lancet*(*London, England*), 386, 1165–1210, doi:10.1016/S0140-6736(15)60497-4.
 http://www.ncbi.nlm.nih.gov/pubmed/26051370 (Accessed March 13, 2019).
- Lara, L., and M. Rostagno, 2013: Impact of Heat Stress on Poultry Production. Animals, 3, 356.
 http://www.mdpi.com/2076-2615/3/2/356.
- Larkin, A., J. Kuriakose, M. Sharmina, and K. Anderson, 2018: What if negative emission
 technologies fail at scale? Implications of the Paris Agreement for big emitting nations. *Clim. Policy*, 18, 690–714.
- Latham, A. D. M., M. C. Latham, E. Cieraad, D. M. Tompkins, and B. Warburton, 2015: Climate
 change turns up the heat on vertebrate pest control. *Biol. Invasions*, 17, 2821–2829,
 doi:10.1007/s10530-015-0931-2. http://link.springer.com/10.1007/s10530-015-0931-2
 (Accessed March 4, 2019).
- Laue, J. E., and E. Y. Arima, 2016: Spatially explicit models of land abandonment in the Amazon. J.
 Land Use Sci., 11, 48–75, doi:10.1080/1747423X.2014.993341.
- Lebel, L., P. Lebel, and B. Lebel, 2014: Gender and the management of climate-related risks in
 Northern Thailand. *Int. Soc. Sci. J.*, 65, 147–158, doi:10.1111/issj.12090.
 http://doi.wiley.com/10.1111/issj.12090 (Accessed October 29, 2018).
- Lehmann, J., J. Gaunt, and M. Rondon, 2006: Bio-char Sequestration in Terrestrial Ecosystems A
 Review. *Mitig. Adapt. Strateg. Glob. Chang.*, **11**, 403–427, doi:10.1007/s11027-005-9006-5.
 http://link.springer.com/10.1007/s11027-005-9006-5 (Accessed November 5, 2018).
- 24 —, Y. Kuzyakov, G. Pan, and Y. S. Ok, 2015: Biochars and the plant-soil interface. *Plant Soil*, 395,
 25 1–5, doi:10.1007/s11104-015-2658-3. http://link.springer.com/10.1007/s11104-015-2658-3
 26 (Accessed November 5, 2018).
- Lenton, T. M., 2010: The potential for land-based biological CO ₂ removal to lower future atmospheric CO ₂ concentration. *Carbon Manag.*, **1**, 145–160, doi:10.4155/cmt.10.12. http://www.tandfonline.com/doi/abs/10.4155/cmt.10.12 (Accessed April 25, 2019).
- 30Lentz, E., C. B. Barrett, and J. Hoddinott, 2005: Food Aid and Dependency: Implications for31EmergencyFoodSecurityAssessments.1-50pp.32https://papers.ssrn.com/sol3/papers.cfm?abstract_id=1142287.
- Lenzi, D., W. F. Lamb, J. Hilaire, M. Kowarsch, and J. C. Minx, 2018: Don't deploy negative
 emissions technologies without ethical analysis. *Nature*, 561, 303–305, doi:10.1038/d41586018-06695-5. http://www.nature.com/articles/d41586-018-06695-5 (Accessed November 4, 2018).
- Leon, E. G. De, and J. Pittock, 2016: Integrating climate change adaptation and climate-related
 disaster risk-reduction policy in developing countries : A case study in the Philippines. *Clim. Dev.*, **5529**, doi:10.1080/17565529.2016.1174659.
- Levidow, L., M. Pimbert, and G. Vanloqueren, 2014: Agroecological Research: Conforming—or
 Transforming the Dominant Agro-Food Regime? *Agroecol. Sustain. Food Syst.*, 38, 1127–1155,
 doi:10.1080/21683565.2014.951459.
- 43 http://www.tandfonline.com/doi/abs/10.1080/21683565.2014.951459 (Accessed March 3, 2019).
- Levis, S., A. Badger, B. Drewniak, C. Nevison, and X. Ren, 2018: CLMcrop yields and water requirements: avoided impacts by choosing RCP 4.5 over 8.5. *Clim. Change*, 146, 501–515, doi:10.1007/s10584-016-1654-9.
- 48 Li, H., T. Wu, X. Wang, and Y. Qi, 2016: The Greenhouse Gas Footprint of China's Food System: An

- 1 Analysis of Recent Trends and Future Scenarios. J. Ind. Ecol., 20, 803–817, 2 doi:10.1111/jiec.12323.
- Lickley, M., and S. Solomon, 2018: Drivers, timing and some impacts of global aridity change.
 Environ. Res. Lett., 13, 104010, doi:10.1088/1748-9326/aae013. http://stacks.iop.org/1748-9326/13/i=10/a=104010?key=crossref.83a2ca1554f5fb05ebdff31912dc2edc (Accessed October 29, 2018).
- Lin, B. B., 2011: Resilience in Agriculture through Crop Diversification: Adaptive Management for
 Environmental Change. *Bioscience*, 61, 183–193, doi:10.1525/bio.2011.61.3.4.
 https://dx.doi.org/10.1525/bio.2011.61.3.4.
- Lin, B. B., S. M. Philpott, and S. Jha, 2015: The future of urban agriculture and biodiversityecosystem services: Challenges and next steps. *Basic Appl. Ecol.*, 16, 189–201,
 doi:10.1016/j.baae.2015.01.005. http://dx.doi.org/10.1016/j.baae.2015.01.005.
- Lindblom, J., C. Lundström, M. Ljung, and A. Jonsson, 2017: Promoting sustainable intensification in
 precision agriculture: review of decision support systems development and strategies. *Precis. Agric.*, 18, 309–331, doi:10.1007/s11119-016-9491-4.
- Linnerooth-bayer, J., and S. Hochrainer-stigler, 2014: Financial instruments for disaster risk
 management and climate change adaptation. *Clim. Change*, doi:10.1007/s10584-013-1035-6.
- Linnerooth-Bayer, J., and S. Hochrainer-Stigler, 2015: Financial instruments for disaster risk
 management and climate change adaptation. *Clim. Change*, 133, 85–100, doi:10.1007/s10584 013-1035-6.
- Lipinski, B., C. Hanson, R. Waite, T. Searchinger, J. Lomax, and L. Kitinoja, 2013: *Reducing Food Loss and Waste: Creating a Sustainable Food Future, Installment Two.* 1-40 pp.
 https://www.wri.org/publication/reducing-food-loss-and-waste (Accessed October 4, 2018).
- Lipper, L., and Coauthors, 2014: Climate-smart agriculture for food security. *Nat. Clim. Chang.*, 4, doi:10.1038/nclimate2437.
- Liu, B., and Coauthors, 2016: Similar estimates of temperature impacts on global wheat yield by three
 independent methods. *Nat. Clim. Chang.*, 6, 1130–1136, doi:10.1038/nclimate3115.
 http://www.nature.com/doifinder/10.1038/nclimate3115.
- Liu, C., N. Hofstra, and E. Franz, 2013: Impacts of climate change on the microbial safety of preharvest leafy green vegetables as indicated by Escherichia coli O157 and Salmonella spp. *Int. J. Food Microbiol.*, 163, 119–128, doi:10.1016/j.ijfoodmicro.2013.02.026.
- Liu, J., and Coauthors, 2017: Challenges in operationalizing the water-energy-food nexus. *Hydrol. Sci. J.*, **62**, 1714–1720, doi:10.1080/02626667.2017.1353695.
- Liu, N., Q. Zhu, X. Zeng, B. Yang, and M. Liang, 2018a: Optimization of Processing Conditions of
 Chinese Smoke-cured Bacon (Larou) with a New Natural Coating Solution during Storage
 Period. 38, 636–652.
- Liu, Y., Q. Chen, Q. Ge, J. Dai, Y. Qin, L. Dai, X. Zou, and J. Chen, 2018b: Modelling the impacts of climate change and crop management on phenological trends of spring and winter wheat in China. *Agric. For. Meteorol.*, 248, 518–526, doi:10.1016/J.AGRFORMET.2017.09.008.
 https://www.sciencedirect.com/science/article/pii/S0168192317303039?via% 3Dihub (Accessed April 12, 2019).
- Liu, Z., P. Yang, H. Tang, W. Wu, L. Zhang, Q. Yu, and Z Li, 2014: Shifts in the extent and location
 of rice cropping areas match the climate change pattern in China during 1980–2010. *Reg. Environ. Chang.*, 15, 919–929, doi:10.1007/s10113-014-0677-x.
- Llonch, P., M. J. Haskell, R. J. Dewhurst, and S. P. Turner, 2017: Current available strategies to mitigate greenhouse gas emissions in livestock systems: an animal welfare perspective. *animal*, 11, 274–284, doi:10.1017/S1751731116001440.
 https://www.cambridge.org/core/product/identifier/S1751731116001440/type/journal_article

(Accessed May 25, 2018).

1

- Lloyd, 2015: Food system shock: The insurance impacts of acute disruption to global food supply.
 https://www.lloyds.com/news-and-risk-insight/risk-reports/library/society-and-security/food-system-shock (Accessed May 18, 2018).
- Lobell, D., and M. Burke, 2010: *Climate change and food security: adapting agriculture to a warmer world*. D. Lobell and M. Burke, Eds. Springer Netherlands, Dordrecht, 197 pp.
 http://www.worldcat.org/title/climate-change-and-food-%0A229 security-adapting-agriculture to-a-warmer-world/oclc/630107791.
- Lobell, D. B., and S. Asseng, 2017: Comparing estimates of climate change impacts from processbased and statistical crop models. *Environ. Res. Lett.*, 12, 15001, doi:10.1088/17489326/aa518a. http://stacks.iop.org/17489326/12/i=1/a=015001?key=crossref.913cd6a2c78b51ff846357868f3d2b2a (Accessed March 7, 2019).
- Loconto, A. M., A. Jimenez, E. Vandecandelaere, and F. Tartanac, 2018: Agroecology, local food
 systems and their markets. *AGER J. Depopulation Rural Dev. Stud.*, 25, 13–42,
 doi:10.4422/AGER.2018.15. https://hal.archives-ouvertes.fr/hal-01966250/ (Accessed April 13, 2019).
- Loladze, I., 2014: Hidden shift of the ionome of plants exposed to elevated CO2 depletes minerals at
 the base of human nutrition. *Elife*, 2014, doi:10.7554/eLife.02245.
- Long, T. B., V. Blok, and I. Coninx, 2016: Barriers to the adoption and diffusion of technological
 innovations for climate-smart agriculture in Europe: Evidence from the Netherlands, France,
 Switzerland and Italy. J. Clean. Prod., 112, 9–21, doi:10.1016/j.jclepro.2015.06.044.
 http://dx.doi.org/10.1016/j.jclepro.2015.06.044.
- Lopes, M. S., and Coauthors, 2015: Exploiting genetic diversity from landraces in wheat breeding for adaptation to climate change. *J. Exp. Bot.*, **66**, 3477–3486, doi:10.1093/jxb/erv122.
- Lopez-i-Gelats, F., 2014: Impacts of Climate Change on Food Availability: Livestock. *Global Environmental Change*, Springer Netherlands, Dordrecht, 689–694
 http://link.springer.com/10.1007/978-94-007-5784-4_118 (Accessed October 20, 2018).
- López-i-Gelats, F., E. D. G. Fraser, J. F. Morton, and M. G. Rivera-Ferre, 2016: What drives the
 vulnerability of pastoralists to global environmental change? A qualitative meta-analysis. *Glob. Environ. Chang.*, **39**, 258–274, doi:10.1016/J.GLOENVCHA.2016.05.011.
 https://www.sciencedirect.com/science/article/abs/pii/S095937801630070X (Accessed
 November 3, 2018).
- Lorenz, S., 2017: Adaptation planning and the use of climate change projections in local government
 in England and Germany. *Reg. Environ. Chang.*, 17, 425–435, doi:10.1007/s10113-016-1030-3.
- Lotze-Campen, H., and Coauthors, 2014: Impacts of increased bioenergy demand on global food
 markets: an AgMIP economic model intercomparison. *Agric. Econ.*, 45, 103–116,
 doi:10.1111/agec.12092. https://doi.org/10.1111/agec.12092.
- Lozano, R., and Coauthors, 2018: Measuring progress from 1990 to 2017 and projecting attainment
 to 2030 of the health-related Sustainable Development Goals for 195 countries and territories: a
 systematic analysis for the Global Burden of Disease Study 2017. 2091-2138 pp.
 www.thelancet.com (Accessed March 4, 2019).
- Lusseau, D., and F. Mancini, 2019: Income-based variation in Sustainable Development Goal
 interaction networks. *Nat. Sustain.*, 2, 242–247, doi:10.1038/s41893-019-0231-4.
 https://doi.org/10.1038/s41893-019-0231-4.
- 46 Lwasa, S., F. Mugagga, B. Wahab, D. Simon, J. Connors, and C. Griffith, 2014: Urban and peri-urban agriculture and forestry: Transcending poverty alleviation to climate change mitigation and adaptation. Urban Clim., 7, 92–106, doi:10.1016/j.uclim.2013.10.007.

1 http://dx.doi.org/10.1016/j.uclim.2013.10.007.

- 2 , ____, ____, J. P. Connors, and C. Griffith, 2015: A meta-analysis of urban and peri-urban
 3 agriculture and forestry in mediating climate change. *Curr. Opin. Environ. Sustain.*, 13, 68–73,
 4 doi:10.1016/j.cosust.2015.02.003. http://dx.doi.org/10.1016/j.cosust.2015.02.003.
- Lynch, J., 2019: Availability of disaggregated greenhouse gas emissions from beef cattle production:
 A systematic review. *Environ. Impact Assess. Rev.*, 76, 69–78, doi:10.1016/J.EIAR.2019.02.003.
- Macdiarmid, J. I., J. Kyle, G. W. Horgan, J. Loe, C. Fyfe, A. Johnstone, and G. McNeill, 2012:
 Sustainable diets for the future: can we contribute to reducing greenhouse gas emissions by
 eating a healthy diet? *Am. J. Clin. Nutr.*, **96**, 632–639, doi:10.3945/ajcn.112.038729.
- MacDonald, G. K., K. A. Brauman, S. Sun, K. M. Carlson, E. S. Cassidy, J. S. Gerber, and P. C.
 West, 2015: Rethinking agricultural trade relationships in an era of globalization. *Bioscience*, 65, doi:10.1093/biosci/biu225.
- 13 http://bioscience.oxfordjournals.org/content/65/3/275.abstract.
- Machovina, B., K. J. Feeley, and W. J. Ripple, 2015: Biodiversity conservation: The key is reducing
 meat consumption. *Sci. Total Environ.*, **536**, 419–431, doi:10.1016/j.scitotenv.2015.07.022.
 http://dx.doi.org/10.1016/j.scitotenv.2015.07.022.
- Magdoff, F., 2007: Ecological agriculture: Principles, practices, and constraints. *Renew. Agric. Food Syst.*, 22, 109–117, doi:10.1017/S1742170507001846.
 http://www.journals.cambridge.org/abstract S1742170507001846 (Accessed April 17, 2019).
- Maia, S. M. F., S. M. Ogle, C. E. P. Cerri, and C. C. Cerri, 2009: Effect of grassland management on
 soil carbon sequestration in Rondônia and Mato Grosso states, Brazil. *Geoderma*, 149, 84–91,
 doi:10.1016/J.GEODERMA.2008.11.023.
- https://www.sciencedirect.com/science/article/pii/S0016706108003406 (Accessed April 25, 2019).
- 25 Mairie de Paris, 2015: *Sustainable Food Plan 2015-2020*. Paris, France, 1-29 pp.
- Makate, C., R. Wang, M. Makate, and N. Mango, 2016: Crop diversification and livelihoods of
 smallholder farmers in Zimbabwe: adaptive management for environmental change.
 Springerplus, 5, 1135, doi:10.1186/s40064-016-2802-4. https://doi.org/10.1186/s40064-016-2802-4.
- Malapit, H. J. L., S. Kadiyala, A. R. Quisumbing, K. Cunningham, and P. Tyagi, 2015: Women's
 Empowerment Mitigates the Negative Effects of Low Production Diversity on Maternal and
 Child Nutrition in Nepal. J. Dev. Stud., 51, 1097–1123, doi:10.1080/00220388.2015.1018904.
 http://www.tandfonline.com/doi/full/10.1080/00220388.2015.1018904 (Accessed October 28,
 2018).
- 35 Mallick, J., A. Rahman, and C. K. Singh, 2013: Modeling urban heat islands in heterogeneous land 36 surface and its correlation with impervious surface area by using night-time ASTER satellite 37 highly city, Delhi-India. Adv. data in urbanizing Sp. Res. 52. 639-655. 38 doi:10.1016/J.ASR.2013.04.025.
- Mann, M. E., S. Rahmstorf, K. Kornhuber, B. A. Steinman, S. K. Miller, and D. Coumou, 2017:
 Influence of Anthropogenic Climate Change on Planetary Wave Resonance and Extreme
 Weather Events. *Sci. Rep.*, 7, 45242, doi:10.1038/srep45242.
 http://www.ncbi.nlm.nih.gov/pubmed/28345645 (Accessed December 22, 2017).
- Manzoor, M., S. Bibi, M. Manzoor, and R. Jabeen, 2013: Historical Analysis of Flood Information
 and Impacts Assessment and Associated Response in Pakistan (1947-2011). *Res. J. Environ. Earth Sci.*, 5, 139–146.
- Mao, D., F. Wang, Z. Hao, and H. Li, 2018: Credit Evaluation System Based on Blockchain for
 Multiple Stakeholders in the Food Supply Chain. *Int. J. Environ. Res. Public Health*, 15, 1627,
 doi:10.3390/ijerph15081627. http://www.ncbi.nlm.nih.gov/pubmed/30071695 (Accessed April

1 17, 2019).

- 2 Mapfumo, P., and Coauthors, 2017: Pathways to transformational change in the face of climate analytical 3 framework. Clim. Dev.. impacts: an 9. 439-451. 4 doi:10.1080/17565529.2015.1040365.
- 5 https://www.tandfonline.com/doi/full/10.1080/17565529.2015.1040365 (Accessed October 1, 6 2018).
- 7 Marchand, P., and Coauthors, 2016: Reserves and trade jointly determine exposure to food supply Res. doi:10.1088/1748-9326/11/9/095009. 8 shocks. Environ. Lett., 11, 95009, 9 http://stacks.iop.org/1748-

- 11 Marianela, F., and Coauthors, 2016: Past and present biophysical redundancy of countries as a buffer to changes in food supply. Environ. Res. Lett., 11, 55008, doi:10.1088/1748-9326/11/5/055008. 12 http://stacks.jop.org/1748-13
- 9326/11/i=5/a=055008?key=crossref.5c016a9653b7213d1a23f14acd338562. 14
- 15 Marino, E., and H. Lazrus, 2015: Migration or Forced Displacement?: The Complex Choices of 16 Climate Change and Disaster Migrants in Shishmaref, Alaska and Nanumea, Tuvalu. Hum. doi:10.17730/0018-7259-74.4.341. 17 74. 341-350. Organ.. http://sfaajournals.net/doi/10.17730/0018-7259-74.4.341 (Accessed May 8, 2018). 18
- 19 Martha, G. B., E. Alves, and E. Contini, 2012: Land-saving approaches and beef production growth in 20 doi:10.1016/J.AGSY.2012.03.001. 173–177, Brazil. Agric. Svst., 110, 21 https://www.sciencedirect.com/science/article/pii/S0308521X12000340 (Accessed June 7, 22 2018).
- 23 Marti, D. L., R. Johnson, and K. H. Mathews, 2011: Where's the (Not) Meat? Byproducts From Beef 24 and Pork Production.
- 25 Martin, R., B. Müller, A. Linstädter, and K. Frank, 2014: How much climate change can pastoral 26 livelihoods tolerate? Modelling rangeland use and evaluating risk. Glob. Environ. Chang., 24, 27 183-192. doi:10.1016/J.GLOENVCHA.2013.09.009. https://www.sciencedirect.com/science/article/abs/pii/S0959378013001611 (Accessed March 28 29 16, 2019).
- -, A. Linstädter, K. Frank, and B. Müller, 2016: Livelihood security in face of drought -30 31 Assessing the vulnerability of pastoral households. Environ. Model. Softw., 75, 414-423, 32 doi:10.1016/j.envsoft.2014.10.012.
- Mary, S., S. Saravia-Matus, and S. Gomez y Paloma, 2018: Does nutrition-sensitive aid reduce the 33 prevalence of undernourishment? Food Policy, 74, 100-116. 34
- 35 Masikati, P., and Coauthors, 2015: Crop-livestock intensification in the face of climate change: exploring opportunities to reduce risk and increase resilience in southern Africa by using an 36 37 integrated multi-modeling approach. Handbook of Climate Change and agroecosystems: The 38 Agricultural Model Intercomparison and Improvement Project Integrated Crop and Economic 39 Assessments, Part 2, 159–198.
- 40 Mason, R., J. R. Parkins, and A. Kaler, 2017: Gendered mobilities and food security: exploring 41 possibilities for human movement within hunger prone rural Tanzania. Agric. Human Values, 42 34, 423–434, doi:10.1007/s10460-016-9723-2. http://link.springer.com/10.1007/s10460-016-43 9723-2 (Accessed March 24, 2019).
- 44 Mathbout, S., J. A. Lopez-Bustins, J. Martin-Vide, J. Bech, and F. S. Rodrigo, 2018: Spatial and 45 temporal analysis of drought variability at several time scales in Syria during 1961–2012. Atmos. doi:10.1016/J.ATMOSRES.2017.09.016. 46 153-168. Res. 200. 47 https://www.sciencedirect.com/science/article/pii/S0169809517305744 (Accessed May 22, 48 2018).
- 49 Mattick, C. S., A. E. Landis, B. R. Allenby, and N. J. Genovese, 2015: Anticipatory Life Cycle Subject to Copy-editing Do Not Cite, Quote or Distribute

¹⁰ 9326/11/i=9/a=095009?key=crossref.15f8547c7864d2f76a79429020178381.

- 1Analysis of In Vitro Biomass Cultivation for Cultured Meat Production in the United States.2Environ. Sci. Technol., 49, 11941–11949, doi:10.1021/acs.est.5b01614.3http://www.ncbi.nlm.nih.gov/pubmed/26383898 (Accessed November 4, 2018).
- Matzenberger, J., L. Kranzl, E. Tromborg, M. Junginger, V. Daioglou, C. Sheng Goh, and K.
 Keramidas, 2015: Future perspectives of international bioenergy trade. *Renew. Sustain. Energy Rev.*, 43, 926–941, doi:10.1016/J.RSER.2014.10.106.
- Mavromatis, T., 2015: Crop-climate relationships of cereals in Greece and the impacts of recent climate trends. *Theor. Appl. Climatol.*, **120**, 417–432, doi:10.1007/s00704-014-1179-y. http://link.springer.com/10.1007/s00704-014-1179-y (Accessed April 4, 2019).
- Mayer, A., Z. Hausfather, A. D. Jones, and W. L. Silver, 2018: The potential of agricultural land
 management to contribute to lower global surface temperatures. *Sci. Adv.*, 4, 1–9,
 doi:10.1126/sciadv.aaq0932.
- Maystadt, J.-F., and O. Ecker, 2014: Extreme weather and civil war: does drought fuel conflict in
 Somalia through livestock price shocks? *Am. J. Agric. Econ.*, 96, 1157–1182.
- Mbow, C., O. Mertz, A. Diouf, K. Rasmussen, and A. Reenberg, 2008: The history of environmental change and adaptation in eastern Saloum–Senegal—Driving forces and perceptions. *Glob. Planet. Change*, 64, 210–221, doi:10.1016/J.GLOPLACHA.2008.09.008.
 https://www.sciencedirect.com/science/article/pii/S0921818108001318 (Accessed March 9, 2019).
- M. Van Noordwijk, E. Luedeling, H. Neufeldt, P. A. Minang, and G. Kowero, 2014a:
 Agroforestry solutions to address food security and climate change challenges in Africa. *Curr. Opin. Environ. Sustain.*, 6, 61–67, doi:10.1016/j.cosust.2013.10.014.
 http://dx.doi.org/10.1016/j.cosust.2013.10.014.
- P. Smith, D. Skole, L. Duguma, and M. Bustamante, 2014b: Achieving mitigation and adaptation to climate change through sustainable agroforestry practices in Africa. *Curr. Opin. Environ. Sustain.*, 6, 8–14, doi:10.1016/J.COSUST.2013.09.002.
- McClanahan, T., E. H. Allison, and J. E. Cinner, 2015: Managing fisheries for human and food
 security. *Fish Fish.*, 16, 78–103, doi:10.1111/faf.12045. http://doi.wiley.com/10.1111/faf.12045
 (Accessed April 8, 2019).
- McDermid, S. P., and Coauthors, 2015: Integrated Assessments of the Impact of Climate Change on
 Agriculture: An Overview of AgMIP Regional Research in South Asia. Handbook of Climate
 Change and agroecosystems: The Agricultural Model Intercomparison and Improvement
 Project Integrated Crop and Economic Assessments, Part 2, World Scientific, 201–217.
- McGahey, D., J. Davies, N. Hagelberg, and R. Ouedraogo, 2014: *Pastoralism and the green economy: a natural nexus? Status, challenges and policy implications*. Nairobi, 1-72 pp.
- McKinsey Global Institute, 2010: Lions on the move: The progress and potential of African
 economies The McKinsey Global Institute. 82 pp.
- McKune, S. L., and J. A. Silva, 2013: Pastoralists under Pressure: Double Exposure to Economic and
 Environmental Change in Niger. J. Dev. Stud., 49, 1711–1727,
 doi:10.1080/00220388.2013.822067.
- 41 http://www.tandfonline.com/doi/abs/10.1080/00220388.2013.822067 (Accessed March 15, 2019).
- 43 -, E. C. Borresen, A. G. Young, T. D. Auria Ryley, S. L. Russo, A. Diao Camara, M. Coleman, 44 and E. P. Ryan, 2015: Climate change through a gendered lens: Examining livestock holder food Food 45 1-8, doi:10.1016/J.GFS.2015.05.001. security. Glob. Sec., 6, 46 https://www.sciencedirect.com/science/article/pii/S221191241500022X (Accessed October 20, 47 2018).
- 48 McMichael, P., 2014: Historicizing food sovereignty. J. Peasant Stud., 41, 933–957.

- McPhearson, T., and Coauthors, 2018: Urban Ecosystems and Biodiversity. Rosenzweig, C., W.
 Solecki, P. Romero-Lankao, S. Mehrotra, S. Dhakal, and S. Ali Ibrahim (eds.), Climate Change and Cities: Second Assessment Report of the Urban Climate Change Research Network., Cambridge University Press, New York, NY, 257–318.
- Medek, D. E., J. Schwartz, and S. S. Myers, 2017: Estimated Effects of Future Atmospheric CO2
 Concentrations on Protein Intake and the Risk of Protein Deficiency by Country and Region.
 Environ. Health Perspect., **125**, doi:10.1289/ehp41.
- Medina, A., A. Rodriguez, and N. Magan, 2014: Effect of climate change on Aspergillus flavus and
 aflatoxin B1 production. *Front. Microbiol.*, 5, 348, doi:10.3389/fmicb.2014.00348.
 http://www.ncbi.nlm.nih.gov/pubmed/25101060 (Accessed January 8, 2018).
- Megersa, B., A. Markemann, A. Angassa, J. O. Ogutu, H.-P. Piepho, and A. Valle Zaráte, 2014:
 Impacts of climate change and variability on cattle production in southern Ethiopia: Perceptions
 and empirical evidence. *Agric. Syst.*, **130**, 23–34, doi:10.1016/J.AGSY.2014.06.002.
 https://www.sciencedirect.com/science/article/pii/S0308521X14000742 (Accessed March 15, 2019).
- Megido, R. C., C. Gierts, C. Blecker, Y. Brostaux, É. Haubruge, T. Alabi, and F. Francis, 2016:
 Consumer acceptance of insect-based alternative meat products in Western countries. *Food Qual.* Prefer., 52, 237–243, doi:10.1016/J.FOODQUAL.2016.05.004.
 https://www.sciencedirect.com/science/article/pii/S095032931630091X (Accessed April 23, 2019).
- van Meijl, H., and Coauthors, 2017: Challenges of Global Agriculture in a Climate Change Context
 by 2050.
- Memmott, J., P. G. Craze, N. M. Waser, and M. V Price, 2007: Global warming and the disruption of
 plant-pollinator interactions. *Ecol. Lett.*, 10, 710–717, doi:10.1111/j.1461-0248.2007.01061.x.
- Mendelsohn, R., A. Basist, P. Kurukulasuriya, and A. Dinar, 2007: Climate and Rural Income. *Clim. Change*, **81**, 101–118, doi:10.1007/s10584-005-9010-5.
 http://link.springer.com/10.1007/s10584-005-9010-5 (Accessed March 25, 2019).
- Menéndez, E., C. M. Bacon, and R. Cohen, 2013: Agroecology as a Transdisciplinary, Participatory, and Action-Oriented Approach. *Agroecol. Sustain. Food Syst.*, 37, 3–18.
- Menzel, A., and Coauthors, 2006: European phenological response to climate change matches the
 warming pattern. *Glob. Chang. Biol.*, **12**, 1969–1976, doi:10.1111/j.1365-2486.2006.01193.x.
 https://doi.org/10.1111/j.1365-2486.2006.01193.x.
- van der Merwe, J. D., P. C. Cloete, and M. van der Hoeven, 2016: Promoting food security through
 indigenous and traditional food crops. *Agroecol. Sustain. Food Syst.*, 40, 830–847,
 doi:10.1080/21683565.2016.1159642.
- https://www.tandfonline.com/doi/full/10.1080/21683565.2016.1159642 (Accessed October 21, 2018).
- Meyfroidt, P., 2017: Trade offs between environment and livelihoods : Bridging the global land use
 and food security discussions. doi:10.1016/j.gfs.2017.08.001.
- Michael, Y. G., 2017: Vulnerability and Local Innovation in Adaptation to Climate Change among
 the Pastoralists : Harshin District , Somali Region , Ethiopia. *Environ. Manag. Sustain. Dev.*, 6,
 doi:10.5296/emsd.v6i2.11211.
- Michalský, M., and P. S. Hooda, 2015: Greenhouse gas emissions of imported and locally produced
 fruit and vegetable commodities: A quantitative assessment. *Environ. Sci. Policy*, 48, 32–43,
 doi:https://doi.org/10.1016/j.envsci.2014.12.018.
- 46 http://www.sciencedirect.com/science/article/pii/S1462901114002469.
- Mickelbart, M. V, P. M. Hasegawa, and J. Bailey-Serres, 2015: Genetic mechanisms of abiotic stress
 tolerance that translate to crop yield stability. *Nat. Publ. Gr.*, 16, 237–251, doi:10.1038/nrg3901.

- Van Mierlo, K., S. Rohmer, and J. C. Gerdessen, 2017: A model for composing meat replacers:
 Reducing the environmental impact of our food consumption pattern while retaining its nutritional value. J. Clean. Prod., 165, 930–950, doi:10.1016/j.jclepro.2017.07.098.
 http://dx.doi.org/10.1016/j.jclepro.2017.07.098.
- Miles, A., M. S. DeLonge, and L. Carlisle, 2017: Triggering a positive research and policy feedback
 cycle to support a transition to agroecology and sustainable food systems. *Agroecol. Sustain. Food* Syst., 41, 855–879, doi:10.1080/21683565.2017.1331179.
 https://www.tandfonline.com/doi/full/10.1080/21683565.2017.1331179 (Accessed October 31, 2018).
- Milestad, R., L. Westberg, U. Geber, and J. Björklund, 2010: Enhancing Adaptive Capacity in Food
 Systems: Learning at Farmers' Markets in Sweden. *Ecol. Soc.*, 15, 18.
- Milner, J., R. Green, A. D. Dangour, A. Haines, Z. Chalabi, J. Spadaro, A. Markandya, and P.
 Wilkinson, 2015: Health effects of adopting low greenhouse gas emission diets in the UK. *BMJ Open*, 5, e007364–e007364, doi:10.1136/bmjopen-2014-007364.
 http://bmjopen.bmj.com/cgi/doi/10.1136/bmjopen-2014-007364.
- Minang, P. A., M. Van Noordwijk, O. E. Freeman, C. Mbow, J. de Leeuw, and D. Catacutan, 2015:
 Climate-smart landscapes : multifunctionality in practice. World Agroforestry Centre, 404 pp.
 http://www.worldagroforestry.org/sea/Publications/files/book/BK0179-14.pdf (Accessed May 20, 2018).
- Minx, J. C., and Coauthors, 2018a: Negative emissions Part 1: Research landscape and synthesis.
 Environ. Res. Lett., 13, 63001, doi:10.1088/1748-9326/aabf9b. https://doi.org/10.1088%2F1748-9326% 2Faabf9b.
- 23 —, and Coauthors, 2018b: Negative emissions Part 1: Research landscape and synthesis. *Environ.* 24 *Res. Lett.*, 13, 63001, doi:10.1088/1748-9326/aabf9b.
- Mira de Orduña, R., 2010: Climate change associated effects on grape and wine quality and
 production. *Food Res. Int.*, 43, 1844–1855, doi:10.1016/J.FOODRES.2010.05.001. w (Accessed
 April 23, 2018).
- Miraglia, M., and Coauthors, 2009: Climate change and food safety: An emerging issue with special
 focus on Europe. *Food Chem. Toxicol.*, 47, 1009–1021, doi:10.1016/J.FCT.2009.02.005.
 https://www.sciencedirect.com/science/article/pii/S0278691509000714 (Accessed April 23,
 2018).
- Mishra, A. K., and S. B. Agrawal, 2014: Cultivar Specific Response of CO2 Fertilization on Two
 Tropical Mung Bean (Vigna radiata L.) Cultivars: ROS Generation, Antioxidant Status,
 Physiology, Growth, Yield and Seed Quality. J. Agron. Crop Sci., 200, 273–289,
 doi:10.1111/jac.12057.
- Mitchell, J. P., and Coauthors, 2017: Cover cropping and no-tillage improve soil health in an arid
 irrigated cropping system in California's San Joaquin Valley, USA. *Soil Tillage Res.*, 165, 325–335, doi:10.1016/j.still.2016.09.001. http://dx.doi.org/10.1016/j.still.2016.09.001.
- Moat, J., J. Williams, S. Baena, T. Wilkinson, T. W. Gole, Z. K. Challa, S. Demissew, and A. P.
 Davis, 2017: Resilience potential of the Ethiopian coffee sector under climate change. *Nat. Plants*, **17081**, doi:10.1038/nplants.2017.81.
- Mockshell, J., and J. Kamanda, 2018: Beyond the agroecological and sustainable agricultural
 intensification debate: Is blended sustainability the way forward? *Int. J. Agric. Sustain.*, 16, 127–
 149.
- MOFPI, 2019: Cold Chain | Ministry of Food Processing Industries | GOI.
 http://mofpi.nic.in/Schemes/cold-chain (Accessed April 24, 2019).
- Mogensen, L., T. L. T. Nguyen, N. T. Madsen, O. Pontoppidan, T. Preda, and J. E. Hermansen, 2016:
 Environmental impact of beef sourced from different production systems focus on the

- 1
 slaughtering
 stage:
 input
 and
 output.
 J.
 Clean.
 Prod.
 133,
 284–293,

 2
 doi:10.1016/J.JCLEPRO.2016.05.105.

 </
- Mok, H. F., V. G. Williamson, J. R. Grove, K. Burry, S. F. Barker, and A. J. Hamilton, 2014:
 Strawberry fields forever? Urban agriculture in developed countries: A review. *Agron. Sustain. Dev.*, 34, 21–43, doi:10.1007/s13593-013-0156-7.
- Moley, K. H., and G. A. Colditz, 2016: Effects of obesity on hormonally driven cancer in women. *Sci. Transl. Med.*, **8**, 323ps3, doi:10.1126/scitranslmed.aad8842.
 http://www.ncbi.nlm.nih.gov/pubmed/26819193 (Accessed April 4, 2019).
- Mondal, P., and M. Basu, 2009: Adoption of precision agriculture technologies in India and in some
 developing countries: Scope, present status and strategies. *Prog. Nat. Sci.*, 19, 659–666,
 doi:10.1016/J.PNSC.2008.07.020.
- Moniruzzaman, S., 2015: Crop choice as climate change adaptation: Evidence from Bangladesh. *Ecol. Econ.*, **118**, 90–98, doi:10.1016/j.ecolecon.2015.07.012.
 http://dx.doi.org/10.1016/j.ecolecon.2015.07.012.
- Montagnini, F., and R. Metzel, 2017: The Contribution of Agroforestry to Sustainable Development
 Goal 2: End Hunger, Achieve Food Security and Improved Nutrition, and Promote Sustainable
 Agriculture. Springer, Cham, 11–45 http://link.springer.com/10.1007/978-3-319-69371-2_2
 (Accessed March 11, 2019).
- Monterroso, A., C. Conde, C. Gay, D. Gómez, and J. López, 2014: Two methods to assess
 vulnerability to climate change in the Mexican agricultural sector. *Mitig. Adapt. Strateg. Glob. Chang.*, **19**, 445–461, doi:10.1007/s11027-012-9442-y.
 http://link.springer.com/10.1007/s11027-012-9442-y (Accessed April 16, 2019).
- Moore, F. C., and D. B. Lobell, 2015: The fingerprint of climate trends on European crop yields.
 Proc. Natl. Acad. Sci., 201409606.
- Moragues, A., and Coauthors, 2013: Urban Food Strategies. The rough guide to sustainable food
 systems. Document developed in the framework of the FP7 project FOODLINKS (GA No.
 26
- http://www.foodlinkscommunity.net/fileadmin/documents_organicresearch/foodlinks/publicatio
 ns/Urban_food_strategies.pdf.
- Morrison-Whittle, P., S. A. Lee, and M. R. Goddard, 2017: Fungal communities are differentially
 affected by conventional and biodynamic agricultural management approaches in vineyard
 ecosystems. *Agric. Ecosyst. Environ.*, 246, 306–313, doi:10.1016/j.agee.2017.05.022.
- Morton, J., 2017: Climate change and African agriculture: unlocking the potential of research and
 advisory services. *Making Climate Compatible Development Happen*, F. Nunan, Ed., Routledge,
 87–113 http://gala.gre.ac.uk/16696/.
- Morton, J. F., 2007: The impact of climate change on smallholder and subsistence agriculture. *Proc. Natl.* Acad. Sci., **104**, 19680–19685, doi:10.1073/pnas.0701855104.
 http://www.pnas.org/cgi/doi/10.1073/pnas.0701855104.
- Moses, J. A., D. S. Jayas, and K. Alagusundaram, 2015: Climate Change and its Implications on
 Stored Food Grains. *Agric. Res.*, 4, 21–30, doi:10.1007/s40003-015-0152-z.
 https://doi.org/10.1007/s40003-015-0152-z.
- Mottet, A., C. de Haan, A. Falcucci, G. Tempio, C. Opio, and P. Gerber, 2017a: Livestock: On our plates or eating at our table? A new analysis of the feed/food debate. *Glob. Food Sec.*, 14, 1–8, doi:10.1016/J.GFS.2017.01.001.
- 45 https://www.sciencedirect.com/science/article/pii/S2211912416300013 (Accessed March 19, 2018).
- 47 —, B. Henderson, C. Opio, A. Falcucci, G. Tempio, S. Silvestri, S. Chesterman, and P. J. Gerber,
 48 2017b: Climate change mitigation and productivity gains in livestock supply chains: insights

- 1
 from regional case studies. *Reg. Environ. Chang.*, **17**, 129–141, doi:10.1007/s10113-016-0986-2

 2
 3. http://link.springer.com/10.1007/s10113-016-0986-3 (Accessed November 4, 2018).
- Mozzer, G., 2011: Agriculture and cattle raising in the context of a low carbon economy. *Climate Change in Brazil: economic, social and regulatory aspects*, R. Motta, J. Hargrave, G.
 Luedemann, and M. Gutierrez, Eds., IPEA, Brasilia, 107–122
 http://www.ipea.gov.br/portal/images/stories/PDFs/livros/livros/livros/livro_climatechange_ingles.pdf.
- Mueller, V., C. Gray, and K. Kosec, 2014: Heat stress increases long-term human migration in rural
 Pakistan. *Nat. Clim. Chang.*, 4, 182–185, doi:10.1038/nclimate2103.
- Muhanji, G., R. L. Roothaert, C. Webo, and M. Stanley, 2011: African indigenous vegetable
 enterprises and market access for small-scale farmers in East Africa. *Int. J. Agric. Sustain.*, 9, 194–202, doi:10.3763/ijas.2010.0561.
 https://www.tandfonline.com/doi/full/10.3763/ijas.2010.0561 (Accessed October 22, 2018).
- Müller, B., L. Johnson, and D. Kreuer, 2017a: Maladaptive outcomes of climate insurance in agriculture. *Glob. Environ. Chang.*, 46, 23–33, doi:10.1016/J.GLOENVCHA.2017.06.010.
 https://www.sciencedirect.com/science/article/pii/S0959378016304204 (Accessed March 5, 2019).
- Müller, C., J. Elliott, and A. Levermann, 2014: Food security: Fertilizing hidden hunger. *Nat. Clim. Chang.*, 4, 540–541, doi:10.1038/nclimate2290.
 http://www.nature.com/doifinder/10.1038/nclimate2290 (Accessed December 6, 2017).
- 20 —, and Coauthors, 2017b: Global gridded crop model evaluation: Benchmarking, skills,
 21 deficiencies and implications. *Geosci. Model Dev.*, 10, 1403–1422, doi:10.5194/gmd-10-1403 22 2017.
- Mumtaz, Z., and P. Whiteford, 2017: Social safety nets in the development of a welfare system in
 Pakistan : an analysis of the Benazir Income Support Programme. *Asia Pacific J. Public Adm.*,
 39, 16–38, doi:10.1080/23276665.2017.1290902.
 http://dx.doi.org/10.1080/23276665.2017.1290902.
- Muratori, M., K. Calvin, M. Wise, P. Kyle, and J. Edmonds, 2016: Global economic consequences of
 deploying bioenergy with carbon capture and storage (BECCS). *Environ. Res. Lett.*, **11**, 95004.
- Murdiyarso, D., and Coauthors, 2015: The potential of Indonesian mangrove forests for global climate
 change mitigation. *Nat. Clim. Chang.*, 5, 1089–1092, doi:10.1038/nclimate2734.
 http://www.nature.com/articles/nclimate2734 (Accessed April 14, 2019).
- Murgueitio, E., Z. Calle, F. Uribe, A. Calle, and B. Solorio, 2011: Native trees and shrubs for the
 productive rehabilitation of tropical cattle ranching lands. *For. Ecol. Manage.*,
 doi:10.1016/j.foreco.2010.09.027.
- Murphy, C., M. Tembo, A. Phiri, O. Yerokun, and B. Grummell, 2016: Adapting to climate change in
 shifting landscapes of belief. *Clim. Change*, **134**, 101–114, doi:10.1007/s10584-015-1498-8.
- Mutahara, M., A. Haque, M. S. A. Khan, J. F. Warner, and P. Wester, 2016: Development of a
 sustainable livelihood security model for storm-surge hazard in the coastal areas of Bangladesh. *Stoch. Environ. Res. Risk Assess.*, **30**, 1301–1315, doi:10.1007/s00477-016-1232-8.
 http://link.springer.com/10.1007/s00477-016-1232-8 (Accessed April 10, 2018).
- Mutekwa, V. T., 2009: Climate change impacts and adaptation in the agricultural sector: the case of
 smallholder farmers in Zimbabwe. Southern University and A & M College, 237-256 pp.
 https://www.cabdirect.org/cabdirect/abstract/20103307506 (Accessed April 6, 2019).
- Muthayya, S., J. H. Rah, J. D. Sugimoto, F. F. Roos, K. Kraemer, and R. E. Black, 2013: The Global
 Hidden Hunger Indices and Maps: An Advocacy Tool for Action. *PLoS One*, 8, e67860,
 doi:10.1371/journal.pone.0067860. http://dx.plos.org/10.1371/journal.pone.0067860 (Accessed
 December 1, 2017).
- 48 Muthee, K., C. Mbow, G. Macharia, and W. Leal Filho, 2017: Ecosystem-Based Adaptation (EbA) as Subject to Copy-editing

Do Not Cite, Quote or Distribute

- 1 Adaptation Strategy Burkina Faso Mali. 205 - 215an in and http://link.springer.com/10.1007/978-3-319-49520-0_13 (Accessed March 9, 2019). 2 3 Mutuo, P. K., G. Cadisch, A. Albrecht, C. A. Palm, and L. Verchot, 2005: Potential of agroforestry for carbon sequestration and mitigation of greenhouse gas emissions from soils in the tropics. 4 43-54. 5 Nutr. Cvcl. Agroecosystems, 71, doi:10.1007/s10705-004-5285-6. http://link.springer.com/10.1007/s10705-004-5285-6 (Accessed May 25, 2018). 6 7 Myers, S. S., and Coauthors, 2014: Increasing CO2 threatens human nutrition. *Nature*, **510**, 139–142, 8 doi:10.1038/nature13179. http://www.nature.com/doifinder/10.1038/nature13179. 9 -, K. R. Wessells, I. Kloog, A. Zanobetti, and J. Schwartz, 2015: Effect of increased 10 concentrations of atmospheric carbon dioxide on the global threat of zinc deficiency: A 11 modelling study. Lancet Glob. Heal., 3, e639-e645, doi:10.1016/S2214-109X(15)00093-5. 12 -, M. R. Smith, S. Guth, C. D. Golden, B. Vaitla, N. D. Mueller, A. D. Dangour, and P. Huybers, 13 2017: Climate Change and Global Food Systems: Potential Impacts on Food Security and 14 Undernutrition. Annu. Rev. Public Health, 38, 259-277, doi:10.1146/annurev-publhealth-15 http://www.annualreviews.org/doi/10.1146/annurev-publhealth-031816-031816-044356. 16 044356. 17 Næss, M. W., 2013: Climate change, risk management and the end of Nomadic pastoralism. Int. J. 18 World Ecol., 20, 123–133, doi:10.1080/13504509.2013.779615. Sustain. Dev. 19 https://www.tandfonline.com/doi/full/10.1080/13504509.2013.779615 (Accessed March 15, 20 2019). 21 Nalau, J., and Coauthors, 2016: The practice of integrating adaptation and disaster risk reduction in 22 the south-west Pacific. Clim. Dev., 8, 365–375, doi:10.1080/17565529.2015.1064809. 23 Nandal, U., and R. L. Bhardwaj, 2014: The Role of Underutilized Fruits in Nutritional and Economic 24 Security of Tribals: A Review. Crit. Rev. Food Sci. *Nutr.*. 54. 880-890 25 doi:10.1080/10408398.2011.616638. 26 http://www.tandfonline.com/doi/abs/10.1080/10408398.2011.616638 (Accessed October 21, 27 2018). 28 Nankishore, A., and A. D. Farrell, 2016: The response of contrasting tomato genotypes to combined 29 heat and drought stress. J. Plant Physiol., 202, 75-82, doi:10.1016/j.jplph.2016.07.006. 30 http://www.ncbi.nlm.nih.gov/pubmed/27467552 (Accessed April 4, 2019). 31 Narayanan, S., and N. Gerber, 2017: Social safety nets for food and nutrition security in India. Glob. 32 Food Sec., doi:10.1016/j.gfs.2017.05.001. 33 Nardone, A., B. Ronchi, N. Lacetera, M. S. Ranieri, and U. Bernabucci, 2010: Effects of climate 34 changes on animal production and sustainability of livestock systems. Livest. Sci., 130, 57–69, 35 doi:10.1016/J.LIVSCI.2010.02.011. https://www.sciencedirect.com/science/article/abs/pii/S1871141310000740 (Accessed March 5, 36 37 2019). 38 Naresh, R. K., and Coauthors, 2017: Water-Smart-Agriculture to Cope With Changing Climate in 39 Smallholders Farming Areas of Subtropical India : A Review. 5, 400–416. 40 Natalini, D., G. Bravo, and A. W. Jones, 2017: Global food security and food riots -- an agent-based 41 modelling approach. Food Secur., 1–21. 42 Nautival, S., H. Kaechele, K. S. Rao, R. K. Maikhuri, and K. G. Saxena, 2007: Energy and economic 43 analysis of traditional versus introduced crops cultivation in the mountains of the Indian 44 Himalayas: A case study. Energy, 32, 2321–2335. 45 Nawrotzki, R. J., F. Riosmena, and L. M. Hunter, 2013: Do rainfall deficits predict US-bound 46 migration from rural Mexico? Evidence from the Mexican census. Popul. Res. Policy Rev., 32, 129-158. 47
- 48 NCD-RisC, 2016a: Trends in adult body-mass index in 200 countries from 1975 to 2014: A pooled

- 1
 analysis of 1698 population-based measurement studies with 19.2 million participants. Lancet,

 2
 387, 1377–1396, doi:10.1016/S0140-6736(16)30054-X. http://dx.doi.org/10.1016/S0140

 3
 6736(16)30054-X.
- 4 —, 2016b: Worldwide trends in diabetes since 1980: a pooled analysis of 751 population-based
 5 studies with 4.4 million participants. *Lancet*, **387**, 1513–1530, doi:10.1016/S01406 6736(16)00618-8. http://www.ncbi.nlm.nih.gov/pubmed/27061677 (Accessed May 9, 2018).
- 7 —, 2017a: Worldwide trends in body-mass index, underweight, overweight, and obesity from 1975
 8 to 2016: a pooled analysis of 2416 population-based measurement studies in 128.9 million
 9 children, adolescents, and adults. *Lancet*, **390**, 2627–2642, doi:10.1016/S0140-6736(17)3212910 3. https://www.sciencedirect.com/science/article/pii/S0140673617321293 (Accessed October 8, 2018).
- 2017b: Worldwide trends in blood pressure from 1975 to 2015: a pooled analysis of 1479
 population-based measurement studies with 19·1 million participants. *Lancet (London, Longland)*, 389, 37–55, doi:10.1016/S0140-6736(16)31919-5.
 http://www.ncbi.nlm.nih.gov/pubmed/27863813 (Accessed May 9, 2018).
- Negra, C., S. Vermeulen, L. G. Barioni, T. Mamo, P. Melville, and M. Tadesse, 2014: Brazil,
 Ethiopia, and New Zealand lead the way on climate-smart agriculture. 10–15,
 doi:10.1186/s40066-014-0019-8.
- 19Neira, D. P., and M. S. Montiel, 2013: Agroecología y Ecofeminismo para descolonizar y20despatriarcalizarlaalimentaciónglobalizada.95-113pp.21https://www.upo.es/revistas/index.php/ripp/article/view/3660 (Accessed April 13, 2019).20
- 22 —, X. S. Fernández, D. C. Rodríguez, M. S. Montiel, and M. D. Cabeza, 2016: Analysis of the
 23 transport of imported food in Spain and its contribution to global warming. *Renew. Agric. Food* 24 *Syst.*, **31**, 37–48, doi:10.1017/S1742170514000428.
 25 http://www.journals.cambridge.org/abstract_S1742170514000428 (Accessed May 31, 2018).
- 26 Nellemann, C., M. MacDevette, T. Manders, B. Eickhout, B. Svihus, A. G. Prins, and B. P. 27 Kaltenborn, 2009: The environmental food crisis: the environment's role in averting future food 28 crises: **UNEP** rapid response assessment. UNEP/Earthprint, 104 а pp. 29 https://www.gwp.org/globalassets/global/toolbox/references/the-environmental-crisis.-the-30 environments-role-in-averting-future-food-crises-unep-2009.pdf.
- Nelson, G., M. Rosegrant, A. Palazzo, and et al., 2010: Food security, farming, and climate change to
 2050: scenarios, results, policy options.
- Nelson, G. C., and Coauthors, 2009: Climate Change Impact on Agriculture and Costs of Adaptation.
 Washington, D.C., 30 pp.
 http://www.fao.org/fileadmin/user_upload/rome2007/docs/Impact_on_Agriculture_and_Costs_o
 f_Adaptation.pdf.
- Nelson, G. C., and Coauthors, 2013: Agriculture and climate change in global scenarios: why don't
 the models agree. *Agric. Econ.*, 45, 85–101, doi:10.1111/agec.12091.
 https://doi.org/10.1111/agec.12091.
- 40 —, and Coauthors, 2018: Income Growth and Climate Change Effects on Global Nutrition Security
 41 to Mid-Century. *Nat. Sustain.*, 1, doi:10.1038/s41893-018-0192-z.
- Nelson, G. C. G., and Coauthors, 2014: Climate change effects on agriculture: Economic responses to
 biophysical shocks. *Proc. Natl. Acad. Sci.*, **111**, 3274–3279, doi:10.1073/pnas.1222465110.
 http://www.pnas.org/lookup/doi/10.1073/pnas.1222465110 (Accessed October 26, 2017).
- Nelson, M. E., M. W. Hamm, F. B. Hu, S. A. Abrams, and T. S. Griffin, 2016: Alignment of Healthy
 Dietary Patterns and Environmental Sustainability: A Systematic Review. *Adv. Nutr. An Int. Rev.* J., 7, 1005–1025, doi:10.3945/an.116.012567.
 http://advances.nutrition.org/content/7/6/1005.abstract.

- Nelson, V., and T. Stathers, 2009: Resilience, power, culture, and climate: a case study from semi-arid
 Tanzania, and new research directions. *Gend. Dev.*, **17**, 81–94,
 doi:10.1080/13552070802696946.
- 4 https://www.tandfonline.com/doi/full/10.1080/13552070802696946 (Accessed April 17, 2018).
- K. Meadows, T. Cannon, J. Morton, and A. Martin, 2002: Uncertain predictions, invisible
 impacts, and the need to mainstream gender in climate change adaptations. *Gend. Dev.*, 10, 51–
 59, doi:10.1080/13552070215911.
- 8 https://www.tandfonline.com/doi/full/10.1080/13552070215911 (Accessed December 8, 2017).
- Nemet, G. F., and Coauthors, 2018: Negative emissions Part 3: Innovation and upscaling. *Environ. Res. Lett.*, 13, 63003, doi:10.1088/1748-9326/aabff4. https://doi.org/10.1088%2F1748-9326% 2Faabff4.
- Nepstad, D., and Coauthors, 2014: Slowing Amazon deforestation through public policy and
 interventions in beef and soy supply chains. *Science* (80-.)., 344, 1118–1123,
 doi:10.1126/science.1248525. http://science.sciencemag.org/content/344/6188/1118.
- Neufeldt, H., and Coauthors, 2013: Beyond climate-smart agriculture: toward safe operating spaces
 for global food systems. *Agric. Food Secur.*, 2, 12, doi:10.1186/2048-7010-2-12.
- 17Neumayer, E., 2001: Greening Trade and Investment: Environmental Protection Without18Protectionism.London:Routledge,240pp.19https://www.taylorfrancis.com/books/9781351564946.
- Newaj, R., O. P. Chaturvedi, and A. K. Handa, 2016: Recent development in agroforestry research
 and its role in climate change adaptation and mitigation change adaptation and mitigation.
 Indian J. Agrofor., 18, 1–9.
- Newell, M. T., and R. C. Hayes, 2017: An initial investigation of forage production and feed quality
 of perennial wheat derivatives. *Crop Pasture Sci.*, doi:10.1071/CP16405.
- Newell, P., and O. Taylor, 2018: Contested landscapes: the global political economy of climate-smart
 agriculture. *J. Peasant Stud.*, **45**, 108–129, doi:10.1080/03066150.2017.1324426.
 https://doi.org/10.1080/03066150.2017.1324426.
- Newman, L., C. Ling, and K. Peters, 2013: Between field and table: environmental implications of
 local food distribution. *Int. J. Sustain. Soc.*, 5, 11–23,
 doi:https://doi.org/10.1504/IJSSOC.2013.050532.
- 31 http://www.inderscience.com/offer.php?id=50532.
- Ng, M., and Coauthors, 2014: Global, regional, and national prevalence of overweight and obesity in
 children and adults during 1980-2013: A systematic analysis for the Global Burden of Disease
 Study 2013. *Lancet*, 384, 766–781, doi:10.1016/S0140-6736(14)60460-8.
- Ngadze, R. T., A. R. Linnemann, L. K. Nyanga, V. Fogliano, and R. Verkerk, 2017: Local processing
 and nutritional composition of indigenous fruits: The case of monkey orange (*Strychnos* spp.)
 from Southern Africa. *Food Rev. Int.*, 33, 123–142, doi:10.1080/87559129.2016.1149862.
 https://www.tandfonline.com/doi/full/10.1080/87559129.2016.1149862 (Accessed October 21, 2018).
- Nguyen, Q., J. Bow, J. Howe, S. Bratkovich, H. Groot, E. Pepke, and K. Fernholz, 2017: *Global Production of Second Generation Biofuels: Trends and Influences.* 16 pp.
 http://www.dovetailinc.org/report_pdfs/2017/dovetailbiofuels0117.pdf.
- Nie, Z., and Coauthors, 2016: Benefits, challenges and opportunities of integrated crop-livestock
 systems and their potential application in the high rainfall zone of southern Australia: A review. *Agric. Ecosyst. Environ.*, 235, 17–31, doi:10.1016/j.agee.2016.10.002.
 http://linkinghub.elsevier.com/retrieve/pii/S0167880916304947.
- 47Niehof, A., 2016: Food and nutrition security as gendered social practice. Appl. Stud. Agribus.48Commer.,10,59–66,doi:10.19041/APSTRACT/2016/2-3/7.

- http://ageconsearch.umn.edu/bitstream/250220/2/Apstract_2016_vol10_2-3_07.pdf (Accessed
 April 25, 2018).
- van Niekerk, J., and R. Wynberg, 2017: Traditional seed and exchange systems cement social
 relations and provide a safety net: A case study from KwaZulu-Natal, South Africa. *Agroecol. Sustain. Food Syst.*, 1–25, doi:10.1080/21683565.2017.1359738.
- Nielsen, J. Ø., and A. Reenberg, 2010: Cultural barriers to climate change adaptation: A case study
 from Northern Burkina Faso. *Glob. Environ. Chang.*, 20, 142–152,
 doi:10.1016/J.GLOENVCHA.2009.10.002.
- https://www.sciencedirect.com/science/article/abs/pii/S0959378009000879 (Accessed October
 23, 2018).
- Niles, M. T., and Coauthors, 2018: Climate change mitigation beyond agriculture: a review of food
 system opportunities and implications. *Renew. Agric. Food Syst.*, 33, 297–308,
 doi:10.1017/S1742170518000029.
- 14 https://www.cambridge.org/core/product/identifier/S1742170518000029/type/journal_article.
- Njiru, B. N., 2012: Climate Change, Resource Competition, and Conflict amongst Pastoral
 Communities in Kenya. Springer, Berlin, Heidelberg, 513–527
 http://link.springer.com/10.1007/978-3-642-28626-1_24 (Accessed March 15, 2019).
- Nogueira, E. M., A. M. Yanai, S. S. de Vasconcelos, P. M. L. de Alencastro Graça, and P. M.
 Fearnside, 2018: Brazil's Amazonian protected areas as a bulwark against regional climate
 change. *Reg. Environ. Chang.*, 18, 573–579, doi:10.1007/s10113-017-1209-2.
 http://link.springer.com/10.1007/s10113-017-1209-2.
- 22 Nori, M., J. Switzer, and A. Crawford, 2005: Herding on the Brink Towards a Global Survey of 23 Pastoral Communities and Conflict. Commission on Environmental, Economic and Social 24 Policy. International Institute for Sustainable Development (IISD), 1-33 pp. 25 https://www.semanticscholar.org/paper/Herding-on-the-Brink-Towards-a-Global-Survey-ofand-Nori-Switzer/ddf99fc4a47f04356f9fdb4f8c643e5cbd4e7df8 (Accessed November 4, 2018). 26
- 27 NRC, 1981: Effect of environment on nutrient requirements of domestic animals. National Research 28 Council (U.S.). Committee on Animal Nutrition. Subcommittee on Environmental Stress. 29 National Academy Press. 152 pp. 30 https://books.google.es/books?hl=en&lr=&id=n1V Nnz NWEC&oi=fnd&pg=PT10&ots=2uZs 31 _C25tS&sig=x20bWkB0grcpVaZUopx-bVTOsTY&redir_esc=y#v=onepage&q&f=false 32 (Accessed March 16, 2019).
- 33 NRDC, 2017: Less beef, less carbon: Americans shrink their diet-related carbon footprint by 10
 34 percent between 2005 and 2014. 8 pp.
- Nurse, L. A., R. F. McLean, J. Agard, L. P. Briguglio, V. Duvat-Magnan, N. Pelesikoti, E. Tompkins,
 and A. Webb, 2014: Small Islands. In: Climate Change 2014: Impacts, Adaptation, and
 Vulnerability. Part B: Regional Aspects. Contribution of Working Group II to the Fifth
 Assessment Report of the Intergovernmental Panel on Climate Change [Barros, V.R., C.B.
 Field, D.J. D. Cambridge, UK and New York, USA, 1613-1654 pp.
- 40 Nyong, A., F. Adesina, and B. Osman Elasha, 2007: The value of indigenous knowledge in climate
 41 change mitigation and adaptation strategies in the African Sahel. *Mitig. Adapt. Strateg. Glob.*42 *Chang.*, **12**, 787–797, doi:10.1007/s11027-007-9099-0.
 43 http://link.springer.com/10.1007/s11027-007-9099-0 (Accessed March 9, 2019).
- O'Brien, K. L., and J. Wolf, 2010: A values-based approach to vulnerability and adaptation to climate
 change. *Wiley Interdiscip. Rev. Clim. Chang.*, 1, 232–242, doi:10.1002/wcc.30.
 http://doi.wiley.com/10.1002/wcc.30 (Accessed October 23, 2018).
- O'Mara, F. P., 2012: The role of grasslands in food security and climate change. *Ann. Bot.*, 110, 1263–1270, doi:10.1093/aob/mcs209. http://www.ncbi.nlm.nih.gov/pubmed/23002270
 (Accessed April 17, 2019).

- Obersteiner, M., and Coauthors, 2016: Assessing the land resource-food price nexus of the
 Sustainable Development Goals. *Sci. Adv.*, 2, e1501499, doi:10.1126/sciadv.1501499.
 http://advances.sciencemag.org/lookup/doi/10.1126/sciadv.1501499 (Accessed November 8,
 2018).
- 5 OECD, 2017: International Migration Outlook 2017. OECD Publishing, Paris, 366 pp.
 6 http://www.oecd-ilibrary.org/social-issues-migration-health/international-migration-outlook 7 2017_migr_outlook-2017-en.
- 8 —, and FAO, 2015: *OECD-FAO Agricultural Outlook 2015*. Paris, 148 pp pp. 9 http://www.fao.org/3/a-i4738e.pdf.
- Ojha, H. R., S. Ghimire, A. Pain, A. Nightingale, B. Khatri, and H. Dhungana, 2015: Policy without
 politics : technocratic control of climate change adaptation policy making in Nepal.
 doi:10.1080/14693062.2014.1003775.
- Oliveira, G., and S. Hecht, 2016: Sacred groves, sacrifice zones and soy production: globalization,
 intensification and neo-nature in South America. J. Peasant Stud., 43, 251–285,
 doi:10.1080/03066150.2016.1146705.
- 16 http://www.tandfonline.com/doi/full/10.1080/03066150.2016.1146705.
- de Oliveira Silva, R., L. G. Barioni, J. A. J. Hall, M. Folegatti Matsuura, T. Zanett Albertini, F. A.
 Fernandes, and D. Moran, 2016a: Increasing beef production could lower greenhouse gas
 emissions in Brazil if decoupled from deforestation. *Nat. Clim. Chang.*, 6, 493–497,
 doi:10.1038/nclimate2916. http://www.nature.com/doifinder/10.1038/nclimate2916.
- 21 _____, ____, ____, ____, F. A. Fernandes, and D. Moran, 2016b: Increasing beef production
 22 could lower greenhouse gas emissions in Brazil if decoupled from deforestation. *Nat. Clim.* 23 *Chang.*, 6, 493–497, doi:10.1038/nclimate2916. http://www.nature.com/articles/nclimate2916.
- Oliver, T. H., and Coauthors, 2018: Overcoming undesirable resilience in the global food system.
 Glob. Sustain., 1.
- Omolo, N., 2011: Gender and climate change-induced conflict in pastoral communities: Case study of
 Turkana in northwestern Kenya. *African J. Confl. Resolut.*, 10, doi:10.4314/ajcr.v10i2.63312.
 http://www.ajol.info/index.php/ajcr/article/view/63312 (Accessed March 15, 2019).
- Omotilewa, O. J., J. Ricker-Gilbert, J. H. Ainembabazi, and G. E. Shively, 2018: Does improved
 storage technology promote modern input use and food security? Evidence from a randomized
 trial in Uganda. J. Dev. Econ., 135, 176–198, doi:10.1016/j.jdeveco.2018.07.006.
 https://doi.org/10.1016/j.jdeveco.2018.07.006.
- Ongoro, E., and W. Ogara, 2012: Impact of climate change and gender roles in community
 adaptation: A case study of pastoralists in Samburu East District, Kenya. *Int. J. Biodivers. Conserv.*, 42, 78–89.
 https://www.researchgate.net/publication/267785754_Impact_of_climate_change_and_gender_r
 oles_in_community_adaptation_A_case_study_of_pastoralists_in_Samburu_East_District_Keny
 a (Accessed March 24, 2019).
- Onyeneke, R. U., 2018: International journal of biosciences, agriculture and technology : IJBSAT. A.
 Parbhu Britto, 1-7 pp. https://www.cabdirect.org/cabdirect/abstract/20183191054 (Accessed
 November 4, 2018).
- 42 —, C. O. Igberi, C. O. Uwadoka, and J. O. Aligbe, 2018: Status of climate-smart agriculture in
 43 southeast Nigeria. *GeoJournal*, 83, 333–346, doi:10.1007/s10708-017-9773-z.
 44 http://link.springer.com/10.1007/s10708-017-9773-z (Accessed April 4, 2019).
- Ortega, F. B., C. J. Lavie, and S. N. Blair, 2016: Obesity and Cardiovascular Disease. *Circ. Res.*, 118, 1752–1770, doi:10.1161/CIRCRESAHA.115.306883.
 https://www.ahajournals.org/doi/10.1161/CIRCRESAHA.115.306883 (Accessed April 4, 2019).
- 48 Ouma, E. A., G. A. Obare, and S. J. Staal, 2003: CATTLE AS ASSETS: ASSESSMENT OF NON-

MARKET BENEFITS FROM CATTLE IN SMALLHOLDER KENYAN CROP-LIVESTOCK SYSTEMS.

- 3 Ozaki, M., 2016: Disaster Risk Financing in Bangladesh Disaster Risk Financing in Bangladesh.
- Padgham, J., J. Jabbour, and K. Dietrich, 2015: Managing change and building resilience: A multistressor analysis of urban and peri-urban agriculture in Africa and Asia. *Urban Clim.*, 12, 183–
 204, doi:10.1016/j.uclim.2015.04.003. http://dx.doi.org/10.1016/j.uclim.2015.04.003.
- Padulosi, S., J. Thompson, and P. Ruderbjer, 2013: Fighting poverty, hunger and malnutrition with
 neglected and underutilized species (NUS): needs, challenges and the way forward. Bioversity
 International, Rome.
- Palm, C., H. Blanco-canqui, F. Declerck, L. Gatere, and P. Grace, 2013: Conservation agriculture and
 ecosystem services: An overview. "Agriculture, Ecosyst. Environ.,
 doi:10.1016/j.agee.2013.10.010.
- Palm, C. A., and Coauthors, 2010: Identifying potential synergies and trade-offs for meeting food
 security and climate change objectives in sub-Saharan Africa. *Proc. Natl Acad. Sci.*, 107, 19661,
 doi:10.1073/pnas.0912248107.
- Palmer, M. A., J. Liu, J. H. Matthews, M. Mumba, and P. D'Odorico, 2015: Manage water in a
 green way. *Science* (80-.)., 349, 584 LP-585, doi:10.1126/science.aac7778.
 http://science.sciencemag.org/content/349/6248/584.2.abstract.
- Pangga, I. B., J. Hanan, and S. Chakraborty, 2011: Pathogen dynamics in a crop canopy and their
 evolution under changing climate. *Plant Pathol.*, 60, 70–81, doi:10.1111/j.1365-3059.2010.02408.x.
- Pant, L. P., B. Adhikari, and K. K. Bhattarai, 2015: Adaptive transition for transformations to sustainability in developing countries. *Curr. Opin. Environ. Sustain.*, 14, 206–212.
- Papageorgiou, M., 2017: iMedPub Journals Genomics-Centric Approach : An Insight into the Role of
 Genomics in Assisting GM-Rice Varieties With-in a Paradigm of Future Climate-Change
 Mitigation , Food Security , and GM Regulation Keywords : Genomic Tools Used in Rice
 Improvement. J. Plant Sci. Agric. Res., 1, 1–10.
- Papargyropoulou, E., R. Lozano, J. K. Steinberger, N. Wright, and Z bin Ujang, 2014: The food
 waste hierarchy as a framework for the management of food surplus and food waste. *J. Clean. Prod.*, 76, 106–115, doi:10.1016/j.jclepro.2014.04.020.
 https://linkinghub.elsevier.com/retrieve/pii/S0959652614003680 (Accessed March 17, 2019).
- Pape, R., and J. Löffler, 2012: Climate Change, Land Use Conflicts, Predation and Ecological
 Degradation as Challenges for Reindeer Husbandry in Northern Europe: What do We Really
 Know After Half a Century of Research? *Ambio*, 41, 421–434, doi:10.1007/s13280-012-0257-6.
 http://link.springer.com/10.1007/s13280-012-0257-6 (Accessed March 16, 2019).
- Parikh, J., 2009: *Towards a gender-sensitive agenda for energy, environment and climate change.* Division for the Advancement of Women, United Nations, Geneva, 7 pp. http://www.un.org/womenwatch/daw/egm/impact_bdpfa/EP10 - Parikh_final.after track.pdf.
- Paris, T., and M. F. Rola-Rubzen, 2018: *Gender dimension of climate change research in agriculture: Case studies in Southeast Asia*. CGIAR research program on Climate Change, Agriculture and
 Food Security, Wageningen, 216 pp. https://ccafs.cgiar.org/fr/node/56839#.XJKHPShKg2w
 (Accessed March 20, 2019).
- Park, S. E., N. A. Marshall, E. Jakku, A. M. Dowd, S. M. Howden, E. Mendham, and A. Fleming,
 2012: Informing adaptation responses to climate change through theories of transformation. *Glob. Environ. Chang.*, 22, 115–126, doi:10.1016/J.GLOENVCHA.2011.10.003.
 https://www.sciencedirect.com/science/article/pii/S0959378011001555 (Accessed April 23, 2019).
- 48 Parkes, B., D. Defrance, B. Sultan, P. Ciais, and X. Wang, 2018: Projected changes in crop yield Subject to Copy-editing

Do Not Cite, Quote or Distribute

- mean and variability over West Africa in a world 1.5 K warmer than the pre-industrial. 1–24,
 doi:10.5194/esd-2017-66.
- Pascucci, S., C. Cicatiello, S. Franco, B. Pancino, D. Marinov, and M. Davide, 2011: *The international food and agribusiness management review*. International Food and Agribusiness
 Management Association, 2003-, 105-126 pp. https://library.wur.nl/WebQuery/wurpubs/414639
 (Accessed March 25, 2019).
- Pasini, A., G. Mastrojeni, and F. N. Tubiello, 2018: Climate actions in a changing world. *Anthr. Rev.*,
 5, 237–241, doi:10.1177/2053019618794213.
 http://journals.sagepub.com/doi/10.1177/2053019618794213 (Accessed April 18, 2019).
- Paterson, R. R. M., and N. Lima, 2010: How will climate change affect mycotoxins in food? *Food Res. Int.*, 43, 1902–1914.
- 12Paterson, R. R. M., and N. Lima, 2011: Further mycotoxin effects from climate change. Food Res.13Int.,44,2555–2566,doi:10.1016/J.FOODRES.2011.05.038.14https://www.sciencedirect.com/science/article/pii/S0963996911003541(Accessed April 23,152018).
- Paudel, B., B. S. Acharya, R. Ghimire, K. R. Dahal, and P. Bista, 2014: Adapting Agriculture to
 Climate Change and Variability in Chitwan: Long-Term Trends and Farmers' Perceptions. *Agric.* Res., 3, 165–174, doi:10.1007/s40003-014-0103-0.
 http://link.springer.com/10.1007/s40003-014-0103-0 (Accessed April 6, 2019).
- Paudel, S. R., O. Choi, S. K. Khanal, K. Chandran, S. Kim, and J. W. Lee, 2015: Effects of
 temperature on nitrous oxide (N2O) emission from intensive aquaculture system. *Sci. Total Environ.*, **518–519**, 16–23, doi:10.1016/J.SCITOTENV.2015.02.076.
 https://www.sciencedirect.com/science/article/pii/S0048969715002284 (Accessed April 23, 2018).
- Paudela, D., K. R. Tiwaria, R. M. Bajracharyab, N. Rautb, and B. K. Sitaulac, 2017: Sequestration
 and Climate Change Adaptation in the Mid-Hills of. *Octa J. Environ. Res.*, 5, 2017.
- Paulot, F., and D. J. Jacob, 2014: Hidden cost of U.S. agricultural exports: particulate matter from ammonia emissions. *Env. Sci Technol*, 48, 903–908, doi:10.1021/es4034793.
- Paustian, K., J. Lehmann, S. Ogle, D. Reay, G. P. Robertson, and P. Smith, 2016: Climate-smart soils.
 Nature, **532**, 49–57, doi:10.1038/nature17174.
 http://www.nature.com/doifinder/10.1038/nature17174.
- Pedditizi, E., R. Peters, and N. Beckett, 2016: The risk of overweight/obesity in mid-life and late life
 for the development of dementia: a systematic review and meta-analysis of longitudinal studies.
 Age Ageing, 45, 14–21.
- Pei, Q., and D. D. Zhang, 2014: Long-term relationship between climate change and nomadic
 migration in historical China. *Ecol. Soc.*, 19, art68, doi:10.5751/ES-06528-190268.
 http://www.ecologyandsociety.org/vol19/iss2/art68/ (Accessed March 15, 2019).
- Pelster, D., M. Rufino, T. Rosenstock, J. Mango, G. Saiz, E. Diaz-pines, G. Baldi, and K. Butterbach Bahl, 2017: Smallholder farms in eastern African tropical highlands have low soil greenhouse
 gas fluxes. *Biogeosciences*, 14, 187–202, doi:10.5194/bg-14-187-2017.
- Peria, A. S., J. M. Pulhin, M. A. Tapia, C. D. Predo, R. J. J. Peras, R. J. P. Evangelista, R. D. Lasco,
 and F. B. Pulhin, 2016: Knowledge, Risk Attitudes and Perceptions on Extreme Weather Events
 of Smallholder Farmers in Ligao City, Albay, Bicol, Philippines. J. Environ. Sci. Manag.,.
- Persson, J., N.-E. Sahlin, and A. Wallin, 2015: Climate change, values, and the cultural cognition
 thesis. *Environ. Sci. Policy*, **52**, 1–5, doi:10.1016/J.ENVSCI.2015.05.001.
 https://www.sciencedirect.com/science/article/pii/S1462901115000982#bib0005 (Accessed
 October 23, 2018).
- 48 Peters, G. P., and O. Geden, 2017: Catalysing a political shift from low to negative carbon. *Nat. Clim.*

1 *Chang.*, **7**, 619.

- Petersen, B. M., M. T. Knudsen, J. E. Hermansen, and N. Halberg, 2013: An approach to include soil
 carbon changes in life cycle assessments. J. Clean. Prod., 52, 217–224,
 doi:10.1016/J.JCLEPRO.2013.03.007.
- https://www.sciencedirect.com/science/article/pii/S0959652613001340 (Accessed April 17, 2019).
- Pfeiffer, M., and Coauthors, 2019: Grazing and aridity reduce perennial grass abundance in semi-arid
 rangelands Insights from a trait-based dynamic vegetation model. *Ecol. Modell.*, 395, 11–22,
 doi:10.1016/j.ecolmodel.2018.12.013.
- Pham, T. P. T., R. Kaushik, G. K. Parshetti, R. Mahmood, and R. Balasubramanian, 2015: Food
 waste-to-energy conversion technologies: Current status and future directions. *Waste Manag.*,
 38, 399–408, doi:10.1016/J.WASMAN.2014.12.004.
 https://www.sciencedirect.com/science/article/pii/S0956053X14005819?via%3Dihub (Accessed
 March 17, 2019).
- Pikaar, I., S. Matassa, K. Rabaey, B. Laycock, N. Boon, and W. Verstraete, 2018: The Urgent Need to
 Re-engineer Nitrogen-Efficient Food Production for the Planet. *Managing Water, Soil and Waste Resources to Achieve Sustainable Development Goals*, Springer International Publishing,
 Cham, 35–69 http://link.springer.com/10.1007/978-3-319-75163-4_3 (Accessed May 31, 2018).
- Pimbert, M., 2015: Agroecology as an Alternative Vision to Conventional Development and Climate smart Agriculture. *Development*, 58, 286–298, doi:10.1057/s41301-016-0013-5.
 http://link.springer.com/10.1057/s41301-016-0013-5 (Accessed March 3, 2019).
- , and S. Lemke, 2018: Using agroecology to enhance dietary diversity. UNSCN News, 43, 33–42.
 https://pureportal.coventry.ac.uk/en/publications/using-agroecology-to-enhance-dietary-diversity
 (Accessed November 4, 2018).
- Pinke, Z., and G. L. Lövei, 2017: Increasing temperature cuts back crop yields in Hungary over the
 last 90 years. *Glob. Chang. Biol.*, 23, 5426–5435, doi:10.1111/gcb.13808.
 http://www.ncbi.nlm.nih.gov/pubmed/28699259 (Accessed April 4, 2019).
- Place, S. E., and F. M. Mitloehner, 2012: Beef production in balance: Considerations for life cycle analyses. *Meat Sci.*, 92, 179–181, doi:10.1016/J.MEATSCI.2012.04.013.
- Ponnusamy, P., and Coauthors, 2015: Integrated Assessment of Climate Change Impacts on Maize
 Farms and Farm Household Incomes in South India: A Case Study from Tamil Nadu. 9;
 Chapter.
- Poore, J., and T. Nemecek, 2018: Reducing food's environmental impacts through producers and
 consumers. *Science*, **360**, 987–992, doi:10.1126/science.aaq0216.
 http://www.ncbi.nlm.nih.gov/pubmed/29853680 (Accessed November 4, 2018).
- Popp, A., and Coauthors, 2017: Land-use futures in the shared socio-economic pathways. *Glob. Environ. Chang.*, **42**, 331–345, doi:10.1016/j.gloenvcha.2016.10.002.
 http://dx.doi.org/10.1016/j.gloenvcha.2016.10.002.
- Popp, J., Z. Lakner, M. Harangi-Rákos, and M. Fári, 2014: The effect of bioenergy expansion: Food,
 energy, and environment. *Renew. Sustain. Energy Rev.*, 32, 559–578,
 doi:10.1016/J.RSER.2014.01.056.
- https://www.sciencedirect.com/science/article/pii/S1364032114000677?via%3Dihub (Accessed
 November 5, 2018).
- Porter, J. R., L. Xie, A. J. Challinor, K. Cochrane, S. M. Howden, M. M. Iqbal, D. B. Lobell, and M.
 I. Travasso, 2014: Food security and food production systems. *Clim. Chang. 2014 Impacts, Adapt. Vulnerability. Part A Glob. Sect. Asp. Contrib. Work. Gr. II to Fifth Assess. Rep. Intergov. Panel Clim. Chang.*, 2, 485–533, doi:10.1111/j.1728-4457.2009.00312.x.
- 48 -----, M. Howden, and P. Smith, 2017: Considering agriculture in IPCC assessments. Nat. Clim.

- 1
 Chang.,
 7,
 680–683,
 doi:10.1038/nclimate3404.

 2
 http://www.nature.com/doifinder/10.1038/nclimate3404 (Accessed October 1, 2018).
- Porter, S. D., D. S. Reay, P. Higgins, and E. Bomberg, 2016: A half-century of production-phase
 greenhouse gas emissions from food loss & waste in the global food supply chain. *Sci. Total Environ.*, 571, 721–729, doi:10.1016/j.scitotenv.2016.07.041.
 http://dx.doi.org/10.1016/j.scitotenv.2016.07.041.
- Potopová, V., P. Zahradníček, P. Štěpánek, L. Türkott, A. Farda, and J. Soukup, 2017: The impacts of key adverse weather events on the field-grown vegetable yield variability in the Czech Republic
 from 1961 to 2014. *Int. J. Climatol.*, **37**, 1648–1664, doi:10.1002/joc.4807.
 http://doi.wiley.com/10.1002/joc.4807 (Accessed November 4, 2018).
- Powlson, D. S., C. M. Stirling, M. L. Jat, B. G. Gerard, C. A. Palm, P. A. Sanchez, and K. G.
 Cassman, 2014: Limited potential of no-till agriculture for climate change mitigationchange
 mitigation. *Nat. Clim. Chang.*, 4, 678–683, doi:10.1038/NCLIMATE2292.
- Powlson, D. S., C. M. Stirling, C. Thierfelder, R. P. White, and M. L. Jat, 2016: Does conservation
 agriculture deliver climate change mitigation through soil carbon sequestration in tropical agro ecosystems? Agric. Ecosyst. Environ., 220, 164–174, doi:10.1016/j.agee.2016.01.005.
- Pradhan, P., 2019: Antagonists to meeting the 2030 Agenda. Nat. Sustain., 2, 171–172, doi:10.1038/s41893-019-0248-8. https://doi.org/10.1038/s41893-019-0248-8.
- 19 —, M. K. B. Lüdeke, D. E. Reusser, and J. P. Kropp, 2013a: Embodied crop calories in animal
 20 products. *Environ. Res. Lett.*, **8**, 44044, doi:http://dx.doi.org/10.1088/1748-9326/8/4/044044.
 21 http://stacks.iop.org/1748-9326/8/i=4/a=044044% 5Cnhttp://iopscience.iop.org/1748 22 9326/8/4/044044/pdf/1748-9326_8_4_044044.pdf.
- D. E. Reusser, and J. P. Kropp, 2013b: Embodied Greenhouse Gas Emissions in Diets. *PLoS One*, 8, 1–8, doi:10.1371/journal.pone.0062228.
- D. E. Reusser, and J. P. Kropp, 2014: Food Self-Sufficiency across Scales: How Local Can We
 Go? 15, 9779.
- 27 —, G. Fischer, H. Van Velthuizen, D. E. Reusser, and J. P. Kropp, 2015: Closing yield gaps: How
 28 sustainable can we be? *PLoS One*, 10, 1–18, doi:10.1371/journal.pone.0129487.
 29 http://dx.doi.org/10.1371/journal.pone.0129487.
- 30 —, L. Costa, D. Rybski, W. Lucht, and J. P. Kropp, 2017: A Systematic Study of Sustainable
 31 Development Goal (SDG) Interactions. *Earth's Futur.*, 5, 1169–1179,
 32 doi:10.1002/2017EF000632.
- Pratibha, G., and Coauthors, 2016: Net global warming potential and greenhouse gas intensity of
 conventional and conservation agriculture system in rainfed semi arid tropics of India. *Atmos. Environ.*, 145, 239–250, doi:10.1016/J.ATMOSENV.2016.09.039.
 https://www.sciencedirect.com/science/article/pii/S1352231016307397 (Accessed March 9,
 2019).
- Pretty, J., and Z. P. Bharucha, 2014: Sustainable intensification in agricultural systems. *Ann. Bot.*,
 114, 1571–1596, doi:10.1093/aob/mcu205.
- 40 —, and —, 2015: Integrated Pest Management for Sustainable Intensification of Agriculture in
 41 Asia and Africa. *Insects*, 6, 152–182, doi:10.3390/insects6010152.
 42 https://www.ncbi.nlm.nih.gov/pubmed/26463073.
- 43 —, and Coauthors, 2018: Global assessment of agricultural system redesign for sustainable
 44 intensification. *Nat. Sustain.*, doi:10.1038/s41893-018-0114-0.
- Pugh, T. A. M., C. Müller, J. Elliott, D. Deryng, C. Folberth, S. Olin, E. Schmid, and A. Arneth,
 2016: Climate analogues suggest limited potential for intensification of production on current
 croplands under climate change. *Nat. Commun.*, 7, 1–8, doi:10.1038/ncomms12608.

- Puma, M. J., S. Bose, S. Y. Chon, and B. I. Cook, 2015: Assessing the evolving fragility of the global
 food system. *Environ. Res. Lett.*, **10**, 24007, doi:10.1088/1748-9326/10/2/024007.
 http://stacks.iop.org/1748-
- 4 9326/10/i=2/a=024007?key=crossref.d345e1eb75f8addcbd02eefe7ee6c482.
- Le Quéré, C., and Coauthors, 2018: Global Carbon Budget 2018. *Earth Syst. Sci. Data*, 10, 2141–
 2194, doi:10.5194/essd-10-2141-2018. https://www.earth-syst-sci-data.net/10/2141/2018/
 (Accessed April 16, 2019).
- Rabbani, M. G., Z. M. Khan, and M. H. Tuhin, 2015: *Climate change and migration in Bangladesh: A gender perspective.* Bangladesh, 49 pp. http://asiapacific.unwomen.org/en/digital library/publications/2016/01/climate-change-and-migration-in-bangladesh.
- Rahman, M. R., and S. H. Bulbul, 2015: Adoption of Water Saving Irrigation Techniques for
 Sustainable Rice Production in Bangladesh. *Environ. Ecol. Res.*, 3, 1–8,
 doi:10.13189/eer.2015.030101.
- Rajkumar, M., M. N. V Prasad, S. Swaminathan, and H. Freitas, 2013: Climate change driven plant metal-microbe interactions. *Environ. Int.*, 53, 74–86, doi:10.1016/j.envint.2012.12.009.
- Raleigh, C., and D. Kniveton, 2012: Come rain or shine: An analysis of conflict and climate
 variability in East Africa. J. Peace Res., 49, 51–64, doi:10.1177/0022343311427754.
 http://journals.sagepub.com/doi/10.1177/0022343311427754 (Accessed March 15, 2019).
- Ramachandran Nair, P. K., B. Mohan Kumar, and V. D. Nair, 2009: Agroforestry as a strategy for
 carbon sequestration. *J. Plant Nutr. Soil Sci.*, **172**, 10–23, doi:10.1002/jpln.200800030.
 http://doi.wiley.com/10.1002/jpln.200800030 (Accessed May 25, 2018).
- Rao, C. A. R., and Coauthors, 2016: A district level assessment of vulnerability of Indian agriculture
 to climate change. http://eprints.icrisat.ac.in/14416/1/Current Sci_110_10_1939-1946_2016.pdf
 (Accessed February 25, 2019).
- Rao, K. P. C., G. Sridhar, R. M. Mulwa, M. N. Kilavi, A. Esilaba, I. N. Athanasiadis, and R. O.
 Valdivia, 2015: Impacts of climate variability and change on agricultural systems in East Africa. *Handbook of climate change and agroecosystems: The Agricultural Model Intercomparison and Improvement Project Integrated Crop and Economic Assessments, Part 2*, World Scientific, 75–
 124.
- Rao, K. V. V, A. K. Sikka, A. Islam, and K. V. V Rao, 2017: Climate-Smart Land and Water
 Management for Sustainable Agriculture. *Irrig. Drain.*, doi:10.1002/ird.2162.
 http://doi.wiley.com/10.1002/ird.2162.
- Rao, N., 2005: Gender Equality, Land Rights and Household Food Security: Discussion of Rice
 Farming Systems. *Econ. Polit. Wkly.*, 40, 2513–2521, doi:10.2307/4416780.
 https://www.jstor.org/stable/4416780 (Accessed December 8, 2017).
- Rasul, G., 2010: The role of the Himalayan mountain systems in food security and agricultural
 sustainability in South Asia. *Int. J. Rural Manag.*, 6, 95–116.
- Rasul, G., A. Saboor, P. C. Tiwari, A. Hussain, N. Ghosh, and G. B. Chettri, 2019: Food and
 Nutritional Security in the Hindu Kush Himalaya: Unique Challenges and Niche Opportunities. *The Hindu Kush Himalaya Assessment: mountains, climate change, sustainability and people.*,
 P. Wester, A. Mishra, A. Mukherji, and A.B. Shrestha, Eds., SPRINGER, Dordrecht
 https://www.springer.com/us/book/9783319922874 (Accessed October 29, 2018).
- Rattanachot, W., Y. Wang, D. Chong, and S. Suwansawas, 2015: Adaptation strategies of transport
 infrastructures to global climate change. *Transp. Policy*, **41**, 159–166,
 doi:10.1016/j.tranpol.2015.03.001. http://dx.doi.org/10.1016/j.tranpol.2015.03.001.
- Ravi, S., D. D. Breshears, T. E. Huxman, and P. D'Odorico, 2010: Land degradation in drylands:
 Interactions among hydrologic–aeolian erosion and vegetation dynamics. *Geomorphology*, 116, 236–245, doi:10.1016/J.GEOMORPH.2009.11.023.

- https://www.sciencedirect.com/science/article/pii/S0169555X09005108 (Accessed May 25, 2018).
- Reay, D. S., E. A. Davidson, K. A. Smith, P. Smith, J. M. Melillo, F. Dentener, and P. J. Crutzen,
 2012: Global agriculture and nitrous oxide emissions. *Nat. Clim. Chang.*, 2, 410–416,
 doi:10.1038/nclimate1458. http://dx.doi.org/10.1038/nclimate1458.
- Red Cross, 2011: West and Central Africa: Early Warning / Early Action Red Cross and Red Crescent action.
- Remling, E., and J. Veitayaki, 2016: Community-based action in Fiji's Gau Island: a model for the
 Pacific? *Int. J. Clim. Chang. Strateg. Manag.*, 8, 375–398, doi:10.1108/IJCCSM-07-2015-0101.
 http://www.emeraldinsight.com/doi/10.1108/IJCCSM-07-2015-0101 (Accessed October 23, 2018).
- Ren, X., M. Weitzel, B. C. O'Neill, P. Lawrence, P. Meiyappan, S. Levis, E. J. Balistreri, and M.
 Dalton, 2018: Avoided economic impacts of climate change on agriculture: integrating a land
 surface model (CLM) with a global economic model (iPETS). *Clim. Change*, 146, 517–531,
 doi:10.1007/s10584-016-1791-1. http://link.springer.com/10.1007/s10584-016-1791-1
 (Accessed April 16, 2019).
- 17 Reuter, T., 2018: Understanding Food System Resilience in Bali, Indonesia: A Moral Economy
 18 Approach. *Cult. Agric. Food Environ.*, 0, doi:10.1111/cuag.12135.
 19 https://doi.org/10.1111/cuag.12135.
- Reuter, T. A., 2015: The Struggle for Food Sovereignty: A Global Perspective. Averting a Global
 Environmental Collapse, 127–147.
- Revi, A., D. E. Satterthwaite, F. Aragón-Durand, J. Corfee-Morlot, R. B. R. Kiunsi, M. Pelling, D. C.
 Roberts, and W. Solecki, 2014: Urban areas Climate Change 2014: Impacts, Adaptation, and
 Vulnerability. Part A: Global and Sectoral Aspects. Contribution of Working Group II to the
 Fifth Assessment Report of the Intergovernmental Panel on Climate Change ed CB Field et al. *Field, CB, Barros, VR, Dokken, DJ al*, 535–612.
- Reyer, C. P., and Coauthors, 2017a: Climate change impacts in Latin America and the Caribbean and
 their implications for development. *Reg. Environ. Chang.*, **17**, 1601–1621, doi:10.1007/s10113 015-0854-6. https://link.springer.com/content/pdf/10.1007% 2Fs10113-015-0854-6.pdf
 (Accessed February 27, 2019).
- Reyer, C. P. O., & Kanta, K. Rigaud, E. Fernandes, W. Hare, O. Serdeczny, and H. J. Schellnhuber,
 2017b: Turn down the heat: regional climate change impacts on development. *Reg. Environ. Chang.*, **17**, 1563–1568, doi:10.1007/s10113-017-1187-4.
 https://link.springer.com/content/pdf/10.1007%2Fs10113-017-1187-4.pdf (Accessed February
 27, 2019).
- Riahi, K., and Coauthors, 2017: The Shared Socioeconomic Pathways and their energy, land use, and
 greenhouse gas emissions implications: An overview. *Glob. Environ. Chang.*, 42, 153–168.
- Richards, M., and Coauthors, 2015: *How countries plan to address agricultural adaptation and mitigation An analysis of Intended Nationally Determined Contributions*. 8 pp.
 https://cgspace.cgiar.org/bitstream/handle/10568/69115/CCAFS INDC info note Final.pdf?sequence=3&isAllowed=y (Accessed October 8, 2018).
- Richards, M. B., E. Wollenberg, and D. van Vuuren, 2018: National contributions to climate change
 mitigation from agriculture: allocating a global target. *Clim. Policy*, 18, 1271–1285,
 doi:10.1080/14693062.2018.1430018.
- 45 https://www.tandfonline.com/doi/full/10.1080/14693062.2018.1430018 (Accessed March 28, 2019).
- 47 Richards, P., 2015: What Drives Indirect Land Use Change? How Brazil's Agriculture Sector
 48 Influences Frontier Deforestation. Ann. Assoc. Am. Geogr., 105, 1026–1040,
 49 doi:10.1080/00045608.2015.1060924.

- 1 http://www.tandfonline.com/doi/full/10.1080/00045608.2015.1060924.
- Ricroch, A., P. Clairand, and W. Harwood, 2017: Use of CRISPR systems in plant genome editing:
 toward new opportunities in agriculture. *Emerg. Top. Life Sci.*, 1, 169–182,
 doi:10.1042/ETLS20170085.
- 5 http://www.emergtoplifesci.org/lookup/doi/10.1042/ETLS20170085 (Accessed April 17, 2019).
- Riley, L., and B. Dodson, 2014: Gendered Mobilities and Food Access in Blantyre, Malawi. *Urban Forum*, 25, 227–239, doi:10.1007/s12132-014-9223-7. http://link.springer.com/10.1007/s12132 014-9223-7 (Accessed March 25, 2019).
- Ringler, C., A. R. Quisumbing, E. Bryan, and R. Meinzen-Dick, 2014: *Enhancing Women's Assets to Manage Risk Under Climate Change: Potential for Group-based Approaches*. Washington DC,
 65 pp. http://ebrary.ifpri.org/cdm/ref/collection/p15738coll2/id/128599 (Accessed November 4,
 2018).
- Rippke, U., and Coauthors, 2016: Timescales of transformational climate change adaptation in subSaharan African agriculture. *Nat. Clim. Chang.*, 6, 605–609, doi:10.1038/nclimate2947.
 http://www.nature.com/doifinder/10.1038/nclimate2947.
- Rivera-Ferre, M. G., M. Di Masso, M. Mailhost, F. López-i-Gelats, D. Gallar, I. Vara, and M. Cuellar,
 2013: Understanding the role of local and traditional agricultural knowledge in a changing world
 climate: the case of the Indo-Gangetic Plains. *CGIAR-CCAFS Program, Nepal*, 98.
- Rivera-Ferre, M. G., and Coauthors, 2016a: Local agriculture traditional knowledge to ensure food
 availability in a changing climate: revisiting water management practices in the Indo-Gangetic
 Plains. Agroecol. Sustain. Food Syst., 40, 965–987, doi:10.1080/21683565.2016.1215368.
 https://www.tandfonline.com/doi/full/10.1080/21683565.2016.1215368 (Accessed January 11, 2018).
- F. López-i-Gelats, M. Howden, P. Smith, J. F. Morton, and M. Herrero, 2016b: Re-framing the
 climate change debate in the livestock sector: mitigation and adaptation options. *Wiley Interdiscip. Rev. Clim. Chang.*, 7, 869–892, doi:10.1002/wcc.421.
- Robinson, L. W., P. J. Ericksen, S. Chesterman, and J. S. Worden, 2015: Sustainable intensification in
 drylands: What resilience and vulnerability can tell us. *Agric. Syst.*, 135, 133–140,
 doi:10.1016/J.AGSY.2015.01.005.
- 30https://www.sciencedirect.com/science/article/pii/S0308521X15000062(Accessed May 25,312018).
- Robinson, S., and Coauthors, 2014: Comparing supply-side specifications in models of global agriculture and the food system. *Agric. Econ.*, 45, 21–35, doi:10.1111/agec.12087.
- Robinson, W. I., 2011: Globalization and the sociology of Immanuel Wallerstein: A critical appraisal.
 Int. Sociol., 26, 723–745, doi:10.1177/0268580910393372.
 http://journals.sagepub.com/doi/10.1177/0268580910393372 (Accessed December 2, 2017).
- Rochedo, P. R. R., and Coauthors, 2018: The threat of political bargaining to climate mitigation in
 Brazil. *Nat. Clim. Chang.*, 8, 695–698, doi:10.1038/s41558-018-0213-y.
 https://doi.org/10.1038/s41558-018-0213-y.
- Rockström, J., and Coauthors, 2009: Planetary boundaries: Exploring the safe operating space for
 humanity. *Ecol. Soc.*, doi:10.5751/ES-03180-140232.
- Rodríguez Osuna, V., J. Börner, and M. Cunha, 2014: Scoping Adaptation Needs for Smallholders in
 the Brazilian Amazon: A Municipal Level Case Study. *Chang. Adapt. Socio-Ecological Syst.*, 1,
 doi:10.2478/cass-2014-0002. http://www.degruyter.com/view/j/cass.2014.1.issue-1/cass-20140002/cass-2014-0002.xml (Accessed October 30, 2018).
- 46 Rogelj, J., and Coauthors, 2011: Emission pathways consistent with a 2°C global temperature limit.
 47 *Nat. Clim. Chang.*, doi:10.1038/nclimate1258.
- 48 —, G. Luderer, R. C. Pietzcker, E. Kriegler, M. Schaeffer, V. Krey, and K. Riahi, 2015: Energy

- system transformations for limiting end-of-century warming to below 1.5 °C. *Nat. Clim. Chang.*,
 5, 519–527, doi:10.1038/nclimate2572. http://dx.doi.org/10.1038/nclimate2572.
- , and Coauthors, 2018: Scenarios towards limiting global mean temperature increase below 1.5
 °c. *Nat. Clim. Chang.*, 8, 325–332, doi:10.1038/s41558-018-0091-3.
- Rojas-Downing, M. M., A. P. Nejadhashemi, T. Harrigan, and S. A. Woznicki, 2017: Climate change
 and livestock: Impacts, adaptation, and mitigation. *Clim. Risk Manag.*, 16, 145–163,
 doi:10.1016/J.CRM.2017.02.001.
- https://www.sciencedirect.com/science/article/pii/S221209631730027X (Accessed March 5, 2019).
- Röös, E., B. Bajželj, P. Smith, M. Patel, D. Little, and T. Garnett, 2017: Greedy or needy? Land use
 and climate impacts of food in 2050 under different livestock futures. *Glob. Environ. Chang.*,
 47, 1–12, doi:10.1016/j.gloenvcha.2017.09.001.
 http://linkinghub.elsevier.com/retrieve/pii/S0959378016306872.
- Rose, D., M. C. Heller, A. M. Willits-Smith, and R. J. Meyer, 2019: Carbon footprint of self-selected
 US diets: nutritional, demographic, and behavioral correlates. *Am. J. Clin. Nutr.*, 109, 526–534, doi:10.1093/ajcn/nqy327.
- 17 Rose, T. J., R. H. Wood, M. T. Rose, and L. Van Zwieten, 2018: A re-evaluation of the agronomic effectiveness of the nitrification inhibitors DCD and DMPP and the urease inhibitor NBPT. 18 19 Agric. Ecosyst. Environ. 252. 69-73. doi:10.1016/J.AGEE.2017.10.008. 20 https://www.sciencedirect.com/science/article/pii/S0167880917304541 (Accessed May 25. 21 2018).
- Rosegrant, M. W., E. Magalhaes, R. A. Valmonte-Santos, and D. Mason-D'Croz, 2015: *Returns to investment in reducing postharvest food losses and increasing agricultural productivity growth: Post-2015 consensus*. Lowell, MA, USA: Copenhagen Consensus Center, 46 pp.
 http://www.copenhagenconsensus.com/sites/default/files/food_security_nutrition_assessment_ _rosegrant_0.pdf (Accessed September 26, 2018).
- 27Rosemberg, A., 2010: Building a Just Transition: The linkages between climate change and28employment.Int.J.LabourRes.,2,125–161.29https://search.proquest.com/docview/884976739?pq-origsite=gscholar(Accessed March 25,302019).
- Rosenstock, T., K. Tully, C. Arias-Navarro, H. Neufeldt, K. Butterbach-Bahl, and L. Verchot, 2014:
 Agroforestry with N2-fixing trees: sustainable development's friend or foe? *Curr. Opin. Environ.* Sustain., 6, 15–21, doi:10.1016/j.cosust.2013.09.001.
 http://linkinghub.elsevier.com/retrieve/pii/S1877343513001218 (Accessed May 25, 2018).
- Rosenzweig, C., and D. Hillel, 2015: Handbook of Climate Change and Agroecosystems: The
 Agricultural Model Intercomparison and Improvement Project (AgMIP) Integrated Crop and
 Economic Assessments. First. World Scientific,.
- 38 —, and W. Solecki, 2018: Action pathways for transforming cities. *Nat. Clim. Chang.*, 8, 756–759,
 39 doi:10.1038/s41558-018-0267-x. http://www.nature.com/articles/s41558-018-0267-x (Accessed
 40 October 1, 2018).
- 41 —, and Coauthors, 2014: Assessing agricultural risks of climate change in the 21st century in a
 42 global gridded crop model intercomparison. *Proc. Natl. Acad. Sci. U. S. A.*, **111**, 3268–3273,
 43 doi:10.1073/pnas.1222463110.
- http://www.pubmedcentral.nih.gov/articlerender.fcgi?artid=3948251&tool=pmcentrez&renderty
 pe=abstract.
- 46 —, and Coauthors, 2018a: Coordinating AgMIP data and models across global and regional scales
 47 for 1.5 °C and 2.0 °C assessments. *Phil. Trans. R. Soc.*, doi:10.1098/rsta.2016.0455.
- Rosenzweig, C., W. Solecki, P. Romero-Lankao, S. Mehrotra, S. Dhakal, T. Bowman, and S. A.
 Ibrahim, 2018b: *Climate Change and Cities: Second Assessment Report of the Urban Climate*

- 1 Change Research Network.
- Rosi, A., and Coauthors, 2017: Environmental impact of omnivorous, ovo-lacto-vegetarian, and vegan
 diet. *Sci. Rep.*, 7, 1–9, doi:10.1038/s41598-017-06466-8. http://dx.doi.org/10.1038/s41598-017-06466-8.
- Ross, C. L., M. Orenstein, and N. Botchwey, 2014: Public Health and Community Planning 101.
 Health Impact Assessment in the United States, Springer New York, New York, NY, 15–32 http://link.springer.com/10.1007/978-1-4614-7303-9_2 (Accessed November 5, 2018).
- Rossi, A., and Y. Lambrou, 2008: Gender and equity issues in liquid biofuels production: Minimizing
 the risks to maximize the opportunities. FAO, Rome, 33 pp.
 http://www.fao.org/docrep/pdf/010/i0143e/i0143e00.pdf (Accessed May 31, 2018).
- Roy, J., and Coauthors, 2018: Sustainable Development, Poverty Eradication and Reducing
 Inequalities. Global Warming of 1.5 °C an IPCC special report on the impacts of global
 warming of 1.5 °C above pre-industrial levels and related global greenhouse gas emission
 pathways, in the context of strengthening the global response to the threat of climate change
 http://www.ipcc.ch/report/sr15/.
- Ruby, M. B., and S. J. Heine, 2011: Meat, morals, and masculinity. *Appetite*, 56, 447–450, doi:10.1016/J.APPET.2011.01.018.
- https://www.sciencedirect.com/science/article/pii/S0195666311000341 (Accessed April 5, 2019).
- Ruel-Bergeron, J. C., G. A. Stevens, J. D. Sugimoto, F. F. Roos, M. Ezzati, R. E. Black, and K.
 Kraemer, 2015: Global update and trends of hidden hunger, 1995-2011: The hidden hunger
 Index. *PLoS One*, 10, 1–13, doi:10.1371/journal.pone.0143497.
 http://dx.doi.org/10.1371/journal.pone.0143497.
- Ruel, M. T., J. L. Garrett, C. Hawkes, and M. J. Cohen, 2010: The Food, Fuel, and Financial Crises
 Affect the Urban and Rural Poor Disproportionately: A Review of the Evidence. J. Nutr., 140, 170S–176S, doi:10.3945/jn.109.110791.
 https://acadamia.cup.com/in/orticle/140/1/170S/4743205 (Accessed May 25, 2018)
- 27 https://academic.oup.com/jn/article/140/1/170S/4743305 (Accessed May 25, 2018).
- Ruiter, M. De, P. Hudson, L. De Ruig, O. Kuik, and W. Botzen, 2017: A comparative study of
 European insurance schemes for extreme weather risks and incentives for risk reduction. *EGU General Assembly*, Vol. 19 of, EGU.
- Rumpold, B. A., and O. Schlüter, 2015: Insect-based protein sources and their potential for human
 consumption: Nutritional composition and processing. *Anim. Front.*, 5, 20–24,
 doi:10.2527/af.2015-0015. https://academic.oup.com/af/article/5/2/20/4638722 (Accessed April
 23, 2019).
- Ryan, M. R., T. E. Crews, S. W. Culman, L. R. Dehaan, R. C. Hayes, J. M. Jungers, and M. G.
 Bakker, 2018: Managing for Multifunctionality in Perennial Grain Crops. *Bioscience*, doi:10.1093/biosci/biy014.
- Saberi, S., M. Kouhizadeh, J. Sarkis, and L. Shen, 2019: Blockchain technology and its relationships
 to sustainable supply chain management. *Int. J. Prod. Res.*, 57, 2117–2135,
 doi:10.1080/00207543.2018.1533261.
- 41 https://www.tandfonline.com/doi/full/10.1080/00207543.2018.1533261 (Accessed April 17, 2019).
- Saki, M., M. Tarkesh Esfahani, and S. Soltani, 2018: A scenario-based modeling of climate change
 impacts on the aboveground net primary production in rangelands of central Iran. *Environ. Earth Sci.*, **77**, 670, doi:10.1007/s12665-018-7864-x. http://link.springer.com/10.1007/s12665-0187864-x (Accessed April 25, 2019).
- Salou, T., C. Le Mouël, and H. M. G. van der Werf, 2017: Environmental impacts of dairy system
 intensification: the functional unit matters! *J. Clean. Prod.*, 140, 445–454,
 doi:10.1016/J.JCLEPRO.2016.05.019.

- https://www.sciencedirect.com/science/article/pii/S0959652616304747 (Accessed April 5, 2019).
- Saltiel, A. R., and J. M. Olefsky, 2017: Inflammatory mechanisms linking obesity and metabolic
 disease. J. Clin. Invest., 127, 1–4, doi:10.1172/JCI92035.
 https://www.jci.org/articles/view/92035 (Accessed December 2, 2017).
- Salvador, S., M. Corazzin, A. Romanzin, and S. Bovolenta, 2017: Greenhouse gas balance of
 mountain dairy farms as affected by grassland carbon sequestration. *J. Environ. Manage.*, 196,
 644–650, doi:10.1016/J.JENVMAN.2017.03.052.
- https://www.sciencedirect.com/science/article/pii/S0301479717302670 (Accessed April 16, 2019).
- Samy, A. M., and A. T. Peterson, 2016: Climate Change Influences on the Global Potential
 Distribution of Bluetongue Virus. *PLoS One*, **11**, e0150489, doi:10.1371/journal.pone.0150489.
 https://doi.org/10.1371/journal.pone.0150489.
- Sanderson, M. A., G. Brink, R. Stout, and L. Ruth, 2013: Grass-Legume Proportions in Forage Seed
 Mixtures and Effects on Herbage Yield and Weed Abundance. Agron. J., 105, 1289,
 doi:10.2134/agronj2013.0131.
- Sans, P., and P. Combris, 2015: World meat consumption patterns: An overview of the last fifty years
 (1961–2011). *Meat Sci.*, 109, 106–111, doi:10.1016/j.meatsci.2015.05.012.
- Sanz, M. J., and Coauthors, 2017: Sustainable Land Management contribution to successful landbased climate change adaptation and mitigation. A Report of the Science-Policy Interface.
 Bonn, Germany, 178 pp. https://www.unccd.int/sites/default/files/documents/2017-09/UNCCD_Report_SLM_web_v2.pdf.
- Sapkota, T., and Coauthors, 2017a: Soil organic carbon changes after seven years of conservation
 agriculture based rice-wheat cropping system in the eastern Indo-Gangetic Plain of India. *Soil Use Manag.*, 1–9, doi:10.1111/sum.12331.
- Sapkota, T. B., M. L. Jat, J. P. Aryal, R. K. Jat, and A. Khatri-Chhetri, 2015: Climate change
 adaptation, greenhouse gas mitigation and economic profitability of conservation agriculture:
 Some examples from cereal systems of Indo-Gangetic Plains. *J. Integr. Agric.*, 14, 1524–1533,
 doi:10.1016/S2095-3119(15)61093-0.
- Sapkota, T. B., J. P. Aryal, A. Khatri-chhetri, P. B. Shirsath, P. Arumugam, and C. M. Stirling, 2017b:
 Identifying high-yield low-emission pathways for the cereal production in South Asia. *Mitig. Adapt. Strateg. Glob. Chang.*, doi:10.1007/s11027-017-9752-1.
- Sapkota, T. B., V. Shankar, M. Rai, M. L. Jat, C. M. Stirling, L. K. Singh, H. S. Jat, and M. S.
 Grewal, 2017c: Reducing global warming potential through sustainable intensification of
 Basmati rice-wheat systems in India. *Sustain.*, 9, doi:10.3390/su9061044.
- Sapkota, T. B. T. B., K. Majumdar, M. L. Jat, A. Kumar, D. K. Bishnoi, A. J. Mcdonald, and M.
 Pampolino, 2014: Precision nutrient management in conservation agriculture based wheat
 production of Northwest India: Profitability, nutrient use efficiency and environmental footprint.
 F. Crop. Res., 155, 233–244, doi:10.1016/j.fcr.2013.09.001.
- Saxena, A. K., X. C. Fuentes, R. G. Herbas, and D. L. Humphries, 2016: indigenous Food systems
 and climate change: impacts of climatic shifts on the Production and Processing of native and
 Traditional crops in the Bolivian andes. *Front. public Heal.*, 4.
- 43 Sayer, J., and Coauthors, 2013: Ten principles for a landscape approach to reconciling agriculture,
 44 conservation, and other competing land uses. *Proc. Natl. Acad. Sci.*,
 45 doi:10.1073/pnas.1210595110.
- Scanlon, B. R., B. L. Ruddell, P. M. Reed, R. I. Hook, C. Zheng, V. C. Tidwell, and S. Siebert, 2017:
 The food-energy-water nexus: Transforming science for society. *Water Resour. Res.*, 53, 3550–3556, doi:10.1002/2017WR020889.

- Scheba, A., 2017: Conservation agriculture and sustainable development in Africa: Insights from
 Tanzania. *Nat. Resour. Forum*, doi:10.1111/1477-8947.12123.
- Scheelbeek, P. F. D., and Coauthors, 2018: Effect of environmental changes on vegetable and legume
 yields and nutritional quality. *Proc. Natl. Acad. Sci.*, **115**, 6804 LP-6809.
 http://www.pnas.org/content/115/26/6804.abstract.
- 6 Schenker, S., 2003: Undernutrition in the UK. Bull. Nutr. / Br. Nutr. Found., 28, 87–120,
 7 doi:10.1046/j.1467-3010.2003.00303.x. http://doi.wiley.com/10.1046/j.1467-3010.2003.00303.x
 8 (Accessed December 1, 2017).
- Schleussner, C.-F., J. F. Donges, R. V. Donner, and H. J. Schellnhuber, 2016: Armed-conflict risks
 enhanced by climate-related disasters in ethnically fractionalized countries. *Proc. Natl. Acad. Sci.*, **113**, 9216–9221, doi:10.1073/PNAS.1601611113.
 http://www.pnas.org/content/113/33/9216 (Accessed November 10, 2018).
- ----, and Coauthors, 2018: Crop productivity changes in 1.5 °C and 2 °C worlds under climate
 sensitivity uncertainty. *Environ. Res. Lett.*, 13, 64007, doi:10.1088/1748-9326/aab63b.
 http://stacks.iop.org/1748-
- 16 9326/13/i=6/a=064007?key=crossref.ee5fe2d10bbd8a6808c650861a04f82e.
- Schmidhuber, J., and F. N. Tubiello, 2007: Global food security under climate change. *Proc. Natl. Acad. Sci. U. S. A.*, **104**, 19703–19708, doi:10.1073/pnas.0701976104.
 http://www.pnas.org/content/104/50/19703.short.
- Schmidtko, S., L. Stramma, and M. Visbeck, 2017: Decline in global oceanic oxygen content during
 the past five decades. *Nature*, 542, 335.
- Schmitz, C., and Coauthors, 2014: Land-use change trajectories up to 2050: insights from a global agro-economic model comparison. *Agric. Econ.*, 45, 69–84, doi:10.1111/agec.12090.
- Schmitz, O. J., and Coauthors, 2015: Conserving Biodiversity: Practical Guidance about Climate
 Change Adaptation Approaches in Support of Land- use Planning. *Nat. Areas J.*, 1, 190–203.
- Schramski, S., C. Mccarty, and G. Barnes, 2017: Household adaptive capacity: a social networks approach in rural South Africa. *Clim. Dev.*, 0, 1–13, doi:10.1080/17565529.2017.1301861.
- Schweiger, O., and Coauthors, 2010: Multiple stressors on biotic interactions: how climate change
 and alien species interact to affect pollination. *Biol. Rev.*, 85, 777–795, doi:10.1111/j.1469185X.2010.00125.x.
- Scott, P., B. Tayler, and D. Walters, 2017: Lessons from implementing integrated water resource
 management: a case study of the North Bay-Mattawa Conservation Authority, Ontario. *Int. J. Water Resour. Dev.*, 33, 393–407, doi:10.1080/07900627.2016.1216830.
 http://dx.doi.org/10.1080/07900627.2016.1216830.
- Searchinger, T. D., S. Wirsenius, T. Beringer, and P. Dumas, 2018: Assessing the efficiency of
 changes in land use for mitigating climate change. *Nature*, 564, 249–253, doi:10.1038/s41586 018-0757-z.
- Sehmi, R., C. Mbow, S. Pitkanen, H. Cross, N. Berry, M. Riddell, J. Heiskanen, and E. Aynekulu,
 2016: Replicable tools and frameworks for biocarbon development in West Africa. *ICRAF* Work. Pap. World Agrofor. Cent., xi + 74 pp.
- Selby, J., O. S. Dahi, C. Fröhlich, and M. Hulme, 2017: Climate change and the Syrian civil war
 revisited. *Polit. Geogr.*, 60, 232–244, doi:10.1016/J.POLGEO.2017.05.007.
 https://www.sciencedirect.com/science/article/pii/S0962629816301822 (Accessed May 22, 2018).
- Senay, G. B., N. M. Velpuri, S. Bohms, M. Budde, C. Young, J. Rowland, and J. P. Verdin, 2015:
 Drought Monitoring and Assessment: Remote Sensing and Modeling Approaches for the
 Famine Early Warning Systems Network. *Hydro-Meteorological Hazards, Risks and Disasters*,
 Elsevier, 233–262 http://linkinghub.elsevier.com/retrieve/pii/B9780123948465000096.

- Sepulcre-Canto, G., J. Vogt, A. Arboleda, and T. Antofie, 2014: Assessment of the EUMETSAT
 LSA-SAF evapotranspiration product for drought monitoring in Europe. *Int. J. Appl. Earth Obs. Geoinf.*, 30, 190–202, doi:10.1016/j.jag.2014.01.021.
 http://dx.doi.org/10.1016/j.jag.2014.01.021.
- Settele, J., J. Bishop, and S. G. Potts, 2016: Climate change impacts on pollination. *Nat. Plants*, 2, doi:10.1038/nplants.2016.92.
- Shah, M., G. Fischer, and H. Van Velthuizen, 2008: *Food security and sustainable agriculture: The challenges of climate change in Sub-Saharan Africa*. Laxenburg, 40 pp.
- Shepon, A., G. Eshel, E. Noor, and R. Milo, 2016: Energy and protein feed-to-food conversion
 efficiencies in the US and potential food security gains from dietary changes. *Environ. Res. Lett.*, 11, doi:10.1088/1748-9326/11/10/105002.
- Shepon, A., G. Eshel, E. Noor, and R. Milo, 2018: The opportunity cost of animal based diets exceeds
 all food losses. *Proc. Natl. Acad. Sci.*, **115**, 3804 LP-3809.
 http://www.pnas.org/content/115/15/3804.abstract.
- Shi, Q., Y. Lin, E. Zhang, H. Yan, and J. Zhan, 2013: Impacts of Cultivated Land Reclamation on the
 Climate and Grain Production in Northeast China in the Future 30 Years. *Adv. inMeteorology*,
 2013.
- 18 Shindell, D., and Coauthors, 2012: Simultaneously mitigating near-term climate change and 19 improving human health and food security. Science. 335. 183–189. 20 doi:10.1126/science.1210026. http://www.ncbi.nlm.nih.gov/pubmed/22246768 (Accessed April 21 16.2019).
- Shindell, D. T., 2016: Crop yield changes induced by emissions of individual climate-altering
 pollutants. *Earth's Futur.*, 4, 373–380.
- Shindell, D. T., J. S. Fuglestvedt, and W. J. Collins, 2017: The social cost of methane: theory and
 applications. *Faraday Discuss.*, 200, 429–451, doi:10.1039/C7FD00009J.
 http://xlink.rsc.org/?DOI=C7FD00009J.
- Shove, E., M. Pantzar, and M. Watson, 2012: *The Dynamics of Social Practice: Everyday Life and How it Changes.* SAGE Publications Ltd, London, UK, http://sk.sagepub.com/books/the dynamics-of-social-practice (Accessed November 5, 2018).
- Shrestha, R. P., and N. Nepal, 2016: An assessment by subsistence farmers of the risks to food
 security attributable to climate change in Makwanpur, Nepal. *Food Secur.*, 8, 415–425.
- Sibhatu, K. T., V. V. Krishna, and M. Qaim, 2015a: Production diversity and dietary diversity in
 smallholder farm households. *Proc. Natl. Acad. Sci.*, **112**, 10657–10662,
 doi:10.1073/pnas.1510982112. http://www.pnas.org/lookup/doi/10.1073/pnas.1510982112.
- Sibhatu, K. T., V. V Krishna, and M. Qaim, 2015b: Production diversity and dietary diversity in
 smallholder farm households. *PNAS*, 2015, doi:10.1073/pnas.1510982112.
- Sida, T. S., F. Baudron, H. Kim, and K. E. Giller, 2018: Climate-smart agroforestry: Faidherbia albida trees buffer wheat against climatic extremes in the Central Rift Valley of Ethiopia. *Agric. For. Meteorol.*, 248, 339–347, doi:10.1016/J.AGRFORMET.2017.10.013. https://www.sciencedirect.com/science/article/pii/S0168192317303337 (Accessed March 9, 2019).
- Sietz, D., S. E. Mamani Choque, and M. K. B. Lüdeke, 2012: Typical patterns of smallholder
 vulnerability to weather extremes with regard to food security in the Peruvian Altiplano. *Reg. Environ. Chang.*, **12**, 489–505, doi:10.1007/s10113-011-0246-5.
 http://link.springer.com/10.1007/s10113-011-0246-5 (Accessed March 30, 2019).
- Siliprandi, E., and G. P. Zuluaga Sánchez, 2014: Género, agroecología y soberanía alimentaria:
 perspectivas ecofeministas. Icaria, http://www.icariaeditorial.com/libros.php?id=1475 (Accessed
 April 13, 2019).

- Silva Oliveira, R., L. G. Barioni, J. A. J. Hall, A. C. Moretti, R. Fonseca Veloso, P. Alexander, M.
 Crespolini, and D. Moran, 2017: Sustainable intensification of Brazilian livestock production through optimized pasture restoration. *Agric. Syst.*, **153**, 201–211, doi:10.1016/J.AGSY.2017.02.001.
- https://www.sciencedirect.com/science/article/pii/S0308521X16303845 (Accessed June 2, 2018).
- Singh, P., K. J. Boote, M. D. M. Kadiyala, S. Nedumaran, S. K. Gupta, K. Srinivas, and M. C. S.
 Bantilan, 2017: An assessment of yield gains under climate change due to genetic modi fi cation of pearl millet. *Sci. Total Environ.*, 601–602, 1226–1237, doi:10.1016/j.scitotenv.2017.06.002.
- Skakun, S., N. Kussul, A. Shelestov, and O. Kussul, 2017: The use of satellite data for agriculture drought risk quantification in Ukraine. 5705, doi:10.1080/19475705.2015.1016555.
- Skelsey, P., and A. C. Newton, 2015: Future environmental and geographic risks of Fusarium head
 blight of wheat in Scotland. *Eur. J. Plant Pathol.*, 142, 133–147, doi:10.1007/s10658-015-05987.
- Skoufias, E., M. Rabassa, and S. Olivieri, 2011: *The poverty impacts of climate change: A review of the evidence.* The World Bank, http://elibrary.worldbank.org/doi/book/10.1596/1813-9450-5622 (Accessed March 20, 2019).
- Slade, P., 2018: If you build it, will they eat it? Consumer preferences for plant-based and cultured
 meat burgers. *Appetite*, **125**, 428–437, doi:10.1016/J.APPET.2018.02.030.
 https://www.sciencedirect.com/science/article/pii/S0195666317317531 (Accessed November 4, 2018).
- Smetana, S., A. Mathys, A. Knoch, and V. Heinz, 2015: Meat alternatives: life cycle assessment of
 most known meat substitutes. *Int. J. Life Cycle Assess.*, 20, 1254–1267, doi:10.1007/s11367 015-0931-6.
- Smith, P., 2013: Delivering food security without increasing pressure on land. *Glob. Food Sec.*, 2, 18–
 23, doi:10.1016/j.gfs.2012.11.008. http://dx.doi.org/10.1016/j.gfs.2012.11.008.
- 27 —, and Coauthors, 2013: How much land-based greenhouse gas mitigation can be achieved without
 28 compromising food security and environmental goals? *Glob. Chang. Biol.*, **19**, 2285–2302,
 29 doi:10.1111/gcb.12160.
- Smith, P., and Coauthors, 2014: Agriculture, Forestry and Other Land Use (AFOLU). Climate
 Change 2014: Mitigation of Climate Change. Contribution of Working Group III to the Fifth Assessment Report of the Intergovernmental Panel on Climate Change, O. Edenhofer et al.,
 Eds., Cambridge University Press, Cambridge, United Kingdom and New York, NY, USA
 http://www.ipcc-nggip.iges.or.jp/public/2006gl/pdf/4_Volume4/V4_04_Ch4_Forest_Land.pdf.
- Smith, P., and Coauthors, 2016: Global change pressures on soils from land use and management.
 Glob. Chang. Biol., *22*, 1008–1028, doi:10.1111/gcb.13068.
 http://doi.wiley.com/10.1111/gcb.13068 (Accessed October 1, 2018).
- Smithers, G. W., 2015: Food Science Yesterday, Today and Tomorrow. *Reference Module in Food Science*, Elsevier http://linkinghub.elsevier.com/retrieve/pii/B9780081005965033370.
- Soares-Filho, B., R. Rajão, M. Macedo, A. Carneiro, W. Costa, M. Coe, H. Rodrigues, and A.
 Alencar, 2014: Land use. Cracking Brazil's Forest Code. *Science*, 344, 363–364, doi:10.1126/science.1246663. http://www.ncbi.nlm.nih.gov/pubmed/24763575 (Accessed May 31, 2018).
- Sommer, M., S. Ferron, S. Cavill, and S. House, 2015: Violence, gender and WASH: spurring action
 on a complex, under-documented and sensitive topic. *Environ. Urban.*, 27, 105–116,
 doi:10.1177/0956247814564528. http://journals.sagepub.com/doi/10.1177/0956247814564528
 (Accessed April 6, 2019).
- 48 Song, G., M. Li, P. Fullana-i-Palmer, D. Williamson, and Y. Wang, 2017: Dietary changes to mitigate

- climate change and benefit public health in China. Sci. Total Environ., 577, 289–298,
 doi:10.1016/j.scitotenv.2016.10.184. http://dx.doi.org/10.1016/j.scitotenv.2016.10.184.
- Sousa, V. M. Z., S. M. Luz, A. Caldeira-Pires, F. S. Machado, and C. M. Silveira, 2017: Life cycle
 assessment of biodiesel production from beef tallow in Brazil. *Int. J. Life Cycle Assess.*, 22, 1837–1850, doi:10.1007/s11367-017-1396-6.
- Soussana, J., L. G. Barioni, T. Ben Ari, R. Conant, P. Gerber, P. Havlík, A. Ickowicz, and M. H. G.
 2013: Managing grassland systems in a changing climate : the search for practical solutions.
 Revitalising grasslands to sustain our communities, 22nd International Grasslands Congress, 15 19 September 2013, Sidney (Australia), 1–18.
- Soussana, J.-F., and Coauthors, 2019: Matching policy and science: Rationale for the "4 per 1000 soils for food security and climate" initiative. *Soil Tillage Res.*, 188, 3–15,
 doi:10.1016/J.STILL.2017.12.002.
- de Souza, N. R. D., and Coauthors, 2019: Sugarcane ethanol and beef cattle integration in Brazil.
 Biomass and Bioenergy, 120, 448–457, doi:10.1016/J.BIOMBIOE.2018.12.012.
- Spence, L. A., P. Liancourt, B. Boldgiv, P. S. Petraitis, and B. B. Casper, 2014: Climate change and
 grazing interact to alter flowering patterns in the Mongolian steppe. *Oecologia*, 175, 251–260,
 doi:10.1007/s00442-014-2884-z. http://link.springer.com/10.1007/s00442-014-2884-z
 (Accessed March 15, 2019).
- van der Spiegel, M., H. J. van der Fels-Klerx, and H. J. P. Marvin, 2012: Effects of climate change on
 food safety hazards in the dairy production chain. *Food Res. Int.*, 46, 201–208,
 doi:10.1016/j.foodres.2011.12.011.
- Spires, M., S. Shackleton, and G. Cundill, 2014: Barriers to implementing planned community-based
 adaptation in developing countries: a systematic literature review. *Clim. Dev.*, 6, 277–287,
 doi:10.1080/17565529.2014.886995.
- http://www.tandfonline.com/doi/abs/10.1080/17565529.2014.886995 (Accessed October 24, 2018).
- Spratt, S., 2013: Food price volatility and financial speculation. 22 pp.
 https://pdfs.semanticscholar.org/3af2/d8cf9fdc5a15131e1002757a1428d950de49.pdf.
- Springmann, M., and Coauthors, 2016a: Global and regional health effects of future food production
 under climate change: A modelling study. *Lancet*, **387**, 1937–1946, doi:10.1016/S0140 6736(15)01156-3. http://dx.doi.org/10.1016/S0140-6736(15)01156-3.
- H. C. J. Godfray, M. Rayner, and P. Scarborough, 2016b: Analysis and valuation of the health
 and climate change cobenefits of dietary change. *Proc. Natl. Acad. Sci.*, **113**, 4146–4151,
 doi:10.1073/pnas.1523119113. http://www.pnas.org/lookup/doi/10.1073/pnas.1523119113.
- D. Mason-D'Croz, S. Robinson, K. Wiebe, H. C. J. Godfray, M. Rayner, and P. Scarborough,
 2017: Mitigation potential and global health impacts from emissions pricing of food
 commodities. *Nat. Clim. Chang.*, 7, 69–74, doi:10.1038/nclimate3155.
 http://www.nature.com/doifinder/10.1038/nclimate3155.
- 39 —, and Coauthors, 2018a: Options for keeping the food system within environmental limits.
 40 *Nature*, doi:10.1038/s41586-018-0594-0. https://doi.org/10.1038/s41586-018-0594-0.
- 41 —, K. Wiebe, D. Mason-D'Croz, T. B. Sulser, M. Rayner, and P. Scarborough, 2018b: Health and
 42 nutritional aspects of sustainable diet strategies and their association with environmental
 43 impacts: a global modelling analysis with country-level detail. *Lancet. Planet. Heal.*, 2, e451–
 44 e461, doi:10.1016/S2542-5196(18)30206-7. http://www.ncbi.nlm.nih.gov/pubmed/30318102
 45 (Accessed November 5, 2018).
- Srbinovska, M., C. Gavrovski, V. Dimcev, A. Krkoleva, and V. Borozan, 2015: Environmental
 parameters monitoring in precision agriculture using wireless sensor networks. *J. Clean. Prod.*,
 doi:10.1016/j.jclepro.2014.04.036.

- Srinivasa Rao, C., K. A. Gopinath, J. V. N. S. Prasad, Prasannakumar, and A. K. Singh, 2016:
 Climate Resilient Villages for Sustainable Food Security in Tropical India: Concept, Process,
 Technologies, Institutions, and Impacts. *Adv. Agron.*, 140, 101–214,
 doi:10.1016/BS.AGRON.2016.06.003.
- https://www.sciencedirect.com/science/article/pii/S0065211316300797 (Accessed April 17, 2019).
- Stehfest, E., L. Bouwman, D. P. Van Vuuren, M. G. J. Den Elzen, B. Eickhout, and P. Kabat, 2009:
 Climate benefits of changing diet. *Clim. Change*, 95, 83–102, doi:10.1007/s10584-008-9534-6.
- 9 —, and Coauthors, 2019: Key determinants of global land-use futures. *Nat. Commun.*, Accepted.
- 10 Steinfeld, H., 2010: *Livestock in a changing landscape*. Volume 1, Drivers, consequences, and 11 responses. Island Press, 396 pp.
- Stephens, N., L. Di Silvio, I. Dunsford, M. Ellis, A. Glencross, and A. Sexton, 2018: Bringing
 cultured meat to market: Technical, socio-political, and regulatory challenges in cellular
 agriculture. *Trends Food Sci. Technol.*, 78, 155–166, doi:10.1016/J.TIFS.2018.04.010.
 https://www.sciencedirect.com/science/article/pii/S0924224417303400 (Accessed November 4,
 2018).
- Stojanov, R., B. Duží, I. Kelman, D. Němec, and D. Procházka, 2017: Local perceptions of climate
 change impacts and migration patterns in Malé, Maldives. *Geogr. J.*, 183, 370–385,
 doi:10.1111/geoj.12177. http://doi.wiley.com/10.1111/geoj.12177 (Accessed May 8, 2018).
- Strassburg, B. B. N., A. E. Latawiec, L. G. Barioni, C. a. Nobre, V. P. da Silva, J. F. Valentim, M.
 Vianna, and E. D. Assad, 2014: When enough should be enough: Improving the use of current agricultural lands could meet production demands and spare natural habitats in Brazil. *Glob. Environ. Chang.*, 28, 84–97, doi:10.1016/j.gloenvcha.2014.06.001.
- Subash, N., H. Singh, B. Gangwar, G. Baigorria, A. K. Sikka, and R. O. Valdivia, 2015: Integrated
 Climate Change Assessment through Linking Crop Simulation with Economic Modeling—
 Results from the Indo-Gangetic Basin. *Handbook of Climate Change and agroecosystems: The Agricultural Model Intercomparison and Improvement Project Integrated Crop and Economic Assessments, Part 2*, World Scientific, 259–280.
- Subbarao, G. V, and Coauthors, 2009: Evidence for biological nitrification inhibition in Brachiaria
 pastures. *Proc. Natl. Acad. Sci.*, **106**, 17302–17307.
- Sugiura, T., H. Ogawa, N. Fukuda, and T. Moriguchi, 2013: Changes in the taste and textural attributes of apples in response to climate change. *Sci. Rep.*, 3, 2418, doi:10.1038/srep02418. http://www.nature.com/articles/srep02418 (Accessed April 13, 2019).
- Sultan, B., and M. Gaetani, 2016: Agriculture in West Africa in the Twenty-First Century: Climate
 Change and Impacts Scenarios, and Potential for Adaptation. *Front. Plant Sci.*, 7, 1–20,
 doi:10.3389/fpls.2016.01262.
- 37 http://journal.frontiersin.org/Article/10.3389/fpls.2016.01262/abstract.
- Swinburn, B. A., and Coauthors, 2019: The Global Syndemic of Obesity, Undernutrition, and Climate
 Change: The Lancet Commission report. *Lancet (London, England)*, **393**, 791–846,
 doi:10.1016/S0140-6736(18)32822-8. http://www.ncbi.nlm.nih.gov/pubmed/30700377
 (Accessed March 20, 2019).
- Tadasse, G., B. Algieri, M. Kalkuhl, and J. von Braun, 2016: Drivers and Triggers of International
 Food Price Spikes and Volatility. *Food Price Volatility and Its Implications for Food Security and Policy*, Springer International Publishing, Cham, 59–82
 http://link.springer.com/10.1007/978-3-319-28201-5_3 (Accessed December 2, 2017).
- Takakura, J., S. Fujimori, K. Takahashi, and M. Hijioka, Yasuaki and Tomoko Hasegawa and Yasushi
 HondaToshihiko, 2017: Cost of preventing workplace heat-related illness through worker breaks
 and the benefit of climate-change mitigation. *Environ. Res. Lett.*, **12**, 64010.
 http://stacks.iop.org/1748-9326/12/i=6/a=064010.

- Tao, F., and Coauthors, 2014: Responses of wheat growth and yield to climate change in different
 climate zones of China, 1981–2009. *Agric. For. Meteorol.*, 189–190, 91–104,
 doi:10.1016/J.AGRFORMET.2014.01.013.
- https://www.sciencedirect.com/science/article/pii/S0168192314000227?via%3Dihub (Accessed
 April 12, 2019).
- Tariq, M., and Coauthors, 2018: The impact of climate warming and crop management on phenology
 of sunflower-based cropping systems in Punjab, Pakistan. *Agric. For. Meteorol.*, 256–257, 270–
 282, doi:10.1016/J.AGRFORMET.2018.03.015.
- 9 https://www.sciencedirect.com/science/article/pii/S0168192318300984 (Accessed November 4, 2018).
- Taub, D. R., and X. Wang, 2008: Why are nitrogen concentrations in plant tissues lower under
 elevated CO2? A critical examination of the hypotheses. *J. Integr. Plant Biol.*, **50**, 1365–1374,
 doi:10.1111/j.1744-7909.2008.00754.x.
- Taylor, M., 2018: Climate-smart agriculture: what is it good for? J. Peasant Stud., 45, 89–107,
 doi:10.1080/03066150.2017.1312355.
- https://www.tandfonline.com/doi/full/10.1080/03066150.2017.1312355 (Accessed October 31, 2018).
- Tebaldi, C., and D. Lobell, 2018: Estimated impacts of emission reductions on wheat and maize crops. *Clim. Change*, 146, 533–545, doi:10.1007/s10584-015-1537-5.
- Teixeira, E. I., J. De Ruiter, A. Ausseil, A. Daigneault, P. Johnstone, A. Holmes, A. Tait, and F.
 Ewert, 2017: Adapting crop rotations to climate change in regional impact modelling
 assessments. *Sci. Total Environ.*, In press, doi:10.1016/j.scitotenv.2017.10.247.
- Terblanche, J. S., S. Clusella-Trullas, J. A. Deere, and S. L. Chown, 2008: Thermal tolerance in a
 south-east African population of the tsetse fly Glossina pallidipes (Diptera, Glossinidae):
 Implications for forecasting climate change impacts. J. Insect Physiol., 54, 114–127,
 doi:10.1016/J.JINSPHYS.2007.08.007.
- https://www.sciencedirect.com/science/article/pii/S002219100700193X (Accessed March 4, 2019).
- Termeer, C. J. A. M., A. Dewulf, G. R. Biesbroek, C. J. A. M. Termeer, A. Dewulf, and G. R.
 Biesbroek, 2016: Transformational change: governance interventions for climate change
 adaptation from a continuous change perspective. *J. Environ. Plan. Manag.*, 568,
 doi:10.1080/09640568.2016.1168288.
- Termeer, C. J. A. M., A. Dewulf, and G. R. Biesbroek, 2017: Transformational change: governance
 interventions for climate change adaptation from a continuous change perspective. *J. Environ. Plan. Manag.*, 60, 558–576, doi:10.1080/09640568.2016.1168288.
- Tesfaye, K., and Coauthors, 2017: Climate change impacts and potential benefits of heat-tolerant
 maize in South Asia. *Theor. Appl. Climatol.*, **130**, 959–970, doi:10.1007/s00704-016-1931-6.
- The Royal Society, 2018: *Greenhouse gas removal*. 1-136 pp. https://royalsociety.org/ /media/policy/projects/greenhouse-gas-removal/royal-society-greenhouse-gas-removal-report 2018.pdf (Accessed April 13, 2019).
- Theurl, M. C., H. Haberl, K.-H. Erb, and T. Lindenthal, 2014: Contrasted greenhouse gas emissions
 from local versus long-range tomato production. *Agron. Sustain. Dev.*, 34, 593–602,
 doi:10.1007/s13593-013-0171-8. http://link.springer.com/10.1007/s13593-013-0171-8
 (Accessed March 17, 2019).
- Thiel, B., and Coauthors, 2015: Climate Change Adaptation and On-Farm Drainage Management in
 Delta, British Columbia: Current Knowledge and Practices. Final Report for the Delta
 Farmers' Institute, Drainage and Sub-irrigation in Delta, British Columbia Project. 75 pp.
 https://www.bcagclimateaction.ca/wp/wp-content/media/DL09-Delta-Drainage-Sub-irrigationfull.pdf.
 - Subject to Copy-editing

- Thomas, T. N., M. Leander-Griffith, V. Harp, and J. P. Cioffi, 2015: National Preparedness Month —
 September 2015 Influences of Preparedness Knowledge and Beliefs on Household Disaster
 Preparedness. 965-971 pp. https://www.cdc.gov/mmwr/pdf/wk/mm6435.pdf.
- Thompson, B., M. J. Cohen, and J. Meerman, 2012: *The Impact of Climate Change and Bioenergy on Nutrition*. Springer Netherlands, Dordrecht, 103 pp.
 http://www.springerlink.com/index/10.1007/978-94-007-0110-6_1 (Accessed December 8, 2017).
- Thompson, M. S., 2018: Critical perspectives on gender, food and political economy. *Handbook of the political economy of gender*, Edward Elgar Publishing, 470–485.
- Thomson, L. J., S. Macfadyen, and A. A. Hoffmann, 2010: Predicting the effects of climate change on
 natural enemies of agricultural pests. *Biol. Control*, 52, 296–306,
 doi:10.1016/j.biocontrol.2009.01.022.
- Thornton, P. K., J. van de Steeg, A. Notenbaert, and M. Herrero, 2009: The impacts of climate change
 on livestock and livestock systems in developing countries: A review of what we know and what
 we need to know. *Agric. Syst.*, **101**, 113–127, doi:10.1016/J.AGSY.2009.05.002.
 https://www.sciencedirect.com/science/article/pii/S0308521X09000584 (Accessed March 4,
 2019).
- Thornton, P. K., P. J. Ericksen, M. Herrero, and A. J. Challinor, 2014: Climate variability and
 vulnerability to climate change: a review. *Glob. Chang. Biol.*, 20, 3313–3328,
 doi:10.1111/gcb.12581. http://doi.wiley.com/10.1111/gcb.12581 (Accessed March 16, 2019).
- Thu Thuy, P., B. M. Campbell, and S. Garnett, 2009: Lessons for Pro-Poor Payments for
 Environmental Services: An Analysis of Projects in Vietnam. *Asia Pacific J. Public Adm.*, **31**,
 117–133, doi:10.1080/23276665.2009.10779359.
 http://www.tandfonline.com/doi/abs/10.1080/23276665.2009.10779359 (Accessed April 17,
 2019).
- Tigchelaar, M., D. S. Battisti, R. L. Naylor, and D. K. Ray, 2018: Future warming increases
 probability of globally synchronized maize production shocks. *Proc. Natl. Acad. Sci.*, 115, 6644–6649, doi:10.1073/pnas.1718031115.
- 29 http://www.pnas.org/lookup/doi/10.1073/pnas.1718031115.
- 30Tilman, D., and M. Clark, 2014: Global diets link environmental sustainability and human health.31Nature, **515**, 518–522, doi:10.1038/nature13959.32http://www.nature.com/doifinder/10.1038/nature13959.
- 33 —, C. Balzer, J. Hill, and B. L. Befort, 2011: Global food demand and the sustainable
 34 intensification of agriculture. *Proc. Natl. Acad. Sci. U. S. A.*, 108, 20260–20264,
 35 doi:10.1073/pnas.1116437108.
- Tirado, M. C., R. Clarke, L. A. Jaykus, A. McQuatters-Gollop, and J. M. Frank, 2010: Climate change
 and food safety: A review. *Food Res. Int.*, 43, 1745–1765,
 doi:10.1016/J.FOODRES.2010.07.003.
- https://www.sciencedirect.com/science/article/pii/S0963996910002231 (Accessed April 23, 2018).
- Tirado, M. C., and Coauthors, 2013: Climate Change and Nutrition: Creating a Climate for Nutrition
 Security. *Food Nutr. Bull.*, 34, 533–547, doi:10.1177/156482651303400415.
 http://journals.sagepub.com/doi/10.1177/156482651303400415 (Accessed April 7, 2019).
- Tiwari, P. C., and B. Joshi, 2012: Natural and socio-economic factors affecting food security in the
 Himalayas. *Food Secur.*, 4, 195–207.
- Tobarra, M. A., L. A. López, M.-A. Cadarso, N. Gomez, and I. Cazcarro, 2018: Is seasonal
 households' consumption good for the nexus carbon/water footprint? The Spanish fruits and
 vegetables case. *Environ.* Sci. Technol., doi:10.1021/acs.est.8b00221.
 https://doi.org/10.1021/acs.est.8b00221.

- Toensmeier, E., 2016: The carbon farming solution: a global toolkit of perennial crops and
 regenerative agriculture practices for climate change mitigation and food security. 480 pp.
 https://www.chelseagreen.com/product/the-carbon-farming-solution/ (Accessed March 9, 2019).
- Tollefson, J., 2018: Deforestation ticks up in Brazil's savannah: The Cerrado is the most threatened
 biome in Brazil, environmentalists proclaim. *Nature*,. https://www.nature.com/articles/d41586018-05695-9.
- Tontisirin, K., G. Nantel, and L. Bhattacharjee, 2002: Food-based strategies to meet the challenges of
 micronutrient malnutrition in the developing world. *Proc. Nutr. Soc.*, 61, 243–250,
 doi:10.1079/PNS2002155. http://www.ncbi.nlm.nih.gov/pubmed/12133206 (Accessed October
 22, 2018).
- Tripathi, A., and A. K. Mishra, 2017: Knowledge and passive adaptation to climate change: An
 example from Indian farmers. *Clim. Risk Manag.*, 16, 195–207,
 doi:10.1016/J.CRM.2016.11.002.
- https://www.sciencedirect.com/science/article/pii/S2212096316300250 (Accessed April 8, 2019).
- Tripathi, A., D. K. Tripathi, D. K. Chauhan, N. Kumar, and G. S. Singh, 2016: Paradigms of climate
 change impacts on some major food sources of the world: A review on current knowledge and
 future prospects. *Agric. Ecosyst. Environ.*, 216, 356–373, doi:10.1016/j.agee.2015.09.034.
 http://dx.doi.org/10.1016/j.agee.2015.09.034.
- 20Tripoli, M., and J. Schmidhuber, 2018: Emerging Opportunities for the Application of Blockchain in21the Agri-food Industry.Rome and Geneva, 1-40 pp.22http://www.fao.org/3/ca1335en/CA1335EN.pdf (Accessed April 17, 2019).
- Troell, M., and Coauthors, 2014: Does aquaculture add resilience to the global food system? *Proc. Natl.* Acad. Sci., **111**, 13257–13263, doi:10.1073/pnas.1404067111.
 http://www.pnas.org/lookup/doi/10.1073/pnas.1404067111.
- Tsilini, V., S. Papantoniou, D.-D. Kolokotsa, and E.-A. Maria, 2015: Urban gardens as a solution to
 energy poverty and urban heat island. *Sustain. Cities Soc.*, 14, 323–333,
 doi:10.1016/J.SCS.2014.08.006.
- https://www.sciencedirect.com/science/article/pii/S2210670714000924 (Accessed November 5, 2018).
- 31 Tubiello, F. N., 2019: Greenhouse Gas Emissions Due to Agriculture. Elsevier, Inc, p. 10.
- Tubiello, F. N., and Coauthors, 2014: Agriculture, forestry and other land use emissions by sources
 and removals by sinks. *Rome, Italy*.
- Tubiello, F. N., and Coauthors, 2015: The Contribution of Agriculture, Forestry and other Land Use
 activities to Global Warming, 1990-2012. *Glob. Chang. Biol.*, 21, 2655–2660,
 doi:10.1111/gcb.12865. http://doi.wiley.com/10.1111/gcb.12865 (Accessed January 9, 2018).
- 37 Tucker, C., 2018: Using environmental imperatives to reduce meat consumption: perspectives from 38 New Zealand. Kōtuitui New Zeal. J. Soc. Sci. Online, 13, 99–110. 39 doi:10.1080/1177083X.2018.1452763.
- 40 https://www.tandfonline.com/doi/full/10.1080/1177083X.2018.1452763 (Accessed April 5, 2019).
- Tukker, A., R. A. Goldbohm, A. de Koning, M. Verheijden, R. Kleijn, O. Wolf, I. Pérez-Domínguez,
 and J. M. Rueda-Cantuche, 2011: Environmental impacts of changes to healthier diets in
 Europe. *Ecol. Econ.*, **70**, 1776–1788, doi:10.1016/J.ECOLECON.2011.05.001.
- Tulchinsky, T. H., 2010: Micronutrient Deficiency Conditions: Global Health Issues. *Public Health Rev.*, 32, 243–255, doi:10.1007/BF03391600. https://doi.org/10.1007/BF03391600.
- 47Tuomisto, H. L., and M. J. de Mattos, 2011: Environmental Impacts of
*Environ.*Cultured Meat Production.
doi:10.1021/es200130u.48*Environ.Sci.Technol.*,**45**,6117–6123,
doi:10.1021/es200130u.

- 1 http://pubs.acs.org/doi/abs/10.1021/es200130u (Accessed November 4, 2018).
- Tyler, N. J. C., and Coauthors, 2007: Saami reindeer pastoralism under climate change: Applying a
 generalized framework for vulnerability studies to a sub-arctic social-ecological system. *Glob. Environ. Chang.*, **17**, 191–206, doi:10.1016/J.GLOENVCHA.2006.06.001.
 https://www.sciencedirect.com/science/article/abs/pii/S0959378006000550 (Accessed March
 15, 2019).
- Tylianakis, J. M., R. K. Didham, J. Bascompte, and D. A. Wardle, 2008: Global change and species
 interactions in terrestrial ecosystems. *Ecol. Lett.*, **11**, 1351–1363, doi:10.1111/j.14610248.2008.01250.x.
- U.S. Department of State, 2016: Briefing on announcement of new measures to address the drought in
 Ethiopia. https://2009-2017.state.gov/r/pa/prs/ps/2016/03/253954.htm (Accessed March 20,
 2019).
- 13 UNCCD, 2017: Global Land Outlook. Bonn, Germany,.
- 14 UNDP. 2013: Overview of linkages between gender and climate change. 6. https://www.undp.org/content/dam/undp/library/gender/Gender Environment/PB1-AP-15 and Overview-Gender-and-climate-change.pdf (Accessed May 9, 2018). 16
- 17 —, 2016: Climate Information & Early Warning Systems Communications Toolkit UNDP
 18 Programme on Climate Information for Resilient Development in Africa.
- UNFCCC, 2015a: The Paris Agreement. http://unfccc.int/paris_agreement/items/9485.php (Accessed
 December 20, 2017).
- 21 UNFCCC, 2015, 2015b: Paris agreement.
- United Nations, 2015: *Transforming our world: the 2030 Agenda for Sustainable Development*. 41
 pp. https://sustainabledevelopment.un.org/content/documents/21252030 Agenda for Sustainable
 Development web.pdf.
- 25 ----, 2017: Progress towards the Sustainable Devlopment Goals. 27 pp.
 26 http://srsg.violenceagainstchildren.org/sites/default/files/documents/docs/report_secretary_gener
 27 al_progress_agenda2030_2017.pdf.
- 28 United Nations Statistics Division, 2016: SDG indicators global database.
 29 https://unstats.un.org/sdgs/indicators/database/.
- Uraguchi, Z. B., 2010: Food price hikes, food security, and gender equality: assessing the roles and
 vulnerability of women in households of Bangladesh and Ethiopia. *Gend. Dev.*, 18, 491–501,
 doi:10.1080/13552074.2010.521992.
- 33 https://www.tandfonline.com/doi/full/10.1080/13552074.2010.521992 (Accessed May 3, 2018).
- USAID, 2017: *Ecosystem-based Adaptation and Food Security*. Washington, DC, 8 pp.
 https://www.climatelinks.org/sites/default/files/asset/document/2017_USAID_EbA and Food
 Security.pdf (Accessed March 9, 2019).
- 37USDA,2016:AGuidetoSmartSnacksinSchool.16.38https://healthymeals.fns.usda.gov/sites/default/files/uploads/USDASmartSnacks.pdf.
- Valdivia, R. O., and Coauthors, 2015: Representative agricultural pathways and scenarios for regional
 integrated assessment of climate change impacts, vulnerability, and adaptation. *Handbook of Climate Change and Agroecosystems: The Agricultural Model Intercomparison and Improvement Project Integrated Crop and Economic Assessments, Part 1*, World Scientific,
 101–145.
- Valin, H., and Coauthors, 2014: The future of food demand: understanding differences in global
 economic models. *Agric. Econ.*, 45, 51–67, doi:10.1111/agec.12089.
 http://doi.wiley.com/10.1111/agec.12089.
- 47 Vandermeer, J., 1995: The Ecological Basis of Alternative Agriculture. Annu. Rev. Ecol. Syst., 26,

- 1
 201–224,
 doi:10.1146/annurev.es.26.110195.001221.

 2
 http://www.annualreviews.org/doi/10.1146/annurev.es.26.110195.001221 (Accessed March 4, 2019).
- Vandermeer, J., M. van Noordwijk, J. Anderson, C. Ong, and I. Perfecto, 1998: Global change and
 multi-species agroecosystems: Concepts and issues. *Agric. Ecosyst. Environ.*, 67, 1–22,
 doi:10.1016/S0167-8809(97)00150-3.
- https://www.sciencedirect.com/science/article/pii/S0167880997001503 (Accessed April 14, 2019).
- Vandermeersch, T., R. A. F. Alvarenga, P. Ragaert, and J. Dewulf, 2014: Environmental sustainability assessment of food waste valorization options. *Resour. Conserv. Recycl.*, 87, 57–64, doi:10.1016/J.RESCONREC.2014.03.008.
 https://www.sciencedirect.com/science/article/pii/S0921344914000664?via%3Dihub (Accessed March 17, 2019).
- Vanham, D., A. Y. Hoekstra, and G. Bidoglio, 2013: Potential water saving through changes in
 European diets. *Environ. Int.*, 61, 45–56, doi:10.1016/J.ENVINT.2013.09.011.
 https://www.sciencedirect.com/science/article/pii/S0160412013002055 (Accessed March 24, 2019).
- Vanlauwe, B., and Coauthors, 2014: Sustainable intensification and the African smallholder farmer.
 Curr. Opin. Environ. Sustain., 8, 15–22, doi:10.1016/j.cosust.2014.06.001.
- Vasanth, M., and Coauthors, 2016: Methodological approach for the collection and simultaneous
 estimation of greenhouse gases emission from aquaculture ponds. *Environ. Monit. Assess.*, 188,
 671, doi:10.1007/s10661-016-5646-z. http://link.springer.com/10.1007/s10661-016-5646-z
 (Accessed April 23, 2018).
- Vasconcelos, A. C. F., M. Bonatti, S. L. Schlindwein, L. R. D'Agostini, L. R. Homem, and R. Nelson,
 25 2013: Landraces as an adaptation strategy to climate change for smallholders in Santa Catarina,
 Southern Brazil. *Land use policy*, 34, 250–254, doi:10.1016/J.LANDUSEPOL.2013.03.017.
- Vaughan, M., D. Backhouse, and E. M. Del Ponte, 2016: Climate change impacts on the ecology of
 Fusarium graminearum species complex and susceptibility of wheat to Fusarium head blight: a
 review. *World Mycotoxin J.*, 9, 685–700, doi:10.3920/wmj2016.2053.
- Vaughan, N. E., and C. Gough, 2016: Expert assessment concludes negative emissions scenarios may
 not deliver. *Environ. Res. Lett.*, 11, 95003, doi:10.1088/1748-9326/11/9/095003.
- 32 —, ____, S. Mander, E. W. Littleton, A. Welfle, D. E. H. J. Gernaat, and D. P. van Vuuren, 2018:
 33 Evaluating the use of biomass energy with carbon capture and storage in low emission scenarios.
 34 *Environ. Res. Lett.*, 13, 44014.
- Vellakkal, S., J. Fledderjohann, S. Basu, S. Agrawal, S. Ebrahim, O. Campbell, P. Doyle, and D.
 Stuckler, 2015: Food Price Spikes Are Associated with Increased Malnutrition among Children
 in Andhra Pradesh, India. J. Nutr., 145, 1942–1949, doi:10.3945/jn.115.211250.
 http://www.ncbi.nlm.nih.gov/pubmed/26136589 (Accessed November 3, 2018).
- Vermeulen, S. J., and Coauthors, 2012: Options for support to agriculture and food security under
 climate change. *Environ. Sci. Policy*, **15**, 136–144, doi:10.1016/j.envsci.2011.09.003.
 http://dx.doi.org/10.1016/j.envsci.2011.09.003.
- Vermeulen, S. J., and Coauthors, 2013: Addressing uncertainty in adaptation planning for agriculture.
 Proc. Natl. Acad. Sci., **110**, 8357 LP-8362, doi:10.1073/pnas.1219441110. http://www.pnas.org/content/110/21/8357.abstract.
- 45 —, D. Dinesh, S. M. Howden, L. Cramer, and P. K. Thornton, 2018: Transformation in Practice: A
 46 Review of Empirical Cases of Transformational Adaptation in Agriculture Under Climate
 47 Change . *Front. Sustain. Food Syst.* , 2, 65.
 48 https://www.frontiersin.org/article/10.3389/fsufs.2018.00065.

Vetter, S. H., and Coauthors, 2017: Greenhouse gas emissions from agricultural food production to
 supply Indian diets: Implications for climate change mitigation. *Agric. Ecosyst. Environ.*, 237, 234–241, doi:10.1016/j.agee.2016.12.024.

Vieux, F., L.-G. Soler, D. Touazi, and N. Darmon, 2013: High nutritional quality is not associated
with low greenhouse gas emissions in self-selected diets of French adults. *Am. J. Clin. Nutr.*, 97, 569–583, doi:10.3945/ajcn.112.035105.

- 7 —, M. Perignon, R. Gazan, and N. Darmon, 2018: Dietary changes needed to improve diet
 8 sustainability: are they similar across Europe? *Eur. J. Clin. Nutr.*, 72, 951–960,
 9 doi:10.1038/s41430-017-0080-z.
- Vignola, R., C. A. Harvey, P. Bautista-Solis, J. Avelino, B. Rapidel, C. Donatti, and R. Martinez,
 2015: Ecosystem-based adaptation for smallholder farmers: Definitions, opportunities and
 constraints. *Agric. Ecosyst. Environ.*, **211**, 126–132, doi:10.1016/J.AGEE.2015.05.013.
 https://www.sciencedirect.com/science/article/pii/S0167880915002157 (Accessed March 21,
 2019).
- Vincent, K., and T. Cull, 2014: Using Indicators to Assess Climate Change Vulnerabilities: Are There
 Lessons to Learn for Emerging Loss and Damage Debates? *Geogr. Compass*, 8, 1–12,
 doi:10.1111/gec3.12105. http://doi.wiley.com/10.1111/gec3.12105 (Accessed May 31, 2018).
- Virto, I., P. Barré, A. Burlot, and C. Chenu, 2011: Carbon input differences as the main factor
 explaining the variability in soil organic C storage in no-tilled compared to inversion tilled
 agrosystems. *Biogeochemistry*, 108, 17–26, doi:10.1007/s10533-011-9600-4.
- Vranken, L., T. Avermaete, D. Petalios, and E. Mathijs, 2014: Curbing global meat consumption:
 Emerging evidence of a second nutrition transition. *Environ. Sci. Policy*, **39**, 95–106,
 doi:10.1016/J.ENVSCI.2014.02.009.
- van Vuuren, D. P., and Coauthors, 2014: A new scenario framework for Climate Change Research:
 Scenario matrix architecture. *Clim. Change*, 122, 373–386, doi:10.1007/s10584-013-0906-1.
- 26 —, and Coauthors, 2017: Energy, land-use and greenhouse gas emissions trajectories under a green
 27 growth paradigm. *Glob. Environ. Chang.*, 42, 237–250, doi:10.1016/j.gloenvcha.2016.05.008.
 28 http://dx.doi.org/10.1016/j.gloenvcha.2016.05.008.
- 29 —, and Coauthors, 2018: Alternative pathways to the 1.5 °C target reduce the need for negative
 30 emission technologies. *Nat. Clim. Chang.*, 1–7, doi:10.1038/s41558-018-0119-8.
- Waha, K., C. Müller, A. Bondeau, J. P. Dietrich, P. Kurukulasuriya, J. Heinke, and H. Lotze-Campen,
 2013: Adaptation to climate change through the choice of cropping system and sowing date in
 sub-Saharan Africa. *Glob. Environ. Chang.*, 23, 130–143, doi:10.1016/j.gloenvcha.2012.11.001.
- Waha, K., and Coauthors, 2017: Climate change impacts in the Middle East and Northern Africa
 (MENA) region and their implications for vulnerable population groups. *Reg. Environ. Chang.*, **17**, 1623–1638, doi:10.1007/s10113-017-1144-2.
 https://link.springer.com/content/pdf/10.1007%2Fs10113-017-1144-2.pdf (Accessed February
 27, 2019).
- Wakeland, W., S. Cholette, and K. Venkat, 2012: Green Technologies in Food Production and Processing. 211–236, doi:10.1007/978-1-4614-1587-9.
- Waldner, F., S. Fritz, A. Di Gregorio, and P. Defourny, 2015: Mapping priorities to focus cropland
 mapping activities: Fitness assessment of existing global, regional and national cropland maps.
 Remote Sens., 7, 7959–7986, doi:10.3390/rs70607959.
- Waldron, A., D. Garrity, Y. Malhi, C. Girardin, D. C. Miller, and N. Seddon, 2017: Agroforestry Can
 Enhance Food Security While Meeting Other Sustainable Development Goals. *Trop. Conserv. Sci.*, 10, 194008291772066, doi:10.1177/1940082917720667.
- 47Walther, G.-R., and Coauthors, 2009: Alien species in a warmer world: risks and opportunities.48*TrendsEcol.Evol.*,**24**,686–693,doi:10.1016/j.tree.2009.06.008.

- 1 http://www.ncbi.nlm.nih.gov/pubmed/19712994 (Accessed October 29, 2018).
- Wang, C. Y., H. W. Huang, C. P. Hsu, and B. B. Yang, 2016: Recent Advances in Food Processing
 Using High Hydrostatic Pressure Technology. *Crit. Rev. Food Sci. Nutr.*, 56, 527–540,
 doi:10.1080/10408398.2012.745479.
- Wang, P., Z. Zhang, X. Song, Y. Chen, X. Wei, P. Shi, and F. Tao, 2014: Temperature variations and
 rice yields in China: Historical contributions and future trends. *Clim. Change*, 124, 777–789,
 doi:10.1007/s10584-014-1136-x.
- Waongo, M., P. Laux, and H. Kunstmann, 2015: Adaptation to climate change: The impacts of optimized planting dates on attainable maize yields under rainfed conditions in Burkina Faso. *Agric. For. Meteorol.*, **205**, 23–39, doi:10.1016/j.agrformet.2015.02.006.
 http://dx.doi.org/10.1016/j.agrformet.2015.02.006.
- Ward, F. A., S. A. Amer, and F. Ziaee, 2013: Water allocation rules in Afghanistan for improved food
 security. *Food Secur.*, 5, 35–53.
- Warner, B. P., C. Kuzdas, M. G. Yglesias, and D. L. Childers, 2015: Limits to adaptation to
 interacting global change risks among smallholder rice farmers in Northwest Costa Rica. *Glob. Environ. Chang.*, doi:10.1016/j.gloenvcha.2014.11.002.
- Warner, K., C. Ehrhart, A. de Sherbinin, S. Adamo, and T. Chai-Onn, 2009: In search of shelter.
 Mapp. Eff. Clim. Chang. Hum. Migr. Displac. Bonn CARE,.
- 19 —, T. Afifi, K. Henry, T. Rawe, C. Smith, and A. De Sherbinin, 2012: Where the rain falls:
 20 Climate change, food and livelihood security, and migration. *Glob. Policy Rep. Where Rain* 21 *Falls Proj. Bonn CARE Fr. UNU-EHS*,.
- Warren, R., J. Price, E. Graham, N. Forstenhaeusler, and J. VanDerWal, 2018: The projected effect on
 insects, vertebrates, and plants of limiting global warming to 1.5°C rather than 2°C. Science (80 .)., 360, 791 LP-795. http://science.sciencemag.org/content/360/6390/791.abstract.
- Waryszak, P., T. I. Lenz, M. R. Leishman, and P. O. Downey, 2018: Herbicide effectiveness in
 controlling invasive plants under elevated CO2: Sufficient evidence to rethink weeds
 management. *J. Environ. Manage.*, 226, 400–407, doi:10.1016/J.JENVMAN.2018.08.050.
 https://www.sciencedirect.com/science/article/pii/S0301479718309216 (Accessed March 4, 2019).
- Watanabe, M., H. Shiogama, Y. Imada, M. Mori, M. Ishii, and M. Kimoto, 2013: Event Attribution of
 the August 2010 Russian Heat Wave. SOLA, 9, 65–68.
- Wattnem, T., 2016: Seed laws, certification and standardization: outlawing informal seed systems in
 the Global South. *J. Peasant Stud.*, 43, 850–867, doi:10.1080/03066150.2015.1130702.
- Watts, N., and Coauthors, 2018: The Lancet Countdown on health and climate change: from 25 years
 of inaction to a global transformation for public health. *Lancet*, **391**, 581–630,
 doi:https://doi.org/10.1016/S0140-6736(17)32464-9.
- 37 http://www.sciencedirect.com/science/article/pii/S0140673617324649.
- Weber, C. L., and H. S. Matthews, 2008: Food-Miles and the Relative Climate Impacts of Food
 Choices in the United States. *Environ. Sci. Technol.*, 42, 3508–3513, doi:10.1021/es702969f.
 http://pubs.acs.org/doi/abs/10.1021/es702969f (Accessed May 31, 2018).
- 41 WEF/McKinsey & Company, 2018: Innovation with a Purpose: The role of technology innovation in 42 accelerating food systems transformation. Geneva, Switzerland, 42 pp. 43 http://www3.weforum.org/docs/WEF Innovation with a Purpose VF-reduced.pdf (Accessed 44 May 18, 2018).
- Wegren, S. K., 2011: Food Security and Russia's 2010 Drought. *Eurasian Geogr. Econ.*, 52, 140–
 doi:10.2747/1539-7216.52.1.140. http://www.tandfonline.com/doi/abs/10.2747/1539 7216.52.1.140.

- Weiss, F., and A. Leip, 2012: Greenhouse gas emissions from the EU livestock sector: A life cycle
 assessment carried out with the CAPRI model. *Agric. Ecosyst. Environ.*, 149, 124–134,
 doi:10.1016/J.AGEE.2011.12.015.
- https://www.sciencedirect.com/science/article/pii/S0167880911004415 (Accessed May 25, 2018).
- Wellesley, L., C. Happer, and A. Froggatt, 2015: Chatham House Report Changing Climate,
 Changing Diets Pathways to Lower Meat Consumption. www.chathamhouse.org (Accessed
 April 24, 2019).
- 9 —, F. Preston, J. Lehne, and R. Bailey, 2017: Chokepoints in global food trade: Assessing the risk.
 10 *Res. Transp. Bus. Manag.*, 25, 15–28, doi:10.1016/J.RTBM.2017.07.007.
 11 https://www.sciencedirect.com/science/article/pii/S2210539517300172 (Accessed January 8, 2018).
- Welton, G., 2011: The impact of Russia's 2010 grain export ban. Oxfam Policy Pract. Agric. Food L.,
 11, 76–107.
- Werrell, C. E., F. Femia, and T. Sternberg, 2015: Did We See It Coming?: State Fragility, Climate
 Vulnerability, and the Uprisings in Syria and Egypt. SAIS Rev. Int. Aff., 35, 29–46,
 doi:10.1353/sais.2015.0002.
- https://muse.jhu.edu/content/crossref/journals/sais_review/v035/35.1.werrell.html (Accessed
 May 22, 2018).
- 20Westendorf, M. L., 2000: Food Waste as Animal Feed: an Introduction. Food Waste to Animal Feed,21IowaStateUniversityPress,Ames,Iowa,USA,3–1622http://doi.wiley.com/10.1002/9780470290217.ch1 (Accessed April 17, 2019).
- Westhoek, H., and Coauthors, 2014a: Food choices, health and environment: Effects of cutting
 Europe's meat and dairy intake. *Glob. Environ. Chang.*, 26, 196–205,
 doi:10.1016/j.gloenvcha.2014.02.004.
- http://www.sciencedirect.com/science/article/pii/S0959378014000338 (Accessed January 11, 2018).
- 28 —, and Coauthors, 2014b: Food choices, health and environment: Effects of cutting Europe's meat
 29 and dairy intake. *Glob. Environ. Chang.*, 26, 196–205, doi:10.1016/j.gloenvcha.2014.02.004.
 30 http://linkinghub.elsevier.com/retrieve/pii/S0959378014000338.
- Wezel, A., G. Soboksa, S. McClelland, F. Delespesse, and A. Boissau, 2015: The blurred boundaries
 of ecological, sustainable, and agroecological intensification: a review. *Agron. Sustain. Dev.*, 35,
 1283–1295, doi:10.1007/s13593-015-0333-y. http://link.springer.com/10.1007/s13593-0150333-y (Accessed March 3, 2019).
- WFP, 2017: At the root of Exodus: Food security, conflict and international migration. 1-74 pp.
 http://documents.wfp.org/stellent/groups/public/documents/communications/wfp291884.pdf?_g
 a=2.235970817.1207453463.1495448038-536181563.1495448038%0Awww.wfp.org/at-the root-of-exodus.
- 39 —, 2018: Climate action | World Food Programme. http://www1.wfp.org/climate-action (Accessed
 40 November 4, 2018).
- Whitfield, A., S. Bergmann, and J. Lazarchick, 2015: *Iron Deficiency Anemia Diagnosed in Female Teenagers*. https://www.jscimedcentral.com/FamilyMedicine/familymedicine-2-1058.pdf
 (Accessed October 8, 2018).
- 44 WHO, 2015: Obesity and overweight. *World Heal. Organ.*, 1–5. 45 http://www.who.int/mediacentre/factsheets/fs311/en/.
- Wiebe, K., and Coauthors, 2015: Climate change impacts on agriculture in 2050 under a range of
 plausible socioeconomic and emissions scenarios. *Environ. Res. Lett.*, 10, 85010,
 doi:10.1088/1748-9326/10/8/085010. http://stacks.iop.org/17489326/10/i=8/a=085010?key=crossref.acb559d1aa179071d5d2466fd63ceb3b.

- Wilhelm, J., and R. Smith, 2018: Ecosystem services and land sparing potential of urban and periurban agriculture: A review. *Renew. Agric. Food Syst.*, 33, 481–494.
- Willett, W., and Coauthors, 2019: Food in the Anthropocene: the EAT-Lancet Commission on healthy
 diets from sustainable food systems. *Lancet (London, England)*, **393**, 447–492,
 doi:10.1016/S0140-6736(18)31788-4. http://www.ncbi.nlm.nih.gov/pubmed/30660336
 (Accessed March 4, 2019).
- Williams, J., and P. J. Crutzen, 2010: Nitrous oxide from aquaculture. *Nat. Geosci.*, 3, 143–143, doi:10.1038/ngeo804. http://www.nature.com/articles/ngeo804 (Accessed April 23, 2018).
- Wirsenius, S., F. Hedenus, and K. Mohlin, 2011: Greenhouse gas taxes on animal food products:
 rationale, tax scheme and climate mitigation effects. *Clim. Change*, 108, 159–184, doi:10.1007/s10584-010-9971-x.
- Wittman, H., 2011: Food sovereignty: a new rights framework for food and nature? *Environ. Soc.*, 2, 87–105.
- Wolff, S., E. A. Schrammeijer, C. J. E. Schulp, and P. H. Verburg, 2018: Meeting global land
 restoration and protection targets: What would the world look like in 2050? *Glob. Environ. Chang.*, **52**, 259–272, doi:10.1016/J.GLOENVCHA.2018.08.002.
 https://www.sciencedirect.com/science/article/abs/pii/S0959378017311718 (Accessed March
 11, 2019).
- Wollenberg, E., and Coauthors, 2016: Reducing emissions from agriculture to meet the 2 °C target.
 Glob. Chang. Biol., 22, 1–6, doi:10.1111/gcb.13340.
- Wood, S. A., D. Tirfessa, and F. Baudron, 2018: Soil organic matter underlies crop nutritional quality
 and productivity in smallholder agriculture. *Agric. Ecosyst. Environ.*, 266, 100–108, doi:10.1016/j.agee.2018.07.025.
- 24 https://linkinghub.elsevier.com/retrieve/pii/S0167880918303025.
- Woolf, D., J. E. Amonette, F. A. Street-Perrott, J. Lehmann, and S. Joseph, 2010: Sustainable biochar
 to mitigate global climate change. *Nat. Commun.*, 1, 1–9, doi:10.1038/ncomms1053.
 http://www.nature.com/doifinder/10.1038/ncomms1053 (Accessed April 25, 2019).
- World Bank, 2015: The cost of the gender gap in agricultural productivity in Malawi, Tanzania, and
 Uganda. 1–42. http://documents.worldbank.org/curated/en/847131467987832287/The-cost-of the-gender-gap-in-agricultural-productivity-in-Malawi-Tanzania-and-Uganda (Accessed
 November 4, 2018).
- 32 —, 2019: Agriculture, forestry, and fishing, value added (% of GDP) | Data.
 33 https://data.worldbank.org/indicator/nv.agr.totl.zs?year_high_desc=true (Accessed April 15, 2019).
- Yan, Y. W., Y. C. Wang, C. C. Feng, P. H. M. Wan, and K. T. T. Chang, 2017: Potential
 distributional changes of invasive crop pest species associated with global climate change. *Appl. Geogr.*, 82, 83–92, doi:10.1016/j.apgeog.2017.03.011.
- Yang, P., Q. He, J. Huang, and C. Tong, 2015: Fluxes of greenhouse gases at two different aquaculture ponds in the coastal zone of southeastern China. *Atmos. Environ.*, 115, 269–277, doi:10.1016/J.ATMOSENV.2015.05.067.
 https://www.soincodirect.com/science/article/pii/\$1352231015301382 (Accessed April 23)
- 41 https://www.sciencedirect.com/science/article/pii/S1352231015301382 (Accessed April 23, 2018).
- Yao, Z., L. Zhang, S. Tang, X. Li, and T. Hao, 2017: The basic characteristics and spatial patterns of
 global cultivated land change since the 1980s. J. Geogr. Sci., 27, 771–785, doi:10.1007/s11442017-1405-5. http://link.springer.com/10.1007/s11442-017-1405-5 (Accessed September 18,
 2018).
- Yeh, E. T., Y. Nyima, K. A. Hopping, and J. A. Klein, 2014: Tibetan Pastoralists' Vulnerability to
 Climate Change: A Political Ecology Analysis of Snowstorm Coping Capacity. *Hum. Ecol.*, 42,

- 1 61–74, doi:10.1007/s10745-013-9625-5. http://link.springer.com/10.1007/s10745-013-9625-5 2 (Accessed March 15, 2019).
- Yu, Y. Q., W. Zhang, and Y. Huang, 2014: Impact assessment of climate change, carbon dioxide
 fertilization and constant growing season on rice yields in China. *Clim. Change*, 124, 763–775,
 doi:10.1007/s10584-014-1129-9.
- van Zanten, H. H. E, and Coauthors, 2018: Defining the planets land boundary for sustainable
 livestock consumption. *Glob. Chang. Biol. Press*,.
- Zech, K. M., and U. A. Schneider, 2019: Carbon leakage and limited efficiency of greenhouse gas taxes on food products. *J. Clean. Prod.*, 213, 99–103, doi:10.1016/J.JCLEPRO.2018.12.139.
- Zhang, G., and Coauthors, 2017: Spatiotemporal patterns of paddy rice croplands in China and India
 from 2000 to 2015. *Sci. Total Environ.*, **579**, 82–92, doi:10.1016/j.scitotenv.2016.10.223.
- Zhao, C., S. Piao, Y. Huang, X. Wang, P. Ciais, M. Huang, Z. Zeng, and S. Peng, 2016: Field
 warming experiments shed light on the wheat yield response to temperature in China. *Nat. Commun.*, 7, 13530, doi:10.1038/ncomms13530. http://www.nature.com/articles/ncomms13530
 (Accessed March 7, 2019).
- 16 -, and Coauthors, 2017a: Temperature increase reduces global yields of major crops in four 17 estimates. Sci. independent Proc. Natl. Acad. U. S. *A*.. 114. 9326-9331. doi:10.1073/pnas.1701762114. http://www.ncbi.nlm.nih.gov/pubmed/28811375 18 (Accessed October 1, 2018). 19
- Zhao, Z. Q., Z. H. Bai, W. Winiwarter, G. Kiesewetter, C. Heyes, and L. Ma, 2017b: Mitigating
 ammonia emission from agriculture reduces PM2.5 pollution in the Hai River Basin in China.
 Sci. Total Environ., 609, 1152–1160, doi:10.1016/j.scitotenv.2017.07.240.
- Zhu, C., and Coauthors, 2018: Carbon dioxide (CO2) levels this century will alter the protein,
 micronutrients, and vitamin content of rice grains with potential health consequences for the
 poorest rice-dependent countries. Sci. Adv., 4.
 http://advances.sciencemag.org/content/4/5/eaaq1012.abstract.
- Zhu, X., R. Clements, J. Haggar, A. Quezada, and J. Torres, 2011: *Technologies for Climate Change Adaptation Agriculture Sector*. 1-219 pp.
- Zia, A., and C. H. Wagner, 2015: Mainstreaming Early Warning Systems in Development and
 Planning Processes: Multilevel Implementation of Sendai Framework in Indus and Sahel. *Int. J. Disaster Risk Sci.*, 6, 189–199, doi:10.1007/s13753-015-0048-3.
- Zilberman, D., L. Lipper, N. McCarthy, and B. Gordon, 2018: Innovation in Response to Climate
 Change. *Climate Smart Agriculture*, Management and Policy, FAO, 49–74
 http://link.springer.com/10.1007/978-3-319-61194-5_4.
- Zimmermann, A., H. Webber, G. Zhao, F. Ewert, J. Kros, J. Wolf, W. Britz, and W. De Vries, 2017:
 Climate change impacts on crop yields, land use and environment in response to crop sowing
 dates and thermal time requirements. *Agric. Syst.*, **157**, 81–92, doi:10.1016/j.agsy.2017.07.007.
- Ziska, L., and Coauthors, 2018: Climate Change, Carbon Dioxide, and Pest Biology, Managing the
 Future: Coffee as a Case Study. *Agronomy*, 8, 152, doi:10.3390/agronomy8080152.
 http://www.mdpi.com/2073-4395/8/8/152 (Accessed March 4, 2019).
- Ziska, L. H., and Coauthors, 2016: Rising atmospheric CO 2 is reducing the protein concentration of a
 floral pollen source essential for North American bees. *Proc. R. Soc. B Biol. Sci.*, 283,
 20160414, doi:10.1098/rspb.2016.0414.
 http://rspb.royalsocietypublishing.org/lookup/doi/10.1098/rspb.2016.0414 (Accessed March 4,
 2019).
- Zomer, R. J., H. Neufeldt, J. Xu, A. Ahrends, D. Bossio, A. Trabucco, M. Van Noordwijk, and M.
 Wang, 2016: Global Tree Cover and Biomass Carbon on Agricultural Land: The contribution of agroforestry to global and national carbon budgets. *Sci. Rep.*, 6, 29987.

- 1 -----, D. A. Bossio, R. Sommer, and L. V Verchot, 2017: Global sequestration potential of increased 2 organic carbon in cropland soils. Sci. Rep., 7, 15554.
- 3 zu Ermgassen, E. K. H. J., B. Phalan, R. E. Green, and A. Balmford, 2016: Reducing the land use of EU pork production: where there's swill, there's a way. Food Policy, 58, 35-48, 4 5 doi:10.1016/J.FOODPOL.2015.11.001.
- https://www.sciencedirect.com/science/article/pii/S0306919215001256?via%3Dihub (Accessed 6 7 April 17, 2019).
- 8 Zubair, L., and Coauthors, 2015: Climate Change Impacts on Rice Farming Systems in Northwestern 9 Sri Lanka. Handbook of Climate Change and agroecosystems: The Agricultural Model Intercomparison and Improvement Project Integrated Crop and Economic Assessments, Part 2, 10 315-352.
- 11
- 12

13