1 Chapter 7: Risk management and decision making in relation to

2 sustainable development

3

- 4 Coordinating Lead Authors: Margot Hurlbert (Canada), Jagdish Krishnaswamy (India)
- 5 Lead Authors: Edouard Davin (France/Switzerland), Francis X. Johnson (Sweden), Carlos Fernando
- 6 Mena (Ecuador), John Morton (United Kingdom), Soojeong Myeong (Republic of Korea), David Viner
- 7 (United Kingdom), Koko Warner (United States of America), Anita Wreford (New Zealand), Sumaya
- 8 Zakieldeen (Sudan), Zinta Zommers (Latvia)
- 9 Contributing Authors: Rob Bailis (United States of America), Brigitte Baptiste (Colombia), Kerry
- Bowman (Canada), Edward Byers (Austria/Brazil), Katherine Calvin (United States of America), Rocio
- Diaz-Chavez (Mexico), Jason Evans (Australia), Amber Fletcher (Canada), James Ford (United
- 12 Kingdom), Sean Patrick Grant (United States of America), Darshini Mahadevia (India), Yousef
- Manialawy (Canada), Pam McElwee (United States of America), Minal Pathak (India), Julian Quan
- 14 (United Kingdom), Balaji Rajagopalan (United States of America), Alan Renwick (New Zealand),
- Jorge E. Rodríguez-Morales (Peru), Charlotte Streck (Germany), Wim Thiery (Belgium), Alan Warner
- 16 (Barbados)
- 17 **Review Editors**: Regina Rodrigues (Brazil), B.L. Turner II (United States of America)
- 18 **Chapter Scientist**: Thobekile Zikhali (Zimbabwe)
- 19 **Date of Draft**: 28/04/2019

Table of Contents

2	Chapter 7:	Risk management and decision making in relation to sustainable development	1
3	7.1. Exe	ecutive summary	4
4	7.2. Int	roduction and Relation to Other Chapters	9
5	7.2.1.	Findings of Previous IPCC Assessments and Reports	9
6	7.2.2.	Treatment of Key Terms in the Chapter	10
7	7.2.3.	Roadmap to the chapter	11
8	7.3. Cli	mate-related risks for land-based human systems and ecosystems	11
9	7.3.1.	Assessing Risk	12
10	7.3.2.	Risks to land systems arising from climate change	12
11	7.3.3.	Risks arising from responses to climate change.	19
12	7.3.4.	Risks arising from Hazard, Exposure, and Vulnerability	22
13 14	7.4. Cor 27	nsequences of climate – land change for human well-being and sustainable deve	lopment
15	7.4.1.	What is at stake for food security?	27
16	7.4.2.	Risks to where and how people live: Livelihood systems and migration	27
17	7.4.3.	Risks to humans from disrupted ecosystems and species	28
18	7.4.4.	Risks to Communities and Infrastructure	29
19	Cross-chap	oter Box 10: Economic dimensions of climate change and land	30
20	7.5. Pol	icy Instruments for Land and Climate	33
21	7.5.1.	Multi-level Policy Instruments	34
22	7.5.2.	Policies for Food Security and Social Protection	58
23	7.5.3.	Policies Responding to Climate Related Extremes	61
24	7.5.4.	Policies Responding to GHG fluxes	64
25 26	7.5.5. (LDN)	Policies Responding to Desertification and Degradation – Land Degradation N 69	eutrality
27	7.5.6.	Policies Responding to Land Degradation	71
28	7.5.7.	Economic and financial instruments for adaptation, mitigation, and land	78
29	7.5.8.	Enabling effective policy instruments – Policy Portfolio Coherence	81
30	7.5.9.	Barriers to Implementing Policy Responses.	83
31 32	•	pter Box 11: Gender in inclusive approaches to climate change, land, and susent	
33	7.6. Dec	cision-making for Climate Change and Land	90
34	7.6.1.	Formal and Informal decision-making	90
35	7.6.2.	Decision Making, Timing, Risk, and Uncertainty	92
36	7.6.3.	Best practices of decision making toward sustainable land management	95
37	7.6.4.	Adaptive management	96

1	7.6.5.	Performance indicators	98
2	7.6.6.	Maximising Synergies and Minimising Trade-offs	99
3	7.7. Go	vernance: Governing the land-climate interface	114
4	7.7.1.	Institutions Building Adaptive and Mitigative Capacity	114
5 6	7.7.2.	Integration - Levels, Modes, and Scale of Governance for Sustainable Dev 115	^r elopment
7	Cross-Cha	apter Box 12: Traditional biomass use: land, climate and development implication	ns119
8	7.7.3.	Adaptive Climate Governance Responding to Uncertainty	122
9	7.7.4.	Partic ipation	127
10	Cross-Cha	apter Box 13: Indigenous and Local Knowledge in the IPCC Special Reports	127
11	7.7.5.	Land Tenure	131
12	7.7.6.	Institutional dimensions of adaptive governance	137
13	7.7.7.	Inclusive Governance for Sustainable Development	138
14	7.8. Ke	y uncertainties and knowledge gaps	139
15	Frequently A	asked Questions	140
16	References		142
17	Supplementa	ry Material	252
18			

7.1. Executive summary

Increases in global mean surface temperature are projected to result in continued permafrost degradation and coastal degradation (high confidence), increased wildfire, decreased crop yields in low latitudes, decreased food stability, decreased water availability, vegetation loss (medium confidence), decreased access to food and increased soil erosion (low confidence). There is high agreement and high evidence that increases in global mean temperature will result in continued increase in global vegetation loss, coastal degradation, as well as decreased crop yields in low latitudes, decreased food stability, decreased access to food and nutrition, and medium confidence in continued permafrost degradation and water scarcity in drylands. Impacts are already observed across all components (high confidence). Some processes may experience irreversible impacts at lower levels of warming than others. There are high risks from permafrost degradation, and wildfire, coastal degradation, stability of food systems at 1.5°C while high risks from soil erosion, vegetation loss and changes in nutrition only occur at higher temperature thresholds due to increased possibility for adaptation (medium confidence). {7.3.2.1, 7.3.2.2, 7.3.2.3; 7.3.2.4; 7.3.2.5; 7.3.2.6; 7.3.2.7; Figure 7.1}

These changes result in compound risks to food systems, human and ecosystem health, livelihoods, the viability of infrastructure, and the value of land (high confidence). The experience and dynamics of risk change over time as a result of both human and natural processes (high confidence). There is high confidence that climate and land changes pose increased risks at certain periods of life (i.e. to the very young and ageing populations) as well as sustained risk to those living in poverty. Responses options may also increase risks. For example, domestic efforts to insulate populations from food price spikes associated with climatic stressors in the mid-2000s inadequately shielded from food insecurity and poverty, and worsened poverty globally. {7.3.1, 7.3.2, 7.4, Table 7.1}

There is significant regional heterogeneity in risks: tropical regions, including Sub-Saharan Africa, Southeast Asia and Central and South America are particularly vulnerable to decreases in crop yield (high confidence). Yield of crops in higher latitudes may initially benefit from warming as well as well from higher CO₂ concentrations. But temperate zones, including the Mediterranean, North Africa, the Gobi desert, Korea and western United States are susceptible to disruptions from increased drought frequency and intensity, dust storms and fires (high confidence). {7.3.2}

Risks related to land degradation, desertification and food security increase with temperature and can reverse development gains in some socio-economic development pathways (high confidence). SSP1 reduces the vulnerability and exposure of human and natural systems and thus limits risks resulting from desertification, land degradation and food insecurity compared to SSP3 (high confidence). SSP1 is characterized by low population growth, reduced inequalities, land use regulation, low meat consumption, increased trade and few barriers to adaptation or mitigation. SSP3 has the opposite characteristics. Under SSP1, only a small fraction of the dryland population (around 3% at 3°C for the year 2050) will be exposed and vulnerable to water stress. However under SSP3, already around 20% of dryland populations (for the year 2050) will be exposed and vulnerable to water stress by 1.5°C and 24% by 3°C. Similarly under SSP1, at 1.5°C, 2 million people are expected to be exposed and vulnerable to crop yield change. Over 20 million are exposed and vulnerable to crop yield change in SSP3, increasing to 854 million people at 3°C (low confidence). Livelihoods deteriorate as a result of these impacts, livelihood migration is accelerated, and strife and conflict is worsened (medium confidence). {Cross-Chapter Box 9 in Chapter 6, 7.3.2, 7.4.2, Table 7.1, Figure 7.2}

 Land-based adaptation and mitigation responses pose risks associated with the effectiveness and potential adverse side-effects of measures chosen (*high confidence*). Adverse side-effects on food security, ecosystem services and water security increase with the scale of bioenergy and bioenergy with

carbon capture and storage (BECCS) deployment. In a SSP1 future, bioenergy and BECCS deployment up to 6 Mkm² is compatible with sustainability constraints, whereas risks are already high in a SSP3 future for this scale of deployment. {7.3.3}

There is high confidence that policies addressing vicious cycles of poverty, land degradation and greenhouse gas emissions in a holistic manner can achieve climate resilient sustainable development. Choice and implementation of policy instruments determine future climate and land pathways (medium confidence). Sustainable development pathways (described in SSP1) supported by effective regulation of land use to reduce environmental trade-offs, reduced reliance on traditional biomass, low growth in consumption and limited meat diets, moderate international trade with connected regional markets, and effective GHG mitigation instruments) can result in lower food prices, fewer people affected by floods and other climatic disruptions, and increases in forested land (high agreement, limited evidence) (SSP1). A policy pathway with limited regulation of land use, low technology development, resource intensive consumption, constrained trade, and ineffective GHG mitigation instruments can result in food price increases, and significant loss of forest (high agreement, limited evidence) (SSP3). {3.8.5,7.3.2,7.4.4,7.6.5,7.6.6, Table 7.1, Cross-Chapter Box 12: Traditional Biomass, in this chapter}

Delaying deep mitigation in other sectors and shifting the burden to the land sector, increases the risk associated with adverse effects on food security and ecosystem services(high confidence). The consequences are an increased pressure on land with higher risk of mitigation failure and of temperature overshoot and a transfer of the burden of mitigation and unabated climate change to future generations. Prioritising early decarbonisation with minimal reliance on carbon dioxide removal (CDR) decreases the risk of mitigation failure (high confidence). {2.6, 6.3, 6.5, 7.3.1, 7.3.2, 7.3.3, 7.6.6, 7.6.7, Cross-Chapter Box 9 in Chapter 6, 7.6.6}

Trade-offs can occur between using land for climate mitigation or sustainable development goal (SDG) 7 (affordable clean energy) with biodiversity, food, ground-water and riverine ecosystem services (medium confidence). There is medium confidence that trade-offs currently do not figure into climate policies and decision making. Small hydro power installations (especially in clusters) can impact downstream river ecological connectivity for fish (high agreement, medium evidence). Large scale solar farms and wind turbine installations can impact endangered species and disrupt habitat connectivity (medium agreement, medium evidence). Conversion of rivers for transportation can disrupt fisheries and endangered species (through dredging and traffic) (medium agreement, low evidence). {7.6.6}

The full mitigation potential assessed in this report will only be realised if agricultural emissions are included in mainstream climate policy (high agreement, high evidence). Carbon markets are theoretically more cost-effective than taxation but challenging to implement in the land-sector (high confidence) Carbon pricing (through carbon markets or carbon taxes) has the potential to be an effective mechanism to reduce GHG emissions, although it remains relatively untested in agriculture and food systems. Equity considerations can be balanced by a mix of both market and non-market mechanisms (medium evidence, medium agreement). Emissions leakage could be reduced by multi-lateral action (high agreement, medium evidence). {7.5.6, 7.6.5, 7.6.6, Cross Chapter Box 9 in Chapter 6}

A suite of coherent climate and land policies advances the goal of the Paris Agreement and the land-related SDG targets on poverty, hunger, health, sustainable cities and communities, responsible consumption and production, and life on land. There is high confidence that acting early will avert or minimise risks, reduce losses and generate returns on investment. The economic costs of action on sustainable land management, mitigation, and adaptation are less than the

consequences of inaction for humans and ecosystems (*medium confidence*). Policy portfolios that make ecological restoration more attractive, people more resilient - expanding financial inclusion, flexible carbon credits, disaster risk and health insurance, social protection and adaptive safety nets, contingent finance and reserve funds, and universal access to early warning systems – could save USD 100 billion a year, if implemented globally. {7.4.1, 7.5.7, 7.5.8, 7.6.6, Cross-chapter box 10: Economic Dimensions, in this chapter}

Coordination of policy instruments across scales, levels, and sectors advances co-benefits, manages land and climate risks, advances food security, and addresses equity concerns (*medium confidence*). Flood resilience policies are mutually reinforcing and include flood zone mapping, financial incentives to move, and building restrictions, and insurance. Sustainability certification, technology transfer, land use standards and secure land tenure schemes, integrated with early action and preparedness, advance response options. Sustainable land management improves with investment in agricultural research, environmental farm practices, agri-environmental payments, financial support for sustainable agricultural water infrastructure (including dugouts), agriculture emission trading, and elimination of agricultural subsidies (*medium confidence*). Drought resilience policies (including drought preparedness planning, early warning and monitoring, improving water use efficiency), synergistically improve agricultural producer livelihoods and foster sustainable land management. {3.8.5, Cross-Chapter Box 5 in Chapter 3, 7.5.3, 7.5.6, 7.6.6, 7.5.8, 7.6.6, 7.7.3}

Technology transfer in land use sectors offers new opportunities for adaptation, mitigation, international cooperation, R&D collaboration, and local engagement (*medium confidence*). International cooperation to modernise the traditional biomass sector will free up both land and labour for more productive uses. Technology transfer can assist the measurement and accounting of emission reductions by developing countries. {7.5.4, 7.5.6}

Measuring progress towards goals is important in decision-making and adaptive governance to create common understanding and advance policy effectiveness (high agreement, medium evidence). Measurable indicators, selected with the participation of people and supporting data collection, are useful for climate policy development and decision-making. Indicators include the SDGs, nationally determined contributions (NDCs), land degradation neutrality (LDN) core indicators, carbon stock measurement, measurement and monitoring for REDD+, metrics for measuring biodiversity and ecosystem services, and governance capacity. {7.6.5, 7.6.7, 7.7.4, 7.7.6}

The complex spatial, cultural and temporal dynamics of risk and uncertainty in relation to land and climate interactions and food security, require a flexible, adaptive, iterative approach to assessing risks, revising decisions and policy instruments (high confidence). Adaptive, iterative decision making moves beyond standard economic appraisal techniques to new methods such as dynamic adaptation pathways with risks identified by trigger points through indicators. Scenarios can provide valuable information at all planning stages in relation to land, climate and food; adaptive management addresses uncertainty in scenario planning with pathway choices made and reassessed to respond to new information and data as it becomes available. {3.8.5, 7.5.4, 7.6.2, 7.6.3, 7.6.4, 7.6.7, 7.7.1, 7.7.3}

Indigenous and local knowledge (ILK) can play a key role in understanding climate processes and impacts, adaptation to climate change, sustainable land management across different ecosystems, and enhancement of food security (high confidence). ILK is context-specific, collective, informally transmitted, and multi-functional, and can encompass factual information about the environment and guidance on management of resources and related rights and social behaviour. ILK can be used in decision-making at various scales and levels, and exchange of experiences with adaptation and

mitigation that include ILK is both a requirement and an entry strategy for participatory climate communication and action. Opportunities exist for integration of ILK with scientific knowledge. {7.5.1, 7.5.5, 7.5.6, 7.7.4, Cross-Chapter Box 13: in this chapter}

Participation of people in land and climate decision making and policy formation allows for transparent effective solutions and the implementation of response options that advance synergies, reduce trade-offs in sustainable land management (high confidence), and overcomes barriers to adaptation and mitigation (high confidence). Improvements to sustainable land management are achieved by: (1) engaging people in citizen science by mediating and facilitating landscape conservation planning, policy choice, and early warning systems (medium confidence); (2) involving people in identifying problems (including species decline, habitat loss, land use change in agriculture, food production and forestry), selection of indicators, collection of climate data, land modelling, agricultural innovation opportunities. When social learning is combined with collective action, transformative change can occur addressing tenure issues and changing land use practices (medium confidence). Meaningful participation overcomes barriers by opening up policy and science surrounding climate and land decisions to inclusive discussion that promotes alternatives. {3.8.5, 7.5.1, 7.5.9; 7.6.1, 7.6.4, 7.6.5, 7.6.7, 7.7.4, 7.7.6}

Empowering women can bolster synergies among household food security and sustainable land management (high confidence). This can be achieved with policy instruments that account for gender differences. The overwhelming presence of women in many land based activities including agriculture provides opportunities to mainstream gender policies, overcome gender barriers, enhance gender equality, and increase sustainable land management and food security high confidence). Policies that address barriers include gender qualifying criteria and gender appropriate delivery, including access to financing, information, technology, government transfers, training, and extension may be built into existing women's programs, structures (civil society groups) including collective micro enterprise (medium confidence). {Cross-Chapter Box 11 in this chapter}

The significant social and political changes required for sustainable land use, reductions in demand and land-based mitigation efforts associated with climate stabilisation require a wide range of governance mechanisms. The expansion and diversification of land use and biomass systems and markets requires hybrid governance: public-private partnerships, transnational, polycentric, and state governance to insure opportunities are maximised, trade-offs are managed equitably and negative impacts are minimised (medium confidence). {7.5.6, 7.7.2, 7.7.3, Cross-Chapter Box 7 in Chapter 6}

Land tenure systems have implications for both adaptation and mitigation, which need to be understood within specific socio-economic and legal contexts, and may themselves be impacted by climate change and climate action (limited evidence, high agreement). Land policy (in a diversity of forms beyond focus on freehold title) can provide routes to land security and facilitate or constrain climate action, across cropping, rangeland, forest, fresh-water ecosystems and other systems. Large-scale land acquisitions are an important context for the relations between tenure security and climate change, but their their scale, nature and implications are imperfectly understood. There is medium confidence that land titling and recognition programs, particularly those that authorize and respect indigenous and communal tenure, can lead to improved management of forests, including for carbon storage. Strong public coordination (government and public administration) can integrate land policy with national policies on adaptation and reduce sensitivities to climate change. {7.7.2; 7.7.3; 7.7.4, 7.7.5}

Significant gaps in knowledge exist when it comes to understanding the effectiveness of policy instruments and institutions related to land use management, forestry, agriculture and bioenergy.

Interdisciplinary research is needed on the impacts of policies and measures in	land sectors

Knowledge gaps are due in part to the highly contextual and local nature of land and climate measures and the long time periods needed to evaluate land use change in its socio-economic frame, as compared to technological investments in energy or industry that are somewhat more comparable. Significant investment is needed in monitoring, evaluation and assessment of policy impacts across different sectors and levels. $\{7.8\}$

7 8

2

4

5

7.2. Introduction and Relation to Other Chapters

- Land is integral to human habitation and livelihoods, providing food and resources, and also serves as a source of identity and cultural meaning. However, the combined impacts of climate change, desertification, land degradation and food insecurity pose obstacles to resilient development and the achievement of the Sustainable Development Goals (SDGs). This chapter reviews and assesses literature on risk and uncertainty surrounding land and climate change, policy instruments and decision-making addressing those risks and uncertainty, and governance practices that advance response options with co-benefits identified in Chapter 6, lessen the socio-economic impacts of climate change and
- with co-benefits identified in Chapter 6, lessen the socio-economic impacts reduce trade-offs, and advance sustainable land management.

10

11

1

7.2.1. Findings of Previous IPCC Assessments and Reports

- 12 This chapter builds on earlier assessments contained in several chapters of the IPCC Fifth Assessment
- Report (the contributions of both Working Groups II and III), the IPCC Special Report on Managing
- 14 the Risks of Extreme Events and Disasters to Advance Climate Change Adaptation (SREX)(IPCC
- 15 2012), and the IPCC Special Report on Global Warming of 1.5°C (SR15). (IPCC 2018a) The findings
- most relevant to decision-making on and governance of responses to land-climate challenges are set out
- 17 in Box 7.1.

18 19

20

41

Box 7.1 Relevant Findings of Recent IPCC Reports

Climate change and sustainable development pathways

- 21 "Climate change poses a moderate threat to current sustainable development and a severe threat to
- future sustainable development" (Denton et al. 2014, p. 1104; Fleurbaey et al. 2014).
- 23 Significant transformations may be required for climate-resilient pathways (Denton et al. 2014; Jones
- 24 et al. 2014).
- 25 The design of climate policy is influenced by: (1) differing ways that individuals and organisations
- perceive risks and uncertainties; (2) the consideration of a diverse array of risks and uncertainties as
- well as human and social responses which may be difficult to measure, are of low probability but which
- would have a significant impact if they occurred (Kunreuther et al. 2014; Fleurbaey et al. 2014; Kolstad
- 29 et al. 2014).
- 30 Building climate resilient pathways requires iterative, continually evolving and complementary
- processes at all levels of government (Denton et al. 2014; Kunreuther et al. 2014; Kolstad et al. 2014;
- 32 | Somanthan et al. 2014; Lavell et al. 2012).
- 33 Important aspects of climate resilient policies include local level institutions, decentralisation,
- participatory governance, iterative learning, integration of local knowledge, and reduction of inequality
- 35 (Dasgupta et al. 2014; Lavell et al. 2012; Cutter et al. 2012b; O' Brien et al. 2012; Roy et al. 2018).
- 36 Climate action and sustainable development are linked: adaptation has co-benefts for sustainable
- development while "sustainable development supports, and often enables, the fundamental societal and
- 38 systems transitions and transformations that help limit global warming" (IPCC 2018b, p. 24).
- Redistributive policies that shield the poor and vulnerable can resolve trade-offs between mitigation
- 40 objectives and the hunger, poverty and energy access SDGs.

Land and rural livelihoods

- 42 Policies and institutions relating to land, including land tenure, can contribute to the vulnerability of
- 43 rural people, and constrain adaptation. Climate policies, such as encouraging cultivation of biofuels, or
- payments under REDD+, will have significant secondary impacts, both positive and negative, in some
- 45 rural areas (Dasgupta et al. 2014).

1 "Sustainable land management is an effective disaster risk reduction tool" (Cutter et al. 2012a, p. 293).

Risk and risk management

- 3 A variety of emergent risks not previously assessed or recognised, can be identified by taking into
- 4 account: a) the "interactions of climate change impacts on one sector with changes in exposure and
- 5 vulnerability, as well as adaptation and mitigation actions", and; b) "indirect, trans-boundary, and long-
- 6 distance impacts of climate change" including price spikes, migration, conflict and the unforeseen
- 7 impacts of mitigation measures (Oppenheimer et al. 2014, p. 1042)
- 8 "Under any plausible scenario for mitigation and adaptation, some degree of risk from residual damages
- 9 is unavoidable" (Oppenheimer et al. 2014, p. 1045).

Decision-making

2

10

20

- 11 "Risk management provides a useful framework for most climate change decision-making. Iterative
- 12 risk management is most suitable in situations characterised by large uncertainties, long time frames,
- 13 the potential for learning over time, and the influence of both climate as well as other socioeconomic
- 14 and biophysical changes" (Jones et al. 2014: 198).
- 15 "Decision support is situated at the intersection of data provision, expert knowledge, and human
- decision making at a range of scales from the individual to the organisation and institution" (Jones et
- 17 al. 2014: 198).
- 18 "Scenarios are a key tool for addressing uncertainty", either through problem exploration or solution
- 19 exploration (Jones et al. 2014: 198).

Governance

- 21 There is no single approach to adaptation planning and both top-down and bottom-up approaches are
- widely recognised. "Institutional dimensions in adaptation governance play a key role in promoting the
- transition from planning to implementation of adaptation" (Mimura et al. 2014: 871). Adaptation is also
- 24 essential at all scales, including adaptation by local governments, businesses, communities, and
- 25 individuals (Denton et al. 2014, p. 1104).
- 26 "Strengthened multi-level governance, institutional capacity, policy instruments, technological
- 27 innovation and transfer and mobilisation of finance, and changes in human behaviour and lifestyles are
- enabling conditions that enhance the feasibility of mitigation and adaptation options for 1.5°C -
- consistent systems transitions" (IPCC 2018b, p. 20).
- 30 Governance is key for vulnerability and exposure represented by institutionalised rule systems and
- 31 habitualised behaviour and norms that govern society and guide actors and, "it is essential to improve
- knowledge on how to promote adaptive governance within the framework of risk assessment and risk
- management" (Cardona 2012: 90).

34

3536

7.2.2. Treatment of Key Terms in the Chapter

- While the term risk continues to be subject to a growing number of definitions in different disciplines
- and sectors, this chapter takes as a starting point the definition used in the IPCC Special Report on
- 38 Global Warming of 1.5°C (SR15) (IPCC 2018a), which reflects definitions used by both Working
- 39 Group II and Working Group III in the Fifth Assessment Report (AR5): "The potential for adverse
- 40 consequences where something of value is at stake and where the occurrence and degree of an outcome
- 41 is uncertain" (Allwood et al. 2014; Oppenheimer et al. 2014). The SR15 definition further specifies: "In
- the context of the assessment of climate impacts, the term risk is often used to refer to the potential for
- adverse consequences of a climate-related hazard, or of adaptation or mitigation responses to such a
- hazard, on lives, livelihoods, health and wellbeing, ecosystems and species, economic, social and
- cultural assets, services (including ecosystem services), and infrastructure". In SR1.5, as in the IPCC
- 46 Special Report on Managing the Risks of Extreme Events and Disasters to Advance Climate Change

- Adaptation (SREX) and AR5 WGII, risk is conceptualised as resulting from the interaction of 1
- 2 vulnerability (of the affected system), its exposure over time (to a hazard), as well as the (climate-
- 3 related) impact and the likelihood of its occurrence (AR5 2014; IPCC 2018a, 2012). In the context of
- 4 SRCCL, risk must also be seen as including risks to the implementation of responses to land-climate
- 5 challenges from economic, political and governance factors. Climate and land risks must be seen in
- relation to human values and objectives (Denton et al. 2014). Risk is closely associated with concepts 6
- 7 of vulnerability and resilience, which are themselves subject to differing definitions across different
- 8 knowledge communities.
- 9 Risks examined in this chapter arise from more than one of the major land-climate-society challenges
- (desertification, land degradation, and food insecurity), or partly stem from mitigation or adaptation 10
- 11 actions, or cascade across different sectors or geographical locations. They could thus be seen as
- examples of emergent risks (Oppenheimer et al. 2014, p. 1052): "aris[ing] from the interaction of 12
- 13 phenomena in a complex system". Stranded assets in the coal sector due to proliferation of renewable
- 14 energy and government response could be examples of emergent risks (Saluja, N and Singh 2018;
- Marcacci 2018). Additionally, the absence of an explicit goal for conserving fresh-water ecosystems 15
- 16 and ecosystem services in SDGs (in contrast to a goal (Life Under Water) that is exclusively for marine
- 17 biodiversity) is related to its trade-offs with energy and irrigation goals thus posing a substantive risk
- (Nilsson et al. 2016b; Vörösmarty et al. 2010). 18
- 19 Governance is not previously well defined in IPCC reports, but is used here to include all of the
- 20 processes, structures, rules and traditions that govern, which may be undertaken by actors including
- 21 governments, markets, organisations, or families (Bevir 2011), with particular reference to the multitude
- 22 of actors operating in respect of land and climate interactions. Such definitions of governance allows
- for it to be decoupled from the more familiar concept of government and studied in the context of 23
- 24 complex human-environment relations and environmental and resource regimes (Young 2017a).
- 25 Governance involves the interactions among formal and informal institutions through which people
- 26 articulate their interests, exercise their legal rights, meet their legal obligations, and mediate their
- differences (Plummer and Baird 2013). 27

29

30

31 32

33 34

35 36

37

38

39

40 41

7.2.3. Roadmap to the chapter

This chapter firstly discusses risks and their drivers, at various scales, in relation to land-climate challenges, including risks associated with responses to climate change (Section 7.3). consequences of the principal risks in economic and human terms, and associated concepts such as tipping points and windows of opportunity for response are then described (Section 7.4). Policy responses at different scales to different land-climate risks, and barriers to implementation, are described in Section 7.5, followed by assessment of approaches to decision-making on land-climate challenges (Section 7.6), and questions of the governance of the land-climate interface (Section 7.7).

Key uncertainties and knowledge gaps are identified (Section 7.8).

Climate-related risks for land-based human systems and 7.3. ecosystems

This section examines risks that climate change pose to selected land-based human systems and ecosystems, and then further explores how social and economic choices, as well as responses to climate change, will exacerbate or lessen risks. Risk is the potential for adverse consequences for human or ecological systems, recognising the diversity of values and objectives associated with such systems.

- 42 43 The interacting processes of climate change, land change, and unprecedented social and technological
- 44 change, pose significant risk to climate resilient sustainable development. The pace, intensity, and scale
- of these sizeable risks affect the central issues in sustainable development: access to ecosystem services 45
- and resources essential to sustain people in given locations, how and where people live and work, and 46
- 47 the means to safeguard human wellbeing against disruptions (Warner et al. 2019). In the context of

climate change, adverse consequences can arise from the potential *impacts of* climate change as well as human *responses to* climate change. Relevant adverse consequences include those on lives, livelihoods, health and wellbeing, economic, social and cultural assets and investments, infrastructure, services (including ecosystem services), ecosystems and species (see Glossary). Risks result from dynamic interactions between climate-related hazards with the exposure and vulnerability of the affected human or ecological system to the hazards. Hazards, exposure and vulnerability may change over time and space as a result of socio-economic changes and human decision-making (*risk management*). Numerous uncertainties exist in the scientific understanding of risk (See Chapter 1.3.2).

7.3.1. Assessing Risk

This chapter applies and further improves methods used in previous IPCC reports including AR5 and the Special Report on Global Warming of 1.5° (SR15) to assess risks. Evidence is drawn from published studies, which include observations of impacts from human-induced climate change and model projections for future climate change. Such projections are based on IAMs, ESMs, regional climate models and global or regional impact models examining the impact of climate change on various indicators (see Cross-Chapter Box 1: Scenarios, in Chapter 1). Results of laboratory and field experiments that examine impacts of specific changes were also included in the review. Risks under differed future socio-economic conditions were assessed using recent publications based on Shared Socio-economic pathways (SSPs). SSPs provide storylines about future socio-economic development and can be combined with RCPs (Riahi et al. 2017)(see Cross-Chapter Box 9: Illustrative climate and land pathways, in Chapter 6). Risk arising from land-based mitigation and adaptation choices is assessed using studies examining the adverse side-effects of such responses (7.3.3).

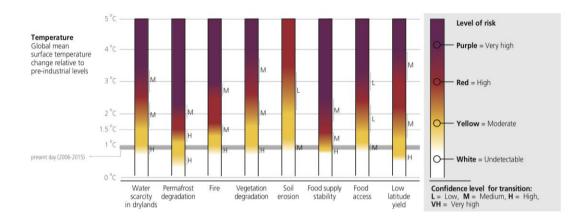
Burning embers figures introduced in the IPCC Third Assessment Report through to the Fifth Assessment Report, and the SR15, were developed for this report to illustrate risks at different temperature thresholds. Key components involved in desertification, land degradation and food security were identified based on discussions with authors in Chapter 3 –5. The final list of burning embers in Figure 7.1 is not intended to be fully comprehensive, but represents processes for which sufficient literature exists to make expert judgements. Literature used in the burning embers assessment is summarised in table(s) in supplementary material. Following an approach articulated in O'Neill et al. (2017), expert judgements were then made to assess thresholds of risk (O'Neill et al. 2017a). To further strengthen replicability of the method, a predefined protocol based on a modified Delphi process was followed (Mukherjee et al. 2015). This included two separate anonymous rating rounds, feedback in between rounds and a group discussion to achieve consensus.

Burning embers provide ranges of a given variable (typically global mean near-surface air temperature) for which risks transitions from one risk category to the next. Four categories are considered: undetectable, moderate, high and very high. Moderate risk indicates that impacts are detectable and attributable to climate-related factors. High risk indicates widespread impacts on larger number or proportion of population/ area but with the potential to adapt or recover. Very high risk indicates severe and possibly irreversible impacts with limited ability of societies and ecosystems to adapt to them. Transitions between risk categories were assigned confidence levels based on the amount, and quality, of academic literature supporting judgements: L= Low, M = Medium, and H = High. Further details of the procedure is provided in supplementary material.

7.3.2. Risks to land systems arising from climate change

At current levels of global mean surface temperature (GMST) increase, impacts are already detectable across numerous land-related systems (*high confidence*) (see chapters 2, 3,4, 6). There is *high confidence* that unabated future climate change will result in continued changes to processes involved in desertification, land degradation and food security, including: water scarcity in drylands, soil erosion, coastal degradation, vegetation loss, fire, permafrost thaw as well as access, stability, utilisation and physical availability of food (Figure 7.1). These changes will increase risks to food systems, the health

of humans and ecosystems, livelihoods, the value of land, infrastructure and communities (7.4). Details of the risks, and their transitions, are described in the following subsections.



4 5 6

7

8

9

10

11

12

13 14

15

Figure 7.1: Risks to selected lands ystem elements as a function of global mean surface temperature increase since pre-industrial times. Impacts on human and ecological systems include: 1) economic loss and declines in livelihoods and ecosystem services from water scarcity in drylands, 2) damage to natural and built environment from permafrost thaw related ground instability, 3) damage to infrastructure, altered land cover, accelerated erosion and increased air pollution from fires, 4) vegetation loss and shifts in vegetation structure, 5) economic loss and declines in livelihoods and ecosystem services from reduced land productivity due to soil erosion, 6) increased disruption of food supply (stability), 7) increased disruption of food access and 8) changes to crop yield and food availability in low-latitude regions. Risks are global (3,4,5,6,7) and specific to certain regions (1,2,8). Selected components are illustrative and not intended to be fully comprehensive of factors influencing food security, land degradation and desertification. The supporting literature is provided in Supplementary Material.

20

21

22

23 24

25

26

27

28

29

30

31 32

33

34

35

36 37

7.3.2.1. Crop yield in low latitudes

There is *high confidence* that climate change has resulted in decreases in yield (of wheat, rice, maize, soy) and reduced food availability in low-latitude regions (IPCC, 2018, 5.2.2). Countries in low-latitude regions are particularly vulnerable because the livelihoods of high proportions of the population are dependent on agricultural production. Even moderate temperature increases (1°C to 2°C) have negative vield impacts for major cereals, because the climate of many tropical agricultural regions is already quite close to the high temperature thresholds for suitable production of these cereal (Rosenzweig et al. 2014). Thus, by 1.5°C GMT, or between approximately 1.6°C and approximately 2.6°C of local warming, risks to yields may already transition to high in West Africa, Southeast Asia and Central and South America (Faye et al. 2018) (medium confidence). For further information see 5.3.2.1. By contrast, higher latitudes may initially benefit from warming as well as well higher CO₂ concentrations (IPCC 2018a). Wheat yield losses are expected to be lower for the United States ($-5.5 \pm 4.4\%$ per degree Celsius) and France ($-6.0 \pm 4.2\%$ per degree Celsius) compared to India ($-9.1 \pm 5.4\%$ per degree Celsius) (Zhao et al. 2017). Very high risks to low latitude yields may occur between 3°C and 4°C (medium confidence). At these temperatures, catastrophic reductions in crop yields may occur, of up to 60% in low latitudes (Rosenzweig et al. 2014)(5.2.2, 5.2.3). Some studies report significant population displacement from the tropics related to systemic livelihood disruption in agriculture systems (Tittonell 2014; Montaña et al. 2016; Huber-Sannwald et al. 2012; Wise et al. 2016; Tanner et al. 2015; Mohapatra 2013). However, at higher temperatures of warming, all regions of the world face risks of declining yields as a result of extreme weather events and reduced heat tolerance of maize, rice, wheat and soy (Zhao et al. 2017; IPCC 2018a).

39 40 41

2

3

4

5

6

7

8

9

10 11

12

13

14

15

16 17

18

19

20

21

22

23

24

2526

27

28

29

30

31

32

33

34

35

36

7.3.2.2. Stability of and access to food supplies

Stability of food supply is expected to decrease as the magnitude and frequency of extreme events increase, disrupting food chains in all areas of the world (Wheeler and Von Braun 2013; Coates 2013; Puma et al. 2015; Deryng et al. 2014; Harvey et al. 2014b; Iizumi et al. 2013; Seaman et al. 2014)(medium evidence, high agreement)(5.3.2, 5.3.3, 5.6.2, 5.7.1). While international trade in food is assumed to be a key response for alleviating hunger, historical data and economic models suggest that international trade does not adequately redistribute food globally to offset yield declines or other food shortages when weather extremes reduce crop yields occur (Schmitz et al. 2012; Chatzopoulos et al. 2019; Marchand et al. 2016; Gilbert 2010; Wellesley et al. 2017) (medium confidence). When droughts, heat waves, floods or other extremes destroy crops, evidence has shown key producing countries have constrained exports contributing to price spikes and social tension in importing countries which reduces access to food (von Uexkull et al. 2016; Gleick 2014; Maystadt and Ecker 2014; Kelley et al. 2015; Church et al. 2017; Götz et al. 2013; Puma et al. 2015; Willenbockel 2012; Headey 2011; Distefano et al. 2018; Brooks 2014)(medium evidence, medium agreement). There is little understanding of how food system shocks cascade through a modern interconnected economy. Reliance on global markets may reduce some risks, but the on-going globalisation of food trade networks exposes the world food system to new impacts that have not been seen in the past (5.1.2, 5.2.1, 5.5.2.5, 5.6.5. 5.7.1). The global food system is vulnerable to systemic disruptions and increasingly interconnected inter-country food dependencies and changes in frequency and severity of extreme weather events may complicate future responses(Puma et al. 2015; Jones and Hiller 2017).

Impacts of climate change are already detectable on food supply and access as price and trade reactions have occurred in response to heat waves, droughts and other extreme events (Noble et al. 2014; O'Neill et al. 2017b)(high evidence, high agreement). The impact of climate change on food stability is underexplored (Schleussner et al. 2016; James et al. 2017). However, some literature assesses that by about 2035, daily maximum temperatures will exceed the 90th percentile of historical (1961–1990) temperatures on 25-30% of days (O'Neill et al. 2017b)(ref 35, Figs 11-17) with negative shocks to food stability and world food prices. O'Neill et al. (2017b) remark that in the future, return periods for precipitation events globally (land only) will reduce from one-in-20-year (historical) to about once-in-14-year or less by 2046–2065 in many areas of the world. Domestic efforts to insulate populations from food price spikes associated with climatic stressors in the mid-2000s have been shown to inadequately shield from poverty, and worsen poverty globally (Diffenbaugh et al. 2012; Meyfroidt et al. 2013; Hertel et al. 2010). The transition to high risk is estimated to occur around 1.4°C, possibly by 2035, due to changes in temperature and heavy precipitation events (medium confidence) (O'Neill et al. 2017b; Fritsche et al. 2017a; Harvey et al. 2014b). Very high risk may occur by 2.4°C (medium confidence) and 4°C of warming is considered catastrophic (IPCC 2018c; Noble et al. 2014) for food stability and access because a combination of extreme events, compounding political and social factors, and shocks to crop yields can heavily constrain options to ensure food security in import-reliant countries.

373839

40

41

42

43

44 45

46

47

7.3.2.3. Soil Erosion

Soil erosion increases risks of economic loss and declines in livelihoods due to reduced land productivity. In the EU, on-site costs of soil erosion by wind has been reported at an average of 55 USD per hectare annually, but up to USD 450 per hectare for sugar beet and oilseed rape (Middleton et al. 2017)). Farmers in the Dapo watershed in Ethiopia lose about USD 220 per hectare of maize due to loss of nitrogen through soil erosion (Erkossa et al. 2015). Soil erosion not only increases crop loss but has been shown to have negative household feeding, with older farmers most vulnerable to losses from erosion (Ighodaro et al. 2016). Erosion also results in increased risks to human health, through air pollution from aerosols (Middleton et al. 2017), and brings risks of reduced ecosystem services including supporting services related to soil formation.

At current levels of warming, changes in erosion are already detected in many regions. Attribution to climate change is challenging as there are other powerful drivers of erosion (e.g., land use), limited global-scale studies (Li and Fang 2016a; Vanmaercke et al. 2016a) and the absence of formal detection and attribution studies (4.3.3). However, studies have found an increase in short-duration and intensity precipitation, due to anthropogenic climate change, which is a causative factor for soil erosion (Lenderink and van Meijgaard 2008; Li and Fang 2016b). High risks of erosion may occur between 2° and 3.5° (*low confidence*) as continued increases in intense precipitation is projected at these temperature thresholds (Fischer and Knutti 2015) in many regions. Warming also reduces soil organic matter, diminishing resistance against erosion. There is *low confidence* concerning the temperature threshold at which risks become very high again due to large regional differences and limited global-scale studies (Li and Fang 2016b; Vanmaercke et al. 2016b) (4.5).

7.3.2.4. Dryland water scarcity

Water scarcity in drylands contributes to changes in desertification and hazards such as dust storms, increasing risks of economic loss, declines in livelihoods of communities and negative health effects (*high confidence*) (3.2.3). For further information specific to costs and impacts of water scarcity and droughts is detailed in Cross-Chapter Box 5: Case study on policy response to drought, in Chapter 3.

The IPCC AR5 report and the SR15 concluded that there is *low confidence* in the direction of drought trends since 1950 at the global scale. While these reports did not assess water scarcity with a specific focus on drylands, they indicated that there is *high confidence* in observed drought increases in some regions of the world, including in the Mediterranean and West Africa (IPCC AR5) and that there is *medium confidence* that anthropogenic climate change has contributed to increased drying in the Mediterranean region (including southern Europe, northern Africa and the Near East) and that this tendency will continue to increase under higher levels of global warming (IPCC 2018d). Some parts of the drylands have experienced decreasing precipitation over recent decades (IPCC AR5; Chapter 3, 3.3), consistent with the fact that climate change is implicated in desertification trends in some regions (3.3.2). Dust storms, linked to changes in precipitation and vegetation, appear to be occurring with greater frequency in some deserts and their margins (Goudie 2014) (3.4.1). There is therefore *high confidence* that the transition from undetectable to moderate risk associated with water scarcity in drylands occurred in recent decades in the range 0.7°C to 1°C (Fig. 7.1).

Between 1.5°C and 2.5°C, the risk level is expected to increase from moderate to high (*medium confidence*). Globally, at 2°C an additional 8% of the world population (of population in 2000) will be exposed to new of aggravated water scarcity (IPCC 2018d). However, at 2°C, the annual warming over drylands will reach 3.2°C –4.0°C, implying about 44% more warming over drylands than humid lands (Huang et al. 2017), thus potentially aggravating water scarcity issues through increased evaporative demand. (Byers et al. 2018a) estimate that 3–22% of the drylands population (range depending on socioeconomic conditions) will be exposed and vulnerable to water stress. The Mediterranean, North Africa and the Levant will be particularly vulnerable to water shortages and expansion of desert terrain and vegetation is predicted to occur in the Mediterranean biome, an unparalleled change in the last 10,000 years (*medium confidence*) (IPCC 2018d). At 2.5°C–3.5°C risks are expected to become very high with migration from some drylands resulting as the only adaptation option (*medium confidence*). Scarcity of water for irrigation is expected to increase, in particular in Mediterranean regions, with limited possibilities for adaptation (Haddeland et al. 2014).

7.3.2.5. Vegetation degradation

There are clear links between climate change and vegetation cover changes, tree mortality, forest diseases, insect outbreaks, forest fires, forest productivity and net ecosystem biome production (Allen et al. 2010; Bentz et al. 2010; Anderegg et al. 2013; Hember et al. 2017; Song et al. 2018; Sturrock et al. 2011). Forest dieback, often a result of drought and temperature changes, not only produces risks to forest ecosystems but also to people with livelihoods dependent on forests. A 50 year study of temperate forest, dominated by beech (*Fagus sylvatica* L.), documented a 33% decline in basel area and 70% decline in juvenile tree species, possibly as a result of interacting pressures of drought, overgrazing and

pathogens (Martin et al. 2015). There is *high confidence* that such dieback impacts ecosystem properties and services including soil microbial community structure (Gazol et al. 2018). Forest managers and users have reported negative emotional impacts from forest dieback such as pessimism about losses, hopelessness, and fear (Oakes et al. 2016). Practices and policies such as forest classification systems, projection of growth, yield and models for timber supply are already being affected by climate change (Sturrock et al. 2011).

While risks to ecosystems and livelihoods from vegetation degradation are already detectable at current levels of GMT increase, risk are expected to reach high levels between 1.6°C and 2.6°C (*medium confidence*). Significant uncertainty exists due to countervailing factors: CO₂ fertilisation encourages forest expansion but increased drought, insect outbreaks, and fires result in dieback (Bonan 2008; Lindner et al. 2010). The combined effects of temperature and precipitation change, with CO₂ fertilisation, make future risks to forests very location specific. It is challenging therefore to make global estimates. However, even locally specific studies make clear that very high risks occur between 2.6°C and 4°C (*medium confidence*). Australian tropical rainforests experience significant loss of biodiversity with 3.5°C increase. There are no areas with greater than 30 species and all endemics disappear from low and mid-elevation regions (Williams et al. 2003). Mountain ecosystems are particularly vulnerable (Loarie et al. 2009).

7.3.2.6. Fire damage

Increasing fires result in heightened risks to infrastructure, accelerated erosion, altered hydrology, increased air pollution, and negative mental health impacts. Fire not only destroys property but induces changes in underlying site conditions (ground cover, soil water repellency, aggregate stability and surface roughness) which amplifies runoff and erosion, increasing future risks to property and human lives during extreme rainfall events (Pierson and Williams 2016). Dust and ash from fires can impact air quality in a wide area. For example, a dust plume from a fire in Idaho, USA, in September 2010 was visible in MODIS satellite imagery and extended at least 100 km downwind of the source area (Wagenbrenner et al. 2013). Individuals can suffer from property damage or direct injury, psychological trauma, depression, post traumatic stress disorder and have reported negative impacts to well being from loss of connection to landscape (Paveglio et al. 2016; Sharples et al. 2016a). Costs of large wildfires in the United States can exceed USD 20 million a day (Pierson et al. 2011) and has been estimated at USD8.5 billion per year in Australia (Sharples et al. 2016b). Globally, human exposure to fire will increase due to projected population growth in fire-prone regions (Knorr et al. 2016a).

It is not clear how quickly, or even if, systems can recover from fires. Longevity of effects may differ depending on cover recruitment rate and soil conditions, recovering in one to two seasons or over ten growing seasons (Pierson et al. 2011). In Russia, one third of forest area affected by fires turned into unproductive areas where natural reforestation is not possible within 2–3 life cycles of major forest forming species (i.e., 300–600 years) (Shvidenko et al. 2012).

Risks under current warming levels are already moderate as anthropogenic climate change has caused significant increases in fire area (*high confidence* due to availability of detection and attribution studies) (Cross-Chapter Box 3: Fire and climate change, in Chapter 2). This has been detected and attributed regionally, notably in Western US (Abatzoglou and Williams 2016; Westerling et al. 2006; Dennison et al. 2014), Indonesia (Fernandes et al. 2017) and other regions (Jolly et al. 2015). Regional increases have been observed despite a global-average declining trend induced by human fire suppression strategies especially in savannas (Yang et al. 2014a; Andela et al. 2017).

High risks of fire may occur between 1.3°C and 1.7°C (*medium confidence*). Studies note heightened risks as "fire weather" and land prone to fire increase above 1.5°C (Abatzoglou et al. 2019a), with *medium confidence* in this transition, due to complex interplay between (i) global warming (ii) CO₂-fertilisation, and (iii) human/economic factors affecting fire risk. Canada, the USA and Mediterranean may be particularly vulnerable as the combination of increased fuel due to CO₂ fertilisation, and weather conditions conducive to fire increase risks to people and property. Some studies show substantial effects

at 3°C (Knorr et al. 2016b; Abatzoglou et al. 2019b), indicating a transition to very high risks (*medium confidence*). At high warming levels, climate change may become the primary driver of fire risk in the extratropics (Knorr et al. 2016b; Abatzoglou et al. 2019b; Yang et al. 2014b). Pyroconvection activity may increase, in areas such as southeast Australia (Dowdy and Pepler 2018), posing major challenges to adaptation.

6 7

8

9

10

11 12

13

14

15

16

17 18

1

2

3

4 5

7.3.2.7. Permafrost

There is a risk of damage to natural and built environment from permafrost thaw related ground instability. Residential, transportation, and industrial infrastructure in the pan-Arctic permafrost area are particularly at risk (Hjort et al., 2018). High risks already exist at low temperatures (high confidence). According to SR15, 21–37% of Arctic permafrost is projected to thaw under 1.5°C of warming (. This increases to very high risk around 2°C (between 1.8 and 2.3°C) of temperature increase since pre-industrial times (medium confidence) with 35–47% of the Arctic permafrost thawing (Hoegh-Guldberg et al. 2018). If climate stabilised at 2°C, still approximately 40% of permafrost area would be lost (Chadburn et al., 2017), leading to nearly four million people and 70% of current infrastructure in the pan-Arctic permafrost area exposed to permafrost thaw and high hazard (Hjort et al., 2018). Indeed between 2°C and 3°C a collapse of permafrost may occur with a drastic biome shift from tundra to boreal forest (SR15). There is mixed evidence of a tipping point in permafrost collapse, leading to enhanced greenhouse gas emission and particularly methane, between 2°C and 3°C.

19 20 21

22

23

24

25

26

2728

29

30 31

32

33

34

35

36 37

38

39

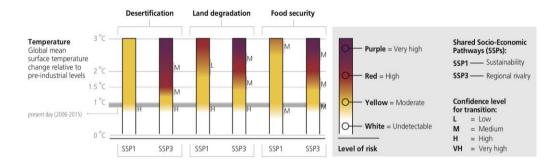
40

41

7.3.2.8. Risks of desertification, land degradation and food insecurity under different Future Development Pathways

Socio-economic developments and policy choices that govern land-climate interactions are an important driver of risk along with climate change (very high confidence). Risks under two different Shared Socio-economic Pathways (SSPs) were assessed using emerging literature. SSP1 is characterised by low population growth, reduced inequalities, land-use regulation, low meat consumption, and moderate trade (Riahi et al. 2017; Popp et al. 2017a). SSP3 is characterised by high population growth, higher inequalities, limited land-use regulation, resource-intensive consumption including meat-intensive diets, and constrained trade (for further details see Chapter 1 and Cross Chapter box 3: Fire and climate change, chapter 2). These two SSPs, among the set of five SSPs, were selected because they illustrate contrasting futures, ranging from low (SSP1) to high (SSP3) challenges to mitigation and adaptation. Figure 7.2 shows that for a given global mean temperature change, risks are different under SSP1 compared to SSP3. In SSP1, global temperature change does not increase above 3°C even in the baseline case (i.e., with no additional mitigation measures) because in this pathway the combination of low population and autonomous improvements, for example, in terms of carbon intensity and/or energy intensity, effectively act as mitigation measures (Riahi et al., 2017). Thus Figure 7.2 does not indicate risks beyond this point in either SSP1 and SSP3. Literature based on such socio-economic and climate models is still emerging and there is a need for greater research on impacts of different pathways. There are few SSP studies exploring aspects of desertification and land degradation, but a greater number of SSP studies on food security (see supplementary material). SSP1 reduces the vulnerability and exposure of human and natural systems and thus limits risks resulting from desertification, land degradation and food insecurity compared to SSP3 (high confidence).

42 43 44



8

12 3

9 10

11 12 13

14

15

16

17

18

19

20

21

22

23

24

25

26 27

28

29

30

31

32 33 34

35

36

37

38

39

40

41 42

43

44

climate change and level of socio-economic development. Increasing risks associated to desertification include a growing fraction of population exposed and vulnerable to water scarcity and changes in irrigation supply and demand. Risks related to land degradation include increased vegetation loss, population exposed to fire and floods, costs of floods, extent of deforestation, and ecosystem services including the ability of land to sequester carbon. Risks to food security include population at risk of hunger, food price increases, increases in disability adjusted life years. The risks are assessed for two contrasted socio-economic futures (SSP1 and SSP3) under unmitigated climate change {3.6; 4.3.1.2; 5.2.2; 5.2.3; 5.2.4; 5.2.5; 6.2.4; 7.3}. The supporting literature is provided in Chapter 7 Supplementary Material. Changes to the water cycle due to global warming is an essential driver of desertification and of the

Figure 7.2: Risks associated with desertification, land degradation and food security as a function of

risks to livelihood, food production and vegetation in dryland regions. Changes in water scarcity due to climate change have already been detected in some dryland regions (section 7.3.2.4) and therefore the transition to moderate risk occurred in recent decades (high confidence). (IPCC 2018d) noted that in the case of risks to water resources, socio-economic drivers are expected to have a greater influence than the changes in climate (medium confidence). Indeed, in SSP1 there is only moderate risk even at 3°C of warming, due to the lower exposure and vulnerability of human population (Hanasaki et al. 2013a; Arnell and Lloyd-Hughes 2014; Byers et al. 2018b). Considering drylands only, (Byers et al. 2018b) estimate, using a time sampling approach for climate change and the 2050 population, that at 1.5°C, 2°C and 3°C, the dryland population exposed and vulnerable to water stress in SSP1 will be 2%, 3% and 3% respectively, thus indicating relatively stable moderate risks. In SSP3, the transition from moderate to high risk occurs in the range 1.2°C to 1.5 °C (medium confidence) and the transition from high to very high risk is in the range 1.5°C to 2.8°C (medium confidence). (Hanasaki et al. 2013b) found a consistent increase in water stress at higher warming levels due in large part related to growth in population and demand for energy and agricultural commodities and to a lesser extent due to hydrological changes induced by global warming. In SSP3, (Byers et al. 2018b) estimate that at 1.5°C, 2°C and 3°C, the population exposed and vulnerable to water stress in drylands will steadily increase from 20% to 22% and 24%, respectively, thus indicating overall much higher risks compared to SSP1 for the same global warming levels.

SSP studies relevant to land degradation assess risks such as: number of people exposed to fire, the costs of floods and coastal flooding, and loss of ecosystem services including the ability of land to sequester carbon. The risks related to permafrost melting (section 7.3.2.7) are not considered here due to the lack of SSP studies addressing this topic. Climate change impacts on various components of land degradation have already been detected (sections 7.3.2.3; 7.3.2.5; 7.3.2.6) and therefore the transition from undetectable to moderate risk is in the range 0.7 °C –1°C (high confidence [OBJOB]). Less than 100 million people are exposed to habitat degradation at 1.5°C under SSP1 in non-dryland regions, increasing to 257 million at 2°C (Byers et al. 2018). This suggests a gradual transition to high risk in the range 1.8°C to 2.8°C, but a low confidence is attributed due to the very limited evidence to constrain this transition.

By contrast in SSP3, there are already 107 million people exposed to habitat degradation at 1.5°C, increasing to 1156 million people at 3°C (Byers et al. 2018b). Furthermore, (Knorr et al. 2016b) estimate that 646 million people will be exposed to fire at 2°C warming, the main risk driver being the high population growth in SSP3 rather than increased burned area due the climate change. Exposure to extreme rainfall, a causative factor for soil erosion and flooding, also differs under SSPs. Under SSP1 up to 14% of the land and population experience five day extreme precipitation events. Similar levels of exposure occur at lower temperatures in SSP3 (Zhang et al. 2018b). Population exposed to coastal flooding is lowest under SSP1 and higher under SSP3 with a limited effect of enhanced protection in SSP3 already after 2°C warming (Hinkel et al. 2014). The transition from high to very high risk will occur at 2.2°C –2.8°C in SSP3 (*medium confidence*), whereas this level of risk is not expected to be reached in SSP1.

11 12 13

14

15 16

17

18

19

20

21

22

23

24

25 26

27

28

29

30

31

32

1

2

3

4

5

6

7

8

9

10

The greatest number of SSP studies explore climate change impacts relevant to food security, including population at risk of hunger, food price increases, increases in disability adjusted life years (Hasegawa et al. 2018a; Wiebe et al. 2015a; van Meijl et al. 2018a; Byers et al. 2018b). Changes in crop yields and food supply stability have already been attributed to climate change (sections 7.3.2.1; 7.3.2.2) and the transition from undetectable to moderate risk is placed at $0.5^{\circ}\text{C} - 1^{\circ}\text{C}$ (medium confidence). At 1.5°C . about 2 million people are exposed and vulnerable to crop yield change in SSP1 (Hasegawa et al. 2018b; Byers et al. 2018b), implying moderate risk. A transition from moderate to high risk is expected above 2.5°C (medium confidence) with population at risk of hunger of the order of 100 million (Byers et al. 2018b). Under SSP3, high risks already exist at 1.5°C (medium confidence), with 20 million people exposed and vulnerable to crop yield change. By 2°C, 178 million are vulnerable and 854 million people are vulnerable at 3°C (Byers et al. 2018b). This is supported by the higher food prices increase of up to 20% in 2050 in a RCP6.0 scenario (i.e., slightly below 2°C) in SSP3 compared to up to 5% in SSP1 (van Meijl et al. 2018). Furthermore in SSP3, restricted trade increase this price effect (Wiebe et al. 2015). In SSP3, the transition from high to very high risk is in the range 2°C -2.7°C (medium confidence) while this transition is never reached in SSP1. This overall confirms that socio-economic development, by affecting exposure and vulnerability, has an even larger effect than climate change for future trends in the population at risk of hunger O'Neill et al. (2017) (p32). Changes can also threaten development gains (medium confidence). Disability adjusted life years due to childhood underweight decline in both SSP1 and SSP3 by 2030 (by 36.4 million disability adjusted life years in SSP1 and 16.2 million in SSP3). However by 2050, disability adjusted life years increase by 43.7 million in SSP3 (Ishida et al. 2014).

33 34

35

7.3.3. Risks arising from responses to climate change

3637

38

39

40

41 42

43

44

45

46

47

48

49

50

51

52

7.3.3.1. Risk associated with land-based adaptation

Land-based adaptation relates to a particular category of adaptation measures relying on land management (Sanz et al. 2017). While most land-based adaptation options provide co-benefits for climate mitigation and other land challenges (Chapter 6, 6.5.1), in some contexts adaptation measures can have adverse side-effects, thus implying a risk to socio-ecological systems.

One example of risk is the possible decrease in farmer income when applying adaptive cropland management measures. For instance, conservation agriculture including the principle of no-till farming contribute to soil erosion management (Chap 6, 6.3. Yet, no-till management can reduce crop yields in some regions, and although this effect is minimised when no-till farming is complemented by the other two principle of conservation agriculture, this could induce a risk to livelihood in vulnerable smallholder farming systems (Pittelkow et al. 2015).

Another example is the use of irrigation against water scarcity and drought. During the long lasting drought from 2007–2009 in California, US, farmers adapted by relying on groundwater withdrawal and caused groundwater depletion at unsustainable levels (Christian-Smith et al. 2015). The long term effects of irrigation from groundwater may cause are groundwater depletion, land subsidence, aquifer overdraft, and saltwater intrusion (Tularam and Krishna 2009). Therefore, it is expected to increase the

 vulnerability of coastal aquifers to climate change due to groundwater usage (Ferguson and Gleeson 2012). The long term irrigation practice from groundwater may cause severe combination of potential side effects and consequently irreversible results.

7.3.3.2. Risk associated with land-based mitigation

While historically land use activities have been a net source of GHG emissions, in future decades the land sector will not only need to reduce its emissions, but also to deliver negative emissions through Carbon Dioxide Removal (CDR) to reach the objective of limiting global warming at 2°C or below (Chapter 2 Section 2.6). Although land-based mitigation in itself is a risk-reduction strategy aiming at abating climate change, it also entails risks to humans and ecosystems depending on the type of measures and the scale of deployment. These risks fall broadly into two categories: risk of mitigation failure - due to uncertainties about mitigation potential, potential for sink reversal and moral hazard and risks arising from adverse side-effects - due to increased competition for land and water resources. This section focuses specifically on bioenergy and BECCS since it is one of the most prominent land-based mitigation strategies in future mitigation scenarios (along with large-scale forest expansion discussed in Cross-Chapter Box 1: Scenarios, in Chapter 1) and it is assessed in Chapter 6 as being, at large scales, the only response option with adverse side-effects across all dimensions (adaptation, food security, land degradation and desertification; see 6.5.1).

Risk of mitigation failure. The mitigation potential from bioenergy and BECCS is highly uncertain with estimates ranging from 0.4 to 11.3 GtCO₂e yr⁻¹ for the technical potential while consideration of sustainability constraints suggest an upper end around 5 GtCO₂e yr⁻¹ (Chapter 2, section 2.7). In comparison, IAM-based mitigation pathways compatible with limiting global warming at 1.5°C project bioenergy and BECCS deployment exceeding this range (Chapter 2, Fig. 2.24). There is medium confidence that IAMs currently do not reflect the lower end and exceed the upper end of bioenergy and BECCS mitigation potential estimates (Anderson and Peters 2016; Krause et al. 2018; IPCC 2018c), with implications for the risk associated with reliance on bioenergy and BECCS deployment for climate mitigation.

In addition, land-based CDR strategies are subject to a risk of carbon sink reversal. This implies a fundamental asymmetry between mitigation achieved through fossil fuel emissions reduction compared to CDR. While carbon in fossil fuel reserves - in the case of avoided fossil fuel emissions - is locked permanently (at least over time scale of several thousand years), carbon sequestered into the terrestrial biosphere – to compensate fossil fuel emissions – is subject to various disturbances in particular from climate change and associated extreme events (Fuss et al. 2018; Dooley and Kartha 2018). The probability of sink reversal therefore increases with climate change, implying that the effectiveness of land-based mitigation depends on emission reductions in other sectors and can be sensitive to temperature overshoot (*high confidence*). In the case of bioenergy associated with CCS (BECCS), the issue of the long-term stability of the carbon storage is linked to technical and geological constraints, independent of climate change but presenting risks due to limited knowledge and experience (Chapter 6; Cross-Chapter Box 7: Bioenergy, in Chapter 6).

Another factor in the risk of mitigation failure, is the moral hazard associated with CDR technologies. There is medium evidence and medium agreement that the promise of future CDR deployment, bioenergy and BECCS in particular, can deter or delay ambitious emission reductions in other sectors (Anderson and Peters 2016; Markusson et al. 2018a; Shue 2018a). The consequences are an increased pressure on land with higher risk of mitigation failure and of temperature overshoot and a transfer of the burden of mitigation and unabated climate change to future generations. Overall, there is therefore medium evidence and high agreement that prioritising early decarbonisation with minimal reliance on CDR decreases the risk of mitigation failure and increases intergenerational equity (Geden et al. 2019: Larkin et al. 2018; Markusson et al. 2018b; Shue 2018b).

Risk from adverse side-effects. At large scales, bioenergy (with or without CCS) is expected to increase competition for land, water resources and nutrients, thus exacerbating the risks of food insecurity, loss of ecosystem services and water scarcity (Chapter 6; Cross-Chapter Box 7: Bioenergy in Chapter 6).

Figure 7.3 shows the risk level (from undetectable to very high, aggregating risks of food insecurity,

loss of ecosystem services and water scarcity) as a function of the global amount of land (million $\,\mathrm{km^2}$)

used for bioenergy, considering second generation bioenergy. Two illustrative future socio-economic pathways (SSP1 and SSP3; see section 7.3.2 for more details) are depicted, in SSP3 the competition for land is exacerbated compared to SSP1 due to higher food demand resulting from larger population growth and higher consumption of meat-based products. The literature used in this assessment is based on IAM and non-IAM-based studies examining the impact of bioenergy crop deployment on various indicators, including food security (food prices or population at risk of hunger with explicit consideration of exposure and vulnerability), SDGs, ecosystem losses, transgression of various planetary boundaries and water consumption (see supplementary material). Since most of the assessed literature is centered around 2050 prevailing demographic and economic conditions for this year are used for the risk estimate. An aggregated risk metric including risks of food insecurity, loss of ecosystem services and water scarcity is used because there is no unique relationship between bioenergy deployment and the risk outcome for a single system. For instance, bioenergy deployment can be implemented in such a way that food security is prioritised at the expense of natural ecosystems, while the same scale of bioenergy deployment implemented with ecosystem safeguards would lead to a fundamentally different outcome in terms of food security (Boysen et al. 2017a). Considered as a combined risk, however, the possibility of a negative outcome on either food security, ecosystems or both can be assessed with less ambiguity and independently of possible implementation choices.



1

2

3

4

5

6

7

8

9

10

11

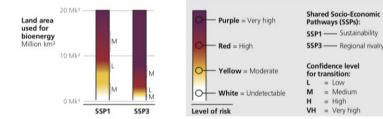
12

13 14

15

16

17



1920

21

22

23

24

25

26

27

28

29

30

31

32

33

34

35

36

37 38

39

40

41

42

43

44

45

Figure 7.3: Risks associated with bioenergy crop deployment as a land-based mitigation strategy under two SSPs (SSP1 and SSP3). The assessment is based on literature investigating the consequences of bioenergy expension for food security, ecosystem loss and water scarcity. These risk indicators were aggregated as a single risk metric in the figure. In this context, very high risk indicates that important adverse consequences are expected for all these indicators (more than 100 million people at risk of hunger, major ecosystem losses and severe water scarcity issues). The climate scenario considered is a mitigation scenario consistent with limiting global warming at 2°C (RCP2.6), however some studies considering other scenarios (e.g., no climate change) were considered in the expert judgement as well as results from other SSPs (e.g., SSP2). The literature supporting the assessment is provided in Table SM7.3.

In SSP1, there is *medium confidence* that 1 to 4 million km² can be dedicated to bioenergy production without significant risks to food security, ecosystem services and water scarcity. At these scales of deployment, bioenergy and BECCS could have co-benefits for instance by contributing to restoration of degraded land and soils (Cross-Chapter Box 7: Bioenergy and BECCS in Chapter 6). Although currently degraded soils (up to 20 million km²) represent a large amount of potentially available land (Boysen et al. 2017a), trade-offs would occur already at smaller scale due to fertiliser and water use (Hejazi et al. 2014; Humpenöder et al. 2017; Heck et al. 2018a; Boysen et al. 2017b). There is low confidence that the transition from moderate to high risk is in the range 6-8.7 million km². In SSP1, (Humpenöder et al. 2017) found no important impacts on sustainability indicators at a level of 6.7 million km², while (Heck et al. 2018b) note that several planetary boundaries (biosphere integrity; landsystem change; biogeochemical flows; freshwater use) would be exceeded above 8.7 million km². There is very high confidence that all the risk transitions occur at lower bioenergy levels in SSP3, implying higher risks associated with bioenergy deployment, due to the higher competition for land in this pathway. In SSP3, land-based mitigation is therefore strongly limited by sustainability constraints such that moderate risk occur already between 0.5 and 1.5 million km² (medium confidence). There is medium confidence that a bioenergy footprint beyond 4 to 8 million km² would entail very high risk with transgression of most planetary boundaries (Heck et al. 2018b), strong decline in sustainability indicators (Humpenöder et al. 2017) and increase in the population at risk of hunger well above 100 million (Fujimori et al. 2018a; Hasegawa et al. 2018b).

7.3.4. Risks arising from Hazard, Exposure, and Vulnerability

Table 7.1 shows hazards from land-climate-society interactions identified in previous chapters, or in other IPCC reports hazards (with supplementary hazards appearing in the Appendix); the regions that are exposed or will be exposed to these hazards; components of the land-climate systems and societies that are vulnerable to the hazard; the risk associated with these impacts and the available indicative policy responses. The last column shows representative supporting literature.

Included are forest dieback, extreme events in multiple economic and agricultural regimes (also see 7.3.2.1, 7.3.2.2), disruption in flow regimes in river systems, climate change mitigation impacts (also see 7.3.3.2), competition for land (plastic substitution by cellulose, charcoal production), land degradation and desertification (also see 7.3.2.8), loss of carbon sinks, permafrost destabilisation (also see 7.3.2.7), and stranded assets (also see 7.4.4). Other hazards such as from failure of carbon storage, renewable energy impacts on land use, wild-fire in forest-urban transition context, extreme events effects on cultural heritage and urban air pollution from surrounding land-use are covered in Table 7.1 extension in the appendix as well in 7.6.6.

6

Table 0.1 Characterising land-climate risk and indicative policy responses. Table shows hazards from land-climate-society interactions identified in previous chapters or in other IPCC reports; the regions that are exposed or will be exposed to these hazards; components of the land-climate systems and societies that are vulnerable to the hazard; the risk associated with these impacts and the available policy responses and response options from Chapter 6. The last column shows representative supporting literature

Land-Climate-Society interaction Hazard	Exposure	Vulnerability	Risk	Policy Response	References
				(Indicative)	
Forest dieback	Widespread across biomes and regions	Marginalised Population with insecure land tenure	 Loss of forest-based livelihoods Loss of identity 	 Land rights Community based conservation Enhanced political enfranchisement Manager-scientist partnerships for adaptation silviculture 	(Allen et al. 2010; McDowell and Allen 2015; Sunderlin et al. 2017; Belcher et al. 2005; Soizic et al 2013)(Nagel et al. 2017)
		Endangered species and ecosystems	ExtinctionLoss of ecosystem servicesCultural loss	 Effective enforcement of protected areas and curbs on illegal trade Ecosystem Restoration Protection of indigenous people 	(Bailis et al. 2015; Cameron et al. 2016)
Extreme events in multiple economic and agricultural regimes	Global	 Food importing countries Low income indebtedness Net food buyer 	 Conflict Migration Food inflation Loss of life Disease, malnutrition Farmer suicides 	 Insurance Social Protection encouraging diversity of sources Climate smart agriculture Land rights and tenure Adaptive Public Distribution Systems 	(Fraser et al. 2005; Schmidhuber and Tubiello 2007; Lipper et al. 2014a; Lunt et al. 2016; Tigchelaar et al. 2018; Cas ellas Connors and Janetos 2016)

Chapter 7

Land-Climate-Society interaction Hazard	Exposure	Vulnerability	Risk	Policy Response	References
				(Indicative)	
Disruption of flow regimes in river systems	1.5 billion people, Regional (e.g., South Asia, Australia) Aral sea and others	Water intensive agriculture Fresh-water, estuarine and near coastal ecosystems Fishers Endangered species and ecosystems	 Loss of livelihoods and identity Migration Indebtedness 	Build alternative scenarios for economies and livelihoods based on non-consumptive use (e.g., wild capture fisheries) Define and maintain ecological flows in rivers for target species and ecosystems ervices Experiment with alternative less water consuming crops and water management strategies Redefine SDGs to include fresh-water ecosystems or adopt alternative metrics of sustainability Based on Nature Contributions to People	(Craig 2010; Di Baldassarre et al. 2013; Verma et al. 2009; Ghosh et al. 2016; Higgins et al. 2018;) (Hall et al. 2013; Youn et al. 2014)
Depletion/ exhaustion of ground-water	Wide-spread across semi- arid and humid biomes India, China and the United States	drinking water supply • Irrigation • See forest note	 Food insecurity Water insecurity Distress migration Conflict 	water-climate linkages • Adaptation strategies that reduce dependence	(Wada et al. 2010; Rodell et al. 2009; Taylor et al. 2013; Aeschbach-Hertig and Gleeson 2012)
	Small Islands	aboveAgricultural productionUrban sustainability (Phoenix, US)	 Disease Inundation of coastal regions, estuaries and deltas 	 on deep ground water Regulation of ground-water use Shift to less water-intensive rain fed crops and pasture 	

Land-Climate-Society interaction Hazard	Exposure	Vulnerability	Risk	Policy Response	References
				(Indicative)	
		 Reduction in dry-season river flows Sea level rise 		• Conjunctive use of surface and groundwater	
Climate change Mitigation impacts	Across various biomes especially semi-arid and aquatic where renewable energy projects (solar, biomass, wind and small hydro) are sited	 Fishers and pastoralists Farmers Endangered range restricted species and ecosystems 	 Extinction of species Downstream loss of ecosystem services Loss of livelihoods and identity of fisher/pastoralist communities Loss of regional food security 	 Avoidance and informed siting in priority basins Mitigation of impacts Certification 	(Zomer et al. 2008; Nyong et al. 2007; Pielke et al. 2002; Schmidhuber and Tubiello 2007; Jumani et al. 2017; Eldridge et al. 2011; Bryan et al. 2010; Scarlat and Dallemand 2011)
Competition for land e.g., Plastic substitution by cellulose, Charcoal production	Peri-urban and rural areas in developing countries	• Rural landscapes; farmers; charcoal suppliers; small businesses	• Land degradation; loss of ecosystem services; GHG emissions; lower adaptive capacity	• Sustainability certification; producer permits; subsidies for efficient kilns	(Woollen et al. 2016; Kiruki et al. 2017a)
Land degradation and desertification	Arid, Semi-arid and sub- humid regions	FarmersPastoralistsBiodiversity	Food insecurityDroughtMigration	 Restoration of ecosystems and management of invasive species 	(Fleskens, Luuk, Stringer 2014; Lambin et al. 2001; Cowie et al. 2018a;

Land-Climate-Society interaction Hazard	Exposure	Vulnerability	Risk	Policy Response	References
				(Indicative)	
			• Loss of agro and wild biodiversity	 Climate smart agriculture and livestock management Managing economic impacts of global and local drivers Changes in relief and rehabilitation policies Land degradation neutrality 	Few and Tebboth 2018; Sandstrom and Juhola 2017)
Loss of carbon sinks	Wide-spread across biomes and regions	 Tropical forests Boreal soils	• Feed-back to global and regional climate change	 Conservation prioritisation of tropical forests Afforestation 	(Barnett et al. 2005; Tribbia and Moser 2008)
Permafrost destabilisation	Arctic and Sub-Arctic regions	SoilsIndigenous communitiesBiodiversity	• Enhanced GHG emissions	 Enhanced carbon uptake from novel ecos ystemafter thaw Adapt to emerging wetlands 	(Schuuret al. 2015)
Stranded assets	Economies transitioning to low carbon pathways Oil economies Coastal regions facing inundation	Coal based power Oil refineries Plastic industry Large dams Coastal infrastructure	 Disruption of regional economies and conflict Unemployment Push-back against renewable energy Migration 	 Insurance and taxcuts Long-termpower purchase agreements Economic and technical support for transitioning economies transforming oil wealth into renewable energy leadership Redevelopment using adaptation OPEC investment in information sharing for transition 	(Farfan and Breyer 2017; Ansar et al. 2013; Van de Graaf 2017; Trieb et al. 2011)

7.4. Consequences of climate – land change for human well-being and sustainable development

To further explore what is at stake for human systems, this section assesses literature about potential consequences of climate and land change for human well-being and ecosystems upon which humans depend. Risks described in 7.3 have significant social, spiritual, and economic ramifications for societies across the world and this section explores potential implications of the risks outlined above to food security, livelihood systems, migration, ecosystems, species, infectious disease, and communities and infrastructure. Because food and livelihood systems are deeply tied to one another, combinations of climate and land change could pose higher present risks to humans and ecosystems than examination of individual elements alone might suggest.

7.4.1. What is at stake for food security?

This section examines risks to food security when access to food is jeopardised by yield shortfall and instability related to climate stressors. Past assessments of climate change impacts have sometimes assumed that when grain and food yields in one area of the world are lower than expected, world trade can redistribute food adequately to ensure food security. There is *medium confidence* that severe and spatially extensive climatic stressors pose *high risk* to stability of and access to food for large numbers of people across the world.

The 2007–2008, and 2010–2011 droughts in several regions of the world resulted in crop yield decline that in turn led some governments to protect their domestic grain supplies rather than engaging in free trade to offset food shortfalls in other areas of the world. These responses cascaded and strongly affected regional and global food prices. Simultaneous crop yield impacts combined with trade impacts have proven to play a larger and more pervasive role in global food crises than previously thought (Sternberg 2012, 2017; Bellemare 2015) (Chatzopoulos et al. 2019). There is *high confidence* that regional climate extremes already have significant negative domestic and international economic impacts (Chatzopoulos et al. 2019).

7.4.2. Risks to where and how people live: Livelihood systems and migration

There is *high confidence* that climate- and land change interact with social, economic, political, and demographic factors that affect how well and where people live (Sudmeier-Rieux et al. 2017; Government Office for Science 2011; Laczko and Piguet 2014; Bohra-Mishra and Massey 2011; Raleigh et al. 2015; Warner and Afifi 2011; Hugo 2011; Warner et al. 2012). There is *high evidence* and high agreement that people move to manage risks and seek opportunities for their safety and livelihoods, recognising that people respond to climatic change and land-related factors in tandem with other variables (Hendrix and Salehyan 2012; Lashley and Warner 2015; van der Geest and Warner 2014; Roudier et al. 2014; Warner and Afifi 2014) (McLeman 2013; Kaenzig and Piguet 2014; Internal Displacement Monitoring Center 2017; Warner 2018; Cohen and Bradley 2010; Thomas and Benjamin 2017). People move towards areas offering safety and livelihoods such as in rapidly growing settlements in lying coastal zones (Black et al. 2013; Challinor et al. 2017; Adger et al. 2013); burgeoning urban areas also face changing exposure to combinations of storm surges and sea level rise, coastal erosion and soil and water salinisation, and land subsidence (Geisler and Currens 2017; Maldonado et al. 2014; Bronen and Chapin 2013).

- There is *medium confidence* that livelihood-related migration can accelerate in the short to medium
- 44 term when weather dependent livelihood systems deteriorate in relation to changes in precipitation,
- changes in ecosystems, and land degradation and desertification (Abid et al. 2016)(Scheffran et al.
- 2012; Fussell et al. 2014; Bettini and Gioli 2016; Reyer et al. 2017) (Warner and Afifi 2014) (Handmer
- et al. 2012; Nawrotzki and Bakhtsiyarava 2017; Nawrotzki et al. 2016; Steffen et al. 2015; Black et al.

25

26

27

28

29

30

31

32

33

34

35

36

37

38 39

40

41 42

43

44

45

46

47

48 49

50

1 2013). Slow onset climate impacts and risks can exacerbate or otherwise interact with social conflict

corresponding with movement at larger scales (see Section 7.3.3.2) and long term deterioration in 2

3 habitability of regions could trigger spatial population shifts (Denton et al. 2014).

4 There is medium evidence and medium agreement that climatic stressors can worsen the complex negative impacts of strife and conflict (Schleussner et al. 2016; Barnett and Palutikof 2014; Scheffran 5 6 et al. 2012). Climate change and human mobility could be a factor that heightens tensions over scarce 7 strategic resources, a further destabilising influence in fragile states experiencing socio-economic and 8 political unrest (Carleton and Hsiang 2016a). Conflict and changes in weather patterns can worsen 9 conditions for people working in rain fed agriculture or subsistence farming, interrupting production

10 systems, degrading land and vegetation further (Papaioannou 2016; Adano and Daudi 2012). In recent

11 decades, droughts and other climatic stressors have compounded livelihood pressures in areas already 12

torn by strife (Tessler et al. 2015; Raleigh et al. 2015), such as in the Horn of Africa. Seizing of 13 agricultural land by competing factions, preventing food distribution in times of shortage have in this

region and others contributed to a triad of food insecurity, humanitarian need, and large movements of 14

people (Theisen et al. 2011: Mohmmed et al. 2018: Aveb-Karlsson et al. 2016: von Uexkull et al. 2016: 15

16 Gleick 2014; Maystadt and Ecker 2014). People fleeing complex situations may return if peaceful 17

conditions can be established. Climate change and climate change induced development responses in

18 countries and regions are likely to exacerbate tensions over water and land its impact on agriculture,

19 fisheries, livestock and drinking water downstream. Shared pastoral landscapes used by disadvantaged

20 or otherwise vulnerable communities are particularly impacted by conflicts that are likely to become more severe under future climate change (Salehyan and Hendrix 2014; Hendrix and Salehyan 2012).

21 22 Extreme events could considerably enhance these risks, in particular long-term drying trends (Kelley et

al. 2015; Cutter et al. 2012a). There is medium evidence and medium agreement that governance is key

24 in magnifying or moderating climate change impact and conflict (Bonatti et al. 2016).

There is low evidence and medium agreement that longer-term deterioration in the habitability of regions could trigger spatial population shifts (Seto 2011). Heat waves, rising sea levels that salinise and inundate coastal and low-lying aquifers and soils, desertification, loss of geologic sources of water such as glaciers and freshwater aquifers could affect many regions of the world and put life-sustaining ecosystems under pressure to support human populations (Flahaux and De Haas 2016; Chambwera et al. 2015; Tierney et al. 2015; Lilleør and Van den Broeck 2011).

7.4.3. Risks to humans from disrupted ecosystems and species

Risks of loss of biodiversity and ecosystem services

Climate change poses significant threat to species survival, and to maintaining biodiversity and ecosystem services. Climate change reduces the functionality, stability, and adaptability of ecosystems (Pecl et al. 2017). For example, drought affects cropland and forest productivity and reduces associated harvests (provisioning services). In additional, extreme changes in precipitation may reduce the capacity of forests to provide stability for groundwater (regulation and maintenance services). Prolonged periods of high temperature may cause widespread death of trees in tropical mountains, boreal and tundra forests, impacting diverse ecosystem services including impacting aesthetic and cultural services (Verbyla 2011; Chapin et al. 2010; Krishnaswamy et al. 2014). According to the Millennium Ecosystem Assessment (Millennium Ecosystem Assessment 2005), climate change is likely to become one of the most significant drivers of biodiversity loss by the end of the century.

There is high confidence that climate change already poses a moderate risk to biodiversity, and is projected to become a progressively widespread and high risk in the coming decades; loss of Arctic sea ice threatens biodiversity across an entire biome and beyond; the related pressure of ocean acidification. resulting from higher concentrations of carbon dioxide in the atmosphere, is also already being observed (UNEP 2009). There is ample evidence that climate change and land change negatively affects biodiversity across wide spatial scales. Although there is relatively limited evidence of current extinctions caused by climate change, studies suggest that climate change could surpass habitat destruction as the greatest global threat to biodiversity over the next several decades (Pereira et al. 2010). However, the multiplicity of approaches and the resulting variability in projections make it

51 52 difficult to get a clear picture of the future of biodiversity under different scenarios of global climatic

- 1 change (Pereira et al. 2010). Biodiversity is also severely impacted by climate change induced land
- 2 degradation and ecosystem transformation (Pecl et al. 2017). This may impact humans directly and
- 3 indirectly through cascading impacts on ecosystem function and ecosystem services (Millennium
- 4 Assessment 2005). Climate change related human migration is likely to impact biodiversity as people
- 5 movement into and contribute to land stress in biodiversity hotspots now and in the future; and as
- 6 humans concurrently move into areas where biodiversity is also migrating to adapt to climate change
- 7 (Oglethorpe et al. 2007).

30

31 32

Climate and land change increases risk to respiratory and infectious disease

- 9 In addition to risks related to nutrition articulated in Figure 7.1, human health can be affected by climate
- 10 change through extreme heat and cold, changes in infectious diseases, extreme events, and land cover
- and land use (Hasegawa et al. 2016; Ryan et al. 2015; Terrazas et al. 2015; Kweka et al. 2016; Yamana
- et al. 2016). Evidence indicates that action to prevent the health impacts of climate change could provide
- substantial economic benefits (Martinez et al. 2015; Watts et al. 2015).
- 14 Climate change exacerbates air pollution with increasing UV and ozone concentration. It has negative
- impacts on human health and increase mortality rate especially in urban region (Silva et al. 2016, 2013;
- Lelieveld et al. 2013; Whitmee et al. 2015; Anenberg et al. 2010). In the Amazon, research shows that
- deforestation (both net loss and fragmentation) will increases malaria, where vectors are expected to
- increase their home range (Alimi et al. 2015; Ren et al. 2016), confounded with multiple factors, such
- as social-economic conditions and immunity (Tucker Lima et al. 2017; Barros and Honório 2015).
- 20 Deforestation has been shown to enhance the survival and development of major malaria vectors (Wang
- et al. 2016). The WHO estimates 60,091 additional deaths for climate change induced malaria for the
- 22 year 2030 and 32,695 for 2050 (World Health Organization 2014).
- 23 Human encroachment on animal habitat in combination with the bushmeat trade in Central African
- countries has contributed to the increased incidence of zoonotic (i.e., animal-derived) diseases in human
- 25 populations, including Ebola virus epidemic (Alexander et al. 2015a; Nkengasong and Onyebujoh
- 26 2018) . The composition and density of zoonotic reservoir populations, such as rodents, is also
- 27 influenced by land-use and climate change (high confidence) (Young et al. 2017a). The bushmeat trade
- 28 in many regions of central and west African forests (particularly in relation to chimpanzee and gorilla
- 29 populations) elevates the risk of ebola by increasing human-animal contact (Harrod 2015).

7.4.4. Risks to Communities and Infrastructure

- There is *high confidence* that policies and institutions which accentuate vicious cycles of poverty and ill-health, land degradation and greenhouse gas emissions undermine stability and are barriers to
- 33 achieving climate resilient sustainable development. There is high confidence that change in climate
- 34 and land pose high periodic and sustained risk to the very young, those living in poverty, and ageing
- populations. Older people are particularly exposed due to more restricted access to resources, changes
- 36 in physiology, and decreased mobility resulting from age which may limit adaptive capacity of
- individuals and populations as a whole (Filiberto et al. 2010).
- 38 Combinations of food insecurity, livelihood loss related to degrading soils and ecosystem change, or
- other factors that diminish the habitability of where people live disrupt social fabric and are currently
- detected in most regions of the world (Carleton and Hsiang 2016b) There is high confidence that coastal
- 41 flooding and degradation already poses widespread and rising future risk to infrastructure value and
- stranded infrastructure, as well as livelihoods made possible by urban infrastructure (Radhakrishnan et
- 43 al. 2017; Pathirana, A., Radhakrishnan, M., Quan 2018; Pathirana, A., Radhakrishnan, M., Ashley 2018;
- Radhakrishnan, M., Nguyen, H., Gersonius 2018; EEA 2016; Pelling and Wisner 2012; Oke et al. 2017;
- 45 Parnell and Walawege 2011; Uzun and Cete 2004; Melvin et al. 2017).
- 46 There is *high evidence and high agreement* that climate and land change pose high risk to communities
- 47 and interdependent infrastructure systems including electric power, transportation, and other
- 48 infrastructures are highly vulnerable and interdependent (Below et al. 2012; Adger et al. 2013;
- 49 Pathirana, A., Radhakrishnan, M., Quan 2018) (Conway and Schipper 2011; Caney 2014; Chung Tiam
- 50 Fook 2017; Pathirana, A., Radhakrishnan, M., Quan 2018). These systems are exposed to disruption
- from severe climate events such as weather-related power interruptions lasting for hours to days (Panteli

- and Mancarella 2015). Increased magnitude and frequency of high winds, ice storms, hurricanes and
- 2 heat waves have caused widespread damage to power infrastructure and have caused severe outages,
- 3 affecting significant numbers of customers in urban and rural areas (Abi-Samra and Malcolm 2011).
- 4 Increasing populations, enhanced per capita water use, climate change, and allocations for water
- 5 conservation are potential threats to adequate water availability. As climate change produces variations
- 6 in rainfall, these challenges would intensify, evidenced by severe water shortages in recent years in
- 7 Capetown, Los Angeles, Rio de Janeiro among others (Watts et al. 2018; Majumder 2015; Ashoori et
- 8 al. 2015; Mini et al. 2015; Otto et al. 2015) (Cross-Chapter Box 5: Case study on policy responses to
- 9 drought in Chapter 3)(Ranatunga et al. 2014)(Ray and Shaw 2016; Gopakumar 2014).

Cross-chapter Box 10: Economic dimensions of climate change and land

Koko Warner (United States of America), Aziz Elbehri (Morocco), Marta Guadalupe Rivera Ferre (Spain), Alisher Mirzabaev (Uzbekistan), Lindsay Stringer (United Kingdom), Anita Wreford (New Zealand)

 Sustainable land management (SLM) makes strong social and economic sense. Early action in implementing SLM for climate change adaptation and mitigation provides distinct societal advantages. Understanding the full scope of what is at stake from climate change presents challenges because of inadequate accounting of the degree and scale at which climate change and land interactions impact society, and the importance society places on those impacts (Santos et al. 2016)(7.3.2, 5.3.1, 5.3.2, 4.2). The consequences of inaction and delay bring significant risks including irreversible change and loss in land ecosystem services, including food security, with potentially substantial economic damage to many countries in many regions of the world (high confidence).

This cross-chapter box brings together the salient economic concepts underpinning the assessments of sustainable land management and mitigation options presented in this report. Four critical concepts are required to help assess the social and economic implications of land-based climate action:

- i. value to society;
- 30 lii. damages from climate and land-induced interventions on land ecosystems;
 - iii. costs of action and inaction;
 - iv. decision-making under uncertainty.

(i) Value to society

Healthy functioning land and ecosystems are essential for human health, food and livelihood security. Land derives its value to humans from being both a finite resource and vital for life, providing vital ecosystem services from water recycling, food, feed, fuel, biodiversity and carbon storage and sequestration.

Many of these ecosystem services may be difficult to estimate in monetary terms, including when they hold high symbolic value, linked to ancestral history, or traditional and indigenous knowledge systems (Boillat and Berkes 2013). Such incommensurable values of land are core to social cohesion—social norms and institutions, trust that enables all interactions, and sense of community.

(ii) Damages from climate and land-induced interventions on land ecosystems;

Values of many land-based ecosystem services and their potential loss under land-climate change interaction can be considerable: the global value of ecosystem services was valued in 2011 at USD 125 trillion per year and the annual loss due to land use change was between USD 4.3 to 20.2 trillion per year from 2007 (Costanza et al. 2014; Rockström et al. 2009). The annual costs of land degradation are estimated to be about USD 231 billion per year or about 0.41% of the global GDP of USD 56.49 trillion in 2007 (Nkonya et al. 2016) (4.5.1, 4.5.2).

Subject to Copy-editing
Do Not Cite, Quote or Distribute

 Studies show increasingly negative effects on GDP from damage and loss to land-based values and service as global mean temperatures increase, although the impact varies across regions (Kompas et al. 2018).

(iii) Costs of action and inaction

Evidence suggests that the cost of inaction in mitigation and adaptation, and land use, exceeds the cost of interventions in both individual countries, regions, and worldwide (Nkonya et al. 2016). Continued inaction reduces the future policy option space, dampens economic growth and increases the challenges of mitigation as well as adaptation (Moore and Diaz 2015)(Luderer et al. 2013). The cost of reducing emissions is estimated to be considerably less than the costs of the damages at all levels (Kainuma et al. 2013; Moran 2011; Sánchez and Maseda 2016).

The costs of adapting to climate impacts are also projected to be substantial, although evidence is limited (summarised in Chambwera et al. 2014a). Estimates range from USD 9 to 166 billion per year at various scales and types of adaptation, from capacity building to specific projects (Fankhauser 2017). Inadequate literature exists on the costs of adaptation in the agriculture or land-based sectors (Wreford and Renwick 2012) due to lack of baselines, uncertainty around biological relationships and inherent uncertainty about anticipated avoided damage estimates, but economic appraisal of actions to maintain the functions of the natural environment and land sector generate positive net present values (Adaptation Sub-committee 2013).

Preventing land degradation from occurring is considered more cost-effective in the long term compared to the magnitude of resources required to restore already degraded land (Cowie et al. 2018a) (3.7.1). Evidence from drylands shows that each US dollar invested in land restoration provides between 3 and 6 in social returns over a 30 year period, using a discount rate between 2.5 and 10% (Nkonya et al. 2016). SLM practices reverse or minimise economic losses of land degradation, estimated at between USD 6.3 and 10.6 trillion annually, (ELD Initiative 2015) more than five times the entire value of agriculture in the market economy (Costanza et al. 2014; Fischer et al. 2017; Sandifer et al. 2015; Dasgupta et al. 2013) (3.8.5).

Across other areas such as food security, disaster mitigation and risk reduction, humanitarian response, and healthy diet (malnutrition as well as disease), early action generates economic benefits greater than costs (*high evidence*, *high agreement*) (Fankhauser 2017; Wilkinson et al. 2018; Venton 2018; Venton et al. 2012) (Clarvis et al. 2015)(Nugent et al. 2018) (Watts et al. 2018) (Bertram et al. 2018) (6.4, 6.5).

(iv) Decision-making under uncertainty

Given that significant uncertainty exists regarding the future impacts of climate change, effective decisions must be made under unavoidable uncertainty (Jones et al., 2014).

Approaches that allow for decision-making under uncertainty are continually evolving (see 7.6). An emerging trend is towards new frameworks that will enable multiple decision makers with multiple objectives to explore the trade-offs between potentially conflicting preferences to identify strategies that are robust to deep uncertainties (Singh et al. 2015; Driscoll et al. 2016; Araujo Enciso et al. 2016; Herman et al. 2014; Pérez et al. 2016; Girard et al. 2015; Haasnoot et al. 2018; Roelich and Giesekam 2019).

Valuation of benefits and damages and costing interventions: Me asurement issues

Cost appraisal tools for climate adaptation are many and their suitability depends on the context (7.6.2.2). Cost-benefit analysis (CBA) and cost-effectiveness analysis (CEA) are commonly applied, especially for current climate variability situations. However, these tools are not without criticism and their limitations have been observed in the literature (see Rogelj et al. 2018). In general measuring costs and providing valuation are influenced by four conditions: measurement and valuation; the time dimension; externalities; and aggregate versus marginal costs:

Measurement and value issues

Ecosystem services that are not traded in the market fall outside the formal or market-based valuation 1 2 and their value is thus either not accounted for or underestimated in both private and public decisions 3 (Atkinson et al. 2018). Environmental valuation literature uses a range of techniques to assign monetary 4 values to environmental outcomes where no market exists (Atkinson et al. 2018) (Dallimer et al. 2018). but some values remain inestimable. For some indigenous cultures and peoples, land is not considered 5 something that can be sold and bought, so economic valuations are not meaningful even as proxy 6 7 approaches (Boillat and Berkes 2013) (Kumpula et al. 2011; Pert et al. 2015; Xu et al. 2005). 8 While a rigorous CBA is broader than a purely financial tool and can capture non-market values where 9 they exist, it can prioritise certain values over others (such as profit maximisation for owners, efficiency 10 from the perspective of supply chain processes, and judgements about which parties bear the costs). Careful consideration of whose perspectives are considered when undertaking a CBA and the 11 12 limitations of these methods for policy interventions. 13 14 Time dimension (short vs long term) and the issue of discount rates 15 16 Economics uses a mechanism to convert future values to present day values known as discounting, or 17 the pure rate of time preference. Discount rates are increasingly being chosen to reflect concerns about intergenerational equity, and some countries (e.g., the UK and France) apply a declining discount rate 18 19 for long term public projects. The choice of discount rate has important implications for policy 20 evaluation (Anthoff, Tol, & Yohe, 2010; Arrow et al., 2014; Baral, Keenan, Sharma, Stork, & Kasel, 21 2014; Dasgupta et al., 2013; Lontzek, Cai, Judd, & Lenton, 2015; Sorokin et al., 2015; van den Bergh 22 & Botzen, 2014)(high evidence, high agreement). Stern (Stern 2007), for example, used a much lower 23 discount rate (giving almost equal weight to future generations) than the mainstream authors (e.g., 24 Nordhaus) and obtained much higher estimates of the damage of climate change. 25 26 Positive and negative externalities (consequences and impacts not accounted for in market 27 economy), 28 All land use generates externalities (unaccounted for side-effects of an activity). Examples include loss 29 of ecosystem services (e.g., reduced pollinators; soil erosion, increased water pollution, nitrification 30 etc.). Positive externalities include sequestration of CO₂ and improved soil water filtration from 31 afforestation. Externalities can also be social (e.g., displacement and migration) and economic (e.g., 32 loss of productive land). In the context of climate change and land, the major externality is the AFOLU 33 sourced emissions of GHGs. Examples of mechanisms to internalise externalities are discussed in 7.5. 34 35 Aggregate versus marginal costs 36 37 Costs of climate change are often referred to through the marginal measure of the Social Cost of Carbon (SCC), which measures the total net damages of an extra metric ton of CO₂ emissions due to the 38 39 associated climate change (Nordhaus 2014). The SCC can be used to determine a carbon price, but SCC 40 depends on discount rate assumptions and may neglect processes including large losses of biodiversity, 41 political instability, violent conflicts, large-scale migration flows, and the effects of climate change on 42 the development of economies (Stern 2013; Pezzey 2019).

43 44

45 46 At the sectoral level, marginal abatement cost (MAC) curves are widely used for the assessment of costs related to CO₂ or GHG emissions reduction. MAC measures the cost of reducing one more GHG unit and MAC curves are either expert-based or model-derived and offer a range of approaches and assumptions on discount rates or available abatement technologies (Moran 2011).

47 48 49

50

51 52

7.4.4.1. Windows of Opportunity

Windows of opportunity are important learning moments wherein an event or disturbance in relation to land, climate, and food security triggers responsive social, political, policy change (*medium agreement*).

Policies play an important role in windows of opportunity and are important in relation to managing

- 1 risks of desertification, soil degradation, food insecurity, and supporting response options for
- 2 sustainable land management (Chapter 6) (high agreement) (Kivimaa and Kern 2016; Gupta et al.
- 3 2013b; Cosens et al. 2017b; Darnhofer 2014; Duru et al. 2015).
- 4 A wide range of events or disturbances may initiate windows of opportunity ranging from climatic
- 5 events and disasters, recognition of a state of land degradation, an ecological social or political crisis,
- and a triggered regulatory burden or opportunity. Recognition of a degraded system such as land
- degradation and desertification (Chapters 3 and 4) and associated ecosystem feedbacks, allows for
- 8 strategies, response options and policies to address the degraded state (Nyström et al. 2012). Climate
- 9 related disasters (flood, droughts etc.) and crisis may trigger latent local adaptive capacities leading to
- systemic equitable improvement (McSweeney and Coomes 2011), or novel and innovative recombining
- of sources of experience and knowledge, allowing navigation to transformative social ecological
- transitions (Folke et al. 2010). The occurrence of a series of punctuated crisis such as floods or droughts,
- qualify as windows of opportunity when they enhance society's capacity to adapt over the long term
- 14 (Pahl-Wostl et al. 2013). A disturbance from an ecological, social, or political crisis may be sufficient
- 15 to trigger the emergence of new approaches to governance wherein there is a change in the rules of the
- social world such as informal agreements surrounding human activities or formal rules of public policies
- 17 (Olsson et al. 2006; Biggs et al. 2017) (See 7.7). A combination of socio-ecological changes may
- provide windows of opportunity for a socio-technical niche to be adopted on a greater scale
- 19 transforming practices towards sustainable land management such as biodiversity based agriculture
- 20 (Darnhofer 2014; Duru et al. 2015).
- 21 Policy may also create windows of opportunity. A disturbance may cause inconvenience, including
- 22 high costs of compliance with environmental regulations, thereby initiating a change of behaviour
- 23 (Cosens et al. 2017a). In a similar vein, multiple regulatory requirements existing at the time of a
- 24 disturbance may result in emergent processes and novel solutions in order to correct for piecemeal
- regulatory compliance (Cosens et al. 2017a). Lastly, windows of opportunity can be created by policy
- 26 mixes or portfolio that provide for creative destruction of old social processes and thereby encourage
- 27 new innovative solutions (Kivimaa et al. 2017b) (See 7.5.8).

29

7.5. Policy Instruments for Land and Climate

- This section outlines policy responses to risk. It describes multi-level policy instruments (7.5.1), policy
- instruments for social protection (7.5.2), policies responding to hazard (7.5.3), GHG fluxes (7.5.4),
- desertification (7.5.5), land degradation (7.5.6), economic instruments (7.5.7), enabling effective policy
- instruments through policy mixes (7.5.8), and barriers to sustainable land management and overcoming
- 34 these barriers (7.5.9).
- Policy instruments are used to influence behaviour and affect a response to do, not do, or continue to
- do certain things (Anderson 2010) and can be invoked at multiple levels (international, national,
- 37 regional, and local) by multiple actors (See Table 7.2). For efficiency, equity and effectiveness
- 38 considerations, the appropriate choice of instrument for the context is critical, and across the topics
- 39 addressed in this report the instruments will vary considerably. A key consideration is whether the
- 40 benefits of the action will generate private or public social net benefits. Pannell (2008) provides a
- 41 widely-used framework for identifying the appropriate type of instrument depending on whether the
- 42 actions encouraged by the instrument are private or public, and positive or negative. Positive incentives
- 43 (such as financial or regulatory instruments) are appropriate where the public net benefits are highly
- positive and the private net benefits are close to zero. This is likely to be the case for GHG mitigation
- 45 measures such as carbon pricing. Many other GHG mitigation measures (more effective water or
- 46 fertiliser use, better agricultural practices, less food waste, agroforestry systems, better forest

- 1 management) discussed in previous chapters may have substantial private as well as public benefit.
- 2 Extension (knowledge provision) is recommended for when public net benefits are highly positive and
- 3 private net benefits slightly positive, again for some GHG mitigation measures, and many adaptations,
- 4 food security and sustainable land management measures. Where the private net benefits are slightly
- 5 positive but the public net benefits highly negative, negative incentives (such as regulations and
- 6 prohibitions) are appropriate, for example over-application of fertiliser.
- While Pannell (2008)'s framework is useful, it does not address considerations relating to the time-scale
- 8 of actions and their consequences particularly in the long time-horizons involved under climate change:
- 9 private benefits may accrue in the short term but become negative over time (Outka 2012) and some of
- the changes necessary will require transformation of existing systems (Park et al. 2012; Hadarits et al.
- 11 2017) for which a more comprehensive suite of instruments would be necessary. Furthermore, the
- 12 framework applies to private land ownership, so where land is in different ownership structures,
- different mechanisms will be required. Indeed, land tenure is recognised as a factor in barriers to
- 14 Sustainable Land Management and an important Governance consideration (see 7.5.9, 7.7.4). A
- thorough analysis of the implications of policy instruments temporally, spatially and across other sectors
- and goals (e.g., climate v. development) is essential before implementation to avoid unintended
- 17 consequences and achieve policy incoherence (7.5.8).

18 19

7.5.1. Multi-level Policy Instruments

- 20 Policy responses and planning in relation to land and climate interactions occur at and across multiple
- 21 levels, involve multiple actors, and utilise multiple planning mechanisms (Urwin and Jordan 2008).
- 22 Climate change is occurring on a global scale while the impacts of climate change vary from region to
- region and even within a region. Therefore, in addressing local climate impacts, local governments and
- communities are key players. Advancing governance of *climate change* across all *levels* of government
- and relevant stakeholders is crucial to avoid policy gaps between local action *plans* and national/sub-
- 26 national policy frameworks (Corfee-Morlot et al. 2009).
- 27 This section of the chapter identifies policies by level that respond to land and climate problems and
- 28 risks. As risk management in relation to land and climate occurs at multiple levels by multiple actors,
- and across multiple sectors in relation to hazards (as listed on Table 0.2), risk governance, or the
- 30 consideration of the landscapes of risk arising from Chapters 2 through 6 is addressed in Section 7-6.
- 31 Categories of instruments include regulatory instruments (command and control measures), economic
- 32 and market instruments (creating a market, sending price signals, or employing a market strategy),
- 33 voluntary of persuasive instruments (persuading people to internalise behaviour), and managerial
- 34 (arrangements including multiple actors in cooperatively administering a resource or overseeing an
- 35 issue) (Gupta et al. 2013a; Hurlbert 2018b).
- 36 Given the complex spatial and temporal dynamics of risk, a comprehensive, portfolio of instruments
- 37 and responses is required to comprehensively manage risk. Operationalising a portfolio response can
- 38 mean layering, sequencing or integrating approaches. Layering means that within a geographical area,
- 39 households are able to benefit from multiple interventions simultaneously (e.g., those for family
- 40 planning and those for livelihoods development). A sequencing approach starts with those interventions,
- 41 which address the initial binding constraints, and then further interventions are later added (e.g., the
- 42 poorest households first receive grant-based support before then gaining access to appropriate
- 43 microfinance or market-oriented initiatives). Integrated approaches involve cross-sectoral support
- within the framework of one program (Scott et al. 2016; Tengberg and Valencia 2018) (see 7.5.8, 7.6.6,
- 45 and 7.7.3).
- 46 Climate related risk could be categorised by climate impacts such as flood, drought, cyclone etc.
- 47 (Christenson et al. 2014). Table 0.2 outlines instruments relating to impacts responding to the risk of

- climate change, food insecurity, land degradation and desertification, and hazards (flood, drought, forest
- 2 fire), and GHG fluxes (climate mitigation).

1

Table 0.2 Policies/Instruments that address multiple land-climate risks at different jurisdictional levels

Scale	Policy/Instrument	Food Security	Land degradation & desertification	Sustainable land management	Climate related Extremes	GHG flux climate change mitigation
Global/	Finance mechanisms (also National)	X	X	X	X	X
Cross Border	Certification (also National)		X	X		X
	Standards (including Risk Standards)(also National)		X	X	X	X
	Market based systems (also National)			X		X
	Payments for Ecosystem Services (also National)		X	X	X	X
	Disaster assistance (also National)				X	
National	Taxes	X		X		X
	Subsidies	X	X	X		X
	Direct Income Payments (with Cross-Compliance)	X	X	X		X
	Border adjustments (e.g., tariffs)	X				X
	Grants	X	X	X	X	X
	Bonds	X	X	X		X
	Forecast-based finance, targeted microfinance	X	X	X		X
	Insurance (various forms)	X			X	
	Hazard information and communication (also sub-national and local)	X			X	
	Drought preparedness plans (also sub-national and local)	X			X	
	Fire policy (suppression or prescribed fire management)			X	X	X
	Regulations	X	X	X	X	X
	Land ownership laws (reform of, if necessary, for secure land title, or access/control)	X	X	X		
	Protected Area Designation and management		X	X		
	Extension – including skill and community development for livelihood diversification (also sub-national and local)	X	X	X	X	X
Sub-national	Spatial and landuse planning	X	X		X	
	Watershed management	X	X			
Local	Landuse zoning, spatial planning and integrated landuse planning	X		X	X	
	Community-based awareness programmes	X	X	X	X	X

This table highlights policy and instruments addressing key themes identified in this chapter;

an X indicates the relevance of the policy or instrument to the corresponding theme.

Total pages: 233

4

2

7.5.2. Policies for Food Security and Social Protection

2 There is medium evidence and high agreement that a combination of structural and non-structural

- 3 policies is required in averting and minimising as well as responding to land and climate change risk to
- 4 peoples, including food and livelihood security. If disruptions to elements of food security are long-
- 5 lasting, policies are needed to change practices

6 If disruptions to food and livelihood systems are temporary, then policies aimed at stemming worsening

human wellbeing and stabilising short-term income fluctuations in communities (such as increasing

rural credit or providing social safety net programs) may be appropriate (Ward 2016).

8

10

11

12

13

14

15

16

17

18

19

20

21

22 23

24

25

26

27

28

29

30

31

32

33

34

35 36

37

38

39

40

41

42

43

44

45

46

47

48

49

50

51

7

1

7.5.2.1. Policies to ensure availability, access, utilisation, and stability of food

Food security is affected by interactions between climatic factors (rising temperatures, changes in weather variability and extremes), changes in land-use and land degradation, and socio-economic pathways and policy choices related to food systems (see Figure 7.1 and Figure 7.2). As outlined in Chapter 5, key aspects of food security are food availability, access to food, utilisation of food, and stability of food systems.

While comprehensive reviews of policy are rare and additional data is needed (Adu et al. 2018), evidence indicates the result of food security interventions vary widely due to differing values underlying the design of instruments. A large portfolio of measures is available to shape outcomes in these areas from the use of tariffs or subsidies to payments for production practices (OECD 2018). In the past, efforts to increase food production through significant investment in agricultural research including crop improvement have benefited farmers by increasing yields and reducing losses, and have helped consumers by lowering food prices (Pingali 2012, 2015; Alston and Pardey 2014; Popp et al. 2013). Public spending on agriculture research and development has been more effective at raising sustainable agriculture productivity than irrigation or fertiliser subsidies (OECD 2018). Yet, on average between 2015 and 2017, governments spent only around 14% of total agricultural support on services which includes physical and knowledge infrastructure, transport and ICT.

In terms of increasing food availability and supply, producer support, including policies mandating subsidies or payments, have been used to boost production of certain commodities or protect ecosystem services. Incentives can distort markets and farm business decisions in both negative and positive ways. For example, the European Union promotes meat and dairy production through voluntary coupled direct payments. These do not yet internalise external damage to climate, health, and groundwater (Velthof et al. 2014; Bryngelsson et al. 2016). In most countries, producer support has been declining since the mid-1990s (OECD 2018). Yet new evidence indicates that a government policy supporting producer subsidy could encourage farmers to adopt new technologies and reduce GHG reductions in agriculture (medium evidence, high agreement). However, this will require large capital (Henderson 2018). Since a 1995 reform in its Forest Law, Costa Rica has effectively used a combination of fuel tax, water tax, loans and agreements with companies, to pay landowners for agroforestry, reforestation and sustainable forest management (Porras and Asquith 2018). Inland capture fisheries and aquaculture are an integral part of nutrition security and livelihoods for large numbers of people globally (Welcomme et al. 2010: Hall et al. 2013; Tidwell and Allan 2001; Youn et al. 2014) and are increasingly vulnerable to climate change and competing land and water use (Allison et al. 2009; Youn et al. 2014). Future production may increase in some high-latitude regions (low confidence) but production is likely to decline in low latitude regions under future warming (high confidence) (Brander and Keith 2015; Brander 2007). However over-exploitation and degradation of rivers has resulted in a decreasing trend in contribution of capture fisheries its contribution to protein security in comparison to managed aquaculture (Welcomme et al. 2010). Aquaculture however competes for land and water resources with many negative ecological and environmental impacts (Verdegem and Bosma 2009; Tidwell and Allan 2001). Inland capture fisheries are undervalued in national and regional food security, ecosystem services and economy, are data deficient and are neglected in terms of supportive policies at national levels and absent in Sustainable Development Goals (Cooke et al. 2016; Hall et al. 2013; Lynch et al. 2016). Revival of sustainable capture fisheries and converting aquaculture to environmentally less

- damaging management regimes is likely to succeed by investment in recognition of their importance,
- 2 improved valuation and assessment, secure tenure and adoption of social, ecological and technological
- 3 guidelines besides upstream-downstream river basin cooperation and maintenance of ecological flow
- 4 regimes in rivers (Youn et al. 2014; Mostert et al. 2007; Ziv et al. 2012; Hurlbert and Gupta 2016; Poff
- 5 et al. 2003; Thomas 1996; FAO 2015a).
- 6 Extension services, and policies supporting agricultural extension systems, are also critical. Smallholder
- 7 farmer-dominated agriculture is currently the backbone of global food security in the developing world.
- 8 Without education and incentives to manage land and forest resources in a manner that allows
- 9 regeneration of both the soils and wood stocks, smallholder farmers tend to generate income through
- inappropriate land management practices, engage in agricultural production on unsuitable land and use
- fertile soils, timber and firewood for brick production and construction and secondly engage in charcoal
- production (deforestation) as a coping mechanism (increasing income) against food deficiency
- 13 (Munthali and Murayama 2013). Through extension services, governments can play a proactive role in
- providing information on climate and market risks, animal and plant health. Farmers with greater access
- to extension training retain more crop residues for mulch on their fields (Jaleta et al. 2015, 2013;
- 16 Baudron et al. 2014).
- Food security cannot be achieved by increasing food availability alone. Policy instruments, which
- 18 increase access to food at the household level, include safety net programming and universal basic
- income. The graduation approach, developed and tested over the past decade using randomised control
- trials in six countries, has lasting positive impacts on income, as well as food and nutrition security
- 21 (Banerjee et al. 2015; Raza and Poel 2016) (robust evidence, high agreement). The graduation approach
- 22 layers and integrates a series of interventions designed to help the poorest: consumption support in the
- form of cash or food assistance, transfer of an income generating asset (such as a livestock) and training
- on how to maintain the asset, assistance with savings and coaching or mentoring over a period of time
- 25 to reinforce learning and provide support. Due to its success, the graduation approach is now being
- scaled up, now used in over 38 countries and included by an increasing number of governments in social
- safety-net programs (Hashemi, S.M. and de Montesquiou 2011).
- 28 At the national and global level, food price and trade policies impact access to food. Fiscal policies,
- such as taxation, subsidies, or tariffs, can be used to regulate production and consumption of certain
- 30 foods and can affect environmental outcomes. In Denmark, tax on saturated fat content of food adopted
- 31 to encourage healthy eating habits accounted for 0.14% of total tax revenues between 2011 and 2012
- 32 (Sassi et al. 2018). A global tax on GHG emissions for example has large mitigation potential and will
- 33 generate tax revenues, but may also result in large reductions in agricultural production (Henderson
- 34 2018). Consumer-level taxes on GHG intensive food may be applied to address competitiveness issues
- between different countries, if some countries use taxes while others do not. However, increases in
- prices might impose disproportionate financial burdens on low-income households, and may not be
- brees finglit impose disproportionate financial outdoors on low-medicine nouseholds, and may not be
- publicly acceptable. A study examining the relationship between food prices and social unrest found
- that between 1990 and 2011, food price increases have led to increases in social unrest, whereas food
- price volatility has not been associated with increases in social unrest (Bellemare 2015).
- 40 Interventions that allow people to maximise their productive potential while protecting the ecosystem
- services may not ensure food security in all contexts. Some household land holdings are so small that
- 42 self-sufficiency is not possible (Venton 2018). Value chain development has in the past increased farm
- income but delivered fewer benefits to vulnerable consumers (Bodnár et al. 2011). Ultimately, a mix of
- 44 production activities and consumption support is needed. Consumption support can be used to help
- achieve the second important element of food security access to food.
- 46 Agricultural technology transfer can help optimise food and nutrition security. Policies that affect
- 47 agricultural innovation span sectors and include "macro-economic policy-settings; institutional
- 48 governance; environmental standards; investment, land, labor and education policies; and incentives for
- investment, such as a predictable regulatory environment and robust intellectual property rights".
- 50 The scientific community can partner across sectors and industries for better data sharing, integration,
- and improved modelling and analytical capacities (Janetos et al. 2017; Lunt et al. 2016). To better
- 52 predict, respond to and prepare for concurrent agricultural failures, and gain a more systematic

- assessment of exposure to agricultural climate risk, large data gaps need to be filled, as well as gaps in
- 2 empirical foundation and analytical capabilities (Janetos et al. 2017; Lunt et al. 2016). Data required
- 3 include global historical datasets, many of which are unreliable, inaccessible, or not available (Maynard
- 4 2015; Lunt et al. 2016). Participation in co-design for scenario planning can build social and human
- 5 capital while improving understanding of food system risks and creating innovative ways for
- 6 collectively planning for more equitable and resilient food system (Himanen et al. 2016; Meijer et al.
- 7 2015; Van Rijn et al. 2012).

17

18

19

- 8 Demand management for food, including promoting healthy diets, reducing food loss and waste, is
- 9 covered in Chapter 5. There is a gap in knowledge regarding what policies and instruments support
- 10 demand management. There is robust evidence and robust agreement that changes in household wealth
- and parents' education can drive changes in diet and improvements in nutrition (Headey et al. 2017).
- Bangladesh has managed to sustain a rapid reduction in the rate of child undernutrition for at least two
- decades. Rapid wealth accumulation and large gains in parental education are the two largest drivers of
- 15 decades. Rapid wealth accumulation and large gains in parental education are the two largest drivers of
- change (Headey et al. 2017). Educating consumers, and providing affordable alternatives, will be
- critical to changing unsustainable food use habits relevant to climate change.

7.5.2.2. Policies to secure social protection

There is *medium evidence and high agreement* from all regions of the world that safety nets and social protection schemes can provide stability which prevents and reduces abject poverty (Barrientos 2011;

- Hossain 2018) (Cook and Pincus 2015; Huang and Yang 2017; Slater 2011; Sparrow et al. 2013;
- 20 Rodriguez-Takeuchi and Imai 2013; Bamberg et al. 2018) in the face of climatic stressors and land
- 21 change (Davies et al. 2013; Cutter et al. 2012b; Pelling 2011; Ensor 2011).
- 22 The World Bank estimates that globally social safety net transfers have reduced the absolute poverty
- 23 gap by 45% and the relative poverty gap by 16% (World Bank 2018). Adaptive social protection builds
- 24 household capacity to deal with shocks as well as the capacity of social safety nets to respond to shocks.
- 25 For low-income communities reliant on land and climate for their livelihoods and wellbeing, social
- 26 protection provides a way for vulnerable groups to manage weather and climatic variability and
- 27 deteriorating land conditions to household income and assets (robust evidence, high agreement) (Baulch
- et al. 2006; Barrientos 2011; Harris 2013; Fiszbein et al. 2014; Kiendrebeogo et al. 2017; Kabeer et al.
- 29 2010; FAO 2015b; Warner et al. 2018)(World Bank 2018).
- 30 Life cycle approaches to social protection are one approach, which some countries (such as Bangladesh)
- 31 are using when developing national social protection policies. These policies acknowledge that
- 32 households face risks across the life cycle from which they need to be protected. If shocks are
- persistent, or occur numerous times, then policies can address concerns of a more structural nature
- 34 (Glauben et al. 2012). Barrett (2005), for example, distinguishes between the role of safety nets (which
- 35 include programs such as emergency feeding programs, crop or unemployment insurance, disaster
- 36 assistance, etc.) and cargo nets (which include land reforms, targeted microfinance, targeted school
- feeding program, etc.). While the former prevents non-poor and transient poor from becoming
- 38 chronically poor, the latter is meant to lift people out of poverty by changing societal or institutional
- 39 structures. The graduation approach has adopted such systematic thinking with successful results
- 40 (Banerjee et al. 2015).
- 41 Social protection systems can provide buffers against shocks through vertical or horizontal expansion,
- piggybacking on pre-established programmes, aligning social protection and humanitarian systems or
- refocusing existing resources (Wilkinson et al. 2018; O'Brien, C.O., Scott, Z., Smith, G., Barca, V.,
- Kardan, A., Holmes, R. Watson 2018); (Jones and Presler-Marshall 2015). There is increasing evidence
- 45 that forecast-based financing, linked to a social protection, can be used to enable anticipatory actions
- based on forecast triggers and guaranteed funding ahead of a shock (Jjemba et al. 2018). Accordingly
- 47 scaling up social protection based on an early warning could enhance timeliness, predictability and
- 48 adequacy of social protection benefits (Kuriakose et al. 2012; Costella et al. 2017a; Wilkinson et al.
- 49 2018; O'Brien, C.O., Scott, Z., Smith, G., Barca, V., Kardan, A., Holmes, R. Watson 2018).
- 50 Countries at high-risk of natural disasters often have lower safety net coverage percent (World Bank
- 51 2018), and there is *medium evidence and medium agreement* that those countries with few financial and

1 other buffers have lower economic and social performance (Cutter et al. 2012b; Outreville 2011a). 2 Social protection systems have also been seen as an unaffordable commitment of public budget in many 3 developing and low-income countries (Harris 2013). National systems may be disjointed and piecemeal. 4 and subject to cultural acceptance and competing political ideologies (Niño-Zarazúa et al. 2012). For 5 example. Liberia and Madagascar each have five different public works programs, each with different 6 donor organisations and different implementing agencies (Monchuk 2014). These implementation 7 shortcomings mean that positive effects of social protection systems might not be robust enough to 8 shield recipients completely against the impacts of severe shocks or from long-term losses and damages 9 from climate change (limited evidence, high agreement) (Davies et al. 2009; Umukoro 2013; Béné et al. 10 2012; Ellis et al. 2009).

There is increasing support for establishment of public-private safety nets to address climate related shocks which are augmented by proactive preventative (adaptation) measures and related risk transfer instruments that are affordable to the poor (Kousky et al. 2018b). Studies suggest that adaptive capacity of communities have improved with regard to climate variability like drought when ex-ante tools including insurance have been employed holistically; providing insurance in combination with early warning and institutional and policy approaches that aim to reduce livelihood and food insecurity as well as strengthen social structures(Shiferaw et al. 2014; Lotze-Campen and Popp 2012). Bundling insurance with early warning and seasonal forecasting can reduce the cost of insurance premiums (Daron and Stainforth 2014). The regional risk insurance scheme Africa Risk Capacity has the potential to significantly reduce the cost of insurance premiums (Siebert 2016) while bolstering contingency planning against food insecurity.

Work-for-insurance programs applied in the context of social protection have been shown to improve livelihood and food security in Ethiopia (Berhane 2014; Mohmmed et al. 2018) and Pakistan. The R4 Rural Resilience Program in Ethiopia is a widely cited example of a program that serves the most vulnerable and includes aspects of resource management, access by the poor to financial services including insurance and savings (Linnerooth-bayer et al. 2018). Weather index insurance (such as index based crop insurance) is being presented to low-income farmers and pastoralists in developing countries (e.g., Ethiopia, India, Kazakhstan, China, South Asia) to complement informal risk sharing, reducing the risk of lost revenue associated with variations in crop yield, and provide an alternative to classic insurance (Bogale 2015a; Conradt et al. 2015; Dercon et al. 2014; Greatrex et al. 2015; Mcintosh et al. 2013). The ability of insurance to contribute to adaptive capacity depends on the overall risk management and livelihood context of households — studies find that rain fed agriculturalists and foresters with more years of education and credit but limited off-farm income are more willing to pay for insurance than households who have access to remittances (such as from family members who have migrated) (Bogale 2015a; Gan et al. 2014; Hewitt et al. 2017; Nischalke 2015). In Europe, modelling suggests that insurance incentives such as vouchers would be less expensive than total incentivised damage reduction and may reduce residential flood risk by 12% in Germany and 24% by 2040 (Hudson et al. 2016).

38 39 40

41

42

43

4445

46

47 48

49

50

51

11

12

13

14

15 16

17

18

19

20 21

22

23

24

25

26

27

28

29

30

31

32

33

34 35

36

37

7.5.3. Policies Responding to Climate Related Extremes

7.5.3.1. Risk Management Instruments

Risk management addressing climate change has broadened to include mitigation, adaptation and disaster preparedness in a process of risk management through instruments facilitating contingency and cross sectoral planning (Hurlimann and March 2012; Oels 2013), social community planning, and strategic, long term planning (Serrao-Neumann et al. 2015a). A comprehensive consideration integrates principles from informal support mechanisms to enhance formal social protection programming (Mobarak and Rosenzweig 2013; Stavropoulou et al. 2017) such that the social safety net, disaster risk management, and climate change adaptation are all considered to enhance livelihoods of the chronic poor (see char dwellers and recurrent floods in Jamuna and Brahmaputra basins of Bangladesh (Awal 2013) (see also 7.5.7). Iterative risk management is an on-going process of assessment, action, reassessment and response (Mochizuki et al. 2015) (see 7.6.2 and 7.7.3).

- 1 Important elements of risk planning include education, creation of hazard and risk maps; important
- 2 elements of predicting include hydrological and meteorological monitoring to forecast weather,
- 3 seasonal climate forecasts, aridity, flood and extreme weather; effective responding requires robust
- 4 communication systems that pass on information to enable response (Cools et al. 2016).
- 5 Gauging effectiveness of policy instruments is challenging. Timescale may influence outcomes. To
- 6 evaluate effectiveness researchers, program managers and communities strive to develop consistency,
- 7 comparability, comprehensiveness and coherence in their tracking. In other words, practitioners utilise
- 8 a consistent and operational conceptualisation of adaptation; focus on comparable units of analysis;
- 9 develop comprehensive datasets on adaptation action; and be coherent with our understanding of what
- 10 constitutes real adaptation (Ford and Berrang-Ford 2016). Increasing the use of systematic reviews or
- 11 randomised evaluations will also be helpful (Alverson and Zommers 2018).
- 12 Many risk management policy instruments are referred to by the International Organization of
- Standardization which lists risk management principles, guidelines, and frameworks for explaining the 13
- 14 elements of an effective risk management program (ISO 2009). The standard provides practical risk
- 15 management instruments and makes a business case for risk management investments (McClean et al.
- 2010). Insurance addresses impacts associated with extreme weather events (storms, floods, droughts, 16
- 17 temperature extremes), but it can provide disincentives for reducing disaster risk at the local level
- 18 through the transfer of risk spatially to other places or temporally to the future (Cutter et al. 2012b) and
- 19 uptake is unequally distributed across regions and hazards (Lal et al. 2012). Insurance instruments (see
- 20 7.5.2 and 7.5.6) can take many forms (traditional indemnity based, market based crop insurance,
- 21 property insurance), and some are linked to livelihoods sensitive to weather as well as food security
- 22 (linked to social safety net programs) and ecosystems (coral reefs and mangroves). Insurance
- 23 instruments can also provide a framework for risk signals to adaptation planning and implementation
- 24 and facilitate financial buffering when climate impacts exceed current capabilities to manage delivered
- 25 through both public and private finance (Bogale 2015b; Greatrex et al. 2015; Surminski et al. 2016). A
- 26 holistic consideration of all instruments responding to extreme impacts of climate change (drought,
- 27 flood etc.) is required when assessing if policy instruments are promoting livelihood capitals and
- 28 contributing to the resilience of people and communities (Hurlbert 2018b). This holistic consideration
- 29 of policy instruments leads to a consideration of risk governance (see 7.7).
- 30 Early warning systems are critical policy instruments for protecting lives and property, adapting to
- 31 climate change, and effecting adaptive climate risk management (high confidence) (Selvaraju 2011;
- 32 Cools et al. 2016; Travis 2013; Henriksen et al. 2018; Seng 2013; Kanta Kafle 2017; Garcia and
- 33 Fearnley 2012). Early warning systems exist at different levels and for different purposes including the
- 34 FAO global Information and Early Warning System (GIEWS) on food and agriculture, USAID Famine,
- 35 national and local extreme weather, species extinction, community based flood and landslide, and
- 36 informal pastoral drought early warning systems (Kanta Kafle 2017). Medium term warning systems
- 37 can identify areas of concern, hotspots of vulnerabilities and sensitivities, or critical zones of land
- 38 degradation (areas of concern)(see chapter 6) critical to reduce risks over five to ten years (Selvaraju
- 39
- 2012). Early warning systems for dangerous climate shifts are emerging with considerations of rate of
- 40 onset, intensity, spatial distribution and predictability. Growing research in the area is considering
- positive and negative lessons learned from existing hazard early warning systems including lead time 41
- 42 and warning response (Travis 2013).
- 43 For effectiveness, communication methods are best adapted to local circumstances, religious and
- 44 cultural based structures and norms, information technology, and local institutional capacity (Cools et
- 45 al. 2016; Seng 2013). Considerations of governance or the actors and architecture within the socio-
- ecological system, is an important feature of successful early warning system development (Seng 2013). 46
- 47 Effective early warning systems consider the critical links between hazard monitoring, risk assessment,
- 48 forecasting tools, warning and dissemination (Garcia and Fearnley 2012). These effective systems

incorporate local context by defining accountability, responsibility, acknowledging the importance of risk perceptions and trust for an effective response to warnings. Although increasing levels and standardisation nationally and globally is important, revising these systems through participatory approaches cognizant of the tension with technocratic approaches improves success (Cools et al. 2016; Henriksen et al. 2018; Garcia and Fearnley 2012).

7.5.3.2. Drought related risk minimising instruments

A more detailed review of drought instruments, and three broad policy approaches for responding to drought, is provided in Cross-chapter Box 5: Case study on policy drought in Chapter 3. Three broad approaches include: (1) early warning systems and response to the disaster of drought (through instruments such as disaster assistance or crop insurance); (2) disaster response ex-ante preparation (through drought preparedness plans); and (3) drought risk mitigation (proactive polices to improve water use efficiency, make adjustments to water allocation, funds or loans to build technology such as dugouts or improved soil management practices).

Drought plans are still predominantly reactive crisis management plans rather than proactive risk management and reduction plans. Reactive crisis management plans treat only the symptoms and are inefficient drought management practices. More efficient drought preparedness instruments are those that address the underlying vulnerability associated with the impacts of drought thereby building agricultural producer adaptive capacity and resilience (*high confidence*)(Cross-chapter Box 5: Case study on policy drought, chapter 3).

7.5.3.3. Fire related risk minimising instruments

There is *robust evidence and high agreement* that fire strategies need to be tailored to site specific conditions in an adaptive application that is assessed and reassessed over time (Dellasala et al. 2004; Rocca et al. 2014). Strategies for fire management include fire suppression, prescribed fire and mechanical treatments (such as thinning the canopy), and allowing wildfire with little or no active management (Rocca et al. 2014). Fire supression can degrade the effectiveness of forest fire management in the long run (Collins et al. 2013).

Different forest types have different fire regimes and require different fire management policies (Dellasala et al. 2004). For instance, Cerrado, a fire dependent savannah, utilises a fire management policy different than the fire suppression policy (Durigan and Ratter 2016). The choice of strategy depends on local considerations including land ownership patterns, dynamics of local meteorology, budgets, logistics, federal and local policies, tolerance for risk and landscape contexts. In addition there are trade-offs among the management alternatives and often no single management strategy will simultaneously optimise ecosystem services including water quality and quantity, carbon sequestration, or run off erosion prevention (Rocca et al. 2014).

7.5.3.4. Flood related risk minimising instruments

Flood risk management consists of command and control measures including spatial planning and engineered flood defences (Filatova 2014), financial incentive instruments issued by regional or national governments to facilitate cooperative approaches through local planning enhancing community understanding and political support for safe development patterns and building standards, and regulations requiring local government participation and support for local flood planning (Burby and May 2009). However, Filatova (2014) found that if autonomous adaptation is downplayed, people are more likely to make land use choices that collectively lead to increased flood risks and leave costs to governments. Taxes and subsidies that do not encourage (and even counter) perverse behaviour (such as rebuilding in flood zones) are important instruments mitigating this cost to government. Flood insurance has been found to be maladaptive as it encourages rebuilding in flood zones (O'Hare et al. 2016)) and government flood disaster assistance negatively impacts average insurance coverage the following year (Kousky et al. 2018a). Modifications to flood insurance can counter perverse behaviour. One example is the provision of discounts on flood insurance for localities that undertake one of 18

flood mitigation activities including structural mitigation (constructing dykes, dames, flood control reservoirs, and non-structural initiaves such as point source control and watershed management efforts, education and maintenance of flood-related databases (Zahran et al. 2010). Flood insurance that provides incentives for flood mitigation, marketable permits and transferable development rights (see case study of Flood and Food Security in Section 7.7) instruments can provide price signals to stimulate autonomous adaptation, countering barriers of path dependency, and the time lag between private investment decisions and consequences (Filatova 2014). To build adaptive capacity, consideration needs to be made of policy instruments responding to flood including flood zone mapping, land use planning, flood zone building restrictions, business and crop insurance, and disaster assistance payments, and preventative instruments including environmental farm planning (including soil and water management (see Chapter 6)) and farm infrastructure projects, and recovery from debilitating flood losses ultimately through bankruptcy (Hurlbert 2018a). Non-structural measures have been found to advance sustainable development as they are more reversible, commonly acceptable and environmentally friendly (Kundzewicz 2002).

15

16

17

18

19

20

21

22

23 24

25

26 27

28

29

30

31 32

33

34

35

36

37

38

39

41

42

43 44

45

46

1 2

3

4

5

6

7

8

9

10

11

12

13

14

7.5.4. Policies Responding to GHG fluxes

7.5.4.1. **GHG** fluxes and climate change mitigation

Pathways reflecting current nationally stated mitigation ambitions as submitted under the Paris Agreement would not limit global warming to 1.5°C with no or limited overshoot, but instead result in a global warming of about 3°C by 2100 with warming continuing afterwords (IPCC 2018d). Reversing warming after an overshoot of .2°C or larger during this century would require deployment of CDR at rates and volumes that might not be achievable given considerable implementation challenges (IPCC 2018d). This significant gap (Höhne et al. 2017; Rogelj et al. 2016) creates a significant risk of global warming impacting land degradation, desertification, and food security (see 7.3;(IPCC 2018d). Action can be taken by 2030 adopting already known cost effective technology (United Nations Environment Programme 2017), improving the finance, capacity building, and technology transfer mechanisms of the UNFCCC, improving food security (listed by 73 nations in their NDCs) and nutritional security (listed by 25 nations) (Richards, M., Bruun, T.B., Campbell, B.M., Gregersen, L.E., Huyer 2015). UNFCCC Decision 1.CP21 reaffirmed the UNFCCC target that 'developed country parties provide USD 100 billion annually by 2020 for climate action in developing countries' (Rajamani 2011) and a new collective quantified goal above this floor is to be set taking into account the needs and priorities of developing countries (Fridahl and Linnér 2016).

Mitigation policy instruments to address this shortfall include financing mechanisms, carbon pricing, cap and trade or emissions trading, and technology transfer. While climate change is a global commons problem containing free-riding problems, cost effective international policies that insure countries get the most environmental benefit out of mitigation investments promote an international climate policy regime (Nordhaus 1999; Aldy and Stavins 2012). Carbon pricing instruments may provide an entry point for inclusion of agricultural appropriate carbon instruments. Models of cost efficient distribution of mitigation across regions and sectors typically employ a global uniform carbon price, but such

40 treatment in the agricultural sector may impact food security (see 7.5.4.4).

One policy initiative to advance climate mitigation policy coherence (see 7.5.8) in this section is the phase out of subsidies for fossil fuel production. The G20 agreed in 2009, and the G7 agreed in 2016, to phase out these subsidies by 2025. Subsidies include lower tax rates or exemptions and rebates of taxes on fuels used by particular consumers (diesel fuel used by farming, fishing etc.), types of fuel, or how fuels are used. The OECD estimates the overall value of these subsides to be between USD 160-200 billion annually between 2010 and 2014 (OECD 2015). The phase out of fossil fuel subsidies has

- 1 important economic, environmental and social benefits. Coady et al. (2017) estimate the economic and
- 2 environmental benefits of reforming fossil fuel subsidies could be valued worldwide at USD 4.9 trillion
- 3 in 2013, and USD 5.3 trillion in 2015. Eliminating subsidies could have reduced emissions by 21% and
- 4 raised 4% of global GDP as revenue (in 2013) and improved social welfare (Coady et al. 2017).
- 5 Legal instruments addressing perceived deficiencies in climate change mitigation include human rights
- 6 and liability. Developments in attribution science are improving the ability to detect human influence
- 7 on extreme weather and Marjanac et al. (2017) argue this broadens the legal duty of government,
- 8 business and others to manage foreseeable harms and may lead to more climate change litigation
- 9 (Marjanac et al. 2017). Peel and Osofsky (2017) argue that courts are becoming increasingly receptive
- to employ human rights claims in climate change lawsuits (Peel and Osofsky 2017); citizen suits in
- domestic courts are not a universal phenomenon and even if unsuccessful, Estrin (2016) concludes they
- are important in underlining the high level of public concern.

7.5.4.2. Mitigation instruments

Similar instruments for mitigation could be applied to the land sector as in other sectors, including market-based measures such as taxes and cap and trade systems; as well as standards and regulations; subsidies and tax credits; information instruments and management tools; R&D investment; and voluntary compliance programmes, but few regions have implemented agricultural mitigation instruments (Cooper et al. 2013). Existing regimes focus on subsidies, grants and incentives, and

Market-based instruments

voluntary offset programmes.

13

14

15

16 17

18

19

20

21

22

23

24

25

26

27

28

29

30

31

32

33

34

35

36

37

38 39

40

41

Although carbon pricing is recognised to be an important cost-effective instrument in a portfolio of climate policies (Aldy et al. 2010) (*high evidence, high agreement*), as yet no country is exposing their agricultural sector emissions to carbon pricing in any comprehensive way. A carbon tax, fuel tax, and carbon markets (cap and trade system or Emissions Trading Scheme (ETS), or baseline and credit schemes, and voluntary markets) are predominant policy instruments that implement carbon pricing. The advantage of carbon pricing is environmental effectiveness at relatively low cost (Baranzini et al. 2017; Fawcett et al. 2014) (*high evidence, high agreement*). Furthermore, carbon pricing could be used to raise revenue to reinvest in public spending, either to help certain sectors transition to lower carbon systems, or to invest in public spending unrelated to climate change. Both of these options may make climate policies more attractive and enhance overall welfare (Siegmeier et al. 2018), but there is as yet no evidence of the effectiveness of emissions pricing in agriculture (Grosjean et al. 2018). There is however, a clear need for progress in this area as without effective carbon pricing, the mitigation potential identified in chapters 5 and 6 of this report will not be realised (Boyce 2018)(*high evidence, high agreement*).

The price may be set at the Social Cost of Carbon (the incremental impact of emitting an additional tonne of CO₂, or the benefit of slightly reducing emissions), but estimates of the SCC vary widely and are contested (Pezzey 2019) (*high evidence, high agreement*). An alternative to the SCC includes a pathways approaches that sets an emissions target and estimates the Carbon prices required to achieve this at the lowest possible cost (Pezzey 2019). Theoretically, higher costs throughout the entire economy result in reduction of carbon intensity as consumers and producers adjust their decisions in relation to prices corrected to reflect the climate externality (Baranzini et al. 2017).

Both carbon taxes and cap and trade systems can reduce emissions, but cap and trade systems are generally more cost effective (*medium evidence*, *high agreement*) (Haites 2018a). In both cases, the design of the system is critical to its effectiveness at reducing emissions (Bruvoll and Larsen 2004; (Lin and Li 2011)) (*high evidence*, *high agreement*). The trading system allows the achievement of emission reductions in the most cost-effective manner possible and results in a market and price on emissions that create incentives for the reduction of carbon pollution. The way allowances are allocated in a cap

- and trade system is critical to its effectiveness and equity. Free allocations can be provided to trade-1
- 2 exposed sectors such as agriculture either through historic allocations or output based; the choice of
- 3 which has important implications (Ouirion 2009). Output based allocations may be most suitable for
- 4 agriculture also minimising leakage risk (see below) (Grosjean et al. 2018) (Quirion 2009). There is
- 5 medium evidence and high agreement that properly designed, a cap and trade system can be a powerful
- policy instrument (Wagner 2013) and may collect more rents than a variable carbon tax (Siegmeier et 6
- 7 al. 2018; Schmalensee and Stavins 2017).
- 8 In the land sector carbon markets are challenging to implement. Although several countries and regions
- 9 have ETSs in place (for example the EU, Switzerland, the Republic of Korea, Quebec in Canada,
- California in the USA (Narassimhan et al. 2018)), none have included non-CO₂ (methane and nitrous 10
- 11 oxide) emissions from agriculture. New Zealand is the only country currently considering ways to
- 12 incorporate agriculture into its ETS (see Case Study on the New Zealand Emissions Trading Scheme).
- 13 Three main reasons explain the lack of implementation to date:
- 14 1. The large number of heterogeneous buyers and sellers, combined with the difficulties of monitoring,
- 15 reporting and verification (MRV) of emissions from biological systems introduce potentially high levels
- of complexity (and transaction costs). Effective policies therefore depend on advanced MRV systems 16
- 17 which are lacking in many (particularly developing) countries (Wilkes et al. 2017). This is discussed
- 18 in more detail in the Case Study on the New Zealand Emissions Trading Scheme.
- 19 2. Adverse distributional consequences (Grosjean et al. 2018) (medium evidence, high agreement).
- 20 Distributional issues depend, in part, on the extent that policy costs can be passed on to consumers, and
- 21 there is medium evidence and medium agreement that social equity can be increased through a
- 22 combination of non-market and market-based instruments (Haites 2018b).
- 23 3. Regulation, market-based or otherwise, adopted in only one jurisdiction and not elsewhere may result
- 24 in 'leakage' or reduced effectiveness – where production relocates to weaker regulated regions,
- 25 potentially reducing the overall environmental benefit. Although modelling studies indicate the
- 26 possibility of leakage following unilateral agricultural mitigation policy implementation (e.g. Fellmann
- 27 et al. 2018), there is no empirical evidence from the agricultural sector yet available. Analysis from
- 28 other sectors shows an overestimation of the extent of carbon leakage in modelling studies conducted
- 29 before policy implementation compared to evidence after the policy was implemented (Branger and
- 30 Ouirion 2014). Options to avoid leakage include border adjustments (emissions in non-regulated
- 31 imports are taxed at the border, and payments made on products exported to non-regulated countries
- 32 are rebated); differential pricing for trade-exposed products and; output based allocation (which 33 effectively works as a subsidy for trade-exposed products). Modelling shows that border adjustments
- 34 are the most effective at reducing leakage, but may exacerbate regional inequality (Böhringer et al.
- 35 2012) and through their trade-distorting nature may contravene WTO rules. The opportunity for leakage
- 36 would be significantly reduced ideally through multi-lateral commitments (Fellmann et al. 2018)
- 37 (medium evidence, high agreement) but could also be reduced through regional or bi-lateral
- 38 commitments within trade agreements.

41

42

43 44

45

Case study: Including agriculture in the Emissions Trading Scheme in New Zealand

is generally greater acceptance of the need for climate policies for agriculture.

New Zealand has a high proportion of agricultural emissions at 49% (Ministry of the Environment 2018) - the next highest developed country agricultural emitter is Ireland at around 32% (EPA 2018) - and is considering to incorporate agricultural non-CO₂ gases into the existing national ETS. In the original design of the ETS in 2008, agriculture was intended to be included from 2013, but successive Governments deferred the inclusion (Kerr and Sweet 2008) due to concerns about competitiveness, lack of mitigation options and the level of opposition from those potentially affected (Cooper and Rosin 2014). Now though, as the country's agricultural emissions are 12% above 1990 levels, and the country's total gross emissions have increased 19.6% above 1990 levels (New Zealand Ministry for the Environment 2018), there is a recognition that without any targeted policy for agriculture, only 52% of the country's emissions face any substantive incentive to mitigate (Narassimhan et al. 2018). Including agriculture in the ETS is one option to provide incentives for emissions reductions in that sector. Other options are discussed in Section 7.5.4. Although some producer groups raise concern that including agriculture will place New Zealand producers at a disadvantage compared with their international competitors who do not face similar mechanisms (New Zealand Productivity Commission 2018), there

The inclusion of non-CO₂ emissions from agriculture within an ETS is potentially complex however, due to the large number of buyers and sellers if obligations are placed at farm level, and different choices of how to estimate emissions from biological systems in cost-effective ways. New Zealand is currently investigating practical and equitable approaches to include agriculture through advice being provided by the Interim Climate Change Committee (ICCC 2018). Main questions centre around the point of obligation for buying and selling credits, where trade-offs have to be made between providing incentives for behaviour change at farm level and the cost and complexity of administering the scheme (Agriculture Technical Advisory Group 2009; Kerr and Sweet 2008). The two potential points of obligation are at the processor level or at the individual farm level. Setting the point of obligation at the processor level means that farmers would face limited incentive to change their management practices, unless the processors themselves rewarded farmers for lowered emissions. Setting it at the individual farm level would provide a direct incentive for farmers to adopt mitigation practices, however the reality of having thousands of individual points of obligation would be administratively complex and could result in high transaction costs (Beca Ltd 2018).

Monitoring, reporting and verification (MRV) of agricultural emissions presents another challenge especially if emissions have to be estimated at farm level. Again, trade-offs have to be made between accuracy and detail of estimation method and the complexity, cost and audit of verification (Agriculture Technical Advisory Group 2009).

The ICCC is also exploring alternatives to an ETS to provide efficient abatement incentives (ICCC 2018).

Some discussion in New Zealand also focuses on a differential treatment of methane compared to nitrous oxide, Methane is a short-lived gas with a perturbation lifetime of twelve years in the atmosphere; nitrous oxide on the other hand is a long-lived gas and remains in the atmosphere for 114 years (Allen et al. 2016). Long-lived gases have a cumulative and essentially irreversible effect on the climate (IPCC 2014b) so their emissions need to reduce to net-zero in order to avoid climate change. Short-lived gases however could potentially be reduced to a certain level and then stabilised and would not contribute further to warming, leading to suggestions of treating these two gases separately in the ETS or alternative policy instruments, possibly setting different budgets and targets for each (New Zealand Productivity Commission 2018). Reisinger et al. (2013) demonstrate that different metrics can have important implications globally and potentially at national and regional scales on the costs and levels of abatement.

While the details are still being agreed on in New Zealand, almost 80% of NDCs committed to action on mitigation in agriculture (FAO 2016), so countries will be looking for successful examples.

Australia's Emissions Reduction Fund, and the preceding Carbon Farming Initiative, are an example of a baseline-and-credit scheme, which set an emissions intensity baseline and creates credits for activities that generate emissions below the baseline, effectively a subsidy (Freebairn 2016). It is a voluntary scheme, and has potential to create real and additional emission reductions through projects reducing emissions and sequestering carbon (Verschuuren 2017) (*low evidence*, *low agreement*). Key success factors in the design of such an instrument are policy-certainty for at least ten to twenty years, regulation that focuses on projects and not uniform rules, automated systems for all phases of the projects, and a wider focus of the carbon farming initiative on adaptation, food security, sustainable farm business, and creating jobs (Verschuuren 2017). A recent review highlighted the issue of permanence and reversal, and recommended that projects detail how they will maintain carbon in their projects and deal with the risk of fire.

7.5.4.3. Technology transfer and land use sectors

Technology transfer has been part of the UNFCCC process since its inception and is a key element of international climate mitigation and adaptation efforts under the Paris Agreement. The IPCC definition of Technology transfer includes transfer of knowledge and technological cooperation (see Glossary) and can include modifications to suit local conditions and/or integration with indigenous technologies (Metz et al. 2000). This definition suggests greater heterogeneity in the applications for climate mitigation and adaptation, especially in land use sectors where indigenous knowledge may be important for long-term climate resilience Nyong et al. (2007). For land use sectors, the typical reliance on trade and patent data for empirical analyses is generally not feasible as the "technology" in question is often related to resource management and is neither patentable nor tradable (Glachant and Dechezleprêtre 2017) and ill-suited to provide socially beneficially innovation for poorer farmers in developing countries (Lybbert and Sumner 2012; Baker, Dean; Jayadev, Arjun; Stiglitz 2017).

Technology transfer has contributed to emissions reductions (*medium confidence*). A detailed study for nearly 4000 Clean Development Mechanism (CDM) projects showed that 39% of projects had a stated and actual technology transfer component, accounting for 59% of emissions reductions; however, the more land-intensive projects (e.g., afforestation, bioenergy) showed lower percentages (Murphy et al. 2015). Bioenergy projects that rely on agricultural residues offer substantially more development benefits than those based on industrial residues from forests (Lee and Lazarus 2013). Energy projects tended to have a greater degree of technology transfer under the CDM compared to non-energy projects (Gandenberger et al. 2016). However, longer-term cooperation and collaborative R&D approaches to technology transfer will be more important in land use sectors (compared to energy or industry) due to the time needed for improved resource management and interaction between researchers, practitioners and policy-makers. These approaches offer longer-term technology transfer that is more difficult to measure compared to specific cooperation projects; empirical research on the effects of R&D collaboration could help to avoid the "one-policy-fits-all" approach (Ockwell et al. 2015).

There is increasing recognition of the role of technology transfer in climate adaptation, but in the land use sector there are inherent adoption challenges specific to adaptation, due to uncertainties arising from changing climatic conditions, agricultural prices, and suitability under future conditions (Biagini et al. 2014). Engaging the private sector is important, as adoption of new technologies can only be replicated with significant private sector involvement (Biagini and Miller 2013).

7.5.4.4. International Cooperation under the Paris Agreement

New cooperative mechanisms under the Paris Agreement illustrate the shift away from the Kyoto Protocol's emphasis on obligations of developed country Parties to pursue investments and technology transfer, to a more pragmatic, decentralised and collaborative approach (Savaresi 2016; Jiang et al. 2017). These approaches can effectively include any combination of measures or instruments related to adaptation, mitigation, finance, technology transfer and capacity-building, which could be of

- particular interest in land use sectors where such aspects are more intertwined than in energy or industry sectors. Article 6 sets out several options for international cooperation (Gupta and Dube 2018).
- 3 The close relationship between emission reductions, adaptive capacity, food security and other
- 4 sustainability and governance objectives in the land sectors means that Article 6 could bring co-benefits
- 5 that increase its attractiveness and the availability of finance, while also bringing risks that need to be
- 6 monitored and mitigated against, such as uncertainties in measurements and the risk of non-permanence
- 7 (Thamo and Pannell 2016; Olsson et al. 2016; Schwartz et al. 2017). There has been progress in
- 8 accounting for land-based emissions, mainly forestry and agriculture (medium evidence, low
- 9 *agreement*), but various challenges remain (Macintosh 2012; Pistorius et al. 2017; Krug 2018).
- 10 Like the Clean Development Mechanism (CDM) and other existing carbon trading mechanisms,
- 11 participation in Article 6.2 and 6.4 of the Paris Agreement requires certain institutional and data
- management capacities in the land sector to effectively benefit from the cooperation opportunities
- 13 (Totin et al. 2018). While the rules for the implementation of the new mechanisms are still under
- development, lessons from REDD+ may be useful, which is perceived as more democratic and
- participative than the CDM (Maraseni and Cadman 2015). Experience with REDD+ programs
- emphasise the necessity to invest in "readiness" programs that assist countries to engage in strategic
- 17 planning and build management and data collection systems to develop the capacity and infrastructure
- to participate in REDD+ (Minang et al. 2014). The overwhelming majority of countries (93%) cite weak
- 19 forest sector governance and institutions in their applications for REDD+ readiness funding (Kissinger
- et al. 2012). Technology transfer for advanced remote sensing technologies that help to reduce
- 21 uncertainty in monitoring forests helps to achieve REDD+ "readiness" (Goetz et al. 2015).
- 22 As well as new opportunities for finance and support, the Paris cooperation mechanisms and the
- 23 associated roles for technology transfer bring new challenges, particularly in reporting, verifying and
- 24 accounting in land use sectors. Since developing countries must now achieve, measure and
- communicate emission reductions, they now have value for both developing and developed countries
- in achieving their NDCs, but reductions cannot be double-counted (i.e., towards multiple NDCs). All
- countries have to prepare and communicate NDCs, and many countries have included in their NDCs
- either economy-wide targets that include the land use sectors, or specific targets for the land use sectors.
- 29 The Katowice climate package clarifies that all Parties have to submit 'Biennial Transparency Reports'
- 30 from 2024 onwards using common reporting formats, following most recent IPCC Guidelines (use of
- 31 the 2013 Supplement on Wetlands is encouraged), identifying key categories of emissions, ensuring
- 32 time-series consistency, and providing completeness and uncertainty assessments as well as quality
- control (UNFCCC 2018a; Schneider and La Hoz Theuer 2019). In total, the ambiguity in how countries
- 34 incorporate land use sectors into their NDC is estimated to lead to an uncertainty of more than 2 GtCO₂
- in 2030 (Fyson and Jeffery 2018). Uncertainty is lower if the analysis is limited to countries that have
- provided separate land use sector targets in their NDCs (Benveniste et al. 2018).

7.5.5. Policies Responding to Desertification and Degradation – Land Degradation Neutrality (LDN)

Land degradation neutrality (LDN) (SDG Target 15.3), evolved from the concept of Net Zero Land Degradation, which was introduced by the UNCCD to promote sustainable land management (Kust et al. 2017; Stavi and Lal 2015; Chasek et al. 2015). Neutrality here implies no net loss of the land-based natural resource and ecosystem services relative to a baseline or a reference state (UNCCD 2015; Kust

- 43 et al. 2017; Easdale 2016; Cowie et al. 2018a; Stavi and Lal 2015; Grainger 2015; Chasek et al. 2015).
- Land degradation neutrality can be achieved by reducing the rate of land degradation (and concomitant
- loss of ecosystem services) and increasing the rate of restoration and rehabilitation of degraded or
- desertified land. Therefore, the rate of global land degradation is not to exceed that of land restoration
- in order to achieve land degradation neutrality goals (adopted as national platform for actions by > 100

37

38

39

40

41 42

- countries)(Stavi and Lal 2015; Grainger 2015; Chasek et al. 2015; Cowie et al. 2018a; Montanarella 1
- 2 2015). Achieving land degradation neutrality would decrease the environmental footprint of agriculture,
- 3 while supporting food security and sustaining human wellbeing (UNCCD 2015; Safriel 2017; Stavi and
- 4 Lal 2015; Kust et al. 2017).
- 5 Response hierarchy - avoiding, reducing and reversing land degradation - is the main policy response
- 6 (Chasek et al. 2019, Wonder and Bodle 2019, Cowie et al. 2018, Orr et al. 2017). The LDN response
- 7 hierarchy encourages through regulation, planning and mangagement instruments, the adoption of
- 8 diverse measures to avoid, reduce and reverse land degradation in order to achieve LDN (Cowie et al.
- 9 2018b; Orr et al. 2017).



Figure 7.4 LDN response hierarchy Source: Adapted from (Liniger et al. 2019; UNCCD/Science-Policy-Interface 2016)

12 13

14

15

16

17

18 19

20

21

32

33

34

35 36 Chapter 3 categorised policy responses into two categories; (1) avoiding, reducing and reversing it through sustainable land management; and (2) providing alterative livelihoods with economic diversification. Land degradation neutrality could be achieved through planned effective actions, particularly by motivated stakeholders those who play an essential role in a land-based climate change adaptation (Easdale 2016; Oasim et al. 2011; Cowie et al. 2018a; Salvati and Carlucci 2014). Human activities impacting the sustainability of drylands is a key con sideration in adequately reversing degradation through restoration or rehabilitation of degraded land (Easdale 2016; Qasim et al. 2011; Cowie et al. 2018a; Salvati and Carlucci 2014).

LDN actions and activities play an essential role for a land-based approach to climate change adaptation (UNCCD 2015). Policies responding to degradation and desertification include improving market access, gender empowerment, expanding access to rural advisory services, strengthening land tenure security, payments for ecosystem services, decentralised natural resource management, investing into research and development, investing into monitoring of desertification and desert storms, developing modern renewable energy sources, investing into modern renewable energy sources, and developing and strengthening climate services. Policy supporting economic diversification include investing in irrigation, expanding agricultural commercialisation, and facilitating structural transformations in rural economies. (Chapter 3). Policies and actions also include promoting local and indigenous knowledge, soil conservation, agroforestry, crop-livestock interactions as an approach to manage land degradation, and forest based activities such as afforestation, reforestation, and changing forest management (Chapter 4). Measures identified for achievement of LDN include; effective financial mechanisms (for implementation of land restoration measures and the long-term monitoring of progress), parameters for assessing land degradation, detailed plans with quantified objectives and timelines (Kust et al. 2017; Sietz et al. 2017; Cowie et al. 2018a; Montanarella 2015; Stavi and Lal 2015).

Implementing the international LDN target into national policies has been a challenge (Cowie et al. 2018a; Grainger 2015) as baseline land degradation or desertification information is not always available (Grainger 2015) and challenges exist in monitoring LDN as it is a dynamic process (Sietz et al. 2017; Grainger 2015; Cowie et al. 2018a). Wunder and Bodle (2019) propose that LDN be implemented and monitored through indicators at the national level. Effective implementation of global LDN will be supported by integrating lessons learned from existing programs designed for other environmental objectives and closely coordinate LDN activities with actions for climate change adaptation and mitigation at both global and national levels (*high confidence*) (Stavi and Lal 2015; Grainger 2015).

10 11

12

13

14

15

16 17

18

19

20

21

22

2324

25

26

27

28

29

30

31

32

33

34

35

36

37

38

39

1

2

3

4

5

6

7

8

9

7.5.6. Policies Responding to Land Degradation

7.5.6.1. Land Use Zoning

Land use zoning divides a territory (including local, sub-regional or national) into zones with different rules and regulations for land use (mining, agriculture, urban development etc.), management practices and land cover change (Metternicht 2018). While the policy instrument in zoning ordinances, the process of determining these regulations is covered in integrated land use planning (See 7.7.2). Urban zoning can guide new growth in urban communities outside current and forecasted hazard areas, assist relocating existing dwellings to safer sites and manage postevent redevelopment in ways to reduce future vulnerability (Berke and Stevens 2016). Holistic integration of climate mitigation and adaptation are interdependent and can be implemented by restoring urban forests, improving parks (Brown 2010; Berke and Stevens 2016). Zoning ordinances can contribute to sustainable land management through protection of natural capital by preventing or limiting vegetation clearing, avoiding degradation of planning for rehabilitation of degraded land or contaminated sites, promoting conservation and enhancement of ecosystems and ecological corridors (Metternicht 2018; Jepson and Haines 2014). Zoning ordinaces can also encourage higher density development, mixed use, local food production, encourage transportation alternatives (bike paths and transit oriented development), preserve a sense of place, and increase housing diversity and affordability (Jepson and Haines 2014). Conservation planning varies by context and may include one or several adaptation approaches including protecting current patterns of biodiversity, large intact natural landscapes, and geophysical settings. Conservation planning may also maintain and restore ecological connectivity, identify and manage areas that provide future climate space for species expected to be displaced by climate change, and identify and protect climate refugia (Stevanovic et al. 2016; Schmitz et al. 2015).

Anguelovski et al. (2016) studied land use interventions in eight cities in the global north and south and concluded that historic trends of socioeconomic vulnerability can be reinforced which could be avoided with a consideration of the distribution of adaptation benefits and prioritising beneficial outcomes for disadvantaged and vulnerable groups when making future adaptation plans. Concentration of adaptation resources within wealthy business districts creating ecological enclaves exacerbated climate risks elsewhere and building of climate adaptive infrastructure such as sea walk or temporary flood barriers occurred at the expense of underserved neighbourhoods (Anguelovski et al. 2016a).

40 41

42

43

44 45

7.5.6.2. Conserving biodiversity and ecosystem services

There is *limited evidence but high agreement* that ecosystem-based adaptation (biodiversity, ecosystem services, and nature's contribution to people (see chapter 6)) and incentives for ecosystem services (including PES) play a critical part of an overall strategy to help people adapt to the adverse effects of climate change on land (UNEP 2009) (Bonan 2008; Millar et al. 2007; Thompson et al. 2009).

46 47 Ecosystem based adaptation can promote socio-ecological resilience by enabling people to adapt to the impacts of climate change on land and reduce their vulnerability (Oiea 2015). Ecosystem based adaptation can promote nature conservation while alleviating poverty and even provide co-benefits by removing greenhouse gas (Scarano 2017) and protecting livelihoods (Munang et al. 2013). For example, mangroves provide diverse ecosystem services such as carbon storage, fisheries, non-timber forest products, erosion protection, water purification, shore-line stabilisation and also regulate storm surge and flooding damages, thus enhancing resilience and reducing climate risk from extreme events such as cyclones (Rahman, M.M., Khan, M.N.I., Hoque, A.K.F., Ahmed 2014; Donato et al. 2011; Das and Vincent 2009; Ghosh et al. 2015; Ewel et al. 1998).

There has been considerable increase in the last decade of payments for ecosystem services (PES), or programmes that exchange value for land management practices intended to ensure ecosystem services (Salzman et al. 2018; Yang and Lu 2018; Barbier 2011). However, there is a deficiency in comprehensive and reliable data concerning PES' impact on ecosystems, human well-being, their efficiency, and effectiveness (Pynegar et al. 2018; Reed et al. 2014; Salzman et al. 2018; Barbier 2011; Yang and Lu 2018). While some studies assess ecological effectiveness and social equity, fewer assess economic efficiency (Yang and Lu 2018). Part of the challenge surrounds the fact that the majority of ecosystem services are not marketed, so determining how changes in ecosystems structures, functions and processes influence the quantity and quality of ecosystem service flows to people is challenging (Barbier 2011). PES include agri-environmental targeted outcome based payments, but challenges exist in relation to scientific uncertainty, pricing, timing of payments, increasing risk to land managers, World Trade Organization compliance, and barriers of land management and scale (Reed et al. 2014).

PES is contested (Wang and Fu 2013; Czembrowski and Kronenberg 2016) (Perry 2015) for four reasons: (1) understanding and resolving trade-offs between conflicting groups of stakeholders (Wam et al. 2016) (Matthies et al. 2015); (2) knowledge and technology capacity (Menz et al. 2013); (3) challenges integrating PES with economic and other policy instruments (Ring and Schröter-Schlaack 2011; Tallis et al. 2008)(Elmqvist et al. 2003; Albert et al. 2014); and (4) top down climate change mitigation initiatives which are still largely carbon centric with limited opportunities for decentralised ecological restoration at local and regional scales (Vijge and Gupta 2014).

These challenges and contestations can be resolved with the participation of people in establishing PES thereby addressing trust issues, negative attitudes, and resolving trade-offs between issues (such as retaining forests that consume water versus the provision of run off, or balancing payments to providers versus cost to society) (Sorice et al. 2018; Matthies et al. 2015). Similarly, a 'co-constructive' approach is used involving a diversity of stakeholders generating policy relevant knowledge for sustainable management of biodiversity and ecosystem services at all relevant spatial scales, by the current Intergovernmental Science-Policy Platform on Biodiversity and Ecosystem Services (IPBES) initiative (Díaz et al. 2015). Invasive species are also best identified and managed with the participation of people through collective decisions, coordinated programs, and extensive research and outreach to address their complex social-ecological impacts (Wittmann et al. 2016; Epanchin-Niell et al. 2010).

Ecosystem restoration with co-benefits for diverse ecosystem services can be achieved through passive restoration, passive restoration with protection and active restoration with planting (Birch et al. 2010; Cantarello et al. 2010). Taking into account costs of restoration and co-benefits from bundles of ecosystem services (carbon, tourism, timber), the benefit cost ratio of active restoration and passive restoration with protection was always less than 1, suggesting that financial incentives would be required. Passive restoration was the most cost-effective with BCR was generally between 1 and 100 for forest, grassland and shrubland restoration (TEEB 2009; Cantarello et al. 2010). Passive restoration is generally more cost-effective but there is a danger that it could be confused with abandoned land in the absence of secure tenure and long time period (Zahawi et al. 2014). Net Social Benefits of degraded land restoration in dry regions range from about 200–700 USD per hectare (Cantarello et al., 2010). Investments in active restoration could benefit from analyses of past land use, the natural resilience of the ecosystem, and the specific objectives of each project (Meli et al. 2017). One successful example is

the Working for Water initiative in South Africa that linked restoration through removal of invasie species and enhancing water security (Milton et al. 2003).

2 3 4

5

6 7

1

Forest, water and energy cycle interactions and teleconnections such as contribution to rainfall potentially (2.6.4)(Aragão 2012; Ellison et al. 2017; Paul et al. 2018; Spracklen et al. 2012) provide a foundation for achieving forest-based adaptation and mitigation goals. They are however poorly integrated in policy and decision making including PES.

8 9 10

11

12

13 14

15

16

17 18

19

20

2.1

22

23

24

25

26

27

28

29

30 31

32

33

34

35

36

37

38

39

40 41

42

43 44

45

7.5.6.3. Standards and certification for sustainability of biomass and land use sectors

During the past two decades, standards and certification have emerged as important sustainability and conservation instruments for agriculture, forestry, bioenergy, land use management and bio-based products (Lambin et al. 2014: Englund and Berndes 2015: Milder et al. 2015: Giessen et al. 2016a: Endres et al. 2015; Byerlee et al. 2015; van Dam et al. 2010). Standards are normally voluntary but can also become obligatory through legislation. A standard provides specifications or guidelines to ensure that materials, products, processes and services are fit for their purpose, whereas certification is the procedure through which an accredited party confirms that a product, process or service is in conformity with certain standards. Standards and certification are normally carried out by separate organisations for legitimacy and accountability (see 7.7.6). The International Organization for Standardization (ISO) is a key source for global environmental standards. Those with special relevance for land and climate include a recent standard on combating land degradation and desertification (ISO 2017) and an earlier standard on sustainable bioenergy and biomass use (ISO 2015; Walter et al. 2018). Both aim to support the long-term transition to a climate-resilient bioeconomy; there is medium evidence on the sustainability implications of different bioeconomy pathways, but low agreement as to which pathways are socially and environmentally desirable (Priefer et al. 2017; Johnson 2017; Bennich et al. 2017a).

Table 0.3 provides a summary of selected standards and certification schemes with a focus on land use and climate: the tickmark shows inclusion of different sustainability elements, with all recognising the inherent linkages between the biophysical and social aspects of land use. Some certification schemes and best practice guidelines are specific to a particular agriculture crop (e.g., soya, sugarcane) or a tree (oil palm) while others are general. International organisations promote sustainable land and biomass use through good practice guidelines, voluntary standards and jurisdictional approaches (Scarlat and Dallemand 2011; Stattman et al. 2018a; ISEAL Alliance). Other frameworks, such as the Global Bioenergy Partnership (GBEP) focus on monitoring land and biomass use through a set of indicators that are applied across partner countries, thereby also promoting technology (knowledge) transfer (GBEP 2017). The Economics of Land Degradation Initiative (ELD) provides common guidelines for economic assessments of land degradation (Nkonya et al. 2013).

Whereas current standards and certification focus primarily on land, climate and biomass impacts where they occur, more recent analysis considers trade-related land use change by tracing supply chain impacts from producer to consumer, leading to the notion of "imported deforestation" that occurs from increasing demand and trade in unsustainable forest and agriculture products, which is estimated to account for 26% of all tropical deforestation (Pendrill et al. 2019). Research and implementation efforts

aim to improve supply chain transparency and promote commitments to "zero deforestation" (Gardner

et al. 2018a; Garrett et al. 2019; Newton et al. 2018; Godar and Gardner 2019; Godar et al. 2015, 2016).

France has developed specific policies on imported deforestation that are expected to eventually include

a zero deforestation label (Government of France 2019). 46

47

Table 0.3 Selected standards and certification schemes and their components or coverage

				Environmental				Socio-economic				
Acronym	Scheme, programme or standard	Commodity/process, relation to others	Type of mechanism	GHG emissions	Biodiversity	Carbon stock	Soil	Air	Water	Land use management ^a	Land rights	Food security ^b
ISCC	International Sustainability & Carbon Certification	All feedstocks, all supply chains	Certification	V	\checkmark	V	√	V	$\sqrt{}$	√	$\sqrt{}$	√
Bonsucro	BonsucroEU	Sugar cane and derived products	Certification	$\sqrt{}$	$\sqrt{}$	$\sqrt{}$	$\sqrt{}$	\checkmark	$\sqrt{}$	\checkmark	$\sqrt{}$	
RTRS	Roundtable on Responsible Soy EU	Soy based products	Certification	V	√	V	$\sqrt{}$	V	√	√	√	
RSB	Roundtable on Sustainable Biomaterials EU	Biomass for biofuels and biomaterials	Certification	V	√	V	$\sqrt{}$	V	√	√	V	\checkmark
SAN	Sustainable Agriculture	Various agricultural crops and commodities; Linked to Rain Forest Alliance	Technical Network		V	√	$\sqrt{}$	√	V	√		
RSPO RED	Roundtable on Sustainable Palm Oil RED	Palm oil products	Certification	√	√	√	√	$\sqrt{}$	$\sqrt{}$	√	$\sqrt{}$	√
PEFC	Programme for Endorsement of Forest Certification	Forest management	Certification		√	\checkmark	V	√	√	\checkmark	√	С
FSC	Forest Stewardship Council	Forest Management	Certification		\checkmark	\checkmark	$\sqrt{}$	\checkmark	√	√	$\sqrt{}$	
SBP	Sustainable Biomass Programme	woody biomass (e.g., wood pellets, wood chips); Linked to PEFC and FSC	Certification	√	V	√	√	V	V	V	V	
WOCAT	World Overview of Conservation Approaches and Technologies	Global network on sustainable land management	Best Practice Network			V	√		√	√		
ISO 13065: 2015	Bioenergy	biomass and bioenergy, including conversion processes	Standard	√	√	√	√		√	√	V	√d
ISO 14055-1: 2017	Land Degradation and Desertification	land use management, including restoration of degradaed land	Standard	V				√	√	√	V	_

Source: Modified from (European Commission 2012; DIAZ-CHAVEZ 2015).

Chapter 7

 $[\]sqrt{}$ indicates that the issue is addressed in the standard or scheme

^a includes restoration of degraded land in some cases (especially ISO 14055-1)

^b where specifically indicated

^c reference to the RSB certification/standard

^d where specifically noted

3

4

5

6 7

8

9

10

11 12

13

14

15

16

1718

19

20

21

22

2324

25

26

27

28

29

30

31 32

33

The sustainability of biofuels and bioenergy has been in particular focus during the past decade or so due to biofuel mandates and renewable energy policies in the U.S., EU and elsewhere (van Dam et al. 2010; Scarlat and Dallemand 2011). The European Union Renewable Energy Directive (EU-RED) established sustainability criteria in relation to EU renewable energy targets in the transport sector (European Commission 2012), which subsequently had impacts on land use and trade with third-party countries (Johnson et al. 2012). In particular, the EU-RED marked a departure in the context of Kyoto/UNFCCC guidelines by extending responsibility for emissions beyond the borders of final use, and requiring developing countries wishing to sell into the EU market to meet the sustainability criteria (Johnson 2011b). The recently revised EU-RED provides sustainability criteria that include management of land and forestry as well as socio-economic aspects (European Union 2018; Faaij 2018; Stattman et al. 2018b). Standards and certification aim to address potential conflicts between different uses of biomass and most schemes also consider co-benefits and synergies (see Cross-chapter Box 7: Bioenergy and BECCS in mitigation scenarios, in Chapter 6). Bioenergy may offer additional income and livelihoods to farmers as well as improvements in technical productivity and multi-functional landscapes (Rosillo Callé and Johnson 2010a; Kline et al. 2017; Araujo Enciso et al. 2016). Results depend on the commodities involved, and also differ between rural and urban areas.

Analyses on the implementation of standards and certification for land and biomass use have focused on their stringency, effectiveness and geographical scope as well as socio-economic impacts such as land tenure, gender and land rights (Diaz-Chavez 2011; German and Schoneveld 2012; Meyer and Priess 2014). The level of stringency and enforcement varies with local environmental conditions, governance approaches and the nature of the feedstock produced (Endres et al. 2015; Lambin et al. 2014; Giessen et al. 2016b; Stattman et al. 2018b). There is low evidence and low agreement on how the application and use of standards and certification has actually improved sustainability beyond the local farm, factory or plantation level; the lack of harmonisation and consistency across countries that has been observed, even within a common market or economic region such as the EU, presents a barrier to wider market impacts (Endres et al. 2015; Stattman et al. 2018b; ISEAL Alliance). In the forest sector, there is evidence that certification programmes such as FSC have reduced deforestation in the aggregate as well as reducing air pollution (Miteva et al. 2015; Mcdermott et al. 2015). Certification and standards cannot address global systemic concerns such as impacts on food prices or other marketwide effects but rather are aimed primarily at insuring best practices in the local context. More general approaches to certification such as the Gold Standard are designed to accelerate progress toward the SDGs as well as the Paris Climate Agreement by certifying investment projects while also emphasising support to governments (Gold Standard).

3435

7.5.6.4. Energy access and biomass use

Access to modern energy services is a key component of SDG 7, with an estimated 1.1 billion persons lacking access to electricity while nearly three billion people relying on traditional biomass (fuelwood, agriculture residues, animal dung, charcoal) for household energy needs (IEA 2017). Lack of access to modern energy services is significant in the context of land-climate systems because heavy reliance on traditional biomass can contribute to land degradation, household air pollution and GHG emissions (see Cross Chapter box 13: Traditional Biomass use, in this Chapter, A variety of policy instruments and programmes have been aimed at improving energy access and thereby reducing the heavy reliance on traditional biomass (see Table 7.2); there is high evidence and high agreement that programmes and policies that reduce dependence on traditional biomass will have benefits for health and household productivity as well as reducing land degradation (see section 4.6.4) and GHG emissions (Bailis et al. 2015; Cutz et al. 2017a; Masera et al. 2015; Goldemberg et al. 2018a; Sola et al. 2016a; Rao and Pachauri 2017; Denton et al. 2014). There can be trade-offs across different options, especially between health and climate benefits since more efficient wood stoves might have only limited effect, whereas gaseous and liquid fuels (e.g., biogas, LPG, bioethanol) will have highly positive health benefits and climate benefits that vary depending on specific circumstances of the substitution (Cameron et al. 2016; Goldemberg et al. 2018b). Unlike traditional biomass, modern bioenergy offers high quality energy services, although for household cookstoves, even the cleanest options using wood may not perform as well in terms of health and/or climate benefits (Fuso Nerini et al. 2017; Goldemberg et al. 2018b).

20

2122

23

24

2526

27

28

29

30

31

3233

34

3536

37

38 39

40 41

42 43

44

45

1

2

3

4

5

6

7

8

9

10 11

12

13

14

15

16 17

18

19

Case Study: Forest conservation instruments: REDD+ in the Amazon and India

Over 50 countries have developed national REDD+ strategies, which have key conditions for addressing deforestation and forest degradation (improved monitoring capacities, understanding of drivers, increased stakeholder involvement, and provided a platform to secure indigenous and community land rights), however to achieve its original objectives and to be effective under current conditions, forest-based mitigation actions need to be incorporated in national development plans and official climate strategies, and mainstreamed across sectors and levels of government (Angelsen et al. 2018a).

The Amazon region can illustrate the complexity of the implementation of REDD+, in the most biodiverse place of the planet, with millions of inhabitants and hundreds of ethnic groups, under the jurisdiction of eight countries. While different experiences can be drawn at different spatial scales, at the regional-level, for example, Amazon Fund (van der Hoff et al. 2018), at the subnational level (Furtado 2018), and at the local level (Alvarez et al. 2016; Simonet et al. 2019), there is *medium evidence and high agreement* that REDD+ has stimulated sustainable land-use investments but also is competing with other land uses (e.g., agroindustry) and scarce international funding (both public and private) (Bastos Lima et al. 2017b; Angelsen et al. 2018b)

In the Amazon, at the local level, a critical issue has been the incorporation of indigenous people in the planning and distribution of benefits of REDD+ projects. While REDD+, in some cases, has enhanced participation of community members in the policy-planning process, fund management, and carbon baseline establishment increased project reliability and equity (West 2016), it is clear that, in this region, insecure and overlapping land rights, as well as unclear and contradictory institutional responsibilities, are probably the major problems for REDD+ implementation (Loaiza et al. 2017). Despite legal and rhetoric recognition of indigenous land rights, effective recognition is still lacking (Aguilar-Støen 2017). The key to the success of REDD+ in the Amazon, has been the application of both, incentives and disincentives on key safeguard indicators, including land security, participation, and well-being (Duchelle et al. 2017).

On the other hand, at the subnational level, REDD+ has been unable to shape land-use dynamics or landscape governance, in areas suffering of strong exogenous factors, such as extractive industries, and

- 1 | in the absence of effective regional regulation for sustainable land use (Rodriguez-Ward et al. 2018;
- 2 Bastos Lima et al. 2017b). Moreover, projects with weak financial incentives, engage households with
- 3 high off-farm income, which already are better off than the poorest families (Loaiza et al. 2015).
- 4 Beyond, operational issues, clashing interpretations of results might bring clashes between
- 5 implementing countries or organisations and donor countries, which have revealed concerns that the
- 6 performance of projects (van der Hoff et al. 2018)
- 7 REDD+ Amazonian projects often face methodological issues, including how to assess the opportunity
- 8 cost among landholders, including for informing REDD+ implementation (Kweka et al. 2016). REDD+
- 9 based projects depend on consistent environmental monitoring methodologies for measuring, reporting
- and verification and, in the Amazon, land cover estimates are crucial for environmental monitoring
- efforts (Chávez Michaelsen et al. 2017).
- 12 In India forests and wildlife concerns are on the concurrent list of the Constitution since an amendment
- in 1976 thus giving the central or federal government a strong role in matters related to governance of
- 14 forests. High rates of deforestation due to development projects led to the Forest (Conservation) Act
- 15 (1980) which requires central government approval for diversion of forest land in any state or union
- 16 territory.
- Before 2006 forest diversion for development projects leading to deforestation needed the forest
- clearance from the Central Government under the provisions of the Forest (Conservation Act) 1980. In
- order to regulate forest diversion and as payment for ecosystem services a Net Present Value (NPV)
- 20 frame-work was introduced by the Supreme Court of India informed by the Kanchan Chopra committee
- 21 (Chopra 2017). The Supreme Court established the Compensatory Afforestation Management and
- 22 Planning Authority (CAMPA) under which the fund collected for compensatory afforestation and on
- 23 account of NPV from project developers is deposited. The Forest (Conservation) Act of 1980 does
- 24 require compensatory afforestation in lieu of forest diversion and in addition after CAMPA the payment
- of NPV to get the forest clearance for diversion has been added.
- As of February 2018, USD 6,825 million had accumulated in CAMPA funds in lieu of NPV paid by
- developers diverting forest land throughout India for non-forest use. Funds are released by the central
- 28 government to state governments out of this fund for afforestation and conservation related activities to
- 29 "compensate" for diversion of forests. This is now governed by a legislation called CAMPA Act passed
- 30 by the Parliament of India in July 2016. The CAMPA mechanism has however invited criticism on
- various counts in terms of undervaluation of forest, inequality, lack of participation and environmental
- 32 justice (Temper and Martinez-Alier 2013).
- 33 The other significant development related to forest land was the landmark legislation called the
- 34 | Scheduled Tribes and Other Traditional Forest Dwellers (Recognition of Forest Rights) Act, 2006 or
- Forest Rights Act passed by the Parliament of India in 2007. This is the largest forest tenure legal
- instrument in the world and attempted to undo a historical injustice to forest dwellers and forest
- dependent communities whose traditional rights and access were legally denied under forest and
- wildlife conservation laws. The FRA recognises the right to individual land titles on land already
- 39 cleared as well as community forest rights such collection of forest produce. Till November 2018, a
- 40 total of 64,328 community forest rights and a total of 17,040,343 individual land titles had been
- 41 approved and granted up to end of 2017. Current concerns on policy and implementation gaps are about
- 42 strengths and pitfalls of decentralisation, identifying genuine right holders, verification of land rights
- 43 using technology and best practices and curbing illegal claims (Sarap et al. 2013; Reddy et al. 2011;
- 44 Aggarwal 2011; Ramnath 2008; Ministry of Environment and Forests and Ministry and Tribal Affairs,
- 45 Government of India 2010).
- 46 As per the FRA, the forest rights shall be conferred free of all encumbrances and procedural
- 47 requirements. Furthermore, without implementation of the provision of FRA on getting the informed

consent of local communities for both diversion of community forest land as well as for reforestation, it poses legal and administrative hurdles in using existing forest land for implementation of India's ambitious Green India Mission that aims to respond to climate change by a combination of adaptation and mitigation measures in the forestry sector. It aims to increase forest/tree cover to the extent of 5 million hectares (Mha) and improve quality of forest/tree cover on another 5 Mha of forest/non-forest lands and support forest based livelihoods of 3 million families and generate co-benefits through ecosystem services (Government of India).

Thus, the community forest land recognised under FRA can be used for the purpose of Compensatory Afforestation or restoration under REDD+ only with informed consent of the communities and a decentralised mechanism for using CAMPA funds. India's forest and forest restoration can potentially move away from top-down carbon centric model with the effective participation of local communities (Vijge and Gupta 2014; Murthy et al. 2018a).

India has also experimented with the world's first national inter-governmental ecological fiscal transfer (EFT) from central to local and state government to reward them for retaining forest cover. In 2014, India's 14th Finance Commission added forest cover to the formula that determines the amount of tax revenue the central government distributes annually to each of India's 29 states. It is estimated that in four years it would have distributed USD 6.9–12 billion per year to states in proportion to their 2013 forest cover, amounting to around USD 174–303 per hectare of forest per year (Busch and Mukherjæ 2017). State governments in India now have a sizeable fiscal incentive based on extent of forest cover at the time of policy implementation contributing to the achievement of India's climate mitigation and forest conservation goals. India's tax revenue distribution reform has created the world's first EFTs for forest conservation, and a potential model for other countries. However, it is to be noted that EFT is calculated based on a one-time estimate of forest cover prior to policy implementation, hence does not incentivise ongoing protection and this is a policy gap. It's still too early but its impact on trends in forest cover in the future and its ability to conserve forests without other investments and policy instruments is promising but untested (Busch and Mukherjee 2017; Busch 2018).

In order to build on the new promising policy developments on forest rights and fiscal incentives for forest conservation in India, incentivising ongoing protection, further investments in monitoring (Busch 2018), decentralisation (Somanathan et al. 2009) and promotion of diverse non-agricultural forest and range land based livelihoods (e.g., sustainable non-timber forest product extraction, regulated pastures, carbon credits for forest regeneration on marginal agriculture land and ecotourism revenues) as part of individual and community forest tenure and rights are ongoing concerns. Decentralised sharing of CAMPA funds between government and local communities for forest restoration as originally suggested and filling in implementation gaps could help reconcile climate change mitigation through forest conservation, REDD+ and environmental justice (Vijge and Gupta 2014; Temper and Martinez-Alier 2013; Badola et al. 2013; Sun and Chaturvedi 2016; Murthy et al. 2018b; Chopra 2017; Ministry of Environment and Forests and Ministry and Tribal Affairs, Government of India 2010).

7.5.7. Economic and financial instruments for adaptation, mitigation, and land

There is an urgent need to increase the volume of climate financing and bridge the gap between global adaptation needs and available funds (*medium confidence*) (Valérie Masson-Delmotte et al. 2018; Kissinger et al. 2019; Chambwera and Heal 2014), especially in relation to agriculture (FAO 2010). The land sector offers the potential to balance the synergies between mitigation and adaptation (Locatelli et al. 2016) (although context and unavailability of data sets makes cost comparisons between mitigation and adaptation difficult (UNFCCC 2018b)). Estimates of adaptation costs range from USD 140 to 300 billion by 2030, and between USD 280 and 500 billion by 2050; (UNEP 2016). These figures vary according to methodologies and approaches (de Bruin et al. 2009; IPCC 2014 2014;

Organization for Economic Cooperation and Development 2008; Nordhaus 1999; UNFCCC 2007; Plambeck et al. 1997).

7.5.7.1. Financing mechanisms for land mitigation and adaptation

A startling array of diverse and fragmented climate finance sources exist: more than 50 international

public funds, 60 carbon markets, 6000 private equity funds, 99 multilateral and bilateral climate funds (Samuwai and Hills 2018). Most public finance for developing countries flows through bilateral and multilateral institutions such as the World Bank, the International Monetary Fund, International Finance Corporation, regional development banks, as well as specialised multilateral institutions such as the Global Environmental Fund, and the EU Solidarity Fund. Some governments have established state investment banks (SIBs) to close the financing gap, including the UK (Green Investment Bank), Australia (Clean Energy Finance Corporation) and in Germany (Kreditanstalt für Wiederaufbau) the Development Bank has been involved in supporting low-carbon finance (Geddes et al. 2018). The Green Climate Fund (GCF) now offers additional finance, but is still a new institution with policy gaps, a lengthy and cumbersome process related to approval (Brechin and Espinoza 2017; Khan and Roberts 2013; Mathy and Blanchard 2016), and challenges with adequate and sustained funding (Schalatek and Nakhooda 2013). Private adaptation finance exists, but is difficult to define, track, and coordinate (Nakhooda et al. 2016).

The amount of funding dedicated to agriculture, land degradation or desertification is very small compared to total climate finance (FAO 2010). Funding for agriculture is accessed through the smaller adaptation funds (rather than mitigation) (Lobell et al. 2013). Focusing on synergies, between mitigation, adaptation, and increased productivity, such as through Climate Smart Agriculture (CSA)(see 7.6.6), (Lipper et al. 2014b), may leverage greater financial resources (Suckall et al. 2015; Locatelli et al. 2016). Payments for Ecosystem Services (see 7.5.6) are another emerging area to encourage environmentally desirable practices, although they need to be carefully designed to be effective (Engel and Muller 2016).

The UNCCD established the Land Degradation Neutrality Fund (LDN Fund) to mobilise finance and scale up land restortion and sustainable business models on restored land to achieve the target of a land degradation neutral world (SDG target 15.3) by 2030. The LDN Fund generates revenues from sustainable use of natural resources, creating green job opportunities, sequestering CO₂, and increasing food and water security (Cowie et al. 2018a; Akhtar-Schuster et al. 2017). The fund leverages public money to raise private capital for sustainable land management and land restoration projects (Quatrini and Crossman 2018; Stavi and Lal 2015). Many small-scale projects are demonstrating that sustainable landscape management (see 7.7.3) is key to achieving LDN, and it is also more financially viable in the long term than the unsustainable alternative (Tóth et al. 2018; Kust et al. 2017).

7.5.7.2. Instruments to manage the financial impacts of climate and land change disruption

Comprehensive risk management (see 7.5.3.1) designs a portfolio of instruments which are used across a continuum of preemptive, planning and assessment, and contingency measures in order to bolster resilience (Cummins and Weiss 2016) and address limitations of any one instrument (Surminski 2016; Surminski et al. 2016; Linnerooth-bayer et al. 2019). Instruments designed and applied in isolation have shown short-term rather than sustained intended impacts (Vincent et al. 2018). Risk assessments limited to events and impacts on particular asset classes or sectors can misinform policy and drive misallocation of funding (Gallina et al. 2016; Jongman et al. 2014).

Comprehensive risk assessment combined with risk layering approaches that assign different instruments to different magnitude and frequency of events, have better potential to provide stability to societies facing disruption (Mechler et al. 2014; Surminski et al. 2016). Governments and citizens define limits of what they consider acceptable risks, risks for which market or other solutions can be developed and catastrophic risks that require additional public protection and intervention. Different financial tools may be used for these different categories of risk or phases of the risk cycle (preparedness, relief, recovery, reconstruction).

- 1 In order to protect lives and livelihoods early action is critical, including a coordinated plan for action
- 2 agreed in advance, afast, evidence-based decision-making process, and contingency financing to ensure
- 3 that the plan can be implemented (Clarke and Dercon 2016a). Forecast-based finance mechanisms
- 4 incorporate these principles, using climate or other indicators to trigger funding and action prior to a
- 5 shock (Wilkinson 2018). Forecast-based mechanisms can be linked with social protection systems by
- 6 providing contingent scaled-up finance quickly to vulnerable populations following disasters,
- 7 enhancing scalability, timeliness, predictability and adequacy of social protection benefits (Wilkinson
- 8 2018; Costella et al. 2017b; World Food Programme 2018).
- 9 Measures in advance of risks set aside resources before negative impacts related to adverse weather,
- 10 climatic stressors, and land changes occur. These tools are frequently applied in extreme event, rapid
- onset contexts. These measures are the main instruments for reducing fatalities and limiting damage
- from extreme climate and land change events (Surminski et al. 2016). Finance tools in advance of risk
- include insurance (macro, meso, micro), green bonds, and forecast based finance (Hunzai et al. 2018).
- 14 There is high confidence that insurance approaches which are designed to effectively reduce and
- 15 communicate risks to the public and beneficiaries, designed to reduce risk and foster appropriate
- adaptive responses, and provide value in risk transfer, improve economic stability and social outcomes
- in both higher and lower income contexts (Kunreuther and Lyster 2016; Outreville 2011b)(Surminski
- 18 et al. 2016; Kousky et al. 2018b), bolster food security, helping keep children in school, and helping
- safeguard the ability of low income households to pay for essentials like medicines (Shiferaw et al.
- 20 2014; Hallegatte et al. 2017).
- 21 Low income households show demand for affordable risk transfer tools, but demand is constrained by
- liquidity, lack of assets, financial and insurance literacy, or proof of identity required by institutions in
- 23 the formal sector (Eling et al. 2014; Cole 2015; Cole et al. 2013; Ismail et al. 2017). Microinsurance
- 24 participation takes many forms including through mobile banking (Eastern Africa, Bangladesh), linked
- 25 with social protection or other social stabilisation programs (Ethiopia, Pakistan, India), through flood
- or drought protection schemes (Indonesia, the Philippines, the Caribbean, and Latin America), often in
- 27 the form of weather index insurance. Insurance faces challenges around low public awareness of how
- 28 insurance works, risk, low capacity in financial systems to administer insurance, data deficits, and
- 29 market imperfections (Mechler et al. 2014; Feyen et al. 2011; Gallagher 2014; Kleindorfer et al. 2012;
- Lazo et al.; Meyer and Priess 2014; Millo 2016).
- 31 Countries also request grant assistance, and contingency debt finance that includes dedicated funds, set
- 32 aside for unpredictable climate-related disasters, household savings, loans with "catastrophe risk
- deferred drawdown option" (CATDDO) (which allows countries to divert loans from development
- objectives such as health, education, and infrastructure to make immediate disbursement of funds in the
- event of a disaster) (Kousky and Cooke 2012; Clarke and Dercon 2016b). Contingency finance is suited
- to manage frequently occurring, low-impact events (Campillo et al. 2017; Mahul and Ghesquiere 2010;
- Roberts 2017) and may be linked with social protection systems. These instruments are limited by
- 38 uncertainty surrounding the size of contingency fund reserves, given unpredictable climate disasters
- 39 (Roberts 2017) and lack of borrowing capacity of a country (such as small island states) (Mahul and
- 40 Ghesquiere 2010).
- 41 In part because of its link with debt burden, contingency, or post event finance can disrupt development
- 42 and is not suitable for higher consequence events and processes such as weather extremes or structural
- changes associated with climate and land change. Post event finance of negative impacts such as sea
- level rise, soil salinisation, depletion of groundwater, and widespread land degradation is likely to
- become infeasible for multiple, high cost events and processes. There is *high confidence* post-extreme
- 46 event assistance may face more severe limitations given impacts of climate change (Linnerooth-bayer
- 47 et al. 2019; Surminski et al. 2016; Deryugina 2013; Dillon et al. 2014; Clarke 2016; Shreve and Kelman
- 48 2014; Von Peter et al. 2012).
- 49 In a catastrophe risk pool, multiple countries in a region pool risks in a diversified portfolio. Examples
- 50 include Africa Risk Capacity (ARC), the Caribbean Catastrophe Risk Insurance Facility (CCRIF), and
- 51 the Pacific Catastrophe Risk Assessment and Financing Initiative (PCRAFI) (Bresch et al. 2017; Iyahen
- and Syroka 2018). ARC payouts have been used to assist over 2.1 million food insecure people and

- provide over 900,000 cattle with subsidised feed in the affected countries (Iyahen and Syroka 2018).
- 2 ARC has also developed the Extreme Climate Facility, which is designed to complement existing
- 3 bilateral, multilateral and private sources of finance to enable proactive adaptation (Vincent et al. 2018).
- 4 It provides beneficiaries the opportunity to increase their benefit by reducing exposure to risk through
- 5 adaptation and risk reduction measures, thus side-stepping "moral hazard" problems sometimes
- 6 associated with traditional insurance.

22

23

24

25

26

27

28

29

30

31

32

33

34

35

36 37

38

39

40

41

42

43

44

45

46

47

48

49

50

7 Governments pay coupon interest when purchasing catastrophe (CAT) bonds from private or corporate 8 investors. In the case of the pre-defined catastrophe, the requirement to pay the coupon interest or repay 9 the principal may be deferred or forgiven (Nguyen and Lindenmeier 2014). CAT bonds are typically 10 short-term instruments (3-5 years) and the payout is triggered once a particular threshold of 11 disaster/damage is passed (Härdle and Cabrera 2010; Campillo et al. 2017; Estrin and Tan 2016; 12 Hermann, A., Koferl, P., Mairhofer 2016; Michel-Kerjan 2011; Roberts 2017). The primary advantage 13 of CAT bonds is their ability to quickly disburse money in the event of a catastrophe (Estrin and Tan 14 2016). Green bonds, social impact bonds, and resilience bonds are other instruments that can be used to fund land based interventions. However, there are significant barriers for developing country 15 16 governments to enter into the bond market: lack of familiarity with the instruments; lack of capacity 17 and resources to deal with complex legal arrangements; limited or non-existent data and modelling of 18 disaster exposure; and other political disincentives linked to insurance. For these reasons the utility and application of bonds is currently largely limited to higher-income developing countries (Campillo et al. 19 20 2017; Le Ouesne 2017).

7.5.7.3. Innovative financing approaches for transition to low carbon economies

Traditional financing mechanisms have not been sufficient and thereby leave a gap in facilitating a rapid transition to a low carbon economy or building resilience (Geddes et al. 2018). More recently there have been developments in more innovative mechanisms including crowdfunding (Lam and Law 2016), often supported by national governments (in the U.K. through regulatory and tax support) (Owen et al. 2018). Crowdfunding has no financial intermediaries and thus low transaction costs, and the projects have a greater degree of independence than bank or institution funding (Miller et al. 2018). Other examples of innovative mechanisms are community shares for local projects, such as renewable energy (Holstenkamp and Kahla 2016), or Corporate Power Purchase Agreements (PPAs) used by companies such as Google and Apple to purchase renewable energy directly or virtually from developers (Miller et al. 2018). Investing companies benefit from avoiding unpredictable price fluctuations as well as increasing their environmental credentials. A second example is auctioned price floors, or subsidies that offer a guaranteed price for future emission reductions, currently being trialled in developing countries, by the World Bank Group, known as the Pilot Auction Facility (PAF) (Bodnar et al. 2018). Price floors can maximise the climate impact per public dollar while incentivising private investment in low-carbon technologies, and ideally would be implemented in conjunction with complementary policies such as carbon pricing.

In order for climate finance to be as effective and efficient as possible, cooperation between private, public and third sectors (e.g., NGOs, cooperatives, community groups) is more likely to create an enabling environment for innovation (Owen et al. 2018). While innovative private sector approaches are making significant progress, the existence of a stable policy environment that provides certainty and incentives for long term private investment is critical.

7.5.8. Enabling effective policy instruments – Policy Portfolio Coherence

An enabling environment for policy effectiveness includes: 1) the development of comprehensive policies, strategies and programs (section 7.5); 2) human and financial resources that ensure policies, programs and legislation are translated into action; 3) decision making that draws on evidence generated from functional information systems that make it possible to monitor trends; track and map actions; and assess impact in a manner that is timely and comprehensive (see 7.6); 4) governance coordination mechanisms and partnerships; and 5) a long term perspective in terms of response options, monitoring, and maintenance (see 7.7) (FAO 2017a).

- 1 A comprehensive consideration of policy portfolios achieves sustainable land and climate management
- 2 (medium confidence) (Mobarak and Rosenzweig 2013; Stavropoulou et al. 2017) (Jeffrey et al. 2017)
- 3 (How lett and Rayner 2013) (Aalto et al. 2017; Brander and Keith 2015; Williams and Abatzoglou 2016)
- 4 (Linnerooth-Bayer and Hochrainer-Stigler 2015) (FAO 2017b; Bierbaum and Cowie 2018). Supporting
- 5 the study of enabling environments, the study of policy mixes has emerged in the last decade in regards
- 6 to the mix or set of instruments that interact together and are aimed at achieving policy objectives in a
- 7 dynamic setting (Reichardt et al. 2015). The study of policy mixes includes studying the ultimate
- 8 objectives of a policy mix (such as biodiversity (Ring and Schröter-Schlaack 2011)), the interaction of
- 9 policy instruments within the mix (including climate change mitigation and energy (del Río and Cerdá
- 10 2017)) (see Trade-offs and Synergies, 7.6.6), and the dynamic nature of the policy mix (Kern and
- 11 Howlett 2009)).
- 12 Studying policy mixes allows for a consideration of policy coherence which is broader than the study
- of discrete policy instruments in rigidly defined sectors, but entails studying policy in relation to the
- links and dependencies among problems and issues (FAO 2017b). Consideration of policy coherence
- 15 is a new approach rejecting simplistic solutions, but acknowledging inherently complex processes
- involving collective consideration of public and private actors in relation to policy analysis (FAO
- 17 2017b). A coherent, consistent mix of policy instruments can solve complex policy problems (Howlett
- and Rayner 2013) as it involves lateral, integrative, and holistic thinking in defining and solving
- 19 problems (FAO 2017b). Such a consideration of policy coherence is required to achieve sustainable
- development (FAO 2017b; Bierbaum and Cowie 2018). Considerations of policy coherence potentially
- 21 addresses three sets of challenges: challenges that exist with assessing multiple hazards and sectors
- 22 (Aalto et al. 2017; Brander and Keith 2015; Williams and Abatzoglou 2016); challenges in
- 23 mainstreaming adaptation and risk management into on-going development planning and decision
- 24 making (Linnerooth-Bayer and Hochrainer-Stigler 2015); challenges in scaling up community and
- ecosystem based initiatives in countries overly focused on sectors, instead of sustainable use of
- biodiversity and ecosystem services (Reid 2016). There is a gap in integrated consideration of
- 27 adaptation, mitigation, climate change policy and development. A study in Indonesia found while
- 28 internal policy coherence between mitigation and adaptation is increasing, external policy coherence
- between climate change policy and development objectives is still required (Di Gregorio et al. 2017).
- 30 There is medium evidence and high agreement that a suite of agricultural business risk programs (which
- 31 would include crop insurance and income stability programs) increase farm financial performance,
- reduce risk, and also reinforce incentives to adopt stewardship practices (beneficial management
- practices) improving the environment (Jeffrey et al. 2017). Consideration of the portfolio of instruments
- responding to climate change and its associated risks, and the interaction of policy instruments, improve
- agricultural producer livelihoods (Hurlbert 2018b). In relation to hazards, or climate related extremes
- 36 (7.5.3), the policy mix has been found to be a key determinant of the adaptive capacity of agricultural
- 37 producers. In relation to drought, the mix of policy instruments including crop insurance, sustainable
- 38 land management practices, bankruptcy and insolvency, co-management of community in water and
- disaster planning, and water infrastructure programmes are effective at responding to drought (Hurlbert
- 40 2018b; Hurlbert and Mussetta 2016; Hurlbert and Pittman 2014; Hurlbert and Montana 2015; Hurlbert
- 41 2015a) (Hurlbert and Gupta 2018). Similarly in relation to flood, the mix of policy instruments
- 42 including flood zone mapping, land use planning, flood zone building restrictions, business and crop
- insurance, disaster assistance payments, preventative instruments including environmental farm
- planning (including soil and water management (see Chapter 6)) and farm infrastructure projects, and
- 45 recovery from debilitating flood losses ultimately through bankruptcy are effective at responding to
- 46 flood (Hurlbert 2018a)(see 7.7.3 Case Study Flood and Flood Security).
- 47 In respect of land conservation and management goals, consideration of differing strengths and
- 48 weakness of instruments is necessary. While direct regulation may secure effective minimum standards

- 1 of biodiversity conservation and critical ecosystem service provision, economic instruments may
- 2 achieve reduced compliance costs as costs are borne by policy addressees (Rogge and Reichardt 2016).
- 3 In relation to GHG emissions and climate mitigation a comprehensive mix of instruments targeted at
- 4 emissions reductions, learning, and research and development is effective (high confidence) (Fischer
- 5 and Newell 2008). The policy coherence between climate policy and public finance is critical in
- 6 ensuring the efficiency, effectiveness and equity of mitigation policy, and ultimately to make stringent
- 7 mitigation policy more feasible (Siegmeier et al. 2018). Recycling carbon tax revenue to support clean
- 8 energy technologies can decrease losses from unilateral carbon mitigation targets with complementary
- 9 technology polices (Corradini et al. 2018).
- When evaluating a new policy instrument, its design in relation to achieving an environmental goal or
- solving a land and climate change issue, includes consideration of how the new instrument will interact
- with existing instruments operating at multiple levels (international, regional, national, sub-national,
- and local) (Ring and Schröter-Schlaack 2011)(see 7.5.1).

15

31

7.5.9. Barriers to Implementing Policy Responses

- 16 There are barriers to implementing the policy instruments that arise in response to the risks from
- climate-land interactions. Such barriers to climate action help determine the degree to which society
- can achieve its sustainable development objectives (Dow et al. 2013; Langholtz et al. 2014; Klein et al.
- 19 2015). However, some policies can also be seen as being designed specifically to overcome barriers,
- while in some cases policies may actually create or strengthen barriers to climate action (Foudi and
- 21 Erdlenbruch 2012; Linnerooth-Bayer and Hochrainer-Stigler 2015). The concept of barriers to climate
- action is used here in a sense close to that of "soft limits" to adaptation (Klein, et al. 2014). "Hard
- 23 limits" by contrast are seen as primarily biophysical. Predicted changes in the key factors of crop growth
- and productivity—temperature, water, and soil quality—are expected to pose limits to adapt in ways
- 25 that allow the world's population to get enough food in the future (Altieri et al. 2015; Altieri and
- 26 Nicholls 2017).
- 27 This section assesses research on barriers specific to policy implementation in adaptation and mitigation
- 28 respectively, then addresses the cross-cutting issue of inequality as a barrier to climate action, including
- 29 the particular cases of elite capture and corruption, before assessing how policies on climate and land
- 30 can be used to overcome barriers.

7.5.9.1. Barriers to Adaptation

- 32 There are human, social, economic, and institutional barriers to adaptation to land-climate challenges
- impacts as described in Tabel 7.4 (medium evidence, high agreement). Considerable literature exists
- 34 around changing behaviours through response options targeting social and cultural barriers (Rosin
- 35 2013; Eakin; Marshall et al. 2012) (See Chapter 6 Value chain interventions).

Table 0.4 Soft Barriers and Limits to Adaptation

Category	Description	References				
Human	Cognitive and behavioural obstacles. Lack of knowledge and information.	(Hornsey et al. 2016; Prokopy et al. 2015) (Wreford et al. 2017)				
Social	Undermined participation in decision making and social equity	(Burton et al. 2008) (Laube et al. 2012)				
Economic	Market failures and missing markets, transaction costs and political economy, ethical and distributional issues. Perverse incentives. Lack of domestic funds, inability to access international funds	(Chambwera et al. 2014b) (Wreford et al. 2017) (Rochecouste et al. 2015; Baumgart-Getzet al. 2012)				
Institutional	Mal-coordination of policies and response options, unclear responsibility of actors and leadership, misuse of power, all reducing social learning. Government failures. Path dependent institutions.	(Oberlack 2017) (Sánchez et al. 2016; Greiner and Gregg 2011)				
Technological	Systems of mixed crop and livestock. Polycultures.	(Nalau and Handmer 2015)				

Since AR5 research examining the role of governance, institutions and in particular policy instruments, in creating or overcoming barriers to adaptation to land and climate change in the land use sector is emerging (Foudi and Erdlenbruch 2012; Linnerooth-Bayer and Hochrainer-Stigler 2015). Evidence shows that understanding the local context and targeted approaches are generally most successful (Rauken et al. 2014). Understanding the nature of constraints to adaptation is critical in determining how barriers may be overcome. Formal institutions (rules, laws, policies) and informal institutions (social and cultural norms and shared understandings) can be barriers and enablers of climate adaptation (Jantarasami et al. 2010). Governments play a key role in intervening and confronting existing barriers by changing legislation, adopting policy instruments, providing additional resources, and building institutions and knowledge exchange (Ford and Pearce 2010; Measham et al. 2011; Mozumder et al. 2011; Storbjörk 2010). Understanding institutional barriers is important in addressing barriers (*high confidence*). Institutional barriers may exist due to the path-dependent nature of institutions governing natural resources and public good, bureaucratic structures that undermine horizontal and vertical integration (see 7.7.2), and lack of policy coherence (see 7.5.8).

Governments play a key role in intervening and confronting existing barriers by changing legislation, adopting policy instruments, providing additional resources, and building institutions and knowledge exchange (Ford and Pearce 2010; Measham et al. 2011; Mozumder et al. 2011; Storbjörk 2010). Understanding institutional barriers is important in addressing barriers (*high confidence, robust evidence*). Institutional barriers may exist due to the path-dependent nature of institutions governing natural resources and public good, bureaucratic structures that undermine horizontal and vertical integration (see 7.7.2), and lack of policy coherence (see 7.5.8). Governments play a key role in intervening and confronting existing barriers by changing legislation, adopting policy instruments, providing additional resources, and building institutions and knowledge exchange (Ford and Pearce 2010; Measham et al. 2011; Mozumder et al. 2011; Storbjörk 2010). Understanding institutional barriers is important in addressing barriers (*high confidence, robust evidence*). Institutional barriers may exist due to the path-dependent nature of institutions governing natural resources and public good, bureaucratic structures that undermine horizontal and vertical integration (see 7.7.2), and lack of policy coherence (see 7.5.8).

7.5.9.2. Barriers to land based climate mitigation

Barriers to land based mitigation relate to full understanding of the permanence or carbon sequestration in soils or terrestrial biomass, the additionality of this storage, its impact on production and production shifts to other regions, measurement and monitoring systems and costs (Smith et al. 2007). Agricultural producers are more willing to expand mitigation measures already employed (including efficient and effective management of fertiliser including manure and slurry) and less favourable to those not employed such as using dietary additives, adopting genetically improved animals, or covering slurry tanks and lagoons (Feliciano et al. 2014). Barriers identified in land based mitigation include physical environmental constraints including lack of information, education, and suitability for size and location of farm. For instance precision agriculture is not viewed as efficient in small scale farming (Feliciano et al. 2014).

Property rights may be a barriers when there is no clear single party land ownership to implement and manage changes (Smith et al. 2007). In forestry, tenure arrangements may not distribute obligations and incentives for carbon sequestration effectively between public management agencies and private agents with forest licenses. Including carbon in tenure and expanding the duration of tenure may provide stronger incentive for tenure holders to manage carbon as well as timber values (Williamson and Nelson 2017). Effective policy will require answers as to the current status of agriculture in regard to GHG emissions, the degree that emissions are to change, the best pathway to achieve the change, and an ability to know when the target level of change is achieved (Smith et al. 2007). Forest governance may not have the structure to advance mitigation and adaptation. Currently top down traditional modes don't have the flexibility or responsiveness to deal with the complex, dynamic, spatially diverse, and uncertain features of climate change (Timberlake and Schultz 2017; Williamson and Nelson 2017).

In respect of forest mitigation, two main institutional barriers have been found to predominate. First forest management institutions do not consider climate change to the degree necessary for enabling effective climate response and do not link adaptation and mitigation; Second, institutional barriers exist if institutions are not forward looking, do not enable collaborative adaptive management, promote flexible approaches that are reversible as new information becomes available, promote learning and allow for diversity of approaches that can be tailored to different local circ umstances (Williamson and Nelson 2017).

Land-based climate mitigation through expansions and enhancements in agriculture, forestry and bioenergy has great potential but also poses great risks and its success will therefore require improved land use planning, strong governance frameworks and coherent and consistent policies. "Progressive developments in governance of land and modernisation of agriculture and livestock and effective sustainability frameworks can help realise large parts of the technical bioenergy potential with low associated GHG emissions (Smith et al. 2014b, p. 97)

7.5.9.3. Inequality

There is *medium evidence and high agreement* that one of the greatest challenges for land based adaptation and sustainable land management is posed by inequalities that influence vulnerability and coping and adaptive capacity - including age, gender, wealth, knowledge, access to resources and power (Kunreuther et al. 2014; IPCC 2012; Olsson et al. 2014). Gender is the dimension of inequality that has been the focus of most research while research demonstrating differential impacts, vulnerability and adaptive capacity based on age, ethnicity and indigeneity is less well developed (Olsson et al. 2015a). Cross-Chapter Box 11 sets out both the contribution of gender relations to differential vulnerability and available policy instruments for greater gender inclusivity.

- One response to the vulnerability of poor people and other categories differentially affected is effective
- and reliable social safety nets (Jones and Hiller 2017). Social protection coverage is low across the
- 47 world and informal support systems continue to be the key means of protection for a majority of rural
- poor and vulnerable (Stavropoulou et al. 2017)(See 7.5.2). However, there is a gap in knowledge in

understanding both positive and negative synergies between formal and informal systems of social protection and how local support institutions might be used to implement more formal forms of social protection (Stavropoulou et al. 2017).

7.5.9.4. Corruption and elite capture

Inequalities of wealth and power can allow processes of corruption and elite capture which can affect both adaptation and mitigation actions, at levels from the local to the global, that in turn risk creating inequitable or unjust outcomes (Sovacool 2018) (*limited evidence, medium agreement*). This includes risks of corruption in REDD+ processes (Sheng et al. 2016; Williams and Dupuy 2018) and of corruption or elite capture in broader forest governance (Sundström 2016; Persha and Andersson 2014), as well as elite capture of benefits from planned adaptation at a local level (Sovacool 2018).

- Peer-reviewed empirical studies that focus on corruption in climate finance and climate interventions, particularly at a local level, are rare, due in part to the obvious difficulties of researching illegal and clandestine activity (Fadairo et al. 2017). At the country level, historical levels of corruption are shown to affect current climate polices and global cooperation (Fredriksson and Neumayer 2016). Brown (2010) sees three likely inlets of corruption into REDD: in the setting of forest baselines, the reconciliation of project and natural credits, and the implementation of control of illegal logging. The transnational and north-south dimensions of corruption are highlighted by debates on which US legislative instruments (e.g., the Lacey Act, the Foreign Corrupt Practices Act) could be used to prosecute the northern corporations that are involved in illegal logging (Gordon 2016; Waite 2011).
- Fadairo et al. (2017) carried out a structured survey of perceptions of households in forest-edge communities served by REDD+, as well as those of local officials, in south eastern Nigeria. They report high rates of agreement that allocation of carbon rights is opaque and uncertain, distribution of benefits is untimely, uncertain and unpredictable, and REDD+ decision-making process is vulnerable to political interference that benefits powerful individuals. Only 35% of respondents had an overall perception of transparency in REDD+ process as "good". Of eight institutional processes or facilities previously identified by Government of Nigeria and international agencies as indicators of commitment to transparent and equitable governance, only three were evident in the local REDD+ office as "very functional" or "fairly functional".
 - At the local level, the risks of corruption and elite capture of the benefits of climate action are high in decentralised regimes (Persha and Andersson 2014). (Rahman 2018) discusses elicitation of bribes (by local-level government staff) and extortion (by criminals) to allow poor rural people to gather forest products. The results are a general undermining of households' adaptive capacity and perverse oincentives to over-exploit forests once bribes have been paid, leading to over-extraction and biodiversity loss. Where there are pre-existing inequalities and conflict, participation processes need careful management and firm external agency to achieve genuine transformation and avoid elite capture (Rigon 2014). An illustration of the range of types of elite capture is given by Sovacool (2018) for adaptation initiatives including coastal afforestation, combining document review and key informant interviews in Bangladesh, with an analytical approach from political ecology. Four processes are discussed: enclosure, including land grabbing and preventing the poor establishing new land rights; exclusion of the poor from decision-making over adaptation; encroachment on the resources of the poor by new adaptation infrastructure; and entrenchment of community disempowerment through patronage. The article notes that observing these processes does not imply they are always present, nor that adaptation efforts should be abandoned.

7.5.9.5. Overcoming Barriers

Policy instruments that strengthen agricultural producer assets or capitals reduce vulnerability and overcome barriers to adaptation (Hurlbert 2018b, 2015b). Additional factors like formal education and knowledge of traditional farming systems, secure tenure rights, access to electricity and social institutions in rice-farming areas of Bangladesh have played a positive role in reducing adaptation

barriers (Alam 2015). A review of over 168 publications over 15 years about adaptation of water resources for irrigation in Europe found the highest potential for action is in improving adaptive capacity and responding to changes in water demands, in conjunction with alterations in current water policy, farm extension training, and viable financial instruments (Iglesias and Garrote 2015). Research on the Great Barrier Reef, the Olifants River in Southern Africa, and fisheries in Europe, North America, and the Antarctic Ocean, suggests the leading factors in harnessing the adaptive capacity of ecosystems is to reduce human stressors by enabling actors to collaborate across diverse interests, institutional settings, and sectors (Biggs et al. 2017; Schultz et al. 2015; Johnson and Becker 2015). Fostering equity and participation are correlated with the efficacy of local adaptation to secure food and livelihood security (Laube et al. 2012). In this chapter, the literature surrounding appropriate policy instruments, decision making, and governance practices to overcome limits and barriers to adaptation is proposed.

Incremental adaptation consists of actions where the central aim is to maintain the essence and integrity of a system or process at a given site whereas transformational adaptation is adaptation the changes the fundamental attributes of a system in response to climate and its effects; the former is characterised as doing different things and the latter, doing things differently (Noble et al. 2014). Transformational adaptation is necessary in situations where there are hard limits to adaptation or desirable to address deficiencies in sustainability, adaptation, inclusive development and social equity (Kates et al. 2012; Mapfumo et al. 2016). In other situations, incremental changes may be sufficient (Hadarits et al. 2017).

1 2

Cross-chapter Box 11: Gender in inclusive approaches to climate change, land, and sustainable development

Margot Hurlbert (Canada), Brigitte Baptiste (Colombia), Amber Fletcher (Canada), Marta Guadalupe Rivera Ferre (Spain), Darshini Mahadevia (India), Katharine Vincent (United Kingdom)

 Gender is a key axis of social inequality that intersects with other systems of power and marginalisation—including "race", culture, class/socioeconomic status, location, sexuality, and age—to cause unequal experiences of climate change vulnerability and adaptive capacity. However, "policy frameworks and strong institutions that align development, equity objectives, and climate have the potential to deliver 'triple-wins'" (Roy et al. 2018), including enhanced gender equality. Gender in relation to this report is introduced in Chapter 1, referred to as a leverage point in women's participation in decisions relating to land desertification (3.7.3), land degradation (4.2.6), food security (5.2.5.1), and enabling land and climate response options (6.2.2.2).

Focusing on 'gender' as a relational and contextual construct can help avoid homogenising "women" as a uniformly and consistently vulnerable category (Arora-Jonsson 2011; Mersha and Van Laerhoven 2016; Ravera et al. 2016). There is *high agreement* that using a framework of intersectionality to integrate gender into climate change research helps to recognise overlapping and interconnected systems of power (Djoudi et al. 2016; Fletcher 2018; Kaijser and Kronsell 2014; Moosa and Tuana 2014; Thompson-Hall et al. 2016), which create particular inequitable experiences of climate change vulnerability and adaptation. Through this framework, both commonalities and differences may be found between the experiences of rural and urban women, or between women in high-income and low-income countries, for example.

 In rural areas, women generally experience greater vulnerability than men, albeit through different pathways (Djoudi et al., 2016; Goh, 2012; Jost et al., 2016; Kakota, Nyariki, Mkwambisi, & Kogi-Makau, 2011). In masculinised agricultural settings of Australia and Canada, for example, climate adaptation can increase women's work on- and off-farm, but without increasing recognition for women's undervalued contributions (Alston et al. 2018a; Fletcher and Knuttila 2016). A study in rural

Ethiopia found that male-headed households had access to a wider set of adaptation measures than female-headed households (Mersha and Van Laerhoven 2016).

Due to engrained patriarchal social structures and gendered ideologies, women may face multiple barriers to participation and decision-making in land-based adaptation and mitigation actions in response to climate change (*high confidence*) (Alkire et al. 2013a; Quisumbing et al. 2014). These barriers include: (i) disproportionate responsibility for unpaid domestic work, including care-giving activities (Beuchelt and Badstue 2013) and provision of water and firewood (UNEP, 2016); (ii) risk of violence in both public and private spheres, which restricts women's mobility for capacity-building activities and productive work outside the home (Day et al., 2005; Jost et al., 2016; UNEP, 2016); (iii) less access to credit and financing (Jost et al. 2016); (iv) lack of organisational social capital, which may help in accessing credit (Carroll et al. 2012); (v) lack of ownership of productive assets and resources (Kristjanson et al., 2014; Meinzen-Dick et al., 2010), including land. Constraints to land access include not only state policies, but also customary laws (Bayisenge 2018) based on customary norms and religion that determine women's rights (Namubiru-Mwaura 2014a).

Differential vulnerability to climate change is related to inequality in rights-based resource access, established through formal and informal tenure systems. In only 37% of 161 developing and developed countries do men and women have equal rights to use and control land, and in 59% customary, traditional, and religious practices discriminate against women (OECD 2014), even if the law formally grants equal rights. Women play a significant role in agriculture, food security and rural economies globally, forming 43% of the agricultural labour force in developing countries (FAO, IFAD, UNICEF, & WHO, 2018, p. 102), ranging from 25 % in Latin America (FAO, 2017, pp. 89) to nearly 50% in Eastern Asia and Central and South Europe (FAO, 2017, p. 88) and 47% in sub-Saharan Africa (FAO, 2017, pp. 88). Further, the share of women in agricultural employment has been growing in all developing regions except East Asia and Southeast Asia (FAO, 2017, p. 88). At the same time, women constitute less than 5% of landholders (with legal rights and/or use-rights (Doss et al. 2018a) in North Africa and West Asia, about 15% in sub-Saharan Africa, 12% in Southern and Southeastern Asia, 18% in Latin America and Caribbean (FAO 2011b, p. 25), 10% in Bangladesh, 4% in Nigeria (FAO 2015c). Patriarchal structures and gender roles can also affect women's control over land in developed countries (Carter 2017; Alston et al. 2018b). Thus, longstanding gender inequality in land rights, security of tenure, and decision-making may constrict women's adaptation options (Smucker and Wangui 2016).

Adaptation options related to land and climate (see Chapter 6) may produce environment and development trade-offs as well as social conflicts (Hunsberger et al. 2017) and changes with gendered implications. Women's strong presence in agriculture provides opportunity to bring gender dimensions into climate change adaptation, particularly regarding food security (Glemarec 2017; Jost et al. 2016; Doss et al. 2018b). Some studies point to a potentially emancipatory role played by adaptation interventions and strategies, albeit with some limitations depending on context. For example, in developing contexts, male out-migration may cause women in socially disadvantaged groups to engage in new livelihood activities, thus challenging gendered roles (Djoudi and Brockhaus 2011; Alston 2006). Collective action and agency of women in farming households, including widows, have led to prevention of crop failure, reduced workload, increased nutritional intake, increased sustainable water management, diversified and increased income and improved strategic planning (Andersson and Gabrielsson 2012). Women's waged labour can help stabilise income from more land- and climate-dependent activities such as agriculture, hunting, or fishing (Alston et al., 2018; Ford & Goldhar, 2012). However, in developed contexts like Australia, women's participation in off-farm employment may exacerbate existing masculinisation of agriculture (Clarke and Alston 2017).

Literature suggests that land-based mitigation measures may lead to land alienation either through market or appropriation (acquisition) by the government, interfere with traditional livelihoods in rural areas, and lead to decline in women's livelihoods (Hunsberger et al. 2017). If land alienation is not prevented, existing inequities and social exclusions may be reinforced (*medium agreement*) (Mustalahti and Rakotonarivo 2014; Chomba et al. 2016; Poudyal et al. 2016). These activities also can lead to land grabs, which remain a focal point for research and local activism (Borras Jr. et al. 2011; White et al.

1

5 6

7 8 9

27

22

43

44

45

46

47 48 49

50 51 52

53 54 55 2012; Lahiff 2015). Cumulative effects of land-based mitigation measures may put families at risk of poverty. In certain contexts, they lead to increased conflicts. In conflict situations, women are at risk of personal violence, including sexual violence (UNEP, 2016).

Policy instruments for gender inclusive approaches to climate change, land, and sustainable development

Integrating, or mainstreaming, gender into land and climate change policy requires assessments of gender-differentiated needs and priorities, selection of appropriate policy instruments to address barriers to women's sustainable land management, and selection of gender indicators for monitoring and assessment of policy (medium confidence) (Huyer et al. 2015a; Alston 2014). Important sexdisaggregated data can be obtained at multiple levels, including the intra-household level (Seager 2014; Doss et al. 2018b), village- and plot-level information (Theriault et al. 2017a), and through national surveys (Agarwal 2018a; Doss et al. 2015a). Gender-disaggregated data provides a basis for selecting, monitoring and reassessing policy instruments that account for gender differentiated land and climate change needs (medium confidence) (Rao 2017a; Arora-Jonsson 2014; Theriault et al. 2017b) (Doss et al. 2018b). While macro-level data can reveal ongoing gender trends in SLM, contextual data are important for revealing intersectional aspects, such as the difference made by family relations, socioeconomic status, or cultural practices about land use and control (Rao 2017a; Arora-Jonsson 2014; Theriault et al. 2017b), as well as on security of land holding (Doss et al. 2018b). Indices such as the Women's Empowerment in Agriculture Index (Alkire et al. 2013b) may provide useful guidelines for quantitative data collection on gender and SLM, while qualitative studies can reveal the nature of agency and whether policies are likely to be accepted, or not, in the context of local structures, meanings, and social relations (Rao 2017b).

Women's economic empowerment, decision-making power and voice is a necessity in SLM decisions (Mello and Schmink 2017a; Theriault et al. 2017b). Policies that address barriers include: gender considerations as qualifying criteria for funding programs or access to financing for initiatives; government transfers to women under the auspices of anti-poverty programs; spending on health and education; and subsidised credit for women (medium confidence) (Jagger and Pender 2006; Van Koppen et al. 2013a; Theriault et al. 2017b; Agarwal 2018b). Training and extension for women to facilitate sustainable practices is also important (Mello and Schmink 2017b; Theriault et al. 2017b). Such training could be built into existing programs or structures, such as collective microenterprise (Mello and Schmink 2017b). Huyer et al. (2015) suggest that information provision (e.g., information about SLM) could be effectively dispersed through women's community-based organisations, although not in such a way that it overwhelms these organisations or supersedes their existing missions. SLM programs could also benefit from intentionally engaging men in gender-equality training and efforts (Fletcher 2017), thus recognising the relationality of gender. Recognition of the household level, including men's roles and power relations, can help avoid the de-contextualised and individualistic portrayal of women as purely instrumental actors (Rao 2017b).

Technology, policy, and programs that exacerbate women's workloads or reinforce gender stereotypes (MacGregor 2010; Huyer et al. 2015b), or which fail to recognise and value the contributions women already make (Doss et al. 2018b), may further marginalise women. Accordingly, some studies have described technological and labour interventions that can enhance sustainability while also decreasing women's workloads; for example, Vent et al. (2017) described the system of rice intensification as one such intervention. REDD+ initiatives need to be aligned with the SDGs to achieve complementary synergies with gender dimensions.

Secure land title and/or land access/control for women increases sustainable land management by increasing women's conservation efforts, increasing their productive and environmentally-beneficial agricultural investments, such as willingness to engage in tree planting and sustainable soil management (high confidence) as well as improving cash incomes (Higgins et al. 2018; Agarwal 2010; Namubiru-Mwaura 2014b; Doss et al. 2015b; Van Koppen et al. 2013b; Theriault et al. 2017b; Jagger and Pender 2006). According FAO (2011b, p. 5), if women had the same access to productive resources as men, the number of hungry people in the world could be reduced by 12-17%. Policies promoting secure land

title include legal reforms at multiple levels, including national laws on land ownership, legal education,

and legal aid for women on land ownership and access (Argawal 2018). Policies to increase women's

access to land could occur through three main avenues of land acquisition; inheritance/family (Theriault

et al. 2017b), state policy, and the market (Agarwal 2018). Rao (2017) recommends framing land rights

as entitlements rather than as instrumental means to sustainability. This reframing may address

1

8 9

10

11

12

13

14

15

16 17

18 19

20

21

22

23

24

25

26 27

28

36

37

38

39

40

41

42

43

7.6. Decision-making for Climate Change and Land

persistent, pervasive gender inequalities (FAO 2015d).

The risks posed by climate change generate considerable uncertainty and complexity for decisionmakers responsible for land use decisions (robust evidence, high agreement). Decision-makers balance climate ambitions, encapsulated in the NDCs, with other SDGs, which will differ considerably across different regions, sociocultural conditions and economic levels (Griggs et al. 2014). The interactions across SDGs also factor into decision-making processes (Nilsson et al. 2016b). The challenge is particularly acute in Least Developed Countries where a large share of the population is vulnerable to climate change. Matching the structure of decision-making processes to local needs while connecting to national strategies and international regimes is challenging (Nilsson and Persson 2012). This section explores methods of decision-making to address the risks and inter-linkages outlined in previous sections. As a result, this section outlines policy inter-linkages with SDGs and NDCs, trade-offs and synergies in specific measures, possible challenges as well as opportunities going forward.

- Even in cases where uncertainty exists, there is medium evidence and high agreement in the literature that it need not present a barrier to taking action, and there are growing methodological developments and empirical applications to support decision-making. Progress has been made in identifying key source of uncertainty and addressing them (Farber 2015; Lawrence et al. 2018; Bloemen et al. 2018). Many of these approaches involve principles of robustness, diversity, flexibility, learning, or choice editing (see 7.6.2).
- 29 Since the Fifth Assessment Report Chapter on Decision-making (Jones et al. 2014) considerable 30 advances have been made in decision making under uncertainty, both conceptually and in economics 31 (see 7.6.2), and in the social/qualitative research areas (see 7.6.3 and 7.6.4). In the land sector, the degree of uncertainty varies and is particularly challenging for climate change adaptation decisions 32 33 (Hallegatte 2009; Wilby and Dessai 2010). Some types of agricultural production decisions can be made 34 in short time-frames as changes are observed, and will provide benefits in the current time period 35 (Dittrich et al. 2017).

7.6.1. Formal and Informal decision-making

Informal decision making facilitated by open platforms can solve prblems in land and resource management by allowing evolution and adaptation, and incorporation of local knowledge (medium confidence (Malogdos and Yujuico 2015a; Vandersypen et al. 2007). Formal centers of decision making are those that follow fixed procedures (written down in statues or moulded in an organisation backed by the legal system) and structures (Onibon et al. 1999). Informal centers of decision making are those following customary norms and habits based on conventions (Onibon et al. 1999) where problems are ill-structured, complex problems (Waddock 2013).

7.6.1.1. Formal Decision Making

- 2 Formal decision making processes can occur at all levels including the global, regional, national and
- 3 sub-national levels (see 7.5.1). Formal decision support tools can be used, for example, by farmers, to
- 4 answer "what-if" questions as to how to respond to the effects of changing climate on soils, rainfall and
- 5 other conditions (Wenkel et al. 2013).
- 6 Optimal formal decision-making is based on realistic behaviour of actors, important in land-climate
- 7 systems, assessed through participatory approaches, stakeholder consultations and by incorporating
- 8 results from empirical analyses. Mathematical simulations and games (Lamarque et al. 2013),
- 9 behavioural models in land-based sectors (Brown et al. 2017), agent-based models (ABMs) and micro-
- simulations are examples useful to decision-makers (Bishop et al. 2013). These decision making tools
- are expanded on in 7.6.2.

1

20

21

- 12 There are different ways to incorporate local knowledge, informal institutions and other contextual
- characteristics that capture non-deterministic elements, as well as social and cultural beliefs and systems
- more generally, into formal decision making (see 7.7.4) (medium evidence, medium agreement). Classic
- scientific now include participatory and interdisciplinary methods and approaches (Jones et al. 2014).
- 16 Consequently, this broader range of approaches may very well capture informal and indigenous
- knowledge improving the participation of indigenous peoples in decision-making processes and thereby
- promote their rights to self-determination (Malogdos and Yujuico 2015b) (see Cross-Chapter Box 13:
- 19 Indigenous and Local Knowledge in this chapter).

7.6.1.2. Informal Decision Making

Informal institutions have contributed to sustainable resources management (common pool resources)

- 22 through creating a suitable environment for decision-making. The role of informal institutions and
- 23 decision making can be particularly relevant for land use decisions and practices in rural areas in the
- 24 global south and north (Huisheng 2015). Understanding informal institutions is crucial for adapting to
- 25 climate change, advancing technological adaptation measures achieving comprehensive disaster
- 26 management and advancing collective decision making (Karim and Thiel 2017). Informal institutions
- 27 have been found to be a crucial entry point in dealing with vulnerability of communities and
- 28 exclusionary tendencies impacting marginalised and vulnerable people (Mubaya and Mafongoya 2017).
- 29 Many studies underline the role of local/informal traditional institutions in the management of natural
- 30 resources in different parts of the world (Yami et al. 2009; Zoogah et al. 2015; Bratton 2007; Mowo et
- al. 2013; Grzymala-Busse 2010). Traditional systems include: traditional silvo-pastoral management
- 32 (Iran), management of rangeland resources (South Africa), natural resource management (Ethiopia,
- 33 Tanzania, Bangladesh) communal grazing land management (Ethiopia) and management of conflict
- over natural resources (Siddig et al. 2007; Yami et al. 2011; Valipour et al. 2014; Bennett 2013; Mowo
- 35 et al. 2013).
- 36 Formal-informal institutional interaction could take different shapes such as: complementary,
- 37 accommodating, competing, and substitutive. There are many examples when formal institutions might
- obstruct, change, and hinder informal institutions (Rahman et al. 2014; Helmke and Levitsky 2004;
- 39 Bennett 2013) (Osei-Tutu et al. 2014). Similarly, informal institutions can replace, undermine, and
- 40 reinforce formal institutions (Grzymala-Busse 2010). In the absence of formal institutions, informal
- 41 institutions gain importance requiring focus in relation to natural resources management and rights
- 42 protection (Estrin and Prevezer 2011; Helmke and Levitsky 2004; Kangalawe.R.Y.M, Noe.C,
- Tungaraza.F.S.K 2014; Sauerwald and Peng 2013; Zoogah et al. 2015).
- 44 Community forestry comprises 22% of forests in tropical countris in contrast to large-scale industrial
- forestry (Hajjar et al. 2013) and is managed with informal institutions ensuring a sustainable flow of
- 46 forest products and income utilising traditional ecological knowledge to determine access to resources

(Singh et al. 2018). Policies that create an open platform for local debates and allow actors their own active formulation of rules strengthen informal institutions. Case studies in Zambia, Mali, Indonesia and Bolivia confirm that enabling factors for advancing the local ownership of resources and crafting durability of informal rules require recognition in laws, regulations and policies of the state (Haller et al. 2016).

7.6.2. Decision Making, Timing, Risk, and Uncertainty

This section assesses decision making literature concluding advances in methods have been made in the face of conceptual risk literature and together with a synthesis of empirical evidence, near term decisions have significant impact on costs.

7.6.2.1. Problem Structuring

Structured decision making occurs when there is scientific knowledge about cause and effect, little uncertainty, and agreement exists on values and norms relating to an issue (Hurlbert and Gupta 2016). This decision space is situated within the "known" space where cause and effect is understood and predictable (although uncertainty is not quite zero) (French 2015). Figure 7.5 displays the structured problem area in the bottom left corner corresponding with the 'known' decision making space. Decision making surrounding quantified risk assessment and risk management (7.5.3.1) occurs within this decision making space. Examples in the land and climate area include cost benefit analysis surrounding implementation of irrigation projects (Batie 2008) or adopting soil erosion practices by agricultural producers baced on anticipated profit (Hurlbert 2018b). Comprehensive risk management also occupies this decision space (Papathoma-Köhle et al. 2016), encompassing risk assessment, reduction, transfer, retention, emergency preparedness and response, and disaster recovery by combining quantified proactive and reactive approaches (Fra.Paleo 2015) (see 7.5.7).

A moderately structured decision space is characterised as one where there is either some disagreement on norms, principles, ends and goals in defining a future state or there is some uncertainty surrounding land and climate including land use, observations of land use changes, early warning and decision support systems, model structures, parameterisations, inputs, or from unknown futures informing integrated assessment models and scenarios (see Chapter 1, 1.3.2 and Cross chapter Box 1 on Scenarios). Environmental decision making often takes place in this space where there is limited information and ability to process it, and individual stakeholders make different decisions on the best future course of action (Waas et al. 2014) (*medium confidence*) (Hurlbert and Gupta 2016, 2015; Hurlbert 2018b). Figure 7.5 displays the moderately structured problem space characterised by disagreement surrounding norms on the top left hand side. This corresponds with the complex decision making space, the realm of social sciences and qualitative knowledge, where cause and effect is difficult to relate with any confidence (French 2013).

The moderately structured decision space characterised by uncertainty surrounding land and climate on the bottom right hand side of Figure 7.5 as well and corresponds to the knowable decision making space, where the realm of scientific inquiry investigates cause and effects. Here there is sufficient understanding to build models, but not enough understanding to define all parameters (French 2015).

The top right hand corner of Figure 7.5 corresponds to the 'unstructured' problem or chaotic space where patterns and relationships are difficult to discern and unknown unknowns reside (French 2013). It is in the complex but knowable space, the structured and moderately structured space, that decision making under uncertainty occurs.

7.6.2.2. Decision Making Tools

Decisions can still be made despite uncertainty (*medium confidence*), and a wide range of possible approaches are emerging to support decision-making under uncertainty (Jones et al. 2014), applied both to adaptation and mitigation decisions.

- 1 Traditional approaches for economic appraisal, including cost benefit analysis and cost effectiveness
- 2 analysis referred to in 7.6.2.1 do not handle or address uncertainty well (Hallegatte 2009) (Farber 2015)
- 3 and favour decisions with short term benefits (see Cross-Chapter Box 10: Economic Dimensions in this
- 4 chapter). Alternative economic decision making approaches aim to better incorporate uncertainty while
- 5 still delivering adaptation goals, by selecting projects that meet their purpose across a variety of
- 6 plausible futures (Hallegatte et al. 2012); so-called 'robust' decision-making approaches. These are
- designed to be less sensitive to uncertainty about the future (Lempert and Schlesinger 2000).
- 8 Much of the research for adaptation to climate change has focused around three main economic
- 9 approaches: Real Options Analysis, Portfolio Analysis, and Robust Decision-Making. Real Options
- Analysis develops flexible strategies that can be adjusted when additional climate information becomes
- 11 available. It is most appropriate for large irreversible investment decisions. Applications to climate
- adaptation are growing quickly, with most studies addressing flood risk and sea-level rise (Gersonius
- et al. 2013; Woodward et al. 2014; Dan 2016), but studies in land use decisions are also emerging,
- including identifying the optimal time to switch land use in a changing climate (Sanderson et al. 2016)
- and water storage (Sturm et al. 2017; Kim et al. 2017). Portfolio analysis aims to reduce risk by
- diversification, by planting multiple species rather than only one, in forestry (Knoke et al. 2017) or
- crops (Ben-Ari and Makowski 2016), for example, or in multiple locations. There may be a trade-off
- 17 Crops (Ben-Arrand Wakowski 2010), for example, or in multiple locations. There may be a trade-on
- between robustness to variability and optimality (Yousefpour and Hanewinkel 2016; Ben-Ari and Makowski 2016); but this type of analysis can help identify and quantify trade-offs. Robust Decision
- 20 Making identifies how different strategies perform under many climate outcomes, also potentially
- 21 trading off optimality for resilience (Lempert 2013).
- 22 Multi-criteria decision making continues to be an important tool in the land-use sector, with the capacity
- 23 to simulataneously consider multiple goals across different domains (e.g., economic, environmental,
- social) (Bausch et al. 2014; Alrø et al. 2016), and is thus useful as a mitigation as well as an adaptation
- 25 tool. Life-cycle assessment (LCA) can also be used to evaluate emissions across a system (for example
- 26 in livestock production (McClelland et al. 2018)) and identify areas to prioritise for reductions. Bottom-
- 27 up Marginal Abatement Cost Curves calculate the most cost-effective cumulative potential for
- 28 mitigation across different options (Eory et al. 2018).
- 29 In the climate adaptation literature, these tools may be used in adaptive management (see 7.6.4), using
- a monitoring, research, evaluation and learning process (cycle) to improve future management strategies
- 31 (Tompkins and Adger 2004). More recently these techniques have been advanced with iterative risk
- management (IPCC 2014a) (see 7.5.1, 7.5.7), adaptation pathways (Downing 2012), and dynamic
- adaptation pathways (Haasnoot et al. 2013) (see 7.7.3). Decision making tools can be selected and
- 34 adapted to fit the specific land and climate problem and decision making space. For instance, dynamic
- adaptation pathways processes (Haasnoot et al. 2013; Wise et al. 2014) identify and sequence potential
- actions based on alternative potential futures and are situated within the complex, unstructured space
- 37 (see Figure 7.5). Decisions are made based on trigger points, linked to indicators and scenarios, or
- 38 changing performance over time (Kwakkel et al. 2016). A key characteristic of these pathways is rather
- than making irreversible decisions now, decisions evolve over time, accounting for learning (see 7.7.4),
- 40 knowledge, and values. Combining Dynamic Adaptive Pathways and and a form of Real Options
- 41 Analysis with Multi Criteria Decision Analysis has enabled changing risk over time to be included in
- 42 assessment of adaptation options through a participatory learning process in New Zealand (Lawrence
- 43 et al. 2019).
- Scenario analysis is also situated within the space complex, unstructured space (although unlike
- 45 adaptation pathways, it does not allow for changes in pathway over time) and is important for
- 46 identifying technology and policy instruments to ensure spatial-temporal coherence of land use
- 47 allocation simulations with scenario storylines (Brown and Castellazzi 2014) and identifying
- 48 technology and policy instruments for mitigation of land degradation (Fleskens et al. 2014).

- While economics is usually based on the idea of a self-interested, rational agent, more recently insights
- 2 from psychology are being used to understand and explain human behaviour in the field of behavioural
- 3 economics (Shogren and Taylor 2008; Kesternich et al. 2017), illustrating how a range of cognitive
- 4 factors and biases can affect choices (Valatin et al. 2016). These insights can be critical in supporting
- 5 decision-making that will lead to more desirable outcomes relating to land and climate change. Once
- 6 example of this is 'policy nudges' (Thaler and Sunstein 2008) which can 'shift choices in socially
- desirable directions' (Valatin et al. 2016). Tools can include framing tools, binding pre-commitments,
- 8 default settings, channel factors, or broad choice bracketing (Wilson et al. 2016). Although relatively
- 9 few empirical examples exist in the land sector, there is evidence that nudges could be applied
- successfully, for example in woodland creation (Valatin et al. 2016) and agri-environmental schemes
- 11 (Kuhfuss et al. 2016) (*Medium certainty, low evidence*). Consumers can be 'nudged' to consume less
- meat (Rozin et al. 2011) or to waste food less (Kallbekken and Sælen 2013).
- 13 Programmes supporting and facilitating desired practices can have success at changing behaviour,
- particularly if they are co-designed by the end-users (farmers, foresters, land-users) (medium evidence,
- 15 high agreement). Programmes that focus on demonstration or trials of different adaptation and
- mitigation measures, and facilitate interaction between farmers, industry specialists are perceived as
- being successful (Wreford et al. 2017; Hurlbert 2015b) but systematic evaluations of their success at
- changing behaviour are limited (Knook et al. 2018).
- Different approaches to decision making are appropriate in different contexts. Dittrich et al. (2017)
- 20 provide a guide to the appropriate application in different contexts for adaptation in the livestock sector
- 21 in developed countries. While considerable advances have been made in the theoretical approaches, a
- 22 number of challenges arise when applying these in practice, and partly relate to the necessity of
- assigning probabilities to climate projects, and the complexity of the approaches being a prohibitive
- 24 factor beyond academic exercises. Formalised expert judgement can improve how uncertainty is
- characterised (Kunreuther et al. 2014) and these methods have been improved utilising Bayesian belief
- 26 networks to synthesise expert judgements and include fault trees and reliability block diagrams to
- 27 overcome standard reliability techniques (Sigurdsson et al. 2001) as well as mechanisms incorporating
- 28 transparency (Ashcroft et al. 2016).
- 29 It may also be beneficial to combine decision making approaches with the precautionary principle, or
- the idea that lack of scientific certainty is not to postpone action when faced with serious threats or
- 31 irreversible damage to the environment (Farber 2015). The precautionary principle requires cost
- 32 effective measures to address serious but uncertain risks (Farber 2015). It supports a rights based policy
- 33 instruments choice as consideration is whether actions or inactions harm others moving beyond
- traditional risk management policy considerations that surround net benefits (Etkin et al. 2012). Farber,
- 35 (2015)concludes the principle has been successfully applied in relation to endangered species and
- 36 situations where climate change is a serious enough problem to justify some response. There is *medium*
- 37 confidence that combining the precautionary principle with integrated assessment models, risk
- 38 management, and cost benefit analysis in an integrated, holistic manner, together would be a good
- 39 combination of decision making tools supporting sustainable development (Farber 2015; Etkin et al.
- 40 2012).

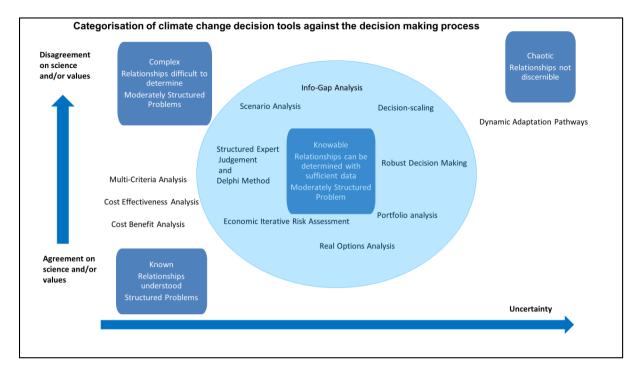


Figure 7.5 Structural and Uncertain Decision Making

7.6.2.3. Cost and timing of action

The Cross-Chapter Box 10 on Economics Dimensions deals with the costs and timing of action. In terms of policies, not only is timing important, but the type of intervention itself can influence returns (high evidence, high agreement). Policy packages that make people more resilient - expanding financial inclusion, disaster risk and health insurance, social protection and adaptive safety nets, contingent finance and reserve funds, and universal access to early warning systems (see 7.5.1, 7.7.3) – could save USD 100 billion a year, if implemented globally (Hallegatte et al. 2017). In Ethiopia, Kenya and Somalia, every 1 USD spent on safety net/resilience programming results in net benefits of between USD 2.3 and 3.3 (Venton 2018). Investing in resilience building activities, which increase household income by USD 365 to 450 per year in these countries, is more cost effective than providing ongoing humanitarian assistance.

There is a need to further examine returns on investment for land-based adaptation measures, both in the short and long term. Other outstanding questions include identifying specific triggers for early response. Food insecurity, for example, can occur due to a mixture of market and environmental factors (changes in food prices, animal or crop prices, rainfall patterns) (Venton 2018). The efficacy of different triggers, intervention times and modes of funding are currently being evaluated (see for example forecast based finance study (Alverson and Zommers 2018)). To reduce losses and maximise returns on investments, this information can be used to develop: 1) coordinated, agreed plans for action; 2) a clear, evidence-based decision-making process, and; 3) financing models to ensure that the plans for early action can be implemented (Clarke and Dercon 2016a).

7.6.3. Best practices of decision making toward sustainable land management

Sustainable land management is a strategy and also an outcome (Waas et al. 2014) and decision making practices are fundamental in achieving it as an outcome (*medium evidence, medium agreement*). Sustainable land management decision making is improved (*medium evidence and high agreement*)

- 1 with ecological service mapping with three characteristics: robustness (robust modelling, measurement, 2 and stakeholder-based methods for quantification of ecosystem service supply, demand and/or flow, as 3 well as measures of uncertainty and heterogeneity across spatial and temporal scales and resolution): 4 transparency (to contribute to clear information-sharing and the creation of linkages with decision 5 support processes); and relevancy to stakeholders (people-central in which stakeholders are engaged at different stages) (Willemen et al. 2015; Ashcroft et al. 2016). Practices that advance sustainable land 6 7 management include remediation practices as well as critical interventions that are reshaping norms and 8 standards, joint implementation, experimentation, and integration of rural actors' agency in analysis and 9 approaches in decision-making (Hou and Al-Tabbaa 2014). Best practices are identified in the literature after their implementation demonstrates effectiveness at improving water quality, the environment, or 10 11 reducing pollution (Rudolph et al. 2015; Lam et al. 2011).
- There is *medium evidence and medium agreement* about what factors consistently determine the adoption of agricultural best management practices (Herendeen and Glazier 2009) and these positively correlate to education levels, income, farm size, capital, diversity, access to information, social network. Attending workshops for information and trust in crop consultants are also important factors in adoption of best management practices (Ulrich-Schad, J.D., Garcia de Jalon, S., Babin, N., Paper, A. 2017; Baumgart-Getz et al. 2012). More research is needed on the sustained adoption of these factors over time (Prokopy et al. 2008).
- There is medium evidence and high agreement that sustainable land management practices and 19 20 incentives require mainstreaming into relevant policy; appropriate market based approaches, including 21 payment for ecosystem services and public private partnerships, need better integration into payment 22 schemes (Tengberg et al. 2016). There is medium evidence and high agreement that many of the best 23 sustainable land management decisions are made with the participation of stakeholders and social 24 learning (Section 7.7.4) (Stringer and Dougill 2013). As stakeholders may not be in agreement, either 25 practices of mediating agreement, or modelling that depicts and mediates the effects of stakeholder 26 perceptions in decision making may be applicable (Hou 2016; Wiggering and Steinhardt 2015).

7.6.4. Adaptive management

27

28

29

30

31

32

33

34

35

36

37

38

39

40

41

42

43 44

45

Adaptive management is an evolving approach to natural resource management founded on decision making approaches in other fields (such as business, experimental science, and industrial ecology) (Allen et al. 2011; Williams 2011) and decision making that overcomes management paralysis and mediates multiple stakeholder interests through use of simple steps. (Adaptive governance considers a broader socio-ecological system that includes the social context that facilitates adaptive management (Chaffin et al. 2014)). Adaptive management steps include evaluating a problem and integrating planning, analysis and management into a transparent process to build a road map focused on achieving fundamental objectives. Requirements of success are clearly articulated objectives, the explicit acknowledgment of uncertainty, and a transparent response to all stakeholder interests in the decision making process (Allen et al. 2011). Adaptive management builds on this foundation by incorporating a formal iterative process acknowledging uncertainty and achieving management objectives through a structured feedback process that includes stakeholder participation (see 7.7.4) (Foxon et al. 2009). In the adaptive management process the problem and desired goals are identified, evaluation criteria formulated, the system boundaries and context are ascertained, tradeoffs evaluated, decisions are made regarded responses and policy instruments, which are implemented, and monitored, evaluated and adjusted (Allen et al. 2011). The implementation of policy strategies and monitoring of results in a continuous management cycle of monitoring, assessment and revision (Hurlbert 2015b; Newig et al. 2010; Pahl-Wostl et al. 2007) as illustrated in Figure 7.6.

Adaptive Risk Governance

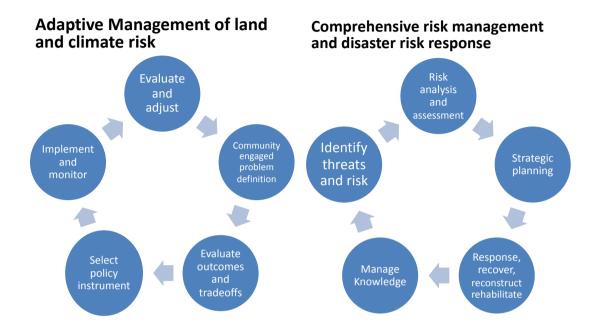


Figure 7.6 Adaptive Governance, Management, and Comprehensive Iterative Risk Management. Source: Adapted from (Ammann 2013; Allen et al. 2011)

A key focus on adaptive management is the identification and reduction of uncertainty (as described in Chapter 1, 1.3.2 and Cross-Chapter Box 1 on Scenarios) and partial controllability whereby policies used to implement an action are only indirectly responsible (for example setting a harvest rate) (Williams 2011). There is *medium evidence and high agreement* that adaptive management is an ideal method to resolve uncertainty when uncertainty and controllability (resources will respond to management) are both high (Allen et al. 2011). Where uncertainty is high, but controllability is low, developing and analysing scenarios may be more appropriate (Allen et al. 2011). Anticipatory governance has developed combining scenarios and forecasting in order to creatively design strategy to address complex, fuzzy and wicked challenges (Ramos 2014; Quay 2010) (see 7.6). Even where there is low controllability, such as in the case of climate change, adaptive management can help mitigate impacts including changes in water availability and shifting distributions of plants and animals (Allen et al. 2011).

There is *medium evidence and high agreement* that adaptive management can help reduce anthropogenic impacts of changes of land and climate including: species decline and habitat loss (participative identification, monitoring, and review of species at risk as well as decision making surrounding protective measures) (Fontaine 2011; Smith 2011) including quantity and timing of harvest of animals (Johnson 2011a), human participation in natural resource-based recreational activities including selection fish harvest quotas and fishing seasons from year to year (Martin and Pope 2011), managing competing interests of land use planners and conservationists in public lands (Moore et al. 2011), managing endangered species and minimising fire risk through land cover management (Breininger et al. 2014), land use change in hardwood forestry through mediation of hardwood plantation forestry companies and other stakeholders including those interested in water, environment

or farming (Leys and Vanclay 2011), and sustainable land management protecting biodiversity, increasing carbon storage, and improving livelihoods (Cowie et al. 2011). There is *medium evidence* and medium agreement that despite abundant literature and theoretical explanation, there has remained imperfect realisation of adaptive management because of several challenges: lack of clarity in definition and approach, few success stories on which to build an experiential base practitioner knowledge of adaptive management, paradigms surrounding management, policy and funding that favour reactive approaches instead of the proactive adaptive management approach, shifting objectives that do not allow for the application of the approach, and failure to acknowledge social uncertainty (Allen et al. 2011). Adaptive management includes participation (7.5.5), the use of indicators (7.5.6), in order to avoid maladaptation (7.5.7) and trade-offs while maximising synergies (7.5.8).

7.6.5. Performance indicators

Measuring performance is important in adaptive management decision-making, policy instrument implementation, and governance and can help evaluate policy effectiveness (*medium evidence*, *high agreement*) (Wheaton and Kulshreshtha 2017; Bennett and Dearden 2014; Oliveira Júnior et al. 2016; Kaufmann 2009). Indicators can relate to specific policy problems (climate mitigation, land degradation), sectors (agriculture, transportation etc.), and policy goals (SDGs, food security).

It is necessary to monitor and evaluate the effectiveness and efficiency of performing climate actions to ensure the long-term success of *climate* initiatives or plans. Measurable indicators are useful for climate policy development and decision-making process since they can provide quantifiable information regarding the progress of climate actions. The Paris Agreement (UNFCCC 2015) focused on reporting the progress of implementing countries' pledges, i.e., NDCs and national adaptation needs in order to examine the aggregated results of mitigation actions that have already been implemented. For the case of measuring progress toward achieving land degradation neutrality, it was suggested to use land-based indicators, i.e., trend in land cover, trends in land productivity or functioning of the land, and trends in carbon stock above and below ground (Cowie et al. 2018a). There is *medium evidence and high agreement* that indicators for measuring biodiversity and ecosystem services in response to governance at local to international scale meet the criteria of parsimony and scale specificity, are linked to some broad social, scientific and political consensus on desirable states of ecosystems and biodiversity, and include normative aspects such as environmental justice or socially just conservation (Layke 2009) (Van Oudenhoven et al. 2012) (Turnhout et al. 2014) (Häyhä and Franzese 2014), (Guerry et al. 2015) (Díaz et al. 2015).

Important in making choices of metrics and indicators is understanding that the science, linkages and dynamics in systems are complex, not amenable to be addressed by simple economic instruments, and are often unrelated to short-term management or governance scales (Naeem et al. 2015) (Muradian and Rival 2012). Thus, ideally stakeholders participate in the selection and use of indicators for biodiversity and ecosystem services and monitoring impacts of governance and management regimes on land-climate interfaces. The adoption of non-economic approaches that are part of the emerging concept of Nature's Contributions to People (NCP) could potentially elicit support for conservation from diverse sections of civil society (Pascual et al. 2017).

Recent studies increasingly incorporate the role of stakeholders and decision makers in selection of indicators for land systems (Verburg et al. 2015) including sustainable agriculture (Kanter et al. 2016), bioenergy sustainability (Dale et al. 2015), desertification (Liniger et al. 2019), and vulnerability (Debortoli et al. 2018). Kanter et al. (2016) propose a four-step cradle-to-grave approach for agriculture trade-off analysis, which involves co-evaluation of indicators and trade-offs with both stakeholders and decision-makers.

7.6.6. Maximising Synergies and Minimising Trade-offs

2 Synergies and trade-offs to address land and climate related measures are identified and discussed in 3 Chapter 6. Here we outline policies supporting Chapter 6 response options (see Table 7.5), and discuss 4 synergies and trade-offs in policy choices and interactions among policies. Trade-offs will exist 5 between broad policy approaches. For example, while legislative and regulatory approaches may be 6 effective at achieving environmental goals, they may be costly and ideologically unattractive in some 7 countries. Market-driven approaches such as carbon pricing are cost effective ways to reduce emissions, 8 but may not be favoured politically and economically (see 7.5.4). Information provision involves little 9 political risk or ideological constraints, but behavioural barriers may mean limit their effectiveness (Henstra 2016). This level of trade-off is often determined by the prevailing political system. 10

Synergies and trade-offs also result from interaction between policies (policy interplay (Urwin and Jordan 2008)) at different levels of policy (vertical) and across different policies (horizontal) (see also section on policy coherence, 7.5.8). If policy mixes are designed appropriately, acknowledging and incorporating trade-offs and synergies, they are better placed to deliver an outcome such as transitioning to sustainability (Howlett and Rayner 2013; Huttunen et al. 2014) (*medium evidence and medium agreement*). However, there is *limited evidence and medium agreement* that evaluating policies for coherence in responding to climate change and its impacts is not occurring, and policies are instead reviewed in a fragmented manner (Hurlbert and Gupta 2016).

18 19

11 12

13

14 15

16

17

1

Total pages: 254

1

Table 7.5 Selection of Policies/Programmes/Instruments that support response options

Category	Integrated Response Option	Policy instrument supporting response option			
Land	Increased food productivity	Investment in agricultural research for crop and livestock improvement,			
management		agricultural technology transfer, inland capture fisheries and aquaculture			
in agriculture		{7.5.7} agricultural policy reform and trade liberalisation			
	Improved cropland, grazing, and	Environmental farm programs/agri-environment schemes, water efficiency			
	livestock management	requirements and water transfer {3.8.5}, extension services			
	Agroforestry	Payment for ecosystem services {7.5.6}			
	Agricultural diversification	Elimination of agriculture subsidies {5.7.1}, environmental farm programs, agri-environmental payments {7.5.6}, rural development programmes			
	Reduced grassland conversion to cropland	Elimination of agriculture subsidies, remove insurance incentives, ecological restoration {7.5.6}			
	Integrated water management	Integrated governance {7.7.2}, multi-level instruments [7.5.1}			
Land	Forest management, Reduced	REDD+, forest conservation regulations, payments for ecosystem services,			
management	deforestation and degradation,	recognition of forest rights and land tenure {7.5.6}, adaptive management of			
in forests	Reforestation and forest	forests {7.6.4}, land use moratoriums, reforestation programs and			
	restoration, Afforestation	investment {4.10.1}			
Land	Increased soil organic carbon	Land degradation neutrality {7.5.5}, drought plans, flood plans, flood zone			
management	content, Reduced soil erosion,	mapping{7.5.3}, technology transfer(7.5.4}, land use zoning {7.5.6},			
of soils	Reduced soil salinisation,	ecological service mapping and stakeholder based quantification {7.6.3},			
	Reduced soil compaction, Biochar	environmental farm programs/agri-environment schemes, water efficiency			
	addition to soil	requirements and water transfer {3.8.5}			
Land	Fire management	Fire suppression, prescribed fire management, mechanical treatments {7.5.3}			
management	Reduced landslides and natural	Land use zoning {7.5.6}			
in all other	hazards				
ecosystems	Reduced pollution - acidification	Environmental regulations, Climate mitigation (carbon pricing) {7.5.4}			
	Management of invasive species /	Invasive species regulations, trade regulations {5.7.2, 7.5.6}			
	encroachment				
	Restoration and reduced	Flood zone mapping {7.5.3}, land use zoning {7.5.6}			
	conversion of coastal wetlands				
	Restoration and reduced	Payment for ecosystem services {7.5.6; 7.6.3}, standards and certification			
	conversion of peatlands	programs {7.5.6}, land use moratoriums			
	Biodiversity conservation	Conservation regulations, protected areas policies			
CDR Land	Enhanced weathering of minerals	No data			
management	Bioenergy and BECCS	Standards and certification for sustainability of biomass and land use {7.5.6}			
Demand	Dietary change	Awareness campaigns/education, changing food choices through nudges, synergies with health insurance and policy {5.7.2}			
management	Reduced post-harvest losses	Agricultural business risk programs {7.5.8}; regulations to reduce and taxes			
	Reduced food waste (consumer or	on food waste, Improved shelf life, circularising the economy to produce			
	retailer), Material substitution	substitute goods, carbon pricing, sugar/fat taxes {5.7.2}			
Cupply	Sustainable sourcing	Food labelling, innovation to switch to food with lower environmental			
Supply management	Sustainable sourcing	footprint, public procurement policies {5.7.2}, standards and certification programs {7.5.6}			
	Management of supply chains	Liberalised international trade {5.7.2}, food purchasing and storage policies of governments, standards and certification programs {7.5.6}, regulations on speculation in food systems			
	Enhanced urban food systems	Buy local policies; land use zoning to encourage urban agriculture, nature- based solutions and green infrastructure in cities; incentives for technologies like vertical farming			
	Improved food processing and retailing, Improved energy use in food systems	Agriculture emission trading {7.5.4}; investment in research and development for newtechnologies; certification			
Risk	Management of urban sprawl	Land use zoning {7.5.6}			
management	Livelihood diversification	Climate-smart agriculture policies, adaptation policies, extension services			
-		{7.6.6}			
	Disaster risk management	Disaster risk reduction {7.6.4; 7.5.3}, adaptation planning			
	Risk sharing instruments	Insurance, iterative risk management, Cat bonds, risk layering, contingency funds {7.5.3}, agriculture business risk portfolios {7.5.8}			

Cross-Chapter Box 9 on Illustrative Climate and Land Pathways

Contributing authors (alphabetically): Katherine Calvin (United States of America), Edouard Davin (France/Switzerland), Margot Hurlbert (Canada), Jagdish Krishnaswamy (India), Alexander Popp (Germany), Prajal Pradhan (Nepal/Germany)

Future development of socioeconomic factors and policies influence the evolution of the land-climate system, among others in terms of the land used for agriculture and forestry. Climate mitigation policies can also have a major impact on land use, especially in scenarios consistent with the climate targets of the Paris Agreement. This includes the use of bio-energy or Carbon Dioxide Removal (CDR), such as bioenergy with carbon dioxide capture and storage (BECCS) and afforestation. Landbased mitigation options have implications for GHG fluxes, desertification, land degradation, food insecurity, ecosystem services and other aspects of sustainable development.

Illustrative Futures

The three illustrative futures are based on the Shared Socioeconomic Pathways (SSPs; (O'Neill et al. 2014c; Riahi et al. 2017b; Popp et al. 2017; Rogelj et al. 2018b); Cross-Chapter Box 1 in Chapter 1). SSP1 is a scenario with a broad focus on sustainability including a focus on human development, technological development, nature conservation, globalised economy, economic convergence and early international cooperation including moderate levels of trade. The scenario assumes a low population growth, relatively high agricultural yields and a move towards less-meat intensive diets (van Vuuren et al. 2017b). Dietary change and reductions in food waste reduce agricultural demands and well-managed land systems enable reforestation and/or afforestation. SSP2 is a scenario in which societal as well as technological development follows historical patterns (Fricko et al. 2017). Landbased CDR is achieved through bioenergy and BECCS, and to a lesser degree by afforestation and reforestation. SSP3 is a scenario with limited technological progress and land-use regulation. Agricultural demands are high due to resource-intensive consumption and a regionalised world leads to reduced flows for agricultural goods. In SSP3, forest mitigation activities and abatement of agricultural GHG emissions are limited due to major implementation barriers such as low institutional capacities in developing countries and delayed as a consequence of low international cooperation (Fujimori et al. 2017a). Emissions reductions are achieved primarily through the energy sector, including the use of bioenergy and BECCS.

Policies in the Illustrative Futures

SSPs are complemented by a set of shared policy assumptions (Kriegler et al. 2014), indicating the types of policies that may be implemented in each future world. IAMs represent the effect of these policies on the economy, energy system, land use and climate with the caveat that they are assumed to be effective or in some cases the policy goals (e.g., dietary change) are imposed rather than explicitly modelled. In the real world, there are various barriers that can make policy implementation more difficult (see 7.5.9). These barriers will be generally higher in SSP3 than SSP1.

SSP1: A number of policies could support this SSP1 future including: effective carbon pricing, emission trading schemes (including net CO₂ emissions from agriculture), carbon taxes, regulations limiting GHG emissions and air pollution, forest conservation (mix of land-sharing and land sparing) through participation, incentives for ecosystem services and secure tenure, and protecting the environment, microfinance, crop and livelihood insurance, agriculture extension services, agricultural production subsidies, low export tax and import tariff rates on agricultural goods, dietary awareness campaigns, regulations to reduce and taxes on food waste, improved shelf life, sugar/fat taxes, and instruments supporting sustainable land management including payment for ecosystem services, land use zoning, REDD+, standards and certification for sustainable biomass production practices, legal reforms on land ownership and access, legal aid, legal education, including reframing

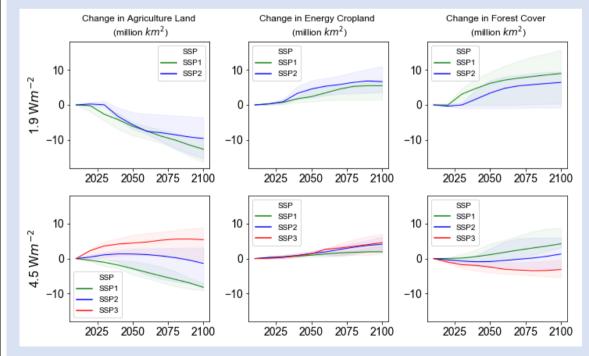
these policies as entitlements for women and small agricultural producers (rather than sustainability) (O'Neill et al. 2017; van Vuuren et al. 2017b) (see 7.5).

SSP2: The same policies that support the SSP1 could support the SSP2 but may be less effective and only moderately successful. Policies may be challenged by adaptation limits (7.5.9), inconsistency in formal and informal institutions in decision making (7.6.1) or result in maladaptation (7.5.7). Moderately successful sustainable land management policies result in some land competition. Land degradation neutrality is moderately successful. Successful policies include those supporting bioenergy and BECCS (Rao et al. 2017; Riahi et al. 2017b; Fricko et al. 2017) (see 7.5.6).

SSP3: Policies that exist in SSP1 may or may not exist in SSP3, and are ineffective (O'Neill et al. 2014c). There are challenges to implementing these policies, as in SSP2. In addition, ineffective sustainable land management policies result in competition for land between agriculture and mitigation. Land degradation neutrality is not achieved (Riahi et al. 2017b). Successful policies include those supporting bioenergy and BECCS (see 7.5.6) (Kriegler et al. 2017; Fujimori et al. 2017a; Rao et al. 2017). Demand side food policies are absent and supply side policies predominate. There is no success in advancing land ownership and access policies for agricultural producer livelihood (7.7.5).

Land use and land cover change

Agricultural area in SSP1 declines as a result of the low population growth, agricultural intensification, low meat consumption, and low food waste. In contrast, SSP3 has high population and strongly declining rates of crop yield growth over time, resulting in increased agricultural land area. The SSP2 falls somewhere in between, with its modest growth in all factors. In the climate policy scenarios consistent with the Paris Agreement, bioenergy/BECCS and reforestation/afforestation play an important role in SSP1 and SSP2. The use of these options, and the impact on land, is larger in scenarios that limit radiative forcing in 2100 to 1.9 Wm⁻² than in the 4.5 Wm⁻² scenarios. In SSP3, the expansion of land for agricultural production implies that the use of land-related mitigation options is very limited, and the scenario is characterised by continued deforestation.



Cross-Chapter Box 9 Figure 1: Changes in agricultural land (left), energy cropland (middle) and forest cover (right) under three different SSPs (colours) and two different warming levels (rows).

Agricultural landincludes both pasture and non-energy cropland. Colours indicate SSPs, with SSP1 shown in green, SSP2 in blue, and SSP3 in red. Shaded area show the range across all IAMs; lines show the median across all models. Models are only included in a figure if they provided results for all SSPs in that panel. There is no SSP3 in the top row, as 1.9 Wm² is infeasible in this world. Data is from an update of the IAMC Scenario Explorer developed for the SR1.5 (Huppmann et al. 2018; Rogelj et al. 2018a).

Implications for mitigation and other land challenges

The combination of baseline emissions development, technology options, and policy support makes it is much easier to reach the climate targets in the SSP1 scenario than in the SSP3 scenario. As a result, carbon prices are much higher in SSP3 than in SSP1. In fact, the 1.9 Wm⁻² target was found to be infeasible in the SSP3 world (Cross-Chapter Box 9 Table 1). Energy system CO₂ emissions reductions are greater in the SSP3 than in the SSP1 to compensate for the higher land-based CO₂ emissions.

Accounting for mitigation and socioeconomics alone, food prices (an indicator of food insecurity) are higher in SSP3 than in the SSP1 and higher in the 1.9 Wm⁻² than in the 4.5 Wm⁻² (Cross-Chapter Box 9 Table 1). Forest cover is higher in the SSP1 than the SSP3 and higher in the 1.9 Wm⁻² than in the 4.5 Wm⁻². Water withdrawals and water scarcity are in general higher in the SSP3 than the SSP1 (Hanasaki et al. 2013a; Graham et al. 2018b) and higher in scenarios with more bioenergy (Hejazi et al. 2014c); however, these indicators have not been quantified for the specific SSP-RCP combinations discussed here.

Climate change, results in higher impacts and risks in the 4.5 Wm⁻² world than in the 1.9 Wm⁻² world for a given SSP and these risks are exacerbated in SSP3 compared to SSP1 and SSP2 due to population's higher exposure and vulnerability. For example, the risk of fire is higher in warmer worlds; in the 4.5 Wm⁻² world, the population living in fire prone regions is higher in the SSP3 (646 million) than in the SSP2 (560 million) (Knorr et al. 2016). Global exposure to multi-sector risk quadruples between the 1.5°C¹ and 3°C and is a factor of six higher in the SSP3-3°C than in the SSP1-1.5°C (Byers et al. 2018). Future risks resulting from desertification, land degradation and food insecurity are lower in the SSP1 compared to SSP3 at the same level of warming. For example, the transition moderate to high risk of food insecurity occurs between 1.3 and 1.7°C for the SSP3, but not until 2.5 to 3.5°C in the SSP1 (Section 7.3).

Table 5: Quantitative indicators for the illustrative pathways. Each cell shows the mean, minimum, and maximum value across IAM models for each indicator and each pathway in 2050 and 2100. All IAMs that provided results for a particular pathway are included here. Note that these indicators exclude the implications of climate change. Data is from an update of the IAMC Scenario Explorer developed for the SR1.5 (Huppmann et al. 2018; Rogelj et al. 2018b).

		SSP1		SSP2		SSP3	
		1.9 Wm ⁻² mean (min, max)	4.5 Wm ⁻² mean (min, max)	1.9 Wm ⁻² mean (min, max)	4.5 Wm ⁻² mean (min, max)	1.9 Wm ⁻² mean (min, max)	4.5 Wm ⁻² mean (min, max)
Population	2050	8.5 (8.5, 8.5)	8.5 (8.5, 8.5)	9.2 (9.2, 9.2)	9.2 (9.2, 9.2)	N/A	10.0 (10.0, 10.0)
(billion)	2100	6.9 (7.0, 6.9)	6.9 (7.0, 6.9)	9.0 (9.0, 9.0)	9.0 (9.1, 9.0)	N/A	12.7 (12.8, 12.6)

¹ FOOTNOTE: Pathways that limit radiative forcing in 2100 to 1.9 Wm⁻² result in median warming in 2100 to 1.5°C in 2100 (Rogelj et al. 2018b). Pathways limiting radiative forcing in 2100 to 4.5 Wm⁻² result in median warming in 2100 above 2.5°C (IPCC 2014).

Change in GDP per capita (% rel to 2010) Change in Gorey cover (Mkm²) Change in forest cover (Mkm²) Change in forest cover (Mkm²) Change in orest cover (Mkm²) Cover (Mkm²) Cover (Mkm²) Change in orest cover (Mkm²) Co	_						•	1
Change in GDP per capital (% rel to 2010)		2050	170.3	175.3	104.3	110.1		55 1 (116 1
Dec capita (% rel to 2010) 2100 528.0 (358.4 (1371.7 (827.4 (882.2 49.6) 71.2 (159.7 49.6) 71.2 (159.9 71.2 (159.7 49.6) 71.2 (159.9 71.2 (159.7 49.6) 71.2 (159.9 71.2 (159.7 49.9) 71.2 (159.9 71.2 (159.7 49.9) 71.2 (159.9 71.2 (159.7 49.9) 71.2 (159.9 71.2 (159.7 49.9) 71.2 (159.9	Change in GDP						NT/A	
To 2010 Contage in forest cover (Mkm²) Contage in forest cov	_		130.9)	100.2)	98.7)	103.6)	N/A	46.7)
Change in forest cover (Mkm²) Change in cover (Mkm²) Change in cover (Mkm²) Change in cropland (Mkm²) Change in cover (Mkm²) Change in pasture (Mkm²) Change in pasture (Mkm²) Change in pasture (Mkm²) Change in cover (Mkm²) Change in per capita demand for food, copic (Mkm²) Change in per capita demand for food, copic (Mkm²) Change in per capita demand for food, copic (Mkm²) Change in per capita demand for food, copic (Mkm²) Change in per capita demand for f		2100	528.0	538.6	344.4			
Change in forest cover (Mkm²)			(1358.4,	(1371.7,	(827.4,	(882.2,		71.2 (159.7,
Change in parture Continue			408.2)	504.7)	335.8)	323.3)	N/A	49.6)
Change in parture Continue	Change in forest	2050	34(94 -	06(42 -	34(70 -	-0.9(2.9		-24(-10 -
Change in order 2050 -1.2 (-0.3, - 0.2) -2.2 (0.1, - 0.2)		2030					N/A	
Change in cropland (Mkm²) 2050 -1.2 (-0.3, - -1.2 (0.3, -	(1/211111)		,	,	·		1,111	
Change in cropland (Mkm²) 2050 -1.2 (-0.3, - 4.6) 3.2) -2.9 (-1.6, - 2.0) 0.9) N/A 1.2) 1.20 -5.2 (-1.8, - 7.6) 6.4) 4.0) 2.6) N/A 1.2) 1.20 -5.2 (-1.8, - 7.6) 6.4) 4.0) 2.6) N/A 1.2) 1.3 (2.0, - 7.6) 6.4) 4.0) 2.6) N/A 1.3) 1.3 (2.0, -		2100						` '
Cropland (Mkm²)			0.4)	0.2)	0.8)	3.1)	N/A	5.5)
Cropland (Mkm²)	Change in	2050	-1.2 (-0.3, -	0.1 (1.5, -	-1.2 (0.3, -	1.2 (2.7, -		2.3 (3.0,
Change in energy cropland							N/A	
Change in energy cropland								
Change in energy cropland (Mkm²) 2050 2.1(5.0, 0.8 (1.3, 2.1) 0.1) N/A 1.3) (2.0, 0.9) 0.5) 2.1) 0.1) N/A 1.3) (Mkm²) 2100 4.3 (7.2, 1.5) 1.4) 3.6) 0.4) N/A 1.5) 1.5) 1.4) 3.6) 0.4) N/A 1.5) 1.5) 1.4) 3.6) 0.4) N/A 1.5) 1.5) 1.4) 3.6) N/A 1.5) N/A 1.5) 1.4) 3.6) N/A 1.5) N/A 1.5) 1.5) 1.4) 1.5) 1.4) 1.5) 1.4) 1.5) 1.4) 1.5) 1.4) 1.5) 1.5) 1.4) 1.5) 1.5) 1.4) 1.5) 1.5) 1.5) 1.5) 1.5) 1.5) 1.5) 1.5		2100					27/4	
Cropland (Mkm²)			7.6)	6.4)	4.0)	2.6)	N/A	1.9)
(Mkm²)	Change in energy	2050	2.1 (5.0,	0.8 (1.3,	4.5 (7.0,	1.5 (2.1,		1.3 (2.0,
Change in pasture (Mkm²)	cropland		0.9)	0.5)	2.1)	0.1)	N/A	1.3)
Change in pasture (Mkm²)	(MI2)	2100	10/70	10/05	5 5 (11 0	11/50		1.5.75.1
Change in pasture (Mkm²) 2050	(MKm²)	2100					NY/A	
Charge in other natural land Carbon price (2010 USS per tCO2) ^a Carbon price (2010 USS per tCO2) ^a			1.5)	1.4)	3.6)	0.4)	N/A	1.5)
Change in other natural land (Mkm²)	Change in pasture	2050	-4.1 (-2.5, -	-2.4 (-0.9, -	-4.8 (-0.4, -	-0.1 (1.6, -		2.1 (3.8, -
Change in other natural land (Mkm²)	(Mkm ²)		5.6)	3.3)	6.2)	2.5)	N/A	0.1)
Change in other natural land (Mkm²)		2100	65(40	46627	7.67.1.2	2.0 (1.0		2.0 (4.4
Change in other natural land 2050 0.5 (1.0, - 4.9) 1.0) -2.2 (0.6, - 7.0) -2.2 (0.7, - 7.0) -3.4 (-2.0, - 4.4) (Mkm²) 2100 0.0 (7.1, - 7.3) 1.8 (6.0, - 7.0) -2.3 (2.7, - 3.4 (1.5, - 4.7) N/A -6.2 (-5.4, - 6.8) Carbon price (2010 US\$ per tCO2)³ 2050 510.4 (4304.0, 150.9) 1.2) 756.4 (10149.7, 279.9) 37.5 (73.4, 150.9) 67.2 (75.1, 60.6) 2100 (35037.7, 262.7) 64.9 (286.7, 10149.7, 2993.4) 112.1) N/A 320.4) Food price (Index 2010 E) 2050 (1.2 (1.8, 0.9) (1.1, 1.6 (2.0, 1.1 (1.2, 1.2)) 1.2 (1.7, 2993.4) 112.1) N/A 320.4) Food price industrial (CC) 2050 (1.5 (1.7, 1.9 (2.1, 1.6 (1.7, 2.0 (2.0, 1.1)) 1.7 (3.4, 1.3) 1.1 (2.5, 1.3) 1.7 (3.4, 2.6) Warming above pre-industrial (CC) 2100 (1.3 (1.3, 2.6 (2.7, 1.3) (1.3, 2.4) 1.5) (1.9, 1.3) 1.5) (1.9, 1.3) 1.5) (1.9, 1.3) 2.4) (2.0, 1.3) 2.6 (2.6, 2.7, 2.3) Change in per capita demand for food, crops (% rel to 2010)\$ 2050 (6.0 (10.0, 4.8) 4.8) (1.2, 4.8) (1.8) (1.8) (1.8) (1.9, 4.8) 4.8) (1.8) (1.9, 4.8) (1.9, 4.2) 1.7 (4.0, 7 7.4 (-0.7, - 7.4 (-0.7, - 7.4)) 2.0 (3.4, - 7.4 (-0.7, - 7.4))		2100					NT/A	
natural land			12.2)	7.3)	11.7)	5.5)	N/A	2.5)
(Mkm²)	Change in other	2050	0.5 (1.0, -	0.5 (1.7, -	-2.2 (0.6, -	-2.2 (0.7, -		-3.4 (-2.0, -
Carbon price (2010 US\$ per tCO2)a	natural land		4.9)	1.0)	7.0)	2.2)	N/A	4.4)
Carbon price (2010 US\$ per tCO2)a	(M1rm2)	2100	0.07.1	1 9 (6 0	2 2 (2 7	2 / (1 5		62(54
Carbon price (2010 US\$ per tCO2)³ 2050 1510.4 (4304.0, 150.9) 756.4 (1079.9, 12.0) 37.5 (73.4, 160.6) 67.2 (75.1, 60.6) ECO2)³ 2100 2164.0 (35037.7, 262.7) 42.9) 279.9) 13.6) N/A 67.2 (75.1, 60.6) Food price (Index 2010=1) 2050 1.2 (1.8, 0.8) 0.9 (1.1, 0.6) 1.6 (2.0, 0.1) 1.1 (1.2, 0.8) 1.2 (1.7, 1.9) Food price (Index 2010=1) 2050 1.2 (1.8, 0.8) 0.7) 1.4) 1.0) N/A 1.1 2100 1.9 (7.0, 0.4) 0.8 (1.2, 0.4) 6.5 (13.1, 0.9) 1.1 (1.2, 0.9) N/A 1.3 Increase in Warming above pre-industrial (°C) 1.5) 1.8) 1.5) 1.9) N/A 2.0 (2.1, 0.9) Change in per capita demand for food, crops (% rel to 2010)³ 2050 6.0 (10.0, 4.5) 4.5) 4.5) 4.5) 4.5) 0.9) 5.2) N/A 2.0 (2.4, 0.9) Change in per capita demand for food, a animal products (% rel to 2010)³ 2050 6.9 (45.0, 20.5) 17.9 (45.0, 20.1) 1.9) 4.2) N/A 1.9) 1.9) N/A 1.9) 1.9) -7.4 (-0.7, -7.4 (-0.7, -7.4) -7.4 (-0.7, -7.4)	(MKIII-)	2100	The state of the s				NI/A	
$ \begin{array}{c ccccccccccccccccccccccccccccccccccc$			7.3)	1.7)	9.0)	4.7)	IV/A	0.0)
150.9 1.2 279.9 13.6 N/A 60.6		2050	510.4					
Proof price (Index 2010 2164.0 (35037.7, 262.7) (42.9) (10149.7, 2993.4) (112.1) N/A (727.2, 320.4)				9.1 (35.2,	,	37.5 (73.4,		67.2 (75.1,
Change in per capita demand for food, crops (% rel to 2010) b Change in per capita demand for food, a nimal products (% rel to 2010) c Change in per capita demand for food, a nimal products (% rel to 2010) c Change in per capita demand for food, a nimal products (% rel to 2010) c Change in per capita demand for food, a nimal products (% rel to 2010) c Change in per capita demand for food, a nimal products (% rel to 2010) c Change in per capita demand for food, a nimal products (% rel to 2010) c Change in per capita demand for food, a nimal products (% rel to 2010) c Change in per capita demand for food, a nimal products (% rel to 2010) c Change in per capita demand for food, a nimal products (% rel to 2010) c Change in per capita demand for food, a nimal products (% rel to 2010) c Change in per capita demand for food, a nimal products (% rel to 2010) c Change in per capita demand for food, a nimal products (% rel to 2010) c Change in per capita demand for food, a nimal products (% rel to 2010) c Change in per capita demand for food, a nimal products (% rel to 2010) c Change in per capita demand for food, a nimal products (% rel to 2010) c Change in per capita demand for food, a nimal products (% rel to 2010) c Change in per capita demand for food, a nimal products (% rel to 2010) c Change in per capita demand for food, a nimal products (% rel to 2010) c Change in per capita demand for food, a nimal products (% rel to 2010) c Change in per capita demand for food, a nimal products (% rel to 2010) c Change in per capita demand for food, a nimal products (% rel to 2010) c Change in per capita demand for food, a nimal products (% rel to 2010) c Change in per capita demand for food, a nimal products (% rel to 2010) c Change in per capita demand for food, a nimal products (% rel to 2010) c Change in per capita demand for food, a nimal products (% rel to 2010) c Change in per capita demand for food, a nimal products (% rel to 2010) c Change in per capita demand fo	tCO ₂) ^a		150.9)	1.2)	279.9)	13.6)	N/A	60.6)
Change in per capita demand for food, crops (% rel to 2010) b Change in per capita demand for food, a nimal products (% rel to 2010) c Change in per capita demand for food, a nimal products (% rel to 2010) c Change in per capita demand for food, a nimal products (% rel to 2010) c Change in per capita demand for food, a nimal products (% rel to 2010) c Change in per capita demand for food, a nimal products (% rel to 2010) c Change in per capita demand for food, a nimal products (% rel to 2010) c Change in per capita demand for food, a nimal products (% rel to 2010) c Change in per capita demand for food, a nimal products (% rel to 2010) c Change in per capita demand for food, a nimal products (% rel to 2010) c Change in per capita demand for food, a nimal products (% rel to 2010) c Change in per capita demand for food, a nimal products (% rel to 2010) c Change in per capita demand for food, a nimal products (% rel to 2010) c Change in per capita demand for food, a nimal products (% rel to 2010) c Change in per capita demand for food, a nimal products (% rel to 2010) c Change in per capita demand for food, a nimal products (% rel to 2010) c Change in per capita demand for food, a nimal products (% rel to 2010) c Change in per capita demand for food, a nimal products (% rel to 2010) c Change in per capita demand for food, a nimal products (% rel to 2010) c Change in per capita demand for food, a nimal products (% rel to 2010) c Change in per capita demand for food, a nimal products (% rel to 2010) c Change in per capita demand for food, a nimal products (% rel to 2010) c Change in per capita demand for food, a nimal products (% rel to 2010) c Change in per capita demand for food, a nimal products (% rel to 2010) c Change in per capita demand for food, a nimal products (% rel to 2010) c Change in per capita demand for food, a nimal products (% rel to 2010) c Change in per capita demand for food, a nimal products (% rel to 2010) c Change in per capita demand fo		2100	2164.0		4353.6	172 3		589.6
Prood price (Index 2010=1)		2100		64.9 (286.7.				
Food price (Index 2010=1) Food price (Index 2010=1) 2050							N/A	
$ \begin{array}{ c c c c c c c c c c c c c c c c c c c$			·			·		
2100 1.9 (7.0,	_	2050					22/.	
D.4 D.4 D.4 D.5 D.9 D.7	2010=1)		0.8)	0.7)	1.4)	1.0)	N/A	1.1)
Description of the per capita demand for food, crops (% rel to 2010) Description of the per capita demand for food, animal products (% rel to 2000) Change in per capita demand for food, animal products (% rel to 2000) Change in per capita demand for food, animal products (% rel to 2010) Change in per capita demand for food, animal products (% rel to 2010) Change in per capita demand for food, animal products (% rel to 2010) Change in per capita demand for food, animal products (% rel to 2010) Change in per capita demand for food, animal products (% rel to 2010) Change in per capita demand for food, animal products (% rel to 2010) Change in per capita demand for food, animal products (% rel to 2010) Change in per capita demand for food, animal products (% rel to 2010) Change in per capita demand for food, animal products (% rel to 2010) Change in per capita demand for food, animal products (% rel to 2010) Change in per capita demand for food, animal products (% rel to 2010) Change in per capita demand for food, animal products (% rel to 2010) Change in per capita demand for food, animal products (% rel to 2010) Change in per capita demand for food, animal products (% rel to 2010) Change in per capita demand for food, animal products (% rel to 2010) Change in per capita demand for food, animal products (% rel to 2010) Change in per capita demand for food, animal products (% rel to 2010) Change in per capita demand for food, animal products (% rel to 2010) Change in per capita demand for food, animal products (% rel to 2010) Change in per capita demand for food, animal products (% rel to 2010) Change in per capita demand for food, animal products (% rel to 2010) Change in per capita demand for food, animal products (% rel to 2010) Change in per capita demand for food, animal products (% rel to 2010) Change in per capita demand for food, animal products (% rel to 2010) Change in per capita demand for food, animal products (% rel to 2010) Change in per capita		2100	1.9 (7.0,	0.8 (1.2,	6.5 (13.1,	1.1 (2.5,		1.7 (3.4,
Warming above pre-industrial (°C) 1.5) 1.8) 1.5) 1.9) N/A 2.0) Change in per capita demand for food, crops (% rel to 2010) ^b 2050 6.0 (10.0, 4.5) 9.1 (12.4, 4.6) 4.6 (6.7, 7.9) 7.9 (8.0, 2.4) 2.4 (5.0, 2.3) Change in per capita demand for food, animal products (% rel to 2010) ^b 2050 6.9 (45.0, -2.4) 15.1 (23.9, 4.8) 11.6 (19.2, -1.7) 11.7 (19.2, 4.1) 2.0 (3.4, -1.0) Change in per capita demand for food, animal products (% rel to 20.5) 20.5) 20.1) 1.9) 4.2) N/A 3.1 (5.9, -7.4 (-0.7, -1.4)			0.4)				N/A	
Warming above pre-industrial (°C) 1.5) 1.8) 1.5) 1.9) N/A 2.0) Change in per capita demand for food, crops (% rel to 2010) ^b 2050 6.0 (10.0, 4.5) 9.1 (12.4, 4.6) 4.6 (6.7, 7.9) 7.9 (8.0, 2.4) 2.4 (5.0, 2.3) Change in per capita demand for food, animal products (% rel to 2010) ^b 2050 6.9 (45.0, -2.4) 15.1 (23.9, 4.8) 11.6 (19.2, -1.7) 11.7 (19.2, 4.1) 2.0 (3.4, -1.0) Change in per capita demand for food, animal products (% rel to 20.5) 20.5) 20.1) 1.9) 4.2) N/A 3.1 (5.9, -7.4 (-0.7, -1.4)		2050	1.5/1.7	1.0/2.1	1 6 / 1 7	2.0.(2.0		2.0.(2.1
pre-industrial (°C) 2100 1.3 (1.3, 1.3) 2.6 (2.7, 2.4) 1.3 (1.3, 2.4) 2.6 (2.7, 2.4) N/A 2.6 (2.6, 2.6) Change in per capita demand for food, crops (% rel to 2010) ^b 2050 6.0 (10.0, 4.5) 9.1 (12.4, 4.5) 4.6 (6.7, -3.24) 7.9 (8.0, 2.4) 2.4 (5.0, 2.3) Change in per capita demand for food, animal products (% rel to 20.5) 2050 6.9 (45.0, -3.24) 11.6 (19.2, -3.24) 11.7 (19.2, 3.44) 2.0 (3.4, -3.24) 10.8 1		2050					NY/A	
Change in per capita demand for food, crops (% rel to 2010) b Change in per capita demand for food, crops (% rel to 2010) b Change in per capita demand for food, crops (% rel to 2010) b Change in per capita demand for food, crops (% rel to 2010) b Change in per capita demand for food, animal products (% rel to 2010) b Change in per capita demand for food, animal products (% rel to 2010) c Change in per capita demand for food, animal products (% rel to 2010) c Change in per capita demand for food, animal products (% rel to 2010) c Change in per capita demand for food, animal products (% rel to 2010) c Change in per capita demand for food, animal products (% rel to 2010) c Change in per capita demand for food, animal products (% rel to 2010) c Change in per capita demand for food, animal products (% rel to 2010) c Change in per capita demand for food, animal products (% rel to 2010) c Change in per capita demand for food, animal products (% rel to 2010) c Change in per capita demand for food, animal products (% rel to 2010) c Change in per capita demand for food, animal products (% rel to 2010) c Change in per capita demand for food, animal products (% rel to 2010) c Change in per capita demand for food, animal products (% rel to 2010) c Change in per capita demand for food, animal products (% rel to 2010) c Change in per capita demand for food, animal products (% rel to 2010) c Change in per capita demand for food, animal food, animal products (% rel to 2010) c Change in per capita demand for food, animal f	_		1.5)	1.8)	1.5)	1.9)	N/A	2.0)
Change in per capita demand for food, crops (% rel to 2010) ^b Change in per capita demand for food, crops (% rel to 2010) ^b Change in per capita demand for food, animal products (% rel to 2010) Change in per capita demand for food, animal products (% rel to 2010) Change in per capita demand for food, animal products (% rel to 2010) Change in per capita demand for food, animal products (% rel to 2010) Change in per capita demand for food, animal products (% rel to 2010) Change in per capita demand for food, animal products (% rel to 2010) Change in per capita demand for food, animal products (% rel to 2010) Change in per capita demand for food, animal products (% rel to 2010) Change in per capita demand for food, animal products (% rel to 2010) Change in per capita demand for food, animal products (% rel to 2010) Change in per capita demand for food, animal products (% rel to 2010) Change in per capita demand for food, animal products (% rel to 2010) Change in per capita demand for food, animal products (% rel to 2010) Change in per capita demand for food, animal products (% rel to 2010) Change in per capita demand for food, animal products (% rel to 2010) Change in per capita demand for food, animal products (% rel to 2010) Change in per capita demand for food, animal products (% rel to 2010) Change in per capita demand for food, animal products (% rel to 2010) Change in per capita demand for food, animal food, anim	-	2100	1.3 (1.3,	2.6 (2.7,	1.3 (1.3,	2.6 (2.7,		2.6 (2.6,
capita demand for food, crops (% rel to 2010) ^b 4.5) 4.5) 0.9) 5.2) N/A 2.3) Change in per capita demand for food, animal products (% rel to 2010) 2050 6.9 (45.0, - 20.5) 17.9 (45.0, - 20.1) 7.1 (36.0, 10.3 (36.0, - 20.1) 3.1 (5.9, 20.1) 1.9) 4.2) N/A 1.9)	(C)		1.3)	2.4)	1.3)	2.4)	N/A	2.6)
capita demand for food, crops (% rel to 2010) ^b 4.5) 4.5) 0.9) 5.2) N/A 2.3) Change in per capita demand for food, animal products (% rel to 2010) 2050 6.9 (45.0, - 20.5) 17.9 (45.0, - 20.1) 7.1 (36.0, 10.3 (36.0, - 20.1) 3.1 (5.9, 20.1) 1.9) 4.2) N/A 1.9)	Clara in an an	2050	6.0 (10.0	0.1/12.4	1.6.66.7	7.0.(9.0		2.4(5.0
food, crops (% rel to 2010) ^b 2100 10.1 (19.9, 4.8) 15.1 (23.9, 4.8) 10.8) 11.6 (19.2, - 11.7 (19.2, 4.1) N/A 1.0) Change in per capita demand for food, animal products (% rel to 2000) 2100 -3.0 (19.8, - 21.4 (44.1, - 17.0 (39.6, - 20.8 (39.6, 7.4 (-0.7, 7.4 (-0.7,	•	2030	The state of the s				NT/A	
to 2010) b 2100 10.1 (19.9, 4.8) 15.1 (23.9, 11.6 (19.2, - 11.7 (19.2, 4.1) N/A 1.0) Change in per capita demand for food, animal products (% rel to 2010) -3.0 (19.8, - 21.4 (44.1, - 17.0 (39.6, - 20.8 (39.6, - 20.8 (39.6, - 20.7, - 20.7, - 20.7) -7.4 (-0.7, - 20.8 (39.6, - 20.8 (*				,		1N/A	
Change in per capita demand for food, animal products (% rel to 2010 1.00 1.00 1.00 1.00 1.00 1.00 1.00		2100	10.1 (19.9,	15.1 (23.9,	11.6 (19.2, -	11.7 (19.2,		2.0 (3.4, -
capita demand for food, animal products (% rel to 20.5) 20.1) 1.9) 4.2) N/A 1.9) 2100 -3.0 (19.8, - 21.4 (44.1, - 17.0 (39.6, - 20.8 (39.6, 7.4 (-0.7,	102010)		4.8)	4.8)	10.8)	4.1)	N/A	1.0)
capita demand for food, animal products (% rel to 20.5) 20.1) 1.9) 4.2) N/A 1.9) 2100 -3.0 (19.8, - 21.4 (44.1, - 17.0 (39.6, - 20.8 (39.6, 7.4 (-0.7,	Change in re-	2050	60(450	17.0 (45.0	7.1 (26.0	10.3 (26.0		3 1 (5 0
food, animal products (% rel to 2100 -3.0 (19.8, - 21.4 (44.1, - 17.0 (39.6, - 20.8 (39.6,7.4 (-0.7, -		2030					N/A	
products (% rel to 2100 -3.0 (19.8, - 21.4 (44.1, - 17.0 (39.6, - 20.8 (39.6, - -7.4 (-0.7, -	*		20.3)	20.1)	1.9)	Ψ.Δ <i>)</i>	1N/A	1.9)
	· · · · · · · · · · · · · · · · · · ·	2100	-3.0 (19.8	21 4 (44 1	17.0 (39.6	20.8 (39.6		-74(-07-
2.10) 2017) 2017) 1011 (1.7)				· ·			N/A	
	3010)		23)	_0.7)	=,	2.37	14/11	,

AFOLU CH4 Emissions (%	2050	-39.0 (-3.8, -68.9)	-2.9 (22.4, - 23.9)	-11.7 (31.4, -59.4)	7.5 (43.0, - 15.5)	N/A	15.0 (20.1, 3.1)
relative to 2010)	2100	-60.5 (-41.7, -77.4)	-47.6 (-24.4, -54.1)	-40.3 (33.1, -58.4)	-13.0 (63.7, -45.0)	N/A	8.0 (37.6, - 9.1)
AFOLU N ₂ O Emissions (% relative to 2010)	2050	-13.1 (-4.1, -26.3)	0.1 (34.6, - 14.5)	8.8 (38.4, - 14.5)	25.4 (37.4, 5.5)	N/A	34.0 (50.8, 29.3)
Telative to 2010)	2100	-42.0 (4.3, - 49.4)	-25.6 (-3.4, -51.2)	-1.7 (46.8, - 37.8)	19.5 (66.7, - 21.4)	N/A	53.9 (65.8, 30.8)
Cumulative Energy CO ₂ Emissions until 2100 (GtCO ₂)		428.2 (1009.9, 307.6)	2787.6 (3213.3, 2594.0)	380.8 (552.8, -9.4)	2642.3 (2928.3, 2515.8)	N/A	2294.5 (2447.4, 2084.6)
Cumulative AFOLU CO ₂ Emissions until 2100 (GtCO ₂)		-127.3 (5.9, -683.0)	-54.9 (52.1, -545.2)	-126.8 (153.0, - 400.7)	40.8 (277.0, -372.9)	N/A	188.8 (426.6, 77.9)

^a The SSP2-19 is infeasible in two models. One of these models sets the maximum carbon price in the SSP1-19; the carbon price range is smaller for the SSP2-19 as this model is excluded there. Carbon prices are higher in the SSP2-19 than the SSP1-19 for every model that provided both simulations.

Summary

Future pathways for climate and land use include portfolios of response and policy options. Depending on the response options included, policy portfolios implemented, and other underlying socioeconomic drivers, these pathways result in different land-use consequences and their contribution to climate change mitigation. Agricultural area declines by more than 5 Mkm² in one SSP but increases by as much as 5 Mkm² in another. The amount of energy cropland ranges from nearly zero to 11 Mkm², depending on the SSP and the warming target. Forest area declines in the SSP3 but increases substantially in the SSP1. Subsequently, these pathways have different implications for risks related to desertification, land degradation, food insecurity, and terrestrial greenhouse gas fluxes, as well as ecosystem services, biodiversity, and other aspects of sustainable development.

^a Food demand estimates include waste.

^b Animal product demand includes meat and dairy.

2

3

4

5

6

7

8

9

10

11

12

13

14 15

16

17

18 19

20

21

22

23

24

25

26

27

28

29

30

31

32

33

34

38

40

47

7.6.6.1. Trade-offs and Synergies between ES

Unplanned or unintentional trade-offs and synergies between policy driven response options related to ecosystem service (ES) can happen over space (e.g., upstream-downstream, IWM 3.8.5.2) or intensify over time (reduced water in future dry-season due to growing tree plantations, 6.5.1). Trade-offs can occur between two or more ecosystem services (land for climate mitigation vs food 6.3, 6.4, 6.5, Cross-Chapter Box 8: Ecosystem services, Chapter 6; Cross-Chapter Box 9: Ilustrative climate and land pathways, Chapter 6), and between scales such as forest biomass based livelihoods versus global ES carbon storage (Chhatre and Agrawal 2009)(medium evidence, medium agreement). Tradeoffs can be reversible or irreversible (Rodríguez et al. 2006; Elmqvist et al. 2013)(for example a soil carbon sink is reversible (6.5.1.1)

Although there is robust evidence and high agreement that ES are important for human wellbeing, the relationship between poverty alleviation and ES can be surprisingly complex, understudied and dependent on the political economic context; current evidence is largely about provisioning services and often ignores multiple dimensions of poverty (Suich et al. 2015; Vira et al. 2012). Spatially explicit mapping and quantification of stake-holder choices vis-à-vis distribution of various ES can help enhance synergies and reduce trade-offs (Turkelboom et al. 2018; Locatelli et al. 2014)(see 7.6.5).

7.6.6.2. Sustainable Development Goals (SDGs): Synergies and Trade-offs

The SDGs, an international persuasive policy instrument, apply to all countries, and measure sustainable and socially just development of human societies at all scales of governance (Griggs et al. 2013). The UN SDGs rest on the premise that the goals are mutually reinforcing and there exist inherent linkages, synergies and trade-offs (to a greater or lesser extent) between and within the sub-goals (Fuso Nerini et al. 2018; Nilsson et al. 2016b)(Le Blanc 2015). There is high confidence that opportunities, trade-offs and co-benefits are context and region specific and depend on a variety of political, national and socio-economic factors (Nilsson et al. 2016b) depending on perceived importance by decision and policy makers (Figure 7.7, Table 7.6 below). Aggregation of targets and indicators at the national level can mask severe biophysical and socio-economic trade-offs at local and regional scales (Wada et al. 2016).

There is *medium evidence and high agreement* that SDGs must not be pursued independently,

but in a manner that recognises trade-offs and synergies with each other, consistent with a goal

of 'policy coherence.' Policy coherence also refers to spatial trade-offs and geo-political

implications within and between regions and countries implementing SDGs. For instance,

35 supply side food security initiatives of land-based agriculture are impacting marine fisheries

36 globally through creation of dead-zones due to agricultural run-off (Diaz and Rosenberg

37 2008).

SDG 7 (Affordable and clean energy) and efficient and less carbon intensive transportation

39 (SDG 7 and 9) are important SDGs related to mitigation with adaptation co-benefits, but have

local trade-offs with biodiversity and competing uses of land and rivers (see Case Study:

41 Green Energy: Biodiversity Conservation vs Global Environment Targets) (medium evidence,

42 high agreement) (Bogardi et al. 2012) (Nilsson and Berggren 2000; Hoeinghaus et al. 2009)

43 (Winemiller et al. 2016). This has occurred despite emerging knowledge about the role that

44 rivers and riverine ecosystems play in human development and in generating global, regional

45 and local ecosystem services (Nilsson and Berggren 2000; Hoeinghaus et al. 2009). The 46

transformation of river ecosystems for irrigation, hydropower and water requirements of

societies worldwide is the biggest threat to fresh-water and estuarine biodiversity and

- ecosystems services (Nilsson and Berggren 2000; Vörösmarty et al. 2010). These projects
- 2 address important energy and water-related demands, but their economic benefits are often
- 3 overestimated in relation to trade-offs with respect to food (river capture fisheries),
- 4 biodiversity and downstream ecosystem services (Winemiller et al. 2016). Some trade-offs
- and synergies related to SDG7 impact aspirations of greater welfare and well-being,
- 6 physical and social infrastructure for sustainable development (Fuso Nerini et al. 2018)(see
- 7.6.6.1 where tradeoffs exist between climate mitigation and food).
- 8 There are also spatial trade-offs related to large river diversion projects and export of "virtual
- 9 water" through water intensive crops produced in one region exported to another, with
- 10 implications for food-security, water security and downstream ecosystem services of the
- exporting region (Hanasaki et al. 2010; Verma et al. 2009). Synergies include cropping
- adaptation that increase food system production and eliminate hunger (SDG2) (Rockström et
- al. 2017; Lipper et al. 2014a; Neufeldt et al. 2013). Well-adapted agricultural systems have
- shown to have synergies positive returns on investment and contribute to safe drinking water,
- health, biodiversity and equity goals (DeClerck 2016). Assessing the water footprint of
 - different sectors at river basin scale can provide insights for interventions and decision
- making(Zeng et al. 2012)

- Sometimes the trade-offs in SDGs can arise in the articulation and nested hierarchy of
- seventeen goals and targets under them. In terms of aquatic life and ecosystems, there is an
- 20 explicit SDG for sustainable management of marine life (SDG 14, Life below Water). There
- 21 is no equivalent goal exclusively for fresh-water ecosystems, but hidden under SDG 6 (Clean
- Water and Sanitation) out of 6 listed targets, the sixth target is about protecting and restoring
- water-related ecosystems, which suggests a lower order of global priority compared to being
- listed as a goal in itself (e.g., SDG 14).
- 25 There is *limited evidence and limited agreement* that binary evaluations of individual SDGs
- and synergies and trade-offs that categorise interactions as either 'beneficial' or 'adverse' may
- be subjective and challenged further by the fact that feedbacks can often not be assigned as
- unambiguously positive or negative (Blanc et al. 2017). The Special Report on Global
- Warming of 1.5°C notes, "A reductive focus on specific SDGs in isolation may undermine the
- 30 long-term achievement of sustainable climate change mitigation" (Holden et al. 2017). Greater
- work is needed to tease out these relationships; studies that include quantitative modelling (see
- 32 Karnib 2017) and nuanced scoring scales (ICSU 2017) of these relationships have started.
- A nexus approach is increasingly being adopted to explore synergies and trade-off between a
- select subset of goals and targets (such as the interaction between water, energy, and food (see,
- e.g., Yumkella and Yillia 2015; Conway et al. 2015; Ringler et al. 2015)). However, even this
- 36 approach ignores systemic properties and interactions across the system as a whole (Weitz et
- al. 2017a). Pursuit of certain targets in one area can generate rippling effects across the system,
- and these effects in turn can have secondary impacts on yet other targets. (Weitz et al. 2017a)
- 39 found that SDG target 13.2 (climate change policy/ planning) is influenced by actions in six
- other targets. SDG 13.1 (climate change adaption) and also 2.4 (food production) receive the
- 41 most positive influence from progression in other targets.
- 42 There is *medium evidence and high agreement* that to be effective, truly sustainable, and to
- 43 reduce or mitigate emerging risks, SDGs need knowledge dissemination and policy initiatives
- that recognise and assimilate concepts of co-production of ecosystem services in socio-
- ecological systems, cross-scale linkages, uncertainty, spatial and temporal trade-offs between
- 46 SDGs and ecosystem services that recognise biophysical, social and political constraints and

an understanding of how social change occurs at various scales (Rodríguez et al. 2006; Norström et al. 2014; Palomo et al. 2016). Several methods and tools are proposed in literature to address and understand SDG interactions. Nilsson et al. (2016a) suggest going beyond a simplistic synergies-trade-offs framing to understanding various relationship dimensions proposing a seven-point scale to understand these interactions.

This approach, and the identification of clusters of synergy, can help indicate that government ministries work together or establish collaborations to reach their specific goals. Finally, context specific analysis is needed. Synergies and trade-offs will depend on the natural resource base (such as land or water availability), governance arrangements, available technologies, and political ideas in a given location (Nilsson et al. 2016b). Figure 7.7 below shows that at the global scale there is less uncertainty in the evidence surrounding SDGs, but also less agreement on norms, priorities and values for SDG implementation. Although there is some agreement on the regional and local scale surrounding SDGs, there is higher certainty on the science surrounding ESs.

15 16

17

18

14

1

2

3

4

5

6

7

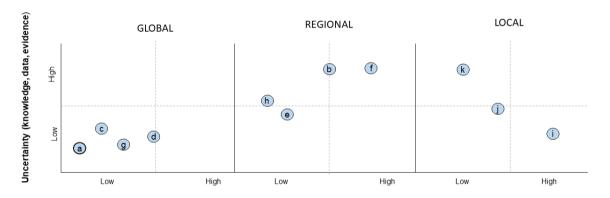
8

9

10

11

1213



Agreement (on norms, priorities and values)

Figure 7.7 and Table 7.6: Risks at various scales, levels of uncertainty and agreement in relation to tradeoffs among SDGs and other goals

		CDCs immedial	Ö		
	Land-climate- society Hazard	SDGs impacted or involved in mutual trade-offs	Selected Literature		
a	Decline of fresh- water and riverine ecosystems	2,3,6,7,8,12,16,18	(Falkenmark 2001; Zarfl et al. 2014; Canonico et al. 2005)		
b	Forest browning	3, 8,13,15,	(Verbyla 2011; Krishnaswamy et al. 2014; McDowell and Allen 2015b; Anderegg et al. 2013; Samanta et al. 2010)		
с	Exhaustion of ground water	1,3,6,8,11,12,13,18	(Barnett and O'Neill 2010; Wada et al. 2010; Harootunian 2018; Dalin et al. 2017; Rockström, Johan Steffen et al. 2009; Falkenmark 2001)		
d	Loss of biodiversity	6,7,12,15,18	(Pereira et al. 2010; Pascual et al. 2017; Pecl et al. 2017; Jumani et al. 2017, 2018)		
e	Extreme events in cities and towns	3,6,11,13	(Douglas et al. 2008; Stone et al. 2010; Chang et al. 2007; Hanson et al. 2011);		

f	Stranded assets	8, 9,11,12,13	(Ansar et al. 2013; Chasek et al. 2015; Melvin et al. 2017; Surminski 2013; Hallegatte et al. 2013; Larsen et al. 2008; Nicholls and Cazenave 2010)		
g	Expansion of the agricultural frontier into tropical forests	15, 13	(Celentano et al. 2017; Nepstad et al. 2008; Bogaerts et al. 2017; Fearnside 2015; Beuchle et al. 2015; Grecchi et al. 2014)		
h	Food and nutrition security 2,1,3,10, 11		(Hasegawa et al. 2018a; Frank et al. 2017; Fujimori et al. 2018b; Zhao et al. 2017)		
i	Emergence of Infectious Diseases	3,1,6, 10, 11, 12, 13	(Wu et al. 2016; Patz et al. 2004; McMichael et al. 2006; Young et al. 2017b; Smith et al. 2014a; Tjaden et al. 2017; Naicker 2011)		
j	Decrease in Agricultural Productivity	2,1,3,10, 11, 13	(Porter et al. 2014; Müller et al. 2013; Rosenzweig et al. 2014)		
k	Expansion of farm and fish ponds	1, 2, 3, 6, 8, 10, 13, 14	(Kale 2017; Boonstra and Hanh 2015)		

Sustainable Development Goals

- 1: No Poverty
- 2: Zero Hunger
 - 3: Good Health and Well-being
 - 4: Quality Education
- 5: Gender Equality
- 6: Clean Water and Sanitation
- 7: Affordable and Clean Energy
- 8: Decent Work and Economic Growth
- 9: Industry, Innovation and Infrastructure
- 10: Reduced Inequality
- 13 11: Sustainable Cities and Communities 14
 - 12: Responsible Consumption and Production
- 13: Climate Action 16 17
 - 14: Life Below Water
 - 15: Life on Land
 - 16: Peace and Justice Strong Institutions
 - 17: Partnerships to achieve the goals

19 20 21

22

23

24

25

26

27

28

29

30

31

32

33

34

35

36

37

123456789

10

11

12

15

18

7.6.6.3. Forests and agriculture

Retaining existing forests, restoring degraded forest and afforestation are response options for climate change mitigation with adaptation benefits (6.5.1). Policies at various levels of governance that foster ownership, autonomy, and provide incentives for forest cover can reduce trade-off between carbon sinks in forests and local livelihoods (especially when the size of forest commons is sufficiently large) (Chhatre and Agrawal 2009; Locatelli et al. 2014) (see Table 7.6 this section, Case Study: Forest conservation instruments: REDD+ in the Amazon and India, 7.5.6).

Forest restoration for mitigation through carbon sequestration and other ecosystem services or cobenefits (e.g., hydrologic, NTFP, timber and tourism) can be passive or active (although both types largely exclude livestock). Passive restoration is more economically viable in relation to restoration costs as well as co-benefits in other ESs, calculated on a NPV basis, especially under flexible carbon credits (Cantarello et al. 2010). Restoration can be more cost effective with positive socioeconomic and biodiversity conservation outcomes, if costly and simplistic planting schemes are avoided (Menz et al. 2013). Passive restoration takes longer to demonstrate co-benefits and net economic gains, can be confused with land abandonment in some regions and countries, and therefore secure land-tenure at individual or community scales is important for its success (Zahawi et al. 2014). Potential approaches include improved markets and payment schemes for ecosystem services (Tengberg et al. 2016)(see

- 1 7.5.6). Proper targeting of incentive schemes and reducing poverty through access to ecosystem services 2 requires knowledge regarding the distribution of beneficiaries and about those whose livelihoods are 3 likely to be impacted in what manner (Navak et al. 2014; Loaiza et al. 2015; Vira et al. 2012). 4 Institutional arrangements to govern ecosystems are believed to synergistically influence maintenance 5 of carbon storage and forest based livelihoods, especially when they incorporate local knowledge and 6 decentralised decision making (Chhatre and Agrawal 2009). Earning carbon credits from reforestation 7 with native trees involves a higher cost of the certification and validation processes, increasing the 8 temptation to choose fast-growing (perhaps non-native) species with consequences for native 9 biodiversity. Strategies and policies that aggregate landowners or forest dwellers are needed to reduce 10 the cost to individuals and payment for ecosystem services (PES) schemes can generate synergies 11 (Bommarco et al. 2013; Chhatre and Agrawal 2009). Bundling several PES schemes that address more 12 than one ES can increase income generated by forest restoration (Brancalion et al. 2012). In the forestry 13 sector, there is evidence that adaptation and mitigation can be fostered in concert. A recent assessment 14 of the California forest offset program shows that such programs, by compensating individuals and 15 industries for forest conservation, can deliver mitigation and sustainability co-benefits (Anderson et al. 2017). Adaptive forest management focussing on re-introducing native tree species can provide both 16 17 mitigation and adaptation benefit by reducing fire risk and increasing carbon storage (Astrup et al. 18 2018).
- In the agricultural sector, there has been little published empirical work on interactions between adaptation and mitigation policies. Smith and Oleson (2010) describe potential relationships, focusing particularly on the arable sector and predominantly on mitigation efforts and more on measures than policies. The considerable potential of the agro-forestry sector for synergies and contributing to increasing resilience of tropical farming systems is discussed in (Verchot et al. 2007) with examples from Africa.
- 25 'Climate Smart Agriculture' has emerged in recent years as an approach to integrate food security and 26 climate challenges. The three pillars of CSA are to: (1) adapt and build resilience to climate change; 27 (2) reduce GHG emissions, and; (3) sustainably increase agricultural productivity, ultimately delivering 28 'triple-wins' (Lipper et al. 2014c). While the concept is conceptually appealing, a range of criticisms, 29 contradictions and challenges exist in using CSA as the route to resilience in global agriculture, notably 30 around the political economy (Newell and Taylor 2017), the vagueness of the definition, and consequent 31 assimilation by the mainstream agricultural sector, as well as issues around monitoring, reporting and 32 evaluation (Arakelyan et al. 2017).
- Land-based mitigation is facing important trade-offs with food production, biodiversity and local bio geophysical effects (Humpenöder et al. 2017; Krause et al. 2017; Robledo-Abad et al. 2017; Boysen et al. 2016, 2017a,b). Synergies between bio energy and food security could be achieved by investing in a combination of instruments including technology and innovations, infrastructure, pricing, flex crops, and improved communication and stakeholder engagement (Kline et al. 2017). Managing these trade-offs might also require demand side interventions including dietary change incentives (see 5.7.1).
- 39 Synergies and trade-offs also result from interaction between policies (policy interplay (Urwin and 40 Jordan 2008)) at different levels of policy (vertical) and across different policies (horizontal) – see also 41 section on policy coherence. If policy mixes are designed appropriately, acknowledging and 42 incorporating trade-offs and synergies, they are more apt to deliver an outcome such as transitioning to 43 sustainability (Howlett and Rayner 2013; Huttunen et al. 2014) (medium evidence and medium 44 agreement). However, there is medium evidence and medium agreement that evaluating policies for 45 coherence in responding to climate change and its impacts is not occurring, and policies are instead reviewed in a fragmented manner (Hurlbert and Gupta 2016). 46
- In the forestry sector, there is evidence that adaptation and mitigation can be fostered in concert. A recent assessment of the California forest offset program shows that such programs, by compensating

Subject to Copy-editing
Do Not Cite, Quote or Distribute

- 1 individuals and industries for forest conservation, can deliver mitigation and sustainability co-benefits
- 2 (Anderson et al. 2017). Adaptive forest management focussing on re-introducing native tree species can
- 3 provide both mitigation and adaptation benefit by reducing fire risk and increasing carbon storage
- 4 (Astrup et al. 2018).
- 5 Land-based mitigation is facing important trade-offs with food production, biodiversity and local bio
- 6 geophysical effects (Humpenöder et al. 2017; Krause et al. 2017; Robledo-Abad et al. 2017; Boysen et
- al. 2016, 2017a,b). Synergies between bio energy and food security could be achieved by investing in
- 8 a combination of instruments including technology and innovations, infrastructure, pricing, flex crops,
- 9 and improved communication and stakeholder engagement (Kline et al. 2017). Managing these trade-
- offs might also require demand side interventions including dietary change incentives.

7.6.6.4. Water, food and aquatic ES

Trade-offs between some types of water use (eg irrigation for food security) and other ecosystem services are expected to intensify under climate change (Hanjra and Ejaz Qureshi 2010). There is an urgency to develop approaches to understand and communicate this to policy and decision makers (Zheng et al. 2016). Reducing water use in agriculture (Mekonnen and Hoekstra 2016) through policies on both supply and demand side such as shift to less-water intensive crops (Richter et al. 2017; Fishman et al. 2015), and shift in diets (Springmann et al. 2016) has potential to reduce trade-offs between food security and fresh-water aquatic ecosystem services (*medium evidence*, *high agreement*). There is strong evidence that improved efficiency in irrigation can actually increase overall water use in agriculture and therefore its contribution to improved flows in rivers is questionable (Ward and Pulido-Velazquez 2008).

There are now powerful new analytical approaches, high-resolution data and decision making tools that help to predict cumulative impacts of dams, assess trade-offs between engineering and environmental goals, and can help funders and decision makers compare alternative sites or designs for dam building as well as manage flows in regulated rivers based on experimental releases and adaptive learning. This could minimise ecological costs and maximise synergies with other development goals under climate change (Poff et al. 2003; Winemiller et al. 2016). Furthermore the adoption of metrics based on the emerging concept of Nature's Contributions to People (NCP) under the IPBES framework brings in non-economic instruments and values that in combination with conventional valuation of ecosystem services approaches could elicit greater support for non-consumptive water use of rivers for achieving SDG goals (De Groot et al. 2010; Pascual et al. 2017).

7.6.6.5. Considering Synergies and Tradeoffs to Avoid Maladaptation

Coherent policies that consider synergies and tradeoffs can also reduce the likelihood of maladaptation, which is the opposite of sustainable adaptation (Magnan et al. 2016). Sustainable adaptation is adaptation that "contributes to socially and environmentally sustainable development pathways including both social justice and environmental integrity" (Eriksen et al. 2011). In AR5 there was *medium evidence* and *high agreement* that maladaptation is 'a cause of increasing concern to adaptation planners, where intervention in one location or sector could increase the vulnerability of another location or sector, or increase the vulnerability of a group to future climate change' (Noble et al. 2014). AR5 recognised that maladaptation arises not only from inadvertent, badly planned adaptation actions, but also from deliberate decisions where wider considerations place greater emphasis on short-term outcomes ahead of longer-term threats, or that discount, or fail to consider, the full range of interactions arising from planned actions (Noble et al. 2014).

Some maladaptations are only beginning to be recognised as we become aware of unintended consequences of decisions. An example prevalent across many countries is irrigation as an adaptation

Subject to Copy-editing
Do Not Cite, Quote or Distribute

to water scarcity. During a drought from 2007–2009 in California, farmers adapted by using more groundwater thereby depleting groundwater elevation by 15 metres. This volume of groundwater depletion is unsustainable environmentally and also emits GHG emissions during the pumping (Christian-Smith et al. 2015). Despite the three years of drought, the agricultural sector performed financially well, due to the groundwater use and crop insurance payments. Drought compensation programmes through crop insurance policies may reduce the incentive to shift to lower water-use crops, thereby perpetuating the maladaptive situation. Another example of maladaptation that may appear as adaptation to drought is pumping out groundwater and storing in surface farm ponds with consequences for water justice, inequity and sustainability (Kale 2017). These examples highlights both the potential for maladaptation from farmers' adaptation decisions as well as the unintended consequences of policy choices and illustrates the findings of Barnett and O'Neill (2010) that maladaptation can include high opportunity costs (including economic, environmental, and social); reduced incentives to adapt (adaptation measures that reduce incentives to adapt by not addressing underlying causes); and path dependency or trajectories that are difficult to change.

In practice, maladaptation is a specific instance of policy incoherence, and it may be useful to develop a framework in designing policy to avoid this type of trade-off. This would specify the type, aim and target audience of an adaptation action, decision, project, plan, or policy designed initially for adaptation, but actually at high risk of inducing adverse effects either on the system in which it was developed, or another connected system, or both. The assessment requires identifying system boundaries including temporal and geographical scales at which the outcome are assessed (Magnan 2014; Juhola et al. 2016). National level institutions that cover the spectrum of sectors affected, or enhanced collaboration between relevant institutions is expected to increase the effectiveness of policy instruments, as are joint programmes and funds (Morita and Matsumoto 2018).

As new knowledge about trade-offs and synergies amongst land-climate processes emerges regionally and globally, concerns over emerging risks and the need for planning policy responses grow. There is *medium evidence and medium agreement* that trade-offs currently do not figure into existing climate policies including NDCs and SDGs being vigorously pursued by some countries (Woolf et al. 2018). For instance, the biogeophysical co-benefits of reduced deforestation and re/afforestation measures (Chapter 6) are usually not accounted for in current climate policies or in the NDCs, but there is increasing scientific evidence to include them as part of the policy design (Findell et al. 2017; Hirsch et al. 2018; Bright et al. 2017).

1 2

Case Study: Green Energy: Biodiversity Conservation vs Global Environment Targets?

Green and renewable energy and transportation are emerging as an important part of climate change mitigation globally (*medium evidence*, *high agreement*) (McKinnon 2010; Zarfl et al. 2015; Creutzig et al. 2017). Evidence is however emerging across many biomes (from coastal to semi-arid and humid) how green energy may have significant trade-offs with biodiversity and ecosystem services thus demonstrating the need for closer environmental scrutiny and safeguards (Gibson et al. 2017)(Hernandez et al. 2015). In most cases, the accumulated impact of pressures from decades of landuse and habitat loss set the context within which the potential impacts of renewable energy generation need to be considered.

Small hydropower or SHPs were until recently considered as environmentally benign compared to large dams and are poorly understood, especially since the impacts of clusters of small dams are just becoming evident (Mantel et al. 2010; Fenc1et al. 2015; Kibler and Tullos 2013). SHPs (<25/30 MW) and being labelled "green" are often exempt from environmental scrutiny (Abbasi and Abbasi 2011; Pinho et al. 2007; Premalatha et al. 2014b; Era Consultancy 2006). Being promoted in mountainous global biodiversity hotspots, SHPs have changed the hydrology, water quality and ecology of head-

Total pages: 254

water streams and neighbouring forests significantly. SHPs have created dewatered stretches of stream immediately downstream and introduced sub-daily to sub-weekly hydro-pulses that have transformed the natural dry-season flow regime. Hydrologic and ecological connectivity have been impacted, especially for endemic fish communities and fragmented forests in the Himalayas and Western Ghats biodiversity hotspots in India, and regions in China, and Central America (*medium evidence, medium agreement*) (Jumani et al. 2017, 2018; Chhatre and Lakhanpal 2018; Anderson et al. 2006; Grumbine and Pandit 2013). Some regions have opposed SHPs over concerns about impacts on local culture and livelihoods (Jumani et al. 2017, 2018; Chhatre and Lakhanpal 2018).

Large scale solar farms that involve large land resources are being installed at a rapid rate. In India, semi-arid and arid regions are targeted for wind and solar farms. India's renewable energy targets are often sited in semi-arid areas which includes the last remaining habitats of the highly endangered Great Indian Bustard (*Ardeotis nigriceps*). Installing solar and wind farms linked to lethal power transmission lines cause mortality of a species whose global population is now reduced to about 150 (Collar et al. 2015). The loss of habitat over the decades has been largely due to agricultural intensification driven by irrigation and bad management in designated reserves (Collar et al. 2015; Ledec, George C.; Rapp, Kennan W.; Aiello 2011) but intrusion of power lines in its last remaining refuges is a major worry for its future persistence (Government of India 2012). In many regions around the world, wind-turbines and solar farms pose a threat to many other species especially predatory birds and insectivorous bats (*medium evidence, medium agreement*) (Thaker, M, Zambre, A. Bhosale 2018) and disrupt habitat connectivity (Northrup and Wittemyer 2013).

Additionally, conversion of rivers into waterways has been touted as a fuel-efficient (low carbon emitting) and environment-friendly alternative to surface land transport (IWAI 2016; Dharmadhikary, S., and Sandbhor 2017). India's National Waterways (funded partly by a USD 375 million loan from the World Bank) seeks to cut transportation time and costs and reduce carbon emissions from road transport (Admin 2017). However given the low water levels in India's rivers in the dry-season (due to upstream demands and abstraction) the programme relies on large scale dredging to maintain deep channels. Evidence from elsewhere suggests that dredging could severely impact the water quality, human health and habitat of fish species (Junior et al. 2012; Martins et al. 2012), disrupt artisanal fisheries and potentially cause severe threat to the endangered Ganges River Dolphin (*Platanista gangetica*), India's National Aquatic Animal (Kelkar 2016). The most severe impact of dredging and vessel traffic on this unique species is the disruption through under-water noise of the acoustic signals that the endangered and naturally blind animal relies on for navigation, foraging and communication (*low evidence, medium agreement*) (Dey Mayukh 2018). Off-shore renewable energy projects in coastal zones have been known to have similar impacts on marine fauna (Gill 2005).

Policy response to mitigate and reduce the negative impacts of small dams include changes in SHP operations and policies to enable the conservation of river fish diversity. These include mandatory environmental impact assessments, conserving remaining undammed headwater streams in regulated basins, maintaining adequate environmental flows, and implementing other adaptation measures based on experiments with active management of fish communities in impacted zones (Jumani et al. 2018). Location of large solar farms needs to be carefully scrutinised (Sindhu et al. 2017). For mitigating negative impacts of power lines associated with solar and wind-farms in bustard habitat, suggested measures include diversion structures to prevent collision, underground cables and avoidance in core wildlife habitat as well as incentives for maintaining low intensity rain-fed agriculture and pasture around existing reserves, and curtailing harmful infrastructure in priority areas (Collar et al. 2015). Mitigation for minimising the ecological impact of Inland Waterways on biodiversity and fisheries is more complicated but may involve improved boat technology to reduce under-water noise, maintaining ecological flows and thus reduced dredging, and avoidance in key habitats (Dey Mayukh 2018).

The management of ecological trade-offs of green energy and green infrastructure and transportation projects may be crucial for long-term sustainability and acceptance of emerging low-carbon economies.

7.7. Governance: Governing the land-climate interface

2 Building on the definition of governance in section 7.2.2, governance situates decision making and

- 3 selection or calibration of policy instruments within the reality of the multitude of actors operating in
- 4 respect of land and climate interactions. Governance includes all of the processes, structures, rules and
- 5 traditions that govern and these processes may be undertaken by actors including a government, market,
- 6 organisation, or family (Bevir 2011). Governance processes determine how people in societies make
- 7 decisions (Patterson et al. 2017) and involve the interactions among formal and informal institutions
- 8 (see 7.5.1) through which people articulate their interests, exercise their legal rights, meet their legal
- 9 obligations, and mediate their differences (Plummer and Baird 2013).
- 10 The act of governance "is a social function centred on steering collective behaviour toward desired
- outcomes and away from undesirable outcomes" (Young 2017a), here sustainable climate resilient
- development. This definition of governance allows for it to be decoupled from the more familiar concept
- of government and studied in the context of complex human-environment relations and environmental
- and resource regimes (Young 2017a) and used to address the interconnected challenges facing food
- and agriculture (FAO 2017b). These challenges include assessing, combining, and implementing policy
- instruments at different governance levels in a mutually reinforcing way, managing trade-offs while
- capitalising on synergies (see 7.6.6), and employing experimentalist approaches for improved and
- effective governance (FAO 2017b), here adaptive climate governance (7.7.3). Emphasising governance
- 19 also represents a shift of traditional resource management (focused on hierarchical state control)
- 20 towards recognition that political and decision making authority can be exercised through interlinked
- 21 groups of diverse actors (Kuzdas et al. 2015).
- 22 This section will start with describing institutions and institutional arrangements (the core of a
- 23 governance system (Young 2017)) that build adaptive and mitigative capacity, outlining modes, levels
- 24 and scales of governance for sustainable climate resilient development, describing adaptive climate
- 25 governance that responds to uncertainty, exploring institutional dimensions of adaptive governance
- 26 that create an enabling environment for strong institutional capital, discussing land tenure (an important
- 27 institutional context for effective and appropriate selection of policy instruments), and end with the
- 28 participation of people in decision making through inclusive governance.

29

30

1

7.7.1. Institutions Building Adaptive and Mitigative Capacity

- 31 Institutions are rules and norms held in common by social actors that guide, constrain, and shape human
- 32 interaction. Institutions can be formal, such as laws, policies, and structured decision making processes
- 33 (see 7.6.1.1) or informal, such as norms, conventions, and decision making following customary norms
- 34 and habits (see 7.6.1.2). Organisations such as parliaments, regulatory agencies, private firms, and
- 35 community bodies as well as people, develop and act in response to institutional frameworks and the
- 36 incentives they frame. "Institutions can guide, constrain, and shape human interaction through direct
- 37 control, through incentives, and through processes of socialization" (AR5, 2014 at p. 1768). Nations
- with "well developed institutional systems are considered to have greater adaptive capacity," and better
- 39 institutional capacity to help deal with risks associated with future climate change (IPCC, 2001 at p.
- 40 896). Institutions may also prevent the development of adaptive capacity when they are 'sticky' or
- characterised by strong path dependence (Mahoney 2000) (North 1991) and prevent changes that are
- important to address climate change (see 7.5.9).
- Formal and informal governance structures are composed of these institutionalised rule systems that
- 44 determine vulnerability as they influence power relations, risk perceptions and establish the context
- 45 wherein risk reduction, adaptation and vulnerability are managed (Cardona 2012). Governance
- 46 institutions determine the management of a community's assets, the community members'

 interrelationship, and their relationships with natural resources (Hurlbert and Diaz 2013). Traditional or locally-evolved institutions, backed by cultural norms, can contribute to resilience and adaptive capacity. Anderson et al. suggest these are particularly a feature of dry land societies that are highly prone to environmental risk and uncertainty (Anderson et al. 2010). Concepts of resilience, and specifically the resilience of socio-ecological systems have advanced analysis of adaptive institutions and adaptive governance in relation to climate change and land (Boyd and Folke 2011a). In their characterisation, "resilience is the ability to reorganise following crisis, continuing to learn, evolving with the same identity and function, and also innovating and sowing the seeds for transformation. It is a central concept of adaptive governance" (Boyd and Folke 2012). In the context of complex and multiscale socio-ecological systems, important features of adaptive institutions that contribute to resilience include the chartacteristics of an adaptive governance system (see 7.7.6).

There is *high confidence* that adaptive institutions include a strong learning dimension and include:

- (1) Institutions advancing the capacity to learn through availability, access to, accumulation of, and interpretation of information (such as drought projections, costing of alternatives land, food, and water strategies). Government supported networks, learning platforms, and facilitated interchange between actors with boundary and bridging organisations, creates the necessary self-organisation to prepare for the unknown. Through transparent, flexible networks, whole sets of complex problems of land, food, and climate can be tackled to develop shared visions and critique land and food management systems assessing gaps and generating solutions;
- (2) Institutions advancing learning by experimentation (in interpretation of information, new ways of governing, and treating plicy as an ongoing experiment) through many interrelated decisions, but especially those that connect the social to the ecological and entail anticipatory planning by considering a longer term time frame. Mechanisms to do so include ecological stewardship and rituals and beliefs of indigenous societies that sustain ecosystem services;
- (3) Institutions that decide on pathways to realise system change through cultural, inter and intra organisational collaboration, with a flexible regulatory framework allowing for new cognitive frames of 'sustainble' land management and 'safe' water supply that open alternative pathways (Karpouzoglou et al. 2016; Bettini et al. 2015; Boyd et al. 2015; Boyd and Folke 2011b)) (Boyd and Folke 2012).

Shortcomings of resilience theory include limits in relation to its conceptualisation of social change (Cote and Nightingale 2012), its potential to be used as a normative concept implying politically prescriptive policy solutions (Thorén and Olsson 2017; Weichselgartner and Kelman 2015; Milkoreit et al. 2015), its applicability to local needs and experiences (Forsyth 2018), and its potential to hinder evaluation of policy effectiveness (Newton 2016; Olsson et al. 2015b). Regardless, concepts of adaptive institutions building adaptive capacity in complex socio-ecological systems governance have progressed (Karpouzoglou et al. 2016; Dwyer and Hodge 2016) in relation to adaptive governance (Koontz et al. 2015).

The study of institutions of governance, levels, modes, and scale of governance, in a multi-level and polycentric fashion is important because of the multi-scale nature of the challenges to resilience, dissemination of ideas, networking and learning.

7.7.2. Integration - Levels, Modes, and Scale of Governance for Sustainable Development

Different types of governance can be distinguished according to intended levels (e.g., local, regional, global), domains (national, international, transnational), modes (market, network, hierarchy), and scales (global regimes to local community groups) (Jordan et al. 2015b). Implementation of climate change adaptation and mitigation has been impeded by institutional barriers including multi-level governance and policy integration issues (Biesbroek et al. 2010). To overcome these barriers, climate governance

- 1 has evolved significantly beyond the national and multilateral domains that tended to dominate climate
- 2 efforts and initiatives during the early years of the UNFCCC. The climate challenge has been placed in
- an "earth system" context, showing the existence of complex interactions and governance requirements
- 4 across different levels and calling for a radical transformation in governance, rather than minor
- 5 adjustments (Biermann et al. 2012). Climate governance literature has expanded since AR5 in relation
- 6 to the sub-national and transnational levels, but all levels and their interconnection is important. Expert
- 7 thinking has evolved from implementing good governance at high levels of governance (with
- 8 governments) to a decentred problem solving approach consistent with adaptive governance. This
- 9 approach involves iterative bottom up and experimental mechanisms that might entail addressing tenure
- of land or forest management through a territorial approach to development, thereby supporting multi-
- sectoral governance in local, municipal, and regional contexts (FAO 2017b).
- 12 Local action in relation to mitigation and adaptation continues to be important by complementing and
- advancing global climate policy (Ostrom 2012). Sub-national governance efforts for climate policy,
- 14 especially at the level of cities and communities, have become significant during the past decades
- 15 (medium evidence, medium agreement) (Castán Broto 2017; Floater et al. 2014; Albers et al. 2015;
- Archer et al. 2014). A transformation of sorts has been underway through deepening engagement from
- 17 the private sector and NGOs as well as Government involvement at multiple levels. It is now recognised
- that business organisations, civil society groups, citizens, and formal governance all have important
- roles in governance for sustainable development (Kemp et al. 2005).
- 20 Transnational governance efforts have increased in number, with application across different economic
- sectors, geographical regions, civil society groups and non-governmental organisations. When it comes
- 22 to climate mitigation, transnational mechanisms generally focus on networking and may not necessarily
- be effective in terms of promoting real emissions reductions (Michaelowa and Michaelowa 2017).
- However, acceleration in national mitigation measures has been determined to coincide with landmark
- international events such as the build up to the Copenhagen Climate Conference (Iacobuta et al. 2018).
- 26 There is a tendency for transnational governance mechanisms to lack monitoring and evaluation
- procedures (Jordan et al. 2015a).
- 28 To address shortcomings of transnational governance, polycentric governance considers the interaction
- between actors at different levels of governance (local, regional, national, and global) for a more
- 30 nuanced understanding of the variation in diverse governance outcomes in the management of common-
- 31 pool resources (such as forests) based on the needs and interests of citizens (Nagendra and Ostrom
- 32 2012). A more "polycentric climate governance" system has emerged that incorporates bottom-up
- initiatives that can support and synergise with national efforts and international regimes (Ostrom 2010).
- 34 Although it is clear that many more actors and networks are involved, the effectiveness of a more
- polycentric system remains unclear (Jordan et al. 2015a).
- 36 There is high confidence that a hybrid form of governance combining the advantages of centralised
- 37 governance (with coordination, stability, compliance) with those of more horizontal structures (that
- 38 allow flexibility, autonomy for local decision making, multi-stakeholder engagement, co-management)
- 39 is required for effective mainstreaming of mitigation and adaptation in sustainable land and forest
- 40 management (Keenan 2015; Gupta 2014; Williamson and Nelson 2017; Liniger et al. 2019).
- 41 Polycentric institutions self-organise developing collective solutions to local problems as they arise
- 42 (Koontz et al. 2015). The public sector (governments and administrative systems) are still important in
- climate change initiatives as these actors retain the political will to implement and make intiatives work
- 44 (Biesbroek et al. 2018).
- 45 Sustainable development hinges on the holistic integration of interconnected land and climate issues,
- sectors, levels of government, and policy instruments (see Policy Coherence 7.5.8), that address the
- increasing volatility in oscillating systems and weather patterns (Young 2017b; Kemp et al. 2005).
- 48 Climate adaptation and mitigation goals must be integrated or mainstreamed into existing governance

- 1 mechanisms around key land use sectors such as forestry and agriculture. In the EU, mitigation has
- 2 generally been well-mainstreamed in regional policies but not adaptation (Hanger et al. 2015). Climate
- 3 change adaptation has been impeded by institutional barriers including the inherent challenges of multi-
- 4 level governance and policy integration (Biesbroek et al. 2010).
- 5 Integrative polycentric approaches to land use and climate interactions take different forms and operate
- 6 with different institutions and governance mechanisms. Integrative approaches can provide
- 7 coordination and linkages to improve effectiveness and efficiency and minimise conflicts (high
- 8 confidence). Different types of integration with special relevance for the land-climate interface can be
- 9 characterised as follows:

- 1. Cross-level integration: local and national level efforts must be coordinated with national and regional policies and also be capable of drawing direction and financing from global regimes, thus requiring multi-level governance. Integration of sustainable land management to prevent, reduce, and restore degraded land is advanced with national and subnational policypassing the necessary laws establishing frameworks and providing financial incentives, integrated territorial planning addressing specific land use decisions,. And local landscape partipatory planning with farmer associations, microenterprises, and local institutions identifying hot spot areas, identifying land use pressures and scaling out sustainable land management response options (Liniger et al. 2019)
- 2. Cross-sectoral integration: rather than approach each application or sector (e.g., energy, agriculture, forestry) separately, there is a conscious effort at co-management and coordination in policies and institutions, such as with the energy-water-food nexus (Biggs et al. 2015).
- 3. End-use/market integration: often involves exploiting economies of scope across products, supply chains, and infrastructure (Nuhoff-Isakhanyan et al. 2016; Ashkenazy et al. 2017). For instance land-use transport models consider land use, transportation, city planning, and climate mitigation (Ford et al. 2018).
- 4. Landscape integration: rather than physical separation of activities (e.g., agriculture, forestry, grazing), uses are spatially integrated by exploiting natural variations while incorporating local and regional economies (Harvey et al. 2014a). In an assessment of 166 initiatives in 16 countries, integrated landscape initiatives were found to address the drivers of agriculture, ecosystem conservation, livelihood preservation and institutional coordination. However, such initiatives struggled to move from planning to implementation due to lack of government and financial support and powerful stakeholders sidelining the agenda (Zanzanaini et al. 2017) and special care to ensure initiatives don't exacerbate socio-spatial inequalities across diverse developmental and environmental conditions (Anguelovski et al. 2016b). Integrated land use planning coordinated through multiple government levels balances property rights, wildlife and forest conservation, encroachment of settlements and agricultural areas and can reduce conflict (high confidence) (Metternicht 2018). Land use planning can also enhance management of areas prone to natural disasters such as floods and resolve issues of competing land uses and land tenure conflicts (Metternicht 2018).

Another way to analyse or characterise governance approaches or mechanisms might be according to a temporal scale with respect to relevant events, for example those that may occur gradually vs. abruptly (Cash et al. 2006). Desertification and land degradation are drawn-out processes that occur over many years, whereas extreme events are abrupt and require immediate attention. Similarly, the frequency of events might be of special interest, for example events that occur periodically vs. those that occur infrequently and/or irregularly. In the case of food security abrupt and protracted events of food insecurity might occur. There is a distinction between "hunger months" and longer-term food insecurity. Some indigenous practices already incorporate hunger months whereas structural food deficits have to be addressed differently (Bacon et al. 2014). Governance mechanisms that facilitate rapid response to

1 crises are quite different from those aimed at monitoring slower changes and responding with longer-2

term measures.

3

4

5

6

7

8

9

10

11

12

13

14

15

16 17

18

19

20

21

22

23

24

25

26

27

28

29

30

31

32

33

34

35

36 37

38

39

40

41

42

43

44

45

46

47

48

Governance Case Study: Biofuels and bioenergy

New policies and initiatives during the past decade or so have increased support for bioenergy as a nonintermittent (stored) renewable with wide geographic availability that is cost-effective in a range of applications. Significant upscaling of bioenergy requires dedicated (normally land-based) sources in addition to use of wastes and residues. As a result a disadvantage is high land use intensity compared to other renewables (Fritsche et al. 2017b) that in turn place greater demands on governance. Bioenergy, especially traditional fuels currently provides the largest share of renewable energy globally and has a significant role in nearly all climate stabilisation scenarios, although estimates of its potential vary widely (see Cross-Chapter Box 7 on Bioenergy and BECCS in Chapter 6). Policies and governance for bioenergy systems and markets must address diverse applications and sectors across levels from local to global; here we briefly review the literature in relation to governance for modern bioenergy and biofuels with respect to land and climate impacts whereas **traditional biomass** use (see Glossary) (> 50% of energy used today with greater land use and GHG emissions impacts in low and medium-income countries (Bailis et al. 2015; Masera et al. 2015; Bailis et al. 2017a; Kiruki et al. 2017b)) is addressed elsewhere (see sections 4.6.4 and 7.5.6.4 and Cross-Chapter Box 12 on Traditional Biomass in this chapter). The bioenergy cycle is relevant in accounting for—and attributing—land impacts and GHG emissions (see section 2.6.1.5). Integrated responses across different sectors can help to reduce negative impacts and promote sustainable development opportunities (Table 6.9, Table 6.58). It is very likely that bioenergy expansion at a scale that contributes significantly to global climate mitigation efforts (see Cross-Chapter Box 7 on Bioenergy and BECCS in Chapter 6) will result in substantial land use change (Berndes et al. 2015; Popp et al. 2014a; Wilson et al. 2014; Behrman et al. 2015; Richards et al. 2017; Harris et al. 2015; Chen et al. 2017a). There is medium evidence and high agreement that land use change at such scale presents a variety of positive and negative socio-economic and environmental impacts that lead to risks and trade-offs that must be managed or governed across different levels (Pahl-Wostl et al. 2018a; Kurian 2017; Franz et al. 2017; Chang et al. 2016; Larcom and van Gevelt 2017; Lubis et al. 2018; Alexander et al. 2015b; Rasul 2014; Bonsch et al. 2016; Karabulut et al. 2018; Mayor et al. 2015). There is medium evidence and high agreement that impacts vary considerably with factors such as initial land use type, choice of crops, initial carbon stocks, climatic region, soil types and the management regime and technologies adopted (Qin et al. 2016; Del Grosso et al. 2014; Popp et al. 2017; Davis et al. 2013; Mello et al. 2014; Hudiburg et al. 2015; Carvalho et al. 2016; Silva-Olaya et al. 2017; Whitaker et al. 2018; Alexander et al. 2015b);

There is medium evidence and high agreement that significant socio-economic impacts requiring additional policy responses can occur when agricultural lands and/or food crops are used for bioenergy due to competition between food and fuel (Harvey and Pilgrim 2011; Rosillo Callé and Johnson 2010b), including impacts on food prices (Martin Persson 2015; Roberts and Schlenker 2013; Borychowski and Czyżewski 2015; Koizumi 2014; Muratori et al. 2016; Popp et al. 2014b; Araujo Enciso et al. 2016) and impacts on food security (Popp et al. 2014b; Bailey 2013; Pahl-Wostl et al. 2018b; Rulli et al. 2016; Yamagata et al. 2018; Kline et al. 2017; Schröder et al. 2018; Franz et al. 2017; Mohr et al. 2016). Additionally crops such as sugar-cane which are water-intensive when used for ethanol production have a trade-off with water and downstream ecosystem services and other crops more important for food security (Rulli et al. 2016; Gheewala et al. 2011). Alongside negative impacts that might fall on urban consumers (who purchase both food and energy), there is medium evidence and medium agreement that rural producers or farmers can increase income or strengthen livelihoods by diversifying into biofuel crops that have an established market (Maltsoglou et al. 2014; Mudombi et al. 2018a; Gasparatos et al. 2018a,b; von Maltitz et al. 2018; Gasparatos et al. 2018c; Kline et al. 2017; Rodríguez Morales and Rodríguez López 2017; Dale et al. 2015; Lee and Lazarus 2013; Rodríguez-Morales 2018). A key governance mechanism that has emerged in response to such concerns, especially during the past decade are standards and certification systems that include food security and land rights in addition to general

3 criteria or indicators related to sustainable use of land and biomass (see section 7.5.6.3 on Standards

- 4 and Certification). There is medium evidence and medium agreement that policies promoting use of
- 5 wastes and residues, the use of non-edible crops and/or reliance on degraded and marginal lands for
- 6 bioenergy could reduce land competition and associated risk for food security (Manning et al. 2015;
- 7 Maltsoglou et al. 2014; Zhang et al. 2018a; Gu and Wylie 2017; Kline et al. 2017; Schröder et al. 2018;
- 8 Suckall et al. 2015; Popp et al. 2014a; Lal 2013).
- 9 There is medium evidence and high agreement that good governance, including policy coherence and
- 10 | coordination across the different sectors involved (agriculture, forestry, livestock, energy, transport)
- 11 (see 7.7.2) can help to reduce the risks and increase the co-benefits of bioenergy expansion (Makkonen
- 12 et al. 2015; Di Gregorio et al. 2017; Schut et al. 2013; Mukhtarov et al.; Torvanger 2019a; Müller et al.
- 13 | 2015; Nkonya et al. 2015; Johnson and Silveira 2014a; Lundmark et al. 2014; Schultz et al. 2015;
- 14 Silveira and Johnson 2016; Giessen et al. 2016b; Stattman et al. 2018b; Bennich et al. 2017b). There is
- 15 medium evidence and high agreement that the nexus approach can help to address interconnected
- 16 biomass resource management challenges and entrenched economic interests, as well to leverage
- 17 synergies in the systemic governance of risk. (Bizikova et al. 2013; Rouillard et al. 2017; Pahl-Wostl
- 18 | 2017a; Lele et al. 2013; Rodríguez Morales and Rodríguez López 2017; Larcom and van Gevelt 2017;
- 19 Pahl-Wostl et al. 2018a; Rulli et al. 2016; Rasul and Sharma 2016; Weitz et al. 2017b; Karlberg et al.
- 20 2015).

1

2

- 21 A key issue for governance of biofuels and bioenergy, as well as land use governance more generally,
- during the past decade is the need for new governance mechanisms across different levels as land use
- policies and bioenergy investments are scaled up and result in wider impacts (see section 7.7). There is
- 24 low evidence and medium agreement that hybrid governance mechanisms can promote sustainable
- bioenergy investments and land use pathways. This hybrid governance can include multi-level,
- transnational governance, and private-led or partnership-style (polycentric) governance complementing
- 27 Inational-level, strong public coordination (government and public administration) {7.7.2} (Pahl-Wostl
- 28 2017a; Pacheco et al. 2016; Winickoff and Mondou 2017; Nagendra and Ostrom 2012; Jordan et al.
- 29 2015a; Djalante et al. 2013; Purkus, Alexandra; Gawel, Erik; Thrän 2012; Purkus et al. 2018; Stattman
- et al.; Rietig 2018; Cavicchi et al. 2017; Stupak et al. 2016; Stupak and Raulund-Rasmussen 2016;
- Westberg and Johnson 2013; Giessen et al. 2016b; Johnson and Silveira 2014b; Stattman et al. 2018b;
- 32 Mukhtarov et al.; Torvanger 2019b).

3334

35

39

Cross-Chapter Box 12: Traditional biomass use: land, climate and

36 **development implications**

- Francis X. Johnson (Sweden), Fahmuddin Agus (Indonesia), Rob Bailis (United States of America.),
- 38 Suruchi Bhadwal (India), Annette Cowie (Australia), Tek Sapkota (Nepal)

Introduction and significance

- 40 Most biomass used for energy today is in traditional forms (fuelwood, charcoal, agricultural residues)
- for cooking and heating by some 3 billion persons worldwide (IEA 2017). Traditional biomass has high
- 42 land and climate impacts, with significant harvesting losses, GHG emissions, soil impacts and high
- conversion losses (Cutz et al. 2017b; Masera et al. 2015; Ghilardi et al. 2016a; Bailis et al. 2015;
- 44 Fritsche et al. 2017b; Mudombi et al. 2018b). In addition to these impacts, indoor air pollution from
- 45 household cooking is a leading cause of mortality in low and medium-income countries and affects

- especially women and children (Smith et al. 2014a; HEI/IHME 2018; Goldemberg et al. 2018b). In rural areas, the significant time needed for gathering fuelwood imposes further costs on women and children (Nienga and Mendum 2018; Gurung and Oh 2013a; Behera et al. 2015a).
- Both agricultural and woody biomass can be upgraded and used sustainably through improved resource management and modern conversion technologies, providing much greater energy output per unit of biomass (Cutz et al. 2017b; Hoffmann et al. 2015a; Gurung and Oh 2013b). More relevant than technical efficiency is the improved quality of energy services: with increasing income levels and/or access to technologies, households transition over time from agricultural residues and fuelwood to charcoal and
- 9 then to gaseous or liquid fuels and electricity (Leach 1992; Pachauri and Jiang 2008; Goldemberg and
- Teixeira Coelho 2004; Smeets et al. 2012a). However, most households use multiple stoves and/or fuels
- at the same time, known as "fuel stacking" for economic flexibility and also for sociocultural reasons
- 12 (Ruiz-Mercado and Masera 2015a; Cheng and Urpelainen 2014; Takama et al. 2012).

Urban and rural use of traditional biomass

13

14

15

16 17

18

19

20

21

22

23

24

25

26

27

28

29

30

31

32

33

34

35

3637

38 39

40

41

42

43

44

In rural areas, fuelwood is often gathered at no cost to the user and burned directly whereas in urban areas, traditional biomass use may often involve semi-processed fuels, particularly in sub-Saharan Africa where charcoal is the primary urban cooking fuel. Rapid urbanisation and/or commercialisation drives a shift from fuelwood to charcoal, which results in significantly higher wood use (very high confidence) due to losses in charcoal supply chains and the tendency to use whole trees for charcoal production (Santos et al. 2017; World Bank. 2009a; Hojas-Gascon et al. 2016a; Smeets et al. 2012b). One study in Myanmar found that charcoal required 23 times the land area of fuelwood (Win et al. 2018). In areas of woody biomass scarcity, animal dung and agricultural residues as well as lower quality wood are often used (Kumar Nath et al. 2013a; Go et al. 2019a; Jagger and Kittner 2017; Behera et al. 2015b). The fraction of woody biomass harvested that is not "demonstrably renewable" is the fraction of non-renewable biomass (fNRB) under UNFCCC accounting; default values for fNRB for least developed countries and small island developing states ranged from 40% to 100% (CDM Executive Board 2012). Uncertainties in woodfuel data, complexities in spatiotemporal woodfuel modelling and rapid forest regrowth in some tropical regions present sources of variation in such estimates, and some fNRB values are likely to have been over-estimated (McNicol et al. 2018a; Ghilardi et al. 2016b; Bailis et al. 2017b).

GHG emissions and traditional biomass

Due to overharvesting, incomplete combustion and the effects of short-lived climate pollutants, traditional woodfuels (fuelwood and charcoal) contribute 1.9-2.3% of global GHG emissions; non-renewable biomass is concentrated especially in "hotspot" regions of East Africa and South Asia (Bailis et al. 2015). The estimate only includes woody biomass and does not account for possible losses in soil carbon or the effects of nutrient losses from use of animal dung, which can be significant in some c ases (Duguma et al. 2014a; Achat et al. 2015a; Sánchez et al. 2016). Reducing emissions of black carbon alongside GHG reductions offers immediate health co-benefits (Shindell et al. 2012; Pandey et al. 2017; Weyant et al. 2019a; Sparrevik et al. 2015). Significant GHG emissions reductions, depending on baseline or reference use, can be obtained through fuel-switching to gaseous and liquid fuels, sustainable harvesting of woodfuels, upgrading to efficient stoves, and adopting high-quality processed fuels such as wood pellets (*medium evidence*, *high agreement*) (Wathore et al. 2017; Jagger and Das 2018; Quinn et al. 2018a; Cutz et al. 2017b; Carter et al. 2018; Bailis et al. 2015; Ghilardi et al. 2018; Weyant et al. 2019b; Hoffmann et al. 2015b).

Land and forest degradation

Land degradation is itself a significant source of GHG emissions and biodiversity loss, with overharvesting of woodfuel as a major cause in some regions and especially in sub-Saharan Africa (Pearson et al. 2017; Joana Specht et al. 2015a; Kiruki et al. 2017b; Ndegwa et al. 2016; McNicol et al.

2018b). Reliance on traditional biomass is quite land-intensive: supplying one household sustainably for a year can require more than half a hectare of land, which, in dryland countries such as Kenya, can result in substantial percentage of total tree cover (Fuso Nerini et al. 2017). In sub-Saharan Africa and in some other regions, land degradation is widely associated with charcoal production (*high confidence*), often in combination with timber harvesting or clearing land for agriculture (Kiruki et al. 2017a; Ndegwa et al. 2016; Hojas-Gascon et al. 2016b). Yet charcoal makes a significant contribution to livelihoods in many areas and thus in spite of the ecological damage, halting charcoal production is difficult due to the lack of alternative livelihoods and/or the affordability of other fuels (Smith et al. 2015; Zulu and Richardson 2013a; Jones et al. 2016a; World Bank. 2009b).

Use of agricultural residues and animal dung for bioenergy

Although agricultural wastes and residues from almost any crop can be used in many cases for bioenergy, excessive removal or reduction of forest (or agricultural) biomass can contribute to a loss of soil carbon, which can also in turn contribute to land degradation (James et al. 2016; Blanco-Canqui and Lal 2009a; Carvalho et al. 2016; Achat et al. 2015b; Stavi and Lal 2015). Removals are be limited to levels at which problems of soil erosion, depletion of soil organic matter, soil nutrient depletion and decline in crop yield are effectively mitigated (Ayamga et al. 2015a; Baudron et al. 2014; Blanco-Canqui and Lal 2009b). Application or recycling of residues may in some cases be more valuable for soil improvement (*medium confidence*). Tao et al (2017) used leftover oil palm fruit bunches and demonstrated that application of 30 to 90 t ha⁻¹ empty fruit bunches maintains high palm oil yield with low temporal variability. A wide variety of wastes from palm oil harvesting can be used for bioenergy, including annual crop residues (Go et al. 2019b; Ayamga et al. 2015b; Gardner et al. 2018b).

Animal dung is a low-quality fuel used where woody biomass is scarce, such as in South Asia and some areas of eastern Africa (Duguma et al. 2014b; Behera et al. 2015b; Kumar Nath et al. 2013b). Carbon and nutrient losses can be significant when animal dung is dried and burned as cake, whereas using dung in a biodigester provides high-quality fuel and preserves nutrients in the by-product slurry (Clemens et al. 2018; Gurung and Oh 2013b; Quinn et al. 2018b).

Production and use of biochar

Converting agricultural residues into biochar can also help to reverse trends of soil degradation (see section 4.11.7). The positive effects of using biochar have been demonstrated in terms of soil aggregate improvement, increase of exchangeable cations, cation exchange capacity, available P, soil pH and carbon sequestration as well as increased crop yields (Huang et al. 2018; El-Naggar et al. 2018; Wang et al. 2018; Oladele et al. 2019; Blanco-Canqui and Lal 2009b). The level of biochar effectiveness varies depending on the kind of feedstock, soil properties and rate of application (Shaaban et al. 2018; Pokharel and Chang 2019). In addition to adding value to an energy product, the use of biochar offers a climate-smart approach to address agricultural productivity (Solomon and Lehmann 2017).

Relationship to food security and other SDGs

The population that is food insecure also intersects significantly with those relying heavily on traditional biomass such that poor and vulnerable populations often expend considerable time (gathering fuel) or use a significant share of household income for low quality energy services (Fuso Nerini et al. 2017; McCollum et al. 2018; Rao and Pachauri 2017; Pachauri et al. 2018; Muller and Yan 2018; Takama et al. 2012). Improvements in energy access and reduction or elimination of traditional biomass use thus have benefits across multiple SDGs (*medium evidence*, *high agreement*) (Masera et al. 2015; Rao and Pachauri 2017; Pachauri et al. 2018; Hoffmann et al. 2017; Jeuland et al. 2015; Takama et al. 2012; Gitau et al. 2019; Quinn et al. 2018b; Ruiz-Mercado and Masera 2015b; Duguma et al. 2014b; Sola et al. 2016b). Improved energy access contributes to adaptive capacity although charcoal production itself can also serve as a diversification or adaptation strategy (Perera et al. 2015; Ochieng et al. 2014; Sumiya 2016; Suckall et al. 2015; Jones et al. 2016b).

Socio-economic choices and shifts

When confronted with the limitations of higher-priced household energy alternatives, climate mitigation policies can result in trade-offs with health, energy access and other SDGs (Cameron et al. 2016; Fuso Nerini et al. 2018). The poorest households have no margin to pay for higher-cost efficient stoves; a focus on product-specific characteristics, user needs and/or making clean options more available would improve the market take-up (medium confidence) (Takama et al. 2012; Mudombi et al. 2018c; Khandelwal et al. 2017; Rosenthal et al. 2017; Cundale et al. 2017; Jürisoo et al. 2018). Subsidies for more efficient end-use technologies in combination with promotion of sustainable harvesting techniques would provide the highest emissions reductions while at the same time improving energy services (Cutz et al. 2017a).

Knowledge Gaps

Unlike analyses on modern energy sources, scientific assessments on traditional biomass use are complicated by its informal nature and the difficulty of tracing data and impacts; more systematic analytical efforts are needed to address this research gap (Cerutti et al. 2015). In general, traditional biomass use is associated with poverty. Therefore, efforts to reduce the dependence on fuelwood use are to be conducted in coherence with poverty alleviation (McCollum et al. 2018; Joana Specht et al. 2015b; Zulu and Richardson 2013b). The substantial potential co-benefits suggest that the traditional biomass sector remains under-researched and under-exploited in terms of cost-effective emissions reductions as well as for synergies between climate stabilisation goals and other SDGs.

21

22

23

24

25

26

27

28

29

30

31

32

33

34

35

36

37

38

39

40

41

42

43

1 2

3

4

5

6 7

8

9

10

11

12

13 14

15

16

17

18

19

20

7.7.3. Adaptive Climate Governance Responding to Uncertainty

In the 1990s, adaptive governance emerged from adaptive management (Holling 1978, 1986), combining resilience and complexity theory, and reflecting the trend of moving from government to governance (Hurlbert 2018b). Adaptive governance builds on multi-level and polycentric governance. Adaptive governance is "a process of resolving trade-offs and charting a course for sustainability" (Boyle, Michelle; Kay, James J.; Pond, 2001 at p. 28) through a range of "political, social, economic and administrative systems that develop, manage and distribute a resource in a manner promoting resilience through collaborative, flexible and learning based issue management across different scales" (Margot A. Hurlbert, 2018 at p. 25). There is medium evidence and medium agreement that few alternative governance theories handle processes of change characterised by nonlinear dynamics, threshold effects, cascades and limited predictability; however, the majority of literature relates to the United States or Canada (Karpouzoglou et al. 2016). Combining adaptive governance with other theories has allowed good evaluation of important governance features such as power and politics, inclusion and equity, short term and long term change, and the relationship between public policy and adaptive governance (Karpouzoglou et al. 2016).

There is robust evidence and high agreement that resource and disaster crises are crises of governance (Pahl-Wostl 2017b; Villagra and Quintana 2017; Gupta et al. 2013b). Adaptive governance of risk has emerged in response to these crises and involves four critical pillars including 1) sustainability as a response to environmental degradation, resource depletion and ecosystem service deterioration; 2) recognition that governance is required as government is unable to resolve key societal and environmental problems including climate change and complex problems; 3) mitigation is a means to reduce vulnerability and avoid exposure; and 4) adaptation responds to changes in environmental conditions (Fra.Paleo 2015).

- 44
- 45 Closely related to (and arguably components of) adaptive governance are adaptive management (see 46 7.6.4) (a regulatory environment that manages ecological system boundaries through hypothesis testing,

monitoring, and re-evaluation (Mostert et al. 2007)), adaptive co-management (flexible community based resource management (Plummer and Baird 2013), and anticipatory governance (flexible decision making through the use of scenario planning and reiterative policy review (Boyd et al. 2015). Adaptive governance can be conceptualised as including multilevel governance with a balance between top-down and bottom-up decision making that is performed by many actors (including citizens) in both formal and informal networks, allowing policy measures and governance arrangements to be tailored to local context and matched at the appropriate scale of the problem, allowing for opportunities for experimentation and learning by individuals and social groups (Rouillard et al. 2013; Hurlbert 2018b).

There is *high confidence* that anticipation is a key component of adaptive climate governance wherein steering mechanisms in the present are developed to adapt to and/or shape uncertain futures (Vervoort and Gupta 2018; Wiebe et al. 2018; Fuerth 2009). Effecting this anticipatory governance involves silmultaneously making short term decisions in the context of longer term policy visioning, anticipating future climate change models and scenarios in order to realise a more sustainable future (Bates and Saint-Pierre 2018; Serrao-Neumann et al. 2013; Boyd et al. 2015). Utilising the decision making tools and practices in 7.6, policy makers operationalise anticipatory governance through a foresight system considering future scenarios and models, a networked system for integrating this knowledge into the policy process, a feedback system using indicators (see 7.6.5)to guage performance, an open-minded institutional culture allowing for hybrid and polycentric governance (Fuerth and Faber 2013; Fuerth 2009).

There is *high confidence* that in order to manage uncertainty, natural resource governance systems need to allow agencies and stakeholders to learn and change over time responding to ecosystem changes and new information with different management strategies and practices that involve experimentation (Camacho 2009; Young 2017b). There is an emerging literature on experimentation in governance surrounding climate change and land use (Kivimaa et al. 2017a) including policies such as REDD+ (Kaisa et al. 2017). Governance experiment literature could be in relation to scaling up policies from the local level for greater application, or downscaling policies addressing broad complex issues such as climate change, or addressing necessary change in social processes across sectors (such as water energy and food) (Laakso et al. 2017). Successful development of new policy instruments occurred in a governance experiment relating to coastal policy adapting to rising sea levels and extreme weather events through planned retreat (Rocle and Salles 2018). Experiments in emission trading between 1968 and 2000 in the United States of America helped to realise specific models of governance and material practices through mutually supportive lab experiments and field application that advanced collective knowledge (Voß and Simons 2018).

There is *high confidence* that a sustainable land management plan is dynamic and adaptive over time to (unforeseen) future conditions by monitoring indicators as early warnings or signals of tipping points initiating a process of change in policy pathway before a harmful threshold is reached (Stephens et al. 2018, 2017; Haasnoot et al. 2013; Bloemen et al. 2018)(see 7.6.2.2). This process has been applied in relation to coastal sea level rise starting with low risk, low cost measures and working up to measures requiring greater investment after review and reevaluation (Barnett et al. 2014). A first measure was stringent controls of new development, graduating to managed relocation of low lying critical infrastructure, and eventually movement of habitable dwellings to more elevated parts of town, as flooding and inundation triggers are experienced (Haasnoot et al. 2018; Lawrence et al. 2018; Barnett et al. 2014; Stephens et al. 2018). Nanda et al. (2018) apply the concept to a wetland in Australia to identify a mix of short and long-term decisions, and Prober et al. (2017) develop adaptation pathways for agricultural landscapes, also in Australia. Both studies identify that longer-term decisions may involve a considerable change to institutional arrangements at different scales. Viewing climate mitigation as a series of connected decisions over a long time period and not an isolated decision,

reduces the fragmentation and uncertainty endemic of models and effectiveness of policy measures (Roelich and Giesekam 2019).

There is medium evidence and high agreement that participatory processes in adaptive governance within and across policy regimes overcome limitations of polycentric governance allowing priorities to be set in sustainable development through rural land management and integrated water resource management (Rouillard et al. 2013). Adaptive governance addresses large uncertainties and their social amplification through differing perceptions of risk (Kasperson 2012; Fra.Paleo 2015) offering an approach to co-evolve with risk by implementing policy mixes and assessing effectiveness in an ongoing process, making mid-point corrections when necessary (Fra.Paleo 2015). In respect of climate adaptation to coastal and riverine land erosion due to extreme weather events impacting communities, adaptive governance offers the capacity to monitor local socio-economic processes and implement dynamic locally informed institutional responses. In Alaska adaptive governance responded to the dynamic risk of extreme weather events and issue of climate migration by providing a continuum of policy from protection in place to community relocation, integrating across levels and actors in a more effective and less costly response option than other governance systems (Bronen and Chapin 2013). In comparison to other governance initiatives of ecosystem management aimed at conservation and sustainable use of natural capital, adaptive governance has visible effects on natural capital by monitoring, communicating and responding to ecosystem-wide changes at the landscape level (Schultz et al. 2015). Adaptive governance can be applied to manage drought assistance as a common property resource managing complex, interacting goals to create innovative policy options, facilitated through nested and polycentric systems of governance effected by areas of natural resource management including landscape care and watershed or catchment management groups (Nelson et al. 2008).

There is *medium evidence and high agreement* that transformational change is a necessary societal response option to manage climate risks which is uniquely characterised by the depth of change needed to reframe problems and change dominant mindsets, the scope of change needed (that is larger than just a few people) and the speed of change required to reduce emissions (O' Brien et al. 2012; Termeer et al. 2017). Transformation of governance occurs with changes in values to reflect an understanding that the environmental crisis occurs in the context of our relation with the earth (Hordijk et al. 2014; Pelling 2010). Transformation can happen by intervention strategies that enable small in-depth wins, amplify these small wins through integration into existing practices, and unblock stagnations (locked in structures) preventing transformation by confronting social and cognitive fixations with counterintuitive interventions (Termeer et al. 2017). Iterative consideration of issues and reformulation of policy instruments and response options facilitates transformation by allowing experimentation (Monkelbaan 2019).

3435

36

37

38

39 40

41 42

43

44

45

46

3

4 5

6

7

8

9

10 11

12

13

14

15

16

17

18

19

20

21

22

23

24

25

26

27

28

29

30

31 32

33

Box 7.2 Adaptive Governance and interlinkages of food, fiber, water, energy and land

Emerging literature and case studies recognise the connectedness of the environment and human activities and the interrelationships of multiple resource-use practices in an attempt to understand synergies and trade-offs (Albrecht et al. 2018). Sustainable adaptation - or actions contributing to environmentally and socially sustainable development pathways (Eriksen et al. 2011) - requires consideration of the interlinkage of different sectors (Rasul and Sharma 2016). Integrating considerations can address sustainability (Hoff 2011) showing promise (Allan et al. 2015) for effective adaptation to climate impacts in many drylands (Rasul and Sharma 2016).

Case studies of integrated water resources management (IWRM), landscape and ecosystem based approaches illustrate important dimensions of institutions, institutional coordination, resource coupling and local and global connections (Scott et al. 2011). Integrated governance, policy coherence, and use

of multi-functional systems are required to advance synergies across land, water, energy and food sectors (Liu et al. 2017).

Case Study: Flood and Food Security

- 4 Between 2003–2013 floods were the most impacting natural disaster on crop production (FAO 2015b)
- 5 (albeit in the certain contexts such riverine ecosystems and flood plain communities floods can be
- 6 beneficial).

3

- 7 In developing countries flood jeopardises primary access to food and impacts livelihoods. In
- 8 Bangladesh the 2007 flood reduced average consumption by 103Kcal/cap/day (worsening the existing
- 9 19.4% calories deficit) and in Pakistan the 2010 flood resulted in a loss of 205 Kcal/cap/day (or 8.5%
- of the Pakistan average food supply). The Pakistan 2010 flood affected over 4.5 million workers, two
- thirds employed in agriculture; 79% of farms lost greater than one half of their expected income (Pacetti
- 12 et al. 2017).
- Policy instruments and response respond to the sequential and cascading impacts of flood. In a Malawi
- study, flood impacts cascaded through labour, trade and transfer systems. First a harvest failure
- occurred, followed by the decline of employment opportunities and reduction in real wages, followed
- by a market failure or decline in trade, ultimately followed by a failure in informal safety nets (Devereux
- 17 | 2007). Planned policy responses include those that address the sequential nature of the cascading
- impacts starting with 'productivity-enhancing safety nets' addressing harvest failure, then public works
- programmes addressing the decline in employment opportunities, followed by food price subsidies to
- address the market failure, and finally food aid to address the failure of informal safety nets (Devereux
- 21 2007). In another example in East Africa range lands, flood halted livestock sales, food prices fell, and
- grain production ceased. Local food shortages couldn't be supplemented with imports due to
- destruction of transport links, and pastoral incomes were inadequate to purchase food. Livestock
- diseases became rampant and eventually food shortages led to escalating prices. Due to the contextual
- 25 nature and timing of events, policy response initially addressed mobility and resource access, and
- eventually longer term issues such as livestock disease (Little et al. 2001).
- 27 In North America floods are often described in terms of costs. For instance, the 1997 Red River Basin
- 28 flood cost Manitoba, Canada \$1 billion US and the United States of America, \$4 billion US in terms of
- 29 impact on agriculture and food production (Adaptation to Climate Change Team 2013). In Canada
- 30 | floods accounted for 82% of disaster financial assistance spent from 2005–2014 (Public Safety Canada
- 31 2017) and this cost may increase in the future. Future climate change may result in a six foot rise in sea
- 32 level by 2100 costing from USD 507 to 882 billion, affecting 300 American cities (losing one half of
- their homes) and the wholesale loss of 36 cities (Lemann 2018).
- Policy measures are important as an increasingly warming world may make post disaster assistance and
- insurance increasingly unaffordable (Surminski et al. 2016). Historic legal mechanisms for retreating
- from low lying and coastal areas have failed to encourage relocation of people out of flood plains and
- areas of high risk (Stoa 2015). In some places cheap flood insurance and massive aid programs have
- encouraged the populating of low-lying flood prone and coastal areas (Lemann 2018). Although the
- 39 state makes disaster assistance payments, it is local governments that determine vulnerability through
- flood zone mapping, restrictions from building in flood zones, building requirements (Stoa 2015), and
- 41 integrated planning for flood. A comprehensive policy mix (see 7.4) (implemented through adaptive
- 42 management as illustrated on Figure 7.8) reduces vulnerability (Hurlbert 2018b) (Hurlbert 2018a).
- 43 Policy mixes that allow people to respond to disasters include bankruptcy, insolvency rules, house
- Tolley links that allow people to respond to disasters include bunktupicy, insolvency rules, house
- protection from creditors, income minimums, and basic agricultural implement protection laws. The
- portfolio of policies allows people to recover, and if necessary migrate to other areas and occupations
- 46 (Hurlbert 2018b).

At the international level, reactionary disaster response has evolved to proactive risk management that

combines adaptation and mitigation responses to ensure effective risk response, build resilient systems

and solve issues of structural social inequality (Innocenti and Albrito 2011). Advance measures of

preparedness are the main instruments to reduce fatalities and limit damage, as illustrated on the figure

below. The Sendai Declaration and Framework for Disaster Risk Reduction 2015-2030, is an action plan to reduce mortality, the numbers of affected people and economic losses with four priorities -

understanding disaster risk, strengthening its governance to enhance the ability to manage disaster risk,

investing in resilience, and enhancing disaster preparedness. There is medium evidence and high

agreement that the Sendai Framework significantly refers to adaptive governance and could be a

window of opportunity to transform disaster risk reduction to address the causes of vulnerability

(Munene et al. 2018). Addressing disasters increasingly requires individual, household, community and national planning and commitment to a new path of resilience and shared responsibility through whole

community engagement and linking private and public infrastructure interests (Rouillard et al. 2013).

It is recommended that a vision and overarching framework of governance be adopted to allow

participation and coordination by government, nongovernmental organisations, researchers and the

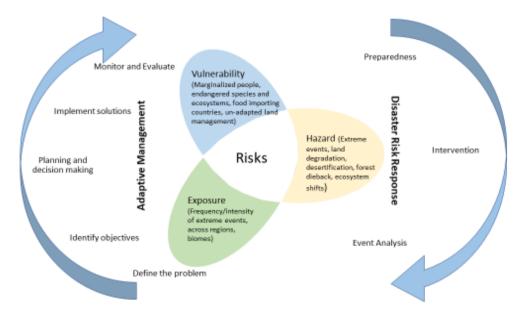
private sector, individuals in the neighbourhood community. Disaster risk response is enhanced with

complementary structural and non-structural measures implemented together with measurable

19

Adaptive Governance

scorecard indicators (Chen 2011).



20

21

Figure 7.8 Adaptive Governance

Adaptive management identifies and responds to exposure and vulnerability to land and climate change impacts by identifying problems and objectives, making decisions in relation to response options and instruments advancing response options in the context of uncertainty. These decisions are continuously monitored, evaluated and adjusted to changing conditions. Similarly disaster risk management responds to hazards through preparation, prevention, response, analysis, and reconstruction in an iterative process.

28

26

27

7.7.4. Participation

It is recognised that more benefits are derived when citizens actively participate in land and climate decision making, conservation, and policy formation (*high confidence*) (Jansujwicz et al. 2013) (Coenen and Coenen 2009; Hurlbert and Gupta 2015). Local leaders supported by strong laws, institutions, collaborative platforms, are able to draw on local knowledge, challenge external scientists, and find transparent and effective solutions for climate and land conflicts (Couvet and Prevot 2015; Johnson et al. 2017). Meaningful participation is more than providing technical/scientific information to citizens in order to accept decisions already made, but allows citizens to deliberate about climate change impacts to determine shared responsibilities creating genuine opportunity to construct, discuss, and promote alternatives (*high confidence*)(Lee et al. 2013; Armeni 2016; Pieraccini 2015)(Serrao-Neumann et al. 2015b; Armeni 2016). Participation is an emerging quality of collective-action and social-learning processes (see below) (Castella et al. 2014) when barriers for meaningful participation are surpassed (Clemens et al. 2015). The absence of systematic leadership, the lack of consensus on the place of direct citizen participation, and the limited scope and powers of participatory innovations limits the utility of participation (Fung 2015).

- Multiple methods of participation exist, including multi-stakeholder forums, participatory scenario analyses, public forums and citizen juries (Coenen and Coenen 2009). No one method is superior, but each method must be tailored for local context (high confidence) (Blue and Medlock 2014; Voß and
- each method must be tailored for local context (*high confidence*)(Blue and Medlock 2014; Voß and Amelung 2016). Strategic innovation in developing policy initiatives requires a strategic adaptation
- Amelung 2016). Strategic innovation in developing policy initiatives requires a strategic adaptation framework involving pluralistic and adaptive processes and use of boundary organisations (Head 2014).
- 21 The framing of a land and climate issue can influence the manner of public engagement (Hurlbert and
- Gupta 2015) and studies have found local frames of climate change are particularly important (Hornsey
- et al. 2016; Spence et al. 2012), emphasising diversity of perceptions to adaptation and mitigation
- options (Capstick et al. 2015) (although Singh and Swanson (2017) found little evidence framing
- impacted the perceived importance of climate change).
- Recognition and use of indigenous and local knowledge (ILK) is an important element of
- participatory approaches of various kinds. ILK can be used in decision-making on climate change
- 28 adaptation, Sustainable Land Management and food security at various scales and levels and is
- 29 important for long-term sustainability (high confidence). Cross-Chapter Box 13 discusses definitional
- 30 issues associated with ILK, evidence of its usefulness in responses to land-climate challenges,
- 31 constraints on its use, and possibilities for its incorporation in decision-making.

32

33

34

35

36

1

2

3

4

5

6

7

8

9

10

11

12

13 14

15

Cross-Chapter Box 13: Indigenous and Local Knowledge in the IPCC Special Reports

John Morton (United Kingdom), Fatima Denton (Gambia), James Ford (United Kingdom), Joyce Kimutai (Kenya), Pamela McElwee (United States of America), Marta Rivera Ferre (Spain), Lindsay Stringer (United Kingdom)

37 38 39

40

41

42 43

44

45

46

47

48

Indigenous and local knowledge (ILK) can play a key role in climate change adaptation (*high confidence*) (Mapfumo et al. 2017; Nyong et al. 2007b; Green and Raygorodetsky 2010; Speranza et al. 2010; Alexander et al. 2011a; Leonard et al. 2013; Nakashima et al. 2013; Tschakert 2007). The Summary for Policy-Makers of the Working Group II Contribution to the IPCC's Fifth Assessment Report (IPCC 2014b, p. 26) states that "Indigenous, local, and traditional knowledge systems and practices, including indigenous peoples' holistic view of community and environment, are a major resource for adapting to climate change, but these have not been used consistently in existing adaptation efforts. Integrating such forms of knowledge with existing practices increases the effectiveness of adaptation" (see also Ford et al. 2016). The Special Report on Global Warming of 1.5 °C (IPCC 2018e; de Coninck et al. 2018) confirms the effectiveness and potential feasibility of adaptation options based

 on ILK but also raises concerns that such knowledge systems are also being threatened by multiple socio-economic and environmental drivers (*high confidence*). The Intergovernmental Platform on Biodiversity and Ecosystem Services (IPBES) Land Degradation and Restoration Assessment (IPBES 2018) finds the same—that ILK can support adaptation to land degradation but is threatened.

A variety of terminology has been used to describe indigenous and local knowledge: "Indigenous knowledge", "local knowledge", "traditional knowledge", "traditional ecological knowledge" and other terms are used in overlapping and often inconsistent ways (Naess 2013). The Special Report on Global Warming of 1.5°C (IPCC 2018a) reserves "indigenous knowledge" for culturally distinctive ways of knowing associated with "societies with long histories of interaction with their natural surroundings", while using "local knowledge" for "understandings and skills developed by individuals and populations, specific to the places where they live", but not all research studies observe this distinction. This Special Report generally uses "indigenous and local knowledge" (ILK) as a combined term for these forms of knowledge, but in some sections the terminology used follows that from the research literature as sessed.

In contrast to scientific knowledge, ILK is context-specific, collective, transmitted informally, and is multi-functional (Mistry and Berardi 2016; Naess 2013; Janif et al. 2016). Persson et al. (2018) characterise ILK as "practical experience", as locally-held knowledges are acquired through processes of experience and interaction with the surrounding physical world. ILK is embedded in local institutions (Naess 2013) and in cultural aspects of landscape and food systems (Fuller and Qingwen 2013; Koohafkan and Altieri 2011). ILK can encompass such diverse content as factual information about the environment; guidance on rights and management; value statements about interactions with others; and cosmologies and worldviews that influence how information is perceived and acted upon, among other topics (Spoon 2014; Usher 2000).

This Cross-Chapter Box assesses evidence for the positive role of ILK in understanding climate change and other environmental processes, and in managing land sustainably in the face of climate change, desertification, land degradation and food insecurity. It also assesses constraints on and threats to the use of ILK in these challenges, and processes by which ILK can be incorporated in decision-making and governance processes.

ILK in understanding and responding to climate change impacts

ILK can play a role in understanding climate change and other environmental processes, particularly where formal data collection is sparse (Alexander et al. 2011a; Schick et al. 2018), and can contribute to accurate predictions of impending environmental change (Green and Raygorodetsky 2010; Orlove et al. 2010) (medium confidence). Both at global level (Alexander et al. 2011a; Green and Raygorodetsky 2010), and local level (Speranza et al. 2010; Ayanlade et al. 2017), strong correlations between local perceptions of climate change and meteorological data have been shown, as calendars, almanacs, and other seasonal and interannual systems knowledge embedded in ILK hold information about environmental baselines (Orlove et al. 2010; Cochran et al. 2016).

ILK is strongly associated with sustainable management of natural resources, including land, and with autonomous adaptation to climate variability and change, while also serving as a resource for externally-facilitated adaptation (Stringer et al. 2009). For example, women's traditional knowledge adds value to a society's knowledge base and supports climate change adaptation practices (Lane and McNaught 2009). In dryland environments, populations have historically demonstrated remarkable resilience and innovation to cope with high climatic variability, manage dynamic interactions between local communities and ecosystems, and sustain livelihoods (Safriel and Adeel 2008; Davies 2017). There is high confidence that pastoralists have created formal and informal institutions based on ILK for regulating grazing, collection and cutting of herbs and wood, and use of forests across the Middle East and North Africa (Louhaichi and Tastad 2010; Domínguez 2014; Auclair et al. 2011), Mongolia (Fernandez-Gimenez 2000), The Horn of Africa (Oba 2013) and the Sahel (Krätli and Schareika 2010). Herders in both the Horn of Africa and the Sahel have developed complex livestock breeding and selection systems for their dryland environment (Krätli 2008; Fre 2018). Numerous traditional water

2

3

4

5 6

7

8

9

10

11 12

13 14

15

16

17

18 19

20

21

22

23 24

25

26

harvesting techniques are used across the drylands to adapt to climate variability: planting pits ("zai". "ngoro") and micro-basins and contouring hill slopes and terracing (Biazin et al. 2012), alongside the traditional "ndiva" water harvesting system in Tanzania to capture runoff in community-managed micro-dams for small-scale irrigation (Enfors and Gordon 2008).

Across diverse agro-ecological systems, ILK is the basis for traditional practices to manage the landscape and sustain food production, while delivering co-benefits in the form of biodiversity and ecosystem resilience at a landscape scale (high confidence). Flexibility and adaptiveness are hallmarks of such systems (Richards 1985; Biggs et al. 2013), and documented examples include: traditional integrated watershed management in the Philippines (Camacho et al. 2016); widespread use of terracing with benefits in cases of both intensifying and decreasing rainfall (Arnáez et al. 2015; Chen et al. 2017b) and management of water harvesting and local irrigation systems in the Indo-Gangetic Plain (Rivera-Ferre et al. 2016). Rice cultivation in East Borneo is sustained by traditional forms of shifting cultivation, often involving intercropping of rice with bananas, cassava and other food crops (Siahaya et al. 2016), although the use of fire in land clearance implies trade-offs for climate change mitigation which have been sparsely assessed. Indigenous practices for enhanced soil fertility have been documented among South Asian farmers (Chandra et al. 2011; Dev and Sakar 2011) and among Mayan farmers where management of carbon has positive impacts on mitigation (Falkowski et al. 2016). Korean traditional groves or "bibosoop" have been shown to reduce wind speed and evaporation in agricultural landscapes (Koh et al. 2010). Particularly in the context of changing climates, agriculture based on ILK that focuses on biodiversification, soil management, and sustainable water harvesting holds promise for long-term resilience (Altieri and Nicholls 2017) and rehabilitation of degraded land (Maikhuri et al. 1997). ILK is also important in other forms of ecosystem management, such as forests and wetlands, which may be conserved by efforts such as sacred sites (Ens et al. 2015; Pungetti et al. 2012) and ILK can play an important role in ecological restoration efforts, including for carbon sinks, through knowledge surrounding species selection and understanding of ecosystem processes, like fire

27 28 29

30 31

32

33

34

35

36

37

38

39

40 41

42

43

44

45

46

Constraints on the use of ILK

(Kimmerer 2000).

confidence). Firstly the rate of climate change and the scale of its impacts may render incremental adaptation based on the ILK of smallholders and others, less relevant and less effective (Lane and McNaught 2009; Orlowsky and Seneviratne 2012; Huang et al. 2016; Mortfon 2017). Secondly, maintenance and transmission of ILK across generations may be disrupted by e.g.: formal education, missionary activity, livelihood diversification away from agriculture, and a general perception that ILK is outdated and unfavourably contrasted with scientific knowledge (Speranza et al. 2010), and by HIVrelated mortality (White and Morton 2005). Urbanisation can erode ILK, although ILK is constantly evolving, and becoming integrated into urban environments (Júnior et al. 2016; Oteros-Rozas et al. 2013; van Andel and Carvalheiro 2013). Thirdly, ILK holders are experiencing difficulty in using ILK due to loss of access to resources, such as through large-scale land acquisition (Siahaya et al. 2016; Speranza et al. 2010; de Coninck et al. 2018) and the increasing globalisation of food systems and integration into global market economy also threatens to erode ILK (Gómez-Baggethun et al. 2010; Oteros-Rozas et al. 2013; Gómez-Baggethun et al. 2010; McCarter et al. 2014). The potential role that ILK can play in adaptation at the local level depends on the configuration of a policy-institutionsknowledge nexus (Stringer et al. 2018), which includes power relations across levels and interactions with government strategies (Alexander et al. 2011b; Naess 2013).

Use of ILK as a resource in responding to climate change can be constrained in at least three ways (high

47 48 49

Incorporation of ILK in decision-making

50 51

52

53

54

55

ILK can be used in decision-making on climate change adaptation, Sustainable Land Management and food security at various scales and levels and is important for long-term sustainability (high confidence). Respect for ILK is both a requirement and an entry strategy for participatory climate action planning and effective communication of climate action strategies (Nyong et al. 2007b). The nature, source, and mode of knowledge generation are critical to ensure that sustainable solutions are community-owned and fully integrated within the local context (Mistry and Berardi 2016). Integrating ILK with scientific

information is a prerequisite for such community-owned solutions. Scientists can engage farmers as experts in processes of knowledge co-production (Oliver et al. 2012), helping to introduce, implement, adapt and promote locally appropriate responses (Schwilch et al. 2011). Specific approaches to decision-making that aim to integrate indigenous and local knowledge include some versions of decision support systems (Jones et al. 2014) as well as citizen science and participatory modelling (Tengö et al. 2014).

 ILK can be deployed in the practice of climate governance especially at the local level where actions are informed by the principles of decentralisation and autonomy (Chanza and de Wit 2016; Harmsworth and Awatere 2013). International environmental agreements also are increasingly including attention to ILK and diverse cultural perspectives, for reasons of social justice and inclusive decision-making (Brondizio and Tourneau 2016). However, the context-specific, and dynamic nature of ILK and its embeddedness in local institutions and power relations needs consideration (Naess 2013). It is also important to take a gendered approach so as not to further marginalise certain knowledge, as men and women hold different knowledge, expertise and transmission patterns (Díaz-Reviriego et al. 2017).

Citizen Science

Citizen science is a democratic approach to science involving citizens in collecting, classifying, and interpreting data to influence policy and assist decision processes, including issues relevant to the environment (Kullenberg and Kasperowski 2016). It has flourished in recent years due to easily available technical tools for collecting and disseminating information (e.g., cell phone-based apps, cloud-based services, ground sensors, drone imagery, and others), recognition of its free source of labour, and requirements of funding agencies for project related outreach (Silvertown 2009). There is significant potential for combining citizen science and participatory modelling to obtain favourable outcomes and improve environmental decision making (*medium confidence*) (Gray et al. 2017). Citizen participation in land use simulation integrates stakeholders' preferences through the generation of parameters in analytical and discursive approaches (Hewitt et al. 2014), and thereby supports the translation of narrative scenarios to quantitative outputs (Mallampalli et al. 2016), supports the development of digital tools to be used in co-designing decision making participatory structures (Bommel et al. 2014), and supports the use of games to understand the preferences of local decision making when exploring various balanced policies about risks (Adam et al. 2016).

There is *medium confidence* that citizen science improves sustainable land management through mediating and facilitating landscape conservation decision making and planning, as well as boosting environmental awareness and advocacy (Lange and Hehl-Lange 2011; Bonsu et al. 2017; Graham et al. 2015) (Bonsu et al. 2017) (Lange and Hehl-Lange 2011) (Sayer, J. Margules, C., Boedhihartono 2015) (McKinley et al. 2017) (Johnson et al. 2017, 2014) (Gray et al. 2017). One study found limited evidence of direct conservation impact (Ballard et al. 2017) and most of the cases derive from rich industrialised countries (Loos et al. 2015). There are many practical challenges to the concept of citizen science at the local level, which include differing methods and the lack of universal implementation framework (Conrad and Hilchey 2011; Jalbert and Kinchy 2016; Stone et al. 2014). Uncertainty related to citizen science needs to be recognised and managed (Swanson et al. 2016; Bird et al. 2014; Lin et al. 2015) and citizen science projects around the world need better coordination to understand significant issues, such as climate change (Bonney et al. 2014).

Participation, Collective Action, and Social Learning

- As land and climate issues cannot be solved by one individual, a diverse collective action issue exists for land use policies and planning practices (Moroni 2018) at local, national, and regional levels.
- Collective action involves individuals and communities in land planning processes in order to determine successful climate adaptation and mitigation (Nkoana et al. 2017) (Liu and Ravenscroft 2017) (Nieto-

- 1 Romero et al. 2016; Nikolakis et al. 2016), or as Sarzynski (2015) finds, a community 'pulling together'
- 2 to solve common adaptation and land planning issues.
- 3 Collective action offers solutions for emerging land and climate change risks, including strategies that
- 4 target maintenance or change of land use practices, increase livelihood security, risk share through
- 5 pooling, and sometimes also aim to promote social and economic goals such as reducing poverty
- 6 (Samaddar et al. 2015)(Andersson and Gabrielsson 2012). Collective action has resulted in the
- 7 successful implementation of national-level land transfer policies (Liu and Ravenscroft 2017), rural
- 8 development and land sparing (Jelsma et al. 2017), and the development of tools to identify shared
- 9 objectives, trade-offs and barriers to land management (Nieto-Romero et al. 2016; Nikolakis et al.
- 10 2016). Collective action can also produce mutually binding agreements, government regulation,
- privatisation, and incentive systems (IPCC 2014c).
- 12 Successful collective action requires understanding and implementation of factors that determine
- successful participation in climate adaptation and mitigation (Nkoana et al. 2017). These include
- ownership, empowerment or self-reliance, time effectiveness, economic and behavioural interests,
- 15 livelihood security, and the requirement for plan implementation (Samaddar et al. 2015; Djurfeldt et al.
- 16 2018) (Sánchez and Maseda 2016). In a UK study, dynamic trust relations among members around
- specific issues, determined the potential of agri-environmental schemes to offer landscape-scale
- environmental protection (Riley et al. 2018). Collective action is context specific and rarely scaled up
- or replicated in other places (Samaddar et al. 2015).
- 20 Collective action in land use policy has been shown to be more effective when implemented as bundles
- of actions rather than as single-issue actions. For example, land tenure, food security, and market access
- can mutually reinforce each other when they are interconnected (Corsi et al. 2017). For example, (Liu
- 23 and Ravenscroft 2017) found that financial incentives embedded in collective forest reforms in China
- have increased forest land and labour inputs in forestry.
- A product of participation, equally important in practical terms, is social learning (high confidence)
- 26 (Reed et al. 2010) (Dryzek and Pickering 2017) (Gupta 2014), which is learning in and with social
- groups through interaction (Argyris 1999) including collaboration and organisation which occurs in
- 28 networks of interdependent stakeholders (Mostert et al. 2007). Social learning is defined as a change in
- 29 understanding measured by a change in behaviour, and perhaps worldview, by individuals and wider
- 30 social units, communities of practice and social networks (Reed et al. 2010) (Gupta 2014). Social
- 31 learning is an important factor contributing to long-term climate adaptation whereby individuals and
- 32 organisations engage in a multi-step social process, managing different framings of issues while raising
- 33 awareness of climate and land risks and opportunities, exploring policy options and institutionalising
- new rights, responsibilities, feedback and learning processes (Tàbara et al. 2010). It is important for
- engaging with uncertainty (Newig et al. 2010) and addressing the increasing unequal geography of food
- 36 security (Sonnino et al. 2014).
- 37 Social learning is achieved through reflexivity or the ability of a social structure, process, or set of ideas
- 38 to reconfigure itself after reflection on performance though open-minded people interacting iteratively
- 39 to produce reasonable and well-informed opinions (Dryzek and Pickering 2017). These processes
- 40 develop through skilled facilitation attending to social difference and power resulting in a shared view
- 41 of how change might happen (Harvey et al. 2012; Ensor and Harvey 2015). When combined with
- 42 collective action, social learning can make transformative change measured by a change in worldviews
- 43 (beliefs about the world and reality) and understanding of power dynamics (Gupta 2014) (Bamberg et
- 44 al. 2015).

7.7.5. Land Tenure

Land tenure, defined as "the terms under which land and natural resources are held by individuals, households or social groups", is a key dimension in any discussion of land-climate interactions,

Subject to Copy-editing
Do Not Cite, Quote or Distribute

- 1 including the prospects for both adaptation and land-based mitigation, and possible impacts on tenure
- and thus land security of both climate change and climate action (Quan and Dyer 2008) (medium
- 3 evidence, high agreement).
- 4 Discussion of land tenure in the context of land-climate interactions in developing countries needs to
- 5 consider the prevalence of informal, customary and modified customary systems of land tenure:
- 6 estimates range widely, but perhaps as much as 65% of the world's total land area is managed under
- some form of these local, customary or communal tenure systems, and only a small fraction of this
- 8 (around 15%) is formally recognised by governments (Rights and Resources Initiative 2015a). These
- 9 customary land rights can extend across many categories of land, but are difficult to assess properly due
- to poor reporting, lack of legal recognition, and lack of access to reporting systems by indigenous and
- rural peoples (Rights and Resources Initiative 2018a). Around 521 million ha of forest land is estimated
- to be legally owned, recognised, or designated for use by indigenous and local communities as of 2017
- 13 (Rights and Resources Initiative 2018b), predominantly in Latin America, followed by Asia. However
- in India approximately 40 million has of forest land is managed under customary rights not recognised
- by the government (Rights and Resources Initiative 2015b). In 2005 only 1% of land in Africa was
- legally registered (Easterly 2008a).
- Much of the world's carbon is stored in the biomass and soil on the territories of customary landowners
- including indigenous peoples (Walker et al. 2014; Garnett et al. 2018), making securing of these land
- tenure regimes vital in land and climate protection. These lands are estimated to hold at least 293 GtC
- of carbon, of which around one-third (72 GtC) is located in areas where indigenous peoples and local
- 21 communities lack formal recognition of their tenure rights (Frechette et al. 2018).
- 22 Understanding the interactions between land tenure and climate change has to be based on underlying
- 23 understanding of land tenure and land policy and how they relate to sustainable development, especially
- 24 in low- and middle-income countries: such understandings have changed considerably over the last
- 25 three decades, and now show that informal or customary systems can provide secure tenure (Toulmin
- and Quan 2000). For smallholder systems, (Bruce and Migot-Adholla 1994) among other authors
- established that African customary tenure can provide the necessary security for long-term investments
- in farm fertility such as tree-planting. For pastoral systems, (Behnke 1994; Lane and Moorehead 1995)
- and other authors showed the rationality of communal tenure in situations of environmental variability
- 30 and herd mobility. However, where customary systems are unrecognised or weakened by governments
- 31 or the rights from them undocumented or unenforced, tenure insecurity may result (Lane 1998; Toulmin
- and Quan 2000). There is strong empirical evidence of the links between secure communal tenure and
- lower deforestation rates, particularly in intact forests (NEPSTAD et al., 2006; Persha, Agrawal, &
- Chhatre, 2011; Vergara-Asenjo & Potvin, 2014). Securing and recognising tenure for indigenous
- 35 communities (such as through revisions to legal or policy frameworks) has been shown to be highly
- 36 cost effective in reducing deforestation and improving land management in certain contexts, and is
- 37 therefore also apt to help improve indigenous communities' ability to adapt to climate changes (Suzuki
- 38 2012; Balooni et al. 2008; Ceddia et al. 2015; Pacheco et al. 2012; Holland et al. 2017)
- 39 Rights to water for agriculture or livestock are linked to land tenure in complex ways still little
- 40 understood and neglected by policy-makers planners (Cotula 2006a). Provision of water infrastructure
- 41 tends to increase land values, but irrigation schemes often entail reallocation of land rights (Cotula
- 42 2006b) and new inequalities based on water availability such as the creation of a category of tailenders
- 43 in large-scale irrigation (Chambers 1988) and disruption of pastoral grazing patterns through use of
- 44 riverine land (Behnke and Kerven 2013).
- 45 Understanding of land tenure under climate change also has to take account of the growth in large-scale
- 46 land acquisitions (LSLAs), also referred to as land-grabbing, in developing countries. These LSLAs are
- defined by acquisition of more than 200 ha per deal (Messerli et al. 2014a). Klaus Deininger (2011)
- links the growth in demand for land to the 2007-2008 food price spike, and demonstrates that high
- 49 levels of demand for land at the country level are statistically associated with weak recognition of land
- 50 rights. Land grabs, where LSLAs occur despite local use of lands, are often driven by direct
- 51 collaboration of politicians, government officials and land agencies (Koechlin et al. 2016), involving
- 52 corruption of governmental land agencies, failures to register community land claims and illegal lands

uses and lack of the rule of law and enforcement in resource extraction frontiers (Borras Jr et al. 2011). Though data is poor, overall, small and medium scale domestic investment has in fact been more important than foreign investment (Deininger 2011; Cotula et al. 2014). There are variations in estimates of the scale of large-scale land acquisitions:Nolte et al. (2016) report concluded deals totalling 42.2 million ha worldwide. Cotula et al. (2014) using cross-checked data for completed lease agreements in Ethiopia, Ghana and Tanzania conclude they cover 1.9%, 1.9% and 1.1% respectively of each country's total land suitable for agriculture. The literature expresses different views on whether these acquisitions concern marginal lands or lands already in use thereby displacing existing users (Messerli et al. 2014b). Land-grabbing is associated with and may be motivated by the acquisition of rights to water, and erosion of those rights for other users such as those downstream (Mehta et al. 2012). Quantification of the acquisition of water rights resulting from LSLAs raises major issues of definition, data availability, and measurement. One estimate of the total acquisition of gross irrigation water associated with land-grabbing across the 24 countries most affected is 280 billion m³ (Rulli et al. 2013).

While some authors see LSLAs as investments that can contribute to more efficient food production at larger scales (World Bank 2011; Deininger and Byerlee 2012), others have warned that local food security may be threatened by them(Daniel 2011; Golay and Biglino 2013; Lavers 2012). Reports suggest that recent land grabbing has affected 12 million people globally in terms of declines in welfare (Adnan 2013; Davis et al. 2014). De Schutter (2011) argues that large-scale land acquisitions will a) result in types of farming less liable to reduce poverty than smallholder systems, b) increase local vulnerability to food price shocks by favouring export agriculture and c) accelerate the development of a market for land with detrimental impacts on smallholders and those depending on common property resources. Land grabbing can threaten not only agricultural lands of farmers, but also protected ecosystems, like forests and wetlands (Hunsberger et al. 2017; Carter et al. 2017; Ehara et al. 2018).

The primary mechanisms for combatting LSLAs have included restrictions on the size of land sales (Fairbairn 2015); pressure on agribusiness companies to agree to the Voluntary Guidelines on the Responsible Governance of Tenure of Land, Fisheries and Forests in the Context of National Food Security, known as the VGGT, or similar principles (Collins 2014; Goetz 2013); attempts to repeal biofuels standards (Palmer 2014); strengthening of existing land law and land registration systems (Bebbington et al. 2018); use of community monitoring systems (Sheil et al. 2015); and direct protests against the land acquisitions (Hall et al. 2015; Fameree 2016).

Table 7.7 sets out, in highly summarised form, some key findings on the multi-directional inter-relations between land tenure and climate change, with particular reference to developing countries. The rows represent different categories of landscape or resource systems. For each system the second column summarises current understandings on land tenure and sustainable development, in many case predating concerns over climate change. The third column summarises the most important implications of land tenure systems, policy about land tenure, and the implementation of that policy, for vulnerability and adaptation to climate change, and the fourth gives a similar summary for mitigation of climate change. The fifth column summarises key findings on how climate change and climate action (both adaptation and mitigation) will impact land tenure, and the final column findings on implications of climate change for evolving land policy.

Table 7.7 Major Findings on the Interactions between Land Tenure and Climate Change

Landscape or natural resource system	State of understanding of land tenure, land policy and sustainable development	Implications of land tenure for vulnerability and adaptation to climate change	Implications of land tenure for mitigation of climate change	Impacts of climate change and climate action on land tenure	Implications of climate change and climate action for land policy
Smallholde r cropland	In South Asia and Latin America the poor suffer from limited access including insecure tenancies, though this has been partially alleviated by land reform.\(^1\) In Africa informal/customary systems may provide considerable land tenure security and enable long-terminvestment in land management, but are increasingly weakened by demographic pressures on available land resources increase. While however, creation of freehold rights through conventional land titling is not a necessary condition for tenure security and may be cost-ineffective or counterproductive.\(^{2,3,4,5}\) Alternative approaches utilising low cost technologies and participatory methods are available.\(^6\) Secure and defendable land tenure, including modified customary tenure, has been positively correlated with food production increases.\(^{7,8,9}\)	Insecure land rights are one factor deterring adaptation and accentuating vulnerability. 10,11 Specific dimensions of inequity in customary systems may act as constraints on adaptation in different contexts. 12 LSLAs may be associated with monoculture and other unsustainable land use practices, have negative consequences for soil degradation 13 and disincentivise more sustainable forms of agriculture. 14	Secure land rights, including through customary systems, can incentivise farmers to adopt long-termclimatesmart practices, 15 e.g., planting trees in mixed cropland/forest systems. 16	Increased frequency and intensity of extreme weather can lead to displacement and effective loss of land rights. TREDD+ programmes tend slightly to increase land tenure insecurity on agricultural forest frontier lands, - but not in forests. 18	Landscape governance and resource tenure reforms at farm and community levels can facilitate and incentivise planning for landscape management and enable the integration of adaptation and mitigation strategies. ¹¹
Rangelands	Communal management of rangelands in pastoral systems is a rational and internally sustainable response to climate variability and the need for mobility. Policies favouring individual or small group land-tenure may have negative impacts on both ecosystems and livelihoods. 19,20,21	Many pastoralists in lands at risk from desertification do not have secure land tenure, and erosion of traditional communal rangeland tenure has been identified as a determinant of increasing vulnerability to drought and climate change and as a driver of	Where pastoralists' traditional land use does not have legal recognition, or where pastoralists are unable to exclude others from land use, this presents significant challenges for carbon sequestration initiatives. 27,28	Increasing conflict on rangelands is a possible result of climate change and environmental pressures, but depends on local institutions. ²⁹ Where land use rights for pastoralists are absent or unenforced, demonstrated potential for carbon	Carbon sequestration initiatives on rangelands may require clarification and maintenance of land rights. ^{27,28}

		dryland degradation. ^{22,23,24,25,26}		s equestration may assist advocacy. ²⁸	
Forests	Poor management of state and openaccess forests has been combatted in recent years by a move towards forest decentralisation and community comanagement. 30,31,32,33,34,35 Land tenure systems have complex interactions with deforestation processes. Land tenure security is generally as sociated with less deforestation, regardless of whether the tenure formis private, customary or communal. 33,36,37,38 Historical injustices towards forest dwellers can be ameliorated with appropriate policy, e.g., 2006 Forest Rights Act in India. 39	Land tenure security can lead to improved adaptation outcomes 40, 41,42,43 but land tenure policy for forests that focuses narrowly on cultivation has limited ability to reduce ecological vulnerability or enhance adaptation. Secure rights to land and forest resources can facilitate efforts to stabilise shifting cultivation and promote more sustainable resource use if appropriate technical and market support are available. 44	Land tenure insecurity has been identified as a key driver of deforestation and land degradation leading to loss of sinks and creating sources of GHGs 45,46,47,48,49 (Clover and Eriksen 2009; Damnyag et al. 2012; Finley-Brook 2007; Robins on et al. 2014; Stickler et al. 2017). While land tenure systems interact with land-based mitigation actions in complex ways, 36 forest decentralisation and community comanagement has shown considerable success in slowing forest loss and contributing to carbon mitigation. 30,31,32,33,34,35 Communal tenure systems may lower transaction costs for REDD+ schemes, though with risk of elite capture of payments. 16	Findings on both direction of change in tenure security and extent to which this has been influenced by REDD+ are very diverse. ^m The implications of land-based mitigation (e.g., BECCS) on land tenure systems is currently understudied, but evidence frombiofuels expansion shows negative impacts on local livelihoods and loss of forest sinks where LSLAs override local land tenure. ^{50,51}	Forest tenure policies under climate change need to accommodate and enable evolving and shifting boundaries linked to changing forest livelihoods. 10 REDD+ programmes need to be integrated with national-level forest tenure reform. 18
Poor and informal	Residents of poor and informal urban settlements enjoy varying degrees of	Public land on the outs kirts of urban areas	Urban land use strategies such as tree planting,	Without proper planning, climate hazards can	Climate risks increase the requirements for land use
urban	tenure security from different forms of	can be used to adapt to	establishing public parks,	undermine efforts to	planning and settlement
settlements	tenure. Security will be increased by building on de factorights rather than through abrupt changes in tenure systems. ⁵²	increasing flood risks by protecting natural assets. ⁵³ Secure land titles in hazardous locations may	can save energy usage by moderating urban temperature and protect human settlement from	recognise and strengthen informal tenure rights without proper planning. 55,56	that increases tenure security, with direct involvement of residents, improved use of public
	systems.	make occupants reluctant	numan settlement nom	Pianning.	land, and innovative

		to move and raise the costs of compensation and resettlement. ¹⁷	natural disaster such as flooding or heatwaves. ⁵⁴	collaboration with private and traditional land owners. 56,57
Rivers capes and riparian fringes	Well-defined but spatially flexible community tenure can support regulated and sustainable artisanal capture fisheries and biodiversity. 58,59,60,61,62,63,64	Unequal land rights and absence of land management arrangements in floodplains increases vulnerability and constrains adaptation. 65 Marginalised or landless fisherfolk will be empowered by tenurial rights and associated identity to respond more effectively to ecological changes in rivers capes including riparian zones. 66,67,68,69	Mitigation measures such as protection of riparian forests and grasslands can potentially play a major role, provided rights to land and trees are sufficiently clear. 70,71	Secured but spatially flexible tenure will enable climate change mitigation in riverscapes to be synergised with local livelihoods and ecological security. 67,72

Sources: 1) Binswanger et al. 1995 2) Schlager and Ostrom 1992 3) Toulmin and Quan 2000 4) Bruce and Migot-Adholla 1994 5) Easterly 2008 6) McCall and Dunn 2012 7) Maxwell and Wiebe 1999 8) Holden and Ghebru 2016 9) Corsi et al. 2017 10) Quan et al. 2017 11) Harvey et al. 2014 12) Antwi-Agyei et al. 2015 13) Balehegn, 2015 14) Friis & Nielsen, 2016 15) Scherr et al. 2012 16) Barbier and Tesfaw 2012 17) Mitchell 2010 18) Sunderlin et al. 2018 19) Behnke 1994 20) Lane and Moorehead 1995 21) Davies et al. 2015 22) Morton 2007 23) López-i-Gelats et al. 2016 24) Oba 1994 25) Fraser et al. 2011 26) Dougill et al. 2011 27) Roncoli et al. 2007. 28) Tennigkeit and Wilkes 2008 29) Adano et al. 2012 30) Agrawal, Chhatre, & Hardin, 2008 31) Chhatre & Agrawal, 2009 32 Gabay & Alam, 2017 33) Hollandet al., 2017 34) Larson & Pulhin, 2012 35) Pagdee, Kim, & Daugherty, 2006) 36) Robinson et al. 2014 37) Blackman et al. 2017 38) Nelson et al. 2001; 38) Ramnath 2008 40) Suzuki 2012 41) Balooni et al. 2008 42) Ceddia et al. 2015 43) Pacheco et al. 2012) 44) Garnett et al. 2013 45) Clover & Eriksen, 2009 46) Damnyag, Saastamoinen, Appiah, & Pappinen, 2012 47) Finley-Brook, 2007 48) Robinson, Holland, & Naughton-Treves, 2014 49) Stickler, Huntington, Haflett, Petrova, & Bouvier, 2017 50) Romijn, 2011 51) Aha & Ayitey, 2017 52) Payne 2001 53) Barbedo et al. 2015 54) Zhao et al. 2018 55) Satterthwaite et al. 2018 56) Mitchell et al. 2015 57) Satterthwaite 2007 58) Thomas 1996 59) Welcomme et al. 2010 60) Silvano and Valbo-Jørgensen 2008 61) Biermann et al. 2012 62) Abbott et al. 2007 63) Béné et al. 2011 64) McGrath et al. 1993 65) Barkat et al. 2001 66) FAO 2015 67) Hall et al. 2013 68) Berkes 2001 69) ISO 2017 70) Rocheleau and Edmunds 1997 71) Baird and Dearden 2003 72) Béné et al. 2010.

Total pages: 254

11

12

5

6

9

10

In drylands, weak land tenure security, either for households disadvantaged within a customary tenure system or more widely as such a system is eroded, can be associated with increased vulnerability and decreased adaptive capacity (limited evidence, high agreement). There is medium evidence and medium agreement that land titling and recognition programs, particularly those that authorise and respect indigenous and communal tenure, can lead to improved management of forests, including for carbon storage (Suzuki 2012; Balooni et al. 2008; Ceddia et al. 2015; Pacheco et al. 2012), primarily by providing legally secure mechanisms for exclusion of others (Nelson et al. 2001; Blackman et al. 2017). However, these titling programs are highly context-dependent and there is also evidence that titling can exclude community and common management, leading to more confusion over land rights, not less, where poorly implemented (Broegaard et al. 2017). For all the systems, an important finding is that land policies can provide both security and flexibility in the face of climate change, but through a diversity of forms and approaches (recognition of customary tenure, community mapping, redistribution, decentralisation, co-management, regulation of rental markets, strengthening the negotiating position of the poor) rather than sole focus on freehold title (Quan & Dyer, 2008; K Deininger & Feder, 2009; St. Martin, 2009) (medium evidence, high agreement). Land policy can be climate-proofed and integrated with national policies such as NAPAs (Quan and Dyer 2008). Land administration systems have a vital role in providing land tenure security, especially for the poor, especially when linked to an expanded range of information relevant to mitigation and adaptation (Quan and Dyer 2008; van der Molen and Mitchell 2016). Challenges to such a role include outdated and overlapping national land and forest tenure laws, which often fail to recognise community property rights and corruption in land administration (Monterrosso et al. 2017), as well as lack of political will and the costs of improving land administration programs (Deininger and Feder 2009).

23

24

25

26

27

28

2930

31

32

33

3435

36

37

38 39

40

41 42

1

2

3

4

5

6 7

8

9

10

11 12

13

14 15

16 17

18 19

20

21

22

7.7.6. Institutional dimensions of adaptive governance

Institutional systems that demonstrate the institutional dimensions, or indicators, in Table 7.8 enhance the adaptive capacity of the socio-ecological system to a greater degree than institutional systems that do not demonstrate these dimensions (*high confidence*) (Gupta et al. 2010; Mollenkamp and Kasten 2009). Governance processes and policy instruments supporting these characteristics are context specific (*medium evidence*, *high agreement*) (Biermann 2007; Gunderson and Holling 2001; Hurlbert and Gupta 2017; Bastos Lima et al. 2017a; Gupta et al. 2013a; Mollenkamp and Kasten 2009; Nelson et al. 2010; Olsson et al. 2006; Ostrom 2011; Pahl-Wostl 2009; Verweij et al. 2006; Weick and Sutcliffe 2001).

Consideration of these indicators is important when implementing climate change mitigation instruments. For example, a 'Variety,' redundancy, or duplication of climate mitigation policy instruments is an important consideration for meeting Paris Commitments. Given 58% of EU emissions are outside of the EU Emissions Trading system, implementation of a 'redundant' carbon tax may add co-benefits (Baranzini et al. 2017). Further, a carbon tax phased in over time through a schedule of increases allows for 'Learning.' The tax revenues could be earmarked to finance additional climate change mitigation and or redistributed to achieve the indicator of 'Fair Governance - Equity'. It is recommended that carbon pricing measures be implemented using information sharing and communication devices to enable public acceptance, openness, provide measurement and accountability (Baranzini et al. 2017; Siegmeier et al. 2018).

The impact of flood on a socio-ecoloigical system is reduced with the governance indicator of both leadership and resources (Emerson and Gerlak 2014). 'Leadership' pertains to a broad set of stakeholders that facilitate adaptation (and might include scientists and leaders in NGOs) and those that respond to flood in an open, inclusive, and fair manner identifying the most pressing issues and actions needed. Resources are required to support this leadership and includes upfront financial investment in human capital, technology, and infrastrucuture (Emerson and Gerlak 2014).

Policy instruments advancing the indicator of 'Participation' in community forest management include favourable loans, tax measures, and financial support to catalyse entrepreneurial leadership, and build in rewards for supportive and innovative elites to reduce elite capture and ensure more inclusive participation (Duguma et al. 2018) (see 7.7.4).

Table 7.8 Institutional Dimensions or Indicators of Adaptive Governance

This table represents a summation of characteristics, evaluative criteria, elements, indicators or institutional design principles that advance adaptive governance

Indicators/Inst	Description	References		
itutional				
Dimensions				
Variety	Room for a variety of problem frames reflecting different opinions and problem definitions	(Biermann 2007;		
	Participation. Involving different actors at different levels, sectors, and dimensions	Gunderson and Holling 2001;		
	Availability of a wide range or diversity of policy options to address a particular problem	Hurlbert and Gupta		
	Redundancy or duplication of measures, back-up systems	2017;		
Learning	Trust	Bastos Lima et al.		
_	Single loop learning or ability to improve routines based on past experience Double loop learning or changed underlying assumptions of institutional patterns	2017a; Gupta, J., van der		
	Discussion of doubts (openness to uncertainties, monitoring and evaluation of policy experiences)	Grijp, N., Kuik 2013;		
	Institutional memory (monitoring and evaluation of policy experiences over time)	Mollenkamp and Kasten 2009; Nelson et al. 2010;		
Room for autonomous	Continuous access to information (data institutional memory and early warning systems)			
change	Acting according to plan (especially in relation to disasters)			
	Capacity to improvise (in relation to self-organisation and fostering social capital)	Olsson et al. 2006;		
Leadership	Visionary (Long term and reformist)	Ostrom 2011;		
•	Entrepreneurial which leads by example	- Ostrom 2011,		
	Collaborative	Pahl-Wostl 2009;		
Resources	Authority resources or legitimate forms of power	1 4111 1105(1200),		
	Human resources of expertise, knowledge and labour	Verweij et al. 2006;		
	Financial resources			
Fair	Legitimacy or public support	Weick and Sutcliffe		
governance	Equity in relation to institutional fair rules	2001)		
	Responsiveness to society			
	Accountability in relation to procedures			

7.7.7. Inclusive Governance for Sustainable Development

Many sustainable development efforts fail because of lack of attention to societal issues including inequality, discrimination, social exclusion and marginalisation (see Cross-Chapter Box 11: Gender in this chapter) (Arts 2017a). However, the human rights based approach of the 2030 Agenda and Sustainable Development Goals commits to leaving no one behind (Arts 2017b). Inclusive governance focuses attention in issues of equity and the human rights based approach for development as it includes social, ecological and relational components used for assessing access to, as well as the allocations of rights, responsibilities and risks with respect to social and ecological resources (medium agreement) (Gupta and Pouw 2017).

Governance processes that are inclusive of all people in decision making and management of land, are better able to make decisions addressing trade offs of sustainable development (Gupta et al. 2015) and achieve SDGs focusing on social and ecological inclusiveness (Gupta and Vegelin 2016). Citizen engagement is important in enhancing natural resource service delivery by citizen inclusion in management and governance decisions (see 7.6.5). In governing natural resources, focus is now not only on rights of citizens in relation to natural resources, but also on citizen obligations, responsibilities (Karar and Jacobs-Mata 2016; Chaney and Fevre 2001), feedback and learning processes (Tàbara et al. 2010). In this respect, citizen engagement is also an imperative particularly for analysing and addressing aggregated informal coping strategies of local residents in developing countries, which are important

- drivers of natural resource depletions (but often overlooked in a conventional policy development
- 2 processes in natural resource management) (Ehara et al. 2018).
- 3 Inclusive adaptive governance makes important contributions to the management of risk. Inclusive
- 4 governance concerning risk integrates people's knowledge and values by involving them in decision
- 5 making processes where they are able to contribute their respective knowledge and values to make
- 6 effective, efficient, fair, and morally acceptable decisions (Renn and Schweizer 2009). Representation
- 7 in decision making would include major actors government, economic sectors, the scientific
- 8 community and representatives of civil society (Renn and Schweizer 2009). Inclusive governance
- 9 focuses attention on the well being and meaningful participation in decision making of the poorest (in
- income), vulnerable (in terms of age, gender, and location), and the most marginalised and is inclusive
- of all knowledges (Gupta et al. 2015).

13

20

21

22

23

2425

26

27

28

29

30

31

32

33

34

35

36

37

38 39

40 41

42 43

44

45

7.8. Key uncertainties and knowledge gaps

- 14 Uncertainties in land, society and climate change processes are outlined in 7.3 and Chapter 1. This
- 15 chapter has reviewed literature on risks arising from GHG Fluxes, climate change, land degradation,
- desertification and food security, policy instruments responding to these risks, as well as decision
- making and adaptive climate and land governance, in the face of uncertainty.
- 18 More research is required to understand the complex interconnections of land, climate, water, society,
- 19 ecosystem services and food, including:
 - New models that allow incorporation of considerations of justice, inequality and human agency in socio-environmental systems;
 - Understanding how policy instruments and response options interact and augment or reduce risks in relation to acute shocks and slow-onset climate events;
 - Understanding how response options, policy, and instrument portfolios can reduce or augment
 the cascading impacts of land, climate and food security and ecosystem service interactions
 through different domains such as health, livelihoods, and infrastructure, especially in relation
 to non-linear and tipping-point changes in natural and human systems.
 - Consideration of trade-offs and synergies in climate, land, water, ecosystem services and food policies;
 - The impacts of increasing use of land due to climate mitigation measures such as BECCS, carbon centric afforestation/REDD+ and their impacts on human conflict, livelihoods and displacement;
 - Understanding how different land tenure systems, both formal and informal, and the land
 policies and administration systems that support them, can constrain or facilitate climate
 adaptation and mitigation: and on how forms of climate action can enhance or undermine land
 tenure security and land justice.
 - Expanding understanding of barriers to implementation of land-based climate policies at all levels from the local to the global, including methods for monitoring and documenting corruption, misappropriation and elite capture in climate action;
 - Identifying characteristics and attributes signalling impending socio-ecological tipping points and collapse;
 - Understanding the full cost of climate change in the context of disagreement on accounting for climate change interactions and their impact on society, as well as issues of valuation, and attribution uncertainties across generations;
 - New models and Earth observation to understand complex interactions described in this section.

5

6

7

8 9

10

11 12

13

1

• The impacts, monitoring, effectiveness, and appropriate seclection of certification and standards for sustainability (see 7.5.6.3) (ISEAL Alliance; Stattman et al. 2018) and the effectiveness of its implementation through the landscape governance approach (Pacheco et al. 2016) (see 7.7.3)...

Actions to mitigate climate change are rarely evaluated in relation to impact on adaptation, SDGs, and trade-offs with food security. For instance, there is a gap in knowledge in the optimal carbon pricing or emission trading scheme together with monitoring, reporting and verification system for agricultural emissions that will advance GHG reductions, food security, and sustainable land management. Better understanding is needed of the triggers and leveraging actions that build sustainable development and sustainable land management, as well as the effective organisation of the science and society interaction jointly shaping of policies in the future. What societal interaction in the future will form inclusive and equitable governance processes and achieve inclusive just governance institutions including. Land tenure?

As there is a significant gap in NDCs and achieving commitments to keep global warming well below 2°C (7.5.4.1), governments might consider evaluating national, regional, and local gaps in knowledge surrounding response options, policy instruments portfolios, and sustainable land management supporting the achievement of NDCs in the face of land and climate change.

18

19

20

21

22

23

24

25

26

27

28

29

30

31

32

33

34

35

36

3738

39

Frequently Asked Questions

FAQ 7.1 How can indigenous knowledge and local knowledge inform land-based mitigation and adaptation options?

Indigenous knowledge (IK) refers to the understandings, skills and philosophies developed by societies with long histories of interaction with their natural surroundings. Local knowledge (LK) refers to the understandings and skills developed by individuals and populations, specific to the place where they live. These forms of knowledge are often highly context-specific and embedded in local institutions, providing biological and ecosystem knowledge with landscape information. This means they can contribute to effective land management, predictions of natural disasters and identification of longerterm climate changes, for example, and IK can be particularly useful where formal data collection on environmental conditions may be sparse. IK and LK are often dynamic, with knowledge holders often experimenting with mixes of local and scientific approaches. Water management, soil fertility practices, grazing systems, restoration and sustainable harvesting of forests, and ecosystem based-adaptation are many of the land management practices often informed by IK and LK. LK can also be used as an entry point for climate adaptation by balancing past experiences with new ways to cope. To be effective, initiatives need to take into account the differences in power between the holders of different types of knowledge. For example, including indigenous and/or local people in programmes related to environmental conservation, formal education, land management planning and security tenure rights is key to facilitate climate change adaptation. Formal education is necessary to enhance adaptive capacity of IK and LK since some researchers have suggested these knowledge systems may become less relevant in certain areas where the rate of environmental change is rapid and the transmission of IK and LK between generations is becoming weaker.

40 41

42

4344

45

FAQ 7.2 What are the main barriers to and opportunities for land-based responses to climate change?

Land-based responses to climate change can be mitigation (e.g., renewable energy, vegetation or crops for biofuels, afforestation) or adaptation (e.g., change in cropping pattern, less water intensive crops in

response to moisture stress), or adaptation with mitigation co-benefits (e.g., dietary shifts, new uses for invasive tree-species, siting solar farms on highly degraded land). Productive land is an increasingly scarce resource under climate change. In the absence of adequate deep mitigation in the less land intensive energy sector, competition for land and water for mitigation and for other sectors such as food security, ecosystem services and biodiversity conservation could become a source of conflict and a barrier to land-based responses.

Barriers to land-based mitigation include opposition due to real and perceived trade-offs between land for mitigation and food security and ecosystem services. These can arise due to absence of or uncertain land and water rights. Significant upscaling of mitigation requires dedicated (normally land-based) sources in addition to use of wastes and residues. This requires high land use intensity compared to other mitigation options that in turn place greater demands on governance. A key governance mechanism that has emerged in response to such concerns, especially during the past decade are standards and certification systems that include food security and land and water rights in addition to general criteria or indicators related to sustainable use of land and biomass with an emphasis on participatory approaches. Other governance responses include linking land based mitigation (e.g., forestry) to secure tenure and support for local livelihoods. A barrier to land-based mitigation is our choice of development pathway. Our window of opportunity/ whether or not we face barriers or opportunities to land based mitigation depends on socio-economic decisions or pathways. If we have high population growth and resource intensive consumption (i.e., SSP3) we will have more barriers. High population and low land use regulation results in less available space for land based mitigation. But if we have the opposite trends (SSP1) we can have more opportunities.

Other barriers can arise when in the short term adaptation to a climate stress (eg increased dependence on ground-water during droughts) can become unsustainable in the longer term and become a maladaptation. Policies and approaches that lead to land management that synergises multiple ecosystem services and reduce trade-offs could find greater acceptance and enjoy more success.

Opportunities to obtain benefits or synergies from land-based mitigation and adaptation arise especially from their relation to the land availability and the demand for such measures in rural areas that may otherwise lack incentives for investment in infrastructure, livelihoods and institutional capacity. After decades of urbanisation around the world facilitated by significant investment in urban infrastructure and centralised energy and agricultural systems, rural areas have been somewhat neglected even as farmers in these areas provide critical food and materials needed for urban areas. As land and biomass becomes more valuable, there will be benefits for farmers, forest owners and associated service providers as they diversify away from feed and feed into economic activities supporting bioenergy, value-added products, preservation of biodiversity and carbon sequestration (storage).

A related opportunity for benefits is the potentially positive transformation in rural and peri-urban landscapes that could be facilitated by investments that prioritise more effective management of ecosystem services and conservation of water, energy, nutrients and other resources that have been priced too low in relation to their environmental or ecological value. Multifunctional landscapes supplying food, feed, fiber and fuel to both local and urban communities in combination with reduced waste and healthier diets could restore the role of rural producers as stewards of resources rather than providing food at the lowest possible price. Some of these landscape transformations will function as both mitigation and adaptation responses by increasing resilience even as they provide value-added biobased products.

Governments can introduce a variety of regulations and economic instruments (taxes, incentives) to encourage citizens, communities and societies to adopt sustainable land management practices with with further benefits in addition to mitigation. Windows of opportunity for redesigning and implementing mitigation and adaptation can arise in the aftermath of a major disaster or extreme climate

event. They can also arise when collective action and citizen science motivate voluntary shifts in lifestyles supported by supportive top-down policies.

3

5

References

- Aalto, J., M. Kämäräinen, M. Shodmonov, N. Rajabov, and A. Venäläinen, 2017: Features of Tajikistan's past and future climate. *Int. J. Climatol.*, **37**, 4949–4961, doi:10.1002/joc.5135.
- Abatzoglou, J. T., and A. P. Williams, 2016: Impact of anthropogenic climate change on wildfire across western US forests. *Proc. Natl. Acad. Sci.*, doi:10.1073/pnas.1607171113.
- ______, and R. Barbero, 2019a: Global Emergence of Anthropogenic Climate Change in Fire
 Weather Indices. *Geophys. Res. Lett.*, 46, 326–336, doi:10.1029/2018GL080959.
 http://doi.wiley.com/10.1029/2018GL080959 (Accessed April 14, 2019).
- ——, and ——, 2019b: Global Emergence of Anthropogenic Climate Change in Fire Weather Indices. *Geophys. Res. Lett.*, **46**, 326–336, doi:10.1029/2018GL080959.
- Abbasi, T., and S. A. Abbasi, 2011: Small hydro and the environmental implications of its extensive utilization. *Renew. Sustain. energy Rev.*, **15**, 2134–2143.
- Abbott, J., L. M. Campbell, C. J. Hay, T. F. Naesje, A. Ndumba, and J. Purvis, 2007: Rivers as resources, rivers as borders: community and transboundary management of fisheries in the Upper Zambezi River floodplains. *Can. Geogr. / Le Géographe Can.*, **51**, 280–302, doi:10.1111/j.1541-0064.2007.00179.x. http://doi.wiley.com/10.1111/j.1541-0064.2007.00179.x (Accessed November 4, 2018).
- Abi-Samra, N. C., and W. P. Malcolm, 2011: Extreme weather effects on power systems. *IEEE Power and Energy Society General Meeting*.
- Abid, M., U. A. Schneider, and J. Scheffran, 2016: Adaptation to climate change and its impacts on food productivity and crop income: Perspectives of farmers in rural Pakistan. *J. Rural Stud.*, doi:10.1016/j.jrurstud.2016.08.005.
- Achat, D. L., M. Fortin, G. Landmann, B. Ringeval, and L. Augusto, 2015a: Forest soil carbon is threatened by intensive biomass harvesting. *Sci. Rep.*, **5**, 15991, doi:10.1038/srep15991. http://www.nature.com/articles/srep15991 (Accessed April 14, 2019).
- 30 —, —, —, and —, 2015b: Forest soil carbon is threatened by intensive biomass harvesting. *Sci. Rep.*, **5**, 15991, doi:10.1038/srep15991.
- Adam, C., F. Taillandier, E. Delay, O. Plattard, and M. Toumi, 2016: SPRITE Participatory Simulation for Raising Awareness About Coastal Flood Risk on the Oleron Island. Springer, Cham, 33–46 http://link.springer.com/10.1007/978-3-319-47093-1_4 (Accessed December 12, 2017).
- Adano, W., and F. Daudi, 2012: Link between Climate change, Conflict and Governance in Africa. *Inst.* Secur. Stud., 234.
- Adano, W. R., T. Dietz, K. Witsenburg, and F. Zaal, 2012: Climate change, violent conflict and local institutions in Kenya's drylands. *J. Peace Res.*, **49**, 65–80, doi:10.1177/0022343311427344. http://journals.sagepub.com/doi/10.1177/0022343311427344 (Accessed November 3, 2018).
- Adaptation Sub-committee, 2013: Managing the land in a changing climate Chapter 5: Regulating services coastal habitats. 92–107.
- Adaptation to Climate Change Team, 2013: Summary for Decision Makers. Climate Change Adaptation and Canada's Crop and Food Supply. B.C. Canada, http://act-adapt.org/wp-content/uploads/2013/07/07-13-CFS-Summary-WEB.pdf (Accessed October 3, 2018).

- Adger, W. N., T. Quinn, I. Lorenzoni, C. Murphy, and J. Sweeney, 2013: Changing social contracts in climate-change adaptation. *Nat. Clim. Chang.*, doi:10.1038/nclimate1751.
- Admin, 2017: Follow India's lead: increase waterway freight, reduce emissions and accidents. *Political Concern*, October https://politicalcleanup.wordpress.com/2017/10/23/follow-indias-lead-waterway-freight-reducing-emissions-and-accidents/.
- Adnan, S., 2013: Land grabs and primitive accumulation in deltaic Bangladesh: Interactions between neoliberal globalization, state interventions, power relations and peasant resistance. *J. Peasant Stud.*, **40**, 87–128, doi:10.1080/03066150.2012.753058.
- Adu, M., D. Yawson, F. Armah, E. Abano, and R. Quansah, 2018: Systematic review of the effects of agricultural interventions on food security in northern Ghana. *PLoS One*, **13**, https://doi.org/10.1371/journal.pone.0203605.
- Aeschbach-Hertig, W., and T. Gleeson, 2012: Regional strategies for the accelerating global problem of groundwater depletion. *Nat. Geosci.*, **5**, 853.
- Agarwal, B., 2010: Gender and green governance: The political economy of women's presence within

 and beyond community forestry. Oxford University Press., Oxford;

 http://www.oxfordscholarship.com/view/10.1093/acprof:oso/9780199569687.001.0001/acprof9780199569687.
- Agarwal, B., 2018a: Gender equality, food security and the sustainable development goals. *Curr. Opin. Environ.*Sustain.,

 34, 26–32, doi:10.1016/j.cosust.2018.07.002.

 https://linkinghub.elsevier.com/retrieve/pii/S1877343517302415 (Accessed April 2, 2019).
- 21 —, 2018b: Gender equality, food security and the sustainable development goals. *Curr. Opin. Environ. Sustain.*, **34**, 26–32, doi:10.1016/j.cosust.2018.07.002.
- Aggarwal, A., 2011: Implementation of Forest Rights Act, changing forest landscape, and "politics of REDD+" in India. *J. Resour. Energy Dev.*, **8**, 131–148.
- Agrawal, A., A. Chhatre, and R. Hardin, 2008: Changing governance of the world's forests. *Science* (80-.)., **320**, 1460–1462.
- Agriculture Technical Advisory Group, 2009: Point of obligation designs and allocation methodologies for agriculture and the New Zealand Emissions Trading Scheme. Wellington, https://www.parliament.nz/resource/0000077853.
- Aguilar-Støen, M., 2017: Better Safe than Sorry? Indigenous Peoples, Carbon Cowboys and the Governance of REDD in the Amazon. *Forum Dev. Stud.*, **44**, 91–108, doi:10.1080/08039410.2016.1276098.
- 33 https://www.tandfonline.com/doi/full/10.1080/08039410.2016.1276098 (Accessed October 15, 2018).
- Aha, B., and J. Z. Ayitey, 2017: Biofuels and the hazards of land grabbing: Tenure (in)security and indigenous farmers' investment decisions in Ghana. *Land use policy*, **60**, 48–59, doi:10.1016/J.LANDUSEPOL.2016.10.012.
- https://www.sciencedirect.com/science/article/pii/S0264837715302180 (Accessed April 9 2019).
- 40 Akhtar-Schuster, M., L. C. Stringer, A. Erlewein, G. Metternicht, S. Minelli, U. Safriel, and S. Sommer, 41 2017: Unpacking the concept of land degradation neutrality and addressing its operation through 42 the Rio Conventions. *J. Environ. Manage.*, doi:10.1016/j.jenvman.2016.09.044.
- Alam, K., 2015: Farmers' adaptation to water scarcity in drought-prone environments: A case study of Rajshahi District, Bangladesh. *Agric. Water Manag.*, doi:10.1016/j.agwat.2014.10.011.
- 45 Albers, R. A. W., and Coauthors, 2015: Overview of challenges and achievements in the climate adaptation of cities and in the Climate Proof Cities program. *Building and Environment*.
- 47 Albert, C., J. Hauck, N. Buhr, and C. von Haaren, 2014: What ecosystem services information do users

- want? Investigating interests and requirements among landscape and regional planners in Germany. *Landsc. Ecol.*, **29**, 1301–1313, doi:10.1007/s10980-014-9990-5.
- Albrecht, T. R., A. Crootof, and C. A. Scott, 2018: The water-energy-food nexus: A comprehensive review of nexus-specific methods. *Environ. Res. Lett.*, doi:10.1088/1748-9326/aaa9c6.
- 5 Aldy, J. ., A. . Krupnick, R. . Newell, I. . Parry, and W. A. Pizer, 2010: Designing climate mitigation policy. *J. Econ. Lit.*, **48**, 903–934.
- 7 Aldy, J. E., and R. N. Stavins, 2012: The Promise and Problems of Pricing Carbon. *J. Environ. Dev.*, 8 **21**, 152–180, doi:10.1177/1070496512442508. http://journals.sagepub.com/doi/10.1177/1070496512442508 (Accessed February 25, 2019).
- Alexander, C., and Coauthors, 2011a: Linking Indigenous and Scientific Knowledge of Climate Change. *Bioscience*, **61**, 477–484, doi:10.1525/bio.2011.61.6.10. https://academic.oup.com/bioscience/article-lookup/doi/10.1525/bio.2011.61.6.10 (Accessed May 27, 2018).
- —, and Coauthors, 2011b: Linking Indigenous and Scientific Knowledge of Climate Change.

 Bioscience, 61, 477–484, doi:10.1525/bio.2011.61.6.10. https://academic.oup.com/bioscience/article-lookup/doi/10.1525/bio.2011.61.6.10 (Accessed January 2, 2018).
- Alexander, K. A., and Coauthors, 2015a: What Factors Might Have Led to the Emergence of Ebola in West Africa? *PLoS Negl. Trop. Dis.*, **9**, doi:10.1371/journal.pntd.0003652.
- Alexander, P., M. D. A. Rounsevell, C. Dislich, J. R. Dodson, K. Engström, and D. Moran, 2015b:
 Drivers for global agricultural land use change: The nexus of diet, population, yield and bioenergy.

 Glob. Environ. Chang., doi:10.1016/j.gloenvcha.2015.08.011.
- Alimi, T. O., D. O. Fuller, W. A. Qualls, S. V. Herrera, M. Arevalo-Herrera, M. L. Quinones, M. V. G. Lacerda, and J. C. Beier, 2015: Predicting potential ranges of primary malaria vectors and malaria in northern South America based on projected changes in climate, land cover and human population. *Parasit. Vectors*, **8**, 431, doi:10.1186/s13071-015-1033-9. http://www.parasitesandvectors.com/content/8/1/431 (Accessed December 29, 2017).
- Alkire, S., R. Meinzen-Dick, A. Peterman, A. Quisumbing, G. Seymour, and A. Vaz, 2013a: The Women's Empowerment in Agriculture Index. *World Dev.*, **52**, 71–91, doi:10.1016/j.worlddev.2013.06.007. http://dx.doi.org/10.1016/j.worlddev.2013.06.007 (Accessed April 2, 2019).
- 32 —, —, —, —, and —, 2013b: The Women's Empowerment in Agriculture Index. 33 *World Dev.*, **52**, 71–91, doi:10.1016/j.worlddev.2013.06.007.
- Allan, T., M. Keulertz, and E. Woertz, 2015: The water–food–energy nexus: an introduction to nexus concepts and some conceptual and operational problems. *International Journal of Water Resources Development*.
- Allen, C. D., and Coauthors, 2010: A global overview of drought and heat-induced tree mortality reveals emerging climate change risks for forests. *For. Ecol. Manage.*, **259**, 660–684, doi:10.1016/j.foreco.2009.09.001. https://hal.archives-ouvertes.fr/hal-00457602/document (Accessed May 17, 2018).
- 41 Allen, C. R., J. J. Fontaine, K. L. Pope, and A. S. Garmestani, 2011: Adaptive management for a turbulent future. *J. Environ. Manage.*, **92**, 1339–1345, doi:10.1016/j.jenvman.2010.11.019.
- 43 Allen, M. R., J. S. Fuglestvedt, K. P. Shine, A. Reisinger, R. T. Pierrehumbert, and P. M. Forster, 2016: 44 New use of global warming potentials to compare cumulative and short-lived climate pollutants. 45 *Nat. Clim. Chang.*, **6**, 773. http://dx.doi.org/10.1038/nclimate2998.
- Allison, E. H., and Coauthors, 2009: Vulnerability of national economies to the impacts of climate change on fisheries. *Fish Fish.*, **10**, 173–196.

- 1 Allwood, J. M., V. Bosetti, N. K. Dubash, L. Gómez-Echeverri, and C. von Stechow, 2014: Glossary.
- 2 Climate Change 2014: Mitigation of Climate Change. Contribution of Working Group III to the
- 3 Fifth Assessment Report of the Intergovernmental Panel on Climate Change, O. Edenhofer et al.,
- 4 Eds.. Cambridge University Press. Cambridge New vork
- https://www.ipcc.ch/pdf/assessment-report/ar5/wg3/ipcc wg3 ar5 annex-i.pdf 5 (Accessed
- 6 September 19, 2018).
- 7 Alrø, H. F., H. Moller, J. Læssøe, and E. Noe, 2016: Opportunities and challenges for multicriteria assessment of food system sustainability. Ecol. Soc., 21, 38, doi:10.5751/ES-08394-210138. 8
- 9 https://www.ecologyandsociety.org/vol21/iss1/art38/.
- Alston, J. M., and P. G. Pardey, 2014: Agriculture in the Global Economy. J. Econ. Perspect. 10 doi:10.1257/jep.28.1.121. 11
- 12 Alston, M., 2006: The gendered impact of drought, Rural Gender Relations: Issues And Case Studies. 13 B.B. Bock and S. Shortall, Eds., Cambridge, Oxfordshire, UK, 165–180.
- 14 Alston, M., 2014: Gender mainstreaming and climate change. doi:10.1016/j.wsif.2013.01.016. 15 http://dx.doi.org/10.1016/j.wsif.2013.01.016 (Accessed April 2, 2019).
- -, J. Clarke, K. Whittenbury, M. Alston, J. Clarke, and K. Whittenbury, 2018a: Contemporary 16 17 Feminist Analysis of Australian Farm Women in the Context of Climate Changes. Soc. Sci., 7, 16, 18 doi:10.3390/socsci7020016. http://www.mdpi.com/2076-0760/7/2/16 (Accessed April 2, 2019).
- 19 —, —, and —, 2018b: Contemporary Feminist Analysis of Australian Farm 20 Women in the Context of Climate Changes. Soc. Sci., 7, 16, doi:10.3390/socsci7020016.
- Altieri, M. A., and C. I. Nicholls, 2017: The adaptation and mitigation potential of traditional agriculture 21 22 in a changing climate. Clim. Change, doi:10.1007/s10584-013-0909-y.
- 23 Altieri, M. A., C. I. Nicholls, A. Henao, and M. A. Lana, 2015: Agroecology and the design of climate change-resilient farming systems. Agron. Sustain. Dev., 35, 869–890. 24
- 25 Alvarez, G., M. Elfving, and C. Andrade, 2016: REDD+ governance and indigenous peoples in Latin 26 America: the case of Suru Carbon Project in the Brazilian Amazon Forest. Lat. Am. J. Manag. 27 Sustain. doi:10.1504/LAJMSD.2016.083705. Dev.. 3. 133, http://www.inderscience.com/link.php?id=83705 (Accessed March 9, 2019). 28
- 29 Alverson, K., and Z. Zommers, eds., 2018: Resilience The Science of Adaptation to Climate Change. 30 ELSEVIER SCIENCE BV, 360 pp.
- 31 Ammann, W. J., 2013: Disaster risk reduction. Encyclopedia of Earth Sciences Series.
- 32 van Andel, T., and L. G. Carvalheiro, 2013: Why urban citizens in developing countries use traditional 33 medicines: the case of suriname. Evid. Based. Complement. Alternat. Med., 2013, 687197,
- doi:10.1155/2013/687197. http://www.hindawi.com/journals/ecam/2013/687197/ (Accessed 34
- 35 April 9, 2019).
- 36 Andela, N., and Coauthors, 2017: A human-driven decline in global burned area. Science, 356, 1356-
- 37 1362, doi:10.1126/science.aal4108. http://www.ncbi.nlm.nih.gov/pubmed/28663495 (Accessed 38
- April 14, 2019).
- 39 Anderegg, W. R. L., J. M. Kane, and L. D. L. Anderegg, 2013: Consequences of widespread tree mortality triggered by drought and temperature stress. Nat. Clim. Chang., 3, 30-36, 40
- 41 doi:10.1038/nclimate1635. http://www.nature.com/articles/nclimate1635 (Accessed May 23,
- 42 2018).
- Anderson, C. M., C. B. Field, and K. J. Mach, 2017: Forest offsets partner climate-change mitigation 43 44 with conservation. Front. Ecol. Environ., 15, 359–365, doi:10.1002/fee.1515.
- 45 Anderson, E. P., M. C. Freeman, and C. M. Pringle, 2006: Ecological consequences of hydropower
- development in Central America: impacts of small dams and water diversion on neotropical stream 46
- fish assemblages. River Res. Appl., 22, 397–411. 47

- 1 Anderson, J. E., 2010: *Public policymaking: An Introduction*. Cengage Learning, Hampshire,.
- Anderson, K., and G. Peters, 2016: The trouble with negative emissions. *Science* (80-.)., **354**, 182–183, doi:10.1126/science.aah4567. http://www.sciencemag.org/cgi/doi/10.1126/science.aah4567 (Accessed December 8, 2017).
- Anderson, S., J. Morton, and C. Toulmin, 2010: Climate Change for Agrarian Societies in Drylands: Implications and future pathways. *Social Dimensions of Climate Change: Equity and vulnerability in a warming world*, R. Mearns and A. Norton, Eds., The World Bank, Washington, DC, 199–230.
- Andersson, E., and S. Gabrielsson, 2012: "Because of poverty, we had to come together": Collective action for improved food security in rural Kenya and Uganda. *Int. J. Agric. Sustain.*, **10**, 245–262, doi:10.1080/14735903.2012.666029.
- Anenberg, S. C., L. W. Horowitz, D. Q. Tong, and J. J. West, 2010: An estimate of the global burden of anthropogenic ozone and fine particulate matter on premature human mortality using atmospheric modeling. *Environ. Health Perspect.*, doi:10.1289/ehp.0901220.
- Angelsen, A., C. Martius, A. E. Duchelle, A. M. Larson, T. Thuy, and S. Wunder, 2018a: Conclusions Lessons for the path to a transformational REDD+ Chapter 16. *Transforming REDD+: Lessons* and new directions, A. Angelsen, C. Martius, V. De Sy, A. Duchelle, A. Larson, and T. Pham, Eds., CIFOR, Bogor, Indonesia, 203–214 https://www.cifor.org/library/7045 (Accessed March 9, 2019).
- 20 —, —, —, —, and —, 2018b: Conclusions Lessons for the path to a transformational 21 REDD+ Chapter 16. *Transforming REDD+: Lessons and new directions*, A. Angelsen, C. 22 Martius, V. De Sy, A. Duchelle, A. Larson, and T. Pham, Eds., CIFOR, Bogor, Indonesia, 203– 214.
- Anguelovski, I., L. Shi, E. Chu, D. Gallagher, K. Goh, Z. Lamb, K. Reeve, and H. Teicher, 2016a:
 Equity Impacts of Urban Land Use Planning for Climate Adaptation. *J. Plan. Educ. Res.*, 36, 333–348,
 http://journals.sagepub.com/doi/10.1177/0739456X16645166 (Accessed February 25, 2019).
- 28 —, —, —, —, —, and —, 2016b: Equity Impacts of Urban Land Use 29 Planning for Climate Adaptation: Critical Perspectives from the Global North and South. *J. Plan.* 30 *Educ. Res.*, doi:10.1177/0739456X16645166.
- Ansar, A., B. L. Caldecott, and J. Tilbury, 2013: Stranded assets and the fossil fuel divestment campaign: what does divestment mean for the valuation of fossil fuel assets?
- Anthoff, D., R. S. J. Tol, and G. Yohe, 2010: Discounting for Climate Change.
- Antwi-Agyei, P., A. J. Dougill, and L. C. Stringer, 2015: Impacts of land tenure arrangements on the adaptive capacity of marginalized groups: The case of Ghana's Ejura Sekyedumase and Bongo districts. *Land use policy*, **49**, 203–212, doi:10.1016/j.landusepol.2015.08.007.
- 37 AR5, 2014: Glossary. 1757-1776 pp.
- 38 Aragão, L. E. O. C., 2012: Environmental science: The rainforest's water pump. *Nature*, **489**, 217.
- 39 Arakelyan, I., D. Moran, and A. Wreford, 2017: *Climate smart agriculture: A critical review*. F. Nunan, 40 Ed. Rout,.
- 41 Araujo Enciso, S. R., T. Fellmann, I. Pérez Dominguez, and F. Santini, 2016: Abolishing biofuel 42 policies: Possible impacts on agricultural price levels, price variability and global food security. 43 Food Policy, 61, 9–26, doi:10.1016/J.FOODPOL.2016.01.007. https://www-sciencedirect-44 com.ezp.sub.su.se/science/article/pii/S0306919216000166 (Accessed May 23, 2018).
- 45 Archer, D., F. Almansi, M. DiGregorio, D. Roberts, D. Sharma, and D. Syam, 2014: Moving towards 46 inclusive urban adaptation: approaches to integrating community-based adaptation to climate 47 change at city and national scale. *Clim. Dev.*, doi:10.1080/17565529.2014.918868.

- 1 Argyris, C., 1999: On organizational learning. 1-4 pp.
- Armeni, C., 2016: Participation in environmental decision-making: Reflecting on planning and community benefits for major wind farms. *J. Environ. Law*, **28**, 415–441, doi:10.1093/jel/eqw021.
- 4 Arnáez, J., N. Lana-Renault, T. Lasanta, P. Ruiz-Flaño, and J. Castroviejo, 2015: Effects of farming terraces on hydrological and geomorphological processes. A review. *CATENA*, **128**, 122–134,
- 6 doi:10.1016/J.CATENA.2015.01.021.
- https://www.sciencedirect.com/science/article/pii/S0341816215000351 (Accessed April 8 2019).
- Arnell, N. W., and B. Lloyd-Hughes, 2014: The global-scale impacts of climate change on water resources and flooding under new climate and socio-economic scenarios. *Clim. Change*, **122**, 127–140, doi:10.1007/s10584-013-0948-4. http://link.springer.com/10.1007/s10584-013-0948-4 (Accessed April 11, 2019).
- Arora-Jonsson, S., 2011: Virtue and vulnerability: Discourses on women, gender and climate change.

 Glob. Environ. Chang., 21, 744–751, doi:10.1016/j.gloenvcha.2011.01.005.

 http://www.montana.edu/empowering-women-in-ag/documents/articles-and-news/Virtue and vulnerability_ Discourses on women_gender_and_climate change.pdf (Accessed April 2, 2019).
- ----, 2014: Forty years of gender research and environmental policy: Where do we stand? *Womens*.

 Stud. Int. Forum, 47, 295–308, doi:10.1016/J.WSIF.2014.02.009.

 https://www.sciencedirect.com/science/article/abs/pii/S0277539514000326 (Accessed April 2, 2019).
- Arrow, K. J., and Coauthors, 2014: Should governments use a declining discount rate in project analysis? *Rev. Environ. Econ. Policy*, doi:10.1093/reep/reu008.
- Arts, K., 2017a: Inclusive sustainable development: a human rights perspective. *Curr. Opin. Environ. Sustain.*, doi:10.1016/j.cosust.2017.02.001.
- Arts, K., 2017b: Inclusive sustainable development: a human rights perspective. *Curr. Opin. Environ. Sustain.*, doi:10.1016/j.cosust.2017.02.001.
- 27 Ashcroft, M., R. Austin, K. Barnes, D. MacDonald, S. Makin, S. Morgan, R. Taylor, and P. Scolley, 28 2016: Expert judgement. *Br. Actuar. J.*, **21**, 314–363, doi:10.1017/S1357321715000239.
- Ashkenazy, A., T. Calvão Chebach, K. Knickel, S. Peter, B. Horowitz, and R. Offenbach, 2017:
 Operationalising resilience in farms and rural regions Findings from fourteen case studies. *J. Rural Stud.*, doi:10.1016/J.JRURSTUD.2017.07.008. https://www-sciencedirect-com.ezp.sub.su.se/science/article/pii/S0743016716307161 (Accessed December 30, 2017).
- Ashoori, N., D. A. Dzombak, and M. J. Small, 2015: Sustainability Review of Water-Supply Options in the Los Angeles Region. *J. Water Resour. Plan. Manag.*, doi:10.1061/(ASCE)WR.1943-5452.0000541.
- Astrup, R., R. M. Bright, P. Y. Bernier, H. Genet, and D. A. Lutz, 2018: A sensible climate solution for the boreal forest. *Nat. Clim. Chang.*,
- Atkinson, G., B. Groom, N. Hanley, and S. Mourato, 2018: Environmental Valuation and Benefit-Cost Analysis in U.K. Policy. *J. Benefit-Cost Anal.*, **9**, 1–23, doi:10.1017/bca.2018.6.
- 40 Auclair, L., P. Baudot, D. Genin, B. Romagny, and R. Simenel, 2011: Patrimony for Resilience: 41 Evidence from the Forest Agdal in the Moroccan High Atlas Mountains. *Ecol. Soc.*, **16**, art24, 42 doi:10.5751/ES-04429-160424. http://www.ecologyandsociety.org/vol16/iss4/art24/ (Accessed 43 April 8, 2019).
- 44 Awal, M. A., 2013: Social Safety Net, Disaster Risk Management and Climate Change Adaptation: 45 Examining Their Integration Potential in Bangladesh. *Int. J. Sociol. Study*, **1**, 62–72.
- Ayamga, E. A., F. Kemausuor, and A. Addo, 2015a: Technical analysis of crop residue biomass energy in an agricultural region of Ghana. *Resour. Conserv. Recycl.*, **96**, 51–60,

- doi:10.1016/j.resconrec.2015.01.007. https://www-sciencedirect-com.ezp.sub.su.se/science/article/pii/S0921344915000087 (Accessed April 14, 2019).
- 3 —, —, and —, 2015b: Technical analysis of crop residue biomass energy in an agricultural region of Ghana. *Resour. Conserv. Recycl.*, **96**, 51–60, doi:10.1016/j.resconrec.2015.01.007.
- Ayanlade, A., M. Radeny, and J. Morton, 2017: Comparing smallholder farmers' perception of climate change with meteorological data: A case study from southwestern Nigeria. *Weather Clim. Extrem.*, **15**, 24–33.
- Ayeb-Karlsson, S., K. van der Geest, I. Ahmed, S. Huq, and K. Warner, 2016: A people-centred perspective on climate change, environmental stress, and livelihood resilience in Bangladesh. *Sustain. Sci.*, doi:10.1007/s11625-016-0379-z.
- Bacon, C. M., W. A. Sundstrom, M. E. Flores Gómez, V. Ernesto Méndez, R. Santos, B. Goldoftas, and I. Dougherty, 2014: Explaining the "hungry farmer paradox": Smallholders and fair trade cooperatives navigate seasonality and change in Nicaragua's corn and coffee markets. *Glob. Environ. Chang.*, doi:10.1016/j.gloenvcha.2014.02.005.
- Badola, R., S. C. Barthwal, and S. A. Hussain, 2013: Payment for ecosystem services for balancing conservation and development in the rangelands of the Indian Himalayan region. *High-Altitude Rangelands their Interfaces Hindu Kush Himalayas*, 175.
- Bailey, R., 2013: The "Food Versus Fuel" Nexus. *The Handbook of Global Energy Policy*.
- Bailis, R., R. Drigo, A. Ghilardi, and O. Masera, 2015: The carbon footprint of traditional woodfuels.

 Nat. Clim. Chang., 5, 266–272, doi:10.1038/nclimate2491. http://rembio.org.mx/wp-content/uploads/2014/10/Bailis-et-al-2015-The-Carbon-Footprint-of-Traditional-Biofuels.pdf
 (Accessed May 18, 2018).
- Bailis, R., Y. Wang, R. Drigo, A. Ghilardi, and O. Masera, 2017a: Getting the numbers right: revisiting woodfuel sustainability in the developing world. *Environ. Res. Lett.*, **12**, 115002, doi:10.1088/1748-9326/aa83ed. http://stacks.iop.org/1748-9326/12/i=11/a=115002?key=crossref.55eef9f4eb061ce451b1c15af1f1f805 (Accessed April 2, 2019).
- 28 ——, ——, and ——, 2017b: Getting the numbers right: revisiting woodfuel sustainability 29 in the developing world. *Environ. Res. Lett.*, **12**, 115002, doi:10.1088/1748-9326/aa83ed.
- Baird, I. G., and P. Dearden, 2003: Biodiversity conservation and resource tenure regimes: a case study from northeast Cambodia. *Environ. Manage.*, **32**, 541–550.
- Baker, Dean; Jayadev, Arjun; Stiglitz, J., 2017: *Innovation, Intellectual Property, and Development: A*Better Set of Approaches for the 21st Century. http://ip-unit.org/wp-content/uploads/2017/07/IP-for-21st-Century-EN.pdf (Accessed October 15, 2018).
- Di Baldassarre, G., M. Kooy, J. S. Kemerink, and L. Brandimarte, 2013: Towards understanding the dynamic behaviour of floodplains as human-water systems. *Hydrol. Earth Syst. Sci.*, **17**, 3235–3244, doi:10.5194/hess-17-3235-2013. http://www.hydrol-earth-syst-sci.net/17/3235/2013/ (Accessed May 18, 2018).
- Balehegn, M., 2015: Unintended consequences: The ecological repercussions of land grabbing in sub-Saharan Africa. *Environment*, **57**, 4–21, doi:10.1080/00139157.2015.1001687.
- Ballard, H. L., C. G. H. Dixon, and E. M. Harris, 2017: Youth-focused citizen science: Examining the role of environmental science learning and agency for conservation. *Biol. Conserv.*, **208**, 65–75, doi:10.1016/j.biocon.2016.05.024.
- Balooni, K., J. M. Pulhin, and M. Inoue, 2008: The effectiveness of decentralisation reforms in the Philippines's forestry sector. *Geoforum*, **39**, 2122–2131, doi:10.1016/j.geoforum.2008.07.003.
- Bamberg, S., J. Rees, and S. Seebauer, 2015: Collective climate action: Determinants of participation intention in community-based pro-environmental initiatives. *J. Environ. Psychol.*, **43**, 155–165,

- 1 doi:10.1016/J.JENVP.2015.06.006.
- https://www.sciencedirect.com/science/article/pii/S0272494415300190 (Accessed May 17, 2 3
- 4 —, J. H. Rees, and M. Schulte, 2018: 8 - Environmental protection through societal change: What psychology knows about collective climate action—and what it needs to find out. Psychology and 5 Climate Change. 6
- 7 Banerjee, A., and Coauthors, 2015: A multifaceted program causes lasting progress for the very poor: Evidence from six countries. *Science* (80-.)., **348**, doi:10.1126/science.1260799. 8
- 9 Baral, H., R. J. Keenan, S. K. Sharma, N. E. Stork, and S. Kasel, 2014: Economic evaluation of 10 ecosystem goods and services under different landscape management scenarios. Land use policy, 11 doi:10.1016/j.landusepol.2014.03.008.
- Baranzini, A., J. C. J. M. van den Bergh, S. Carattini, R. B. Howarth, E. Padilla, and J. Roca, 2017: 12 13 Carbon pricing in climate policy: seven reasons, complementary instruments, and political 14 economy considerations. Wiley Interdiscip. Rev. Clim. Chang., 8, doi:10.1002/wcc.462.
- 15 Barbedo, J., M. Miguez, D. van der Horst, P. Carneiro, P. Amis, and A. Ioris, 2015: Policy dimensions of land-use change in peri-urban floodplains: The case of paraty. Ecol. Soc., 20, doi:10.5751/ES-16 17 07126-200105.
- 18 Barbier, E. B., 2011: Pricing Nature.
- 19 -, and A. T. Tesfaw, 2012: Can REDD+ Save the Forest? The Role of Payments and Tenure. 20 Forests, 3, 881–895, doi:10.3390/f3040881. http://www.mdpi.com/1999-4907/3/4/881 (Accessed 21 May 22, 2018).
- 22 Barkat, A., S. uz Zaman, S. Raihan, M. Rahman Chowdhury, and E. Director, 2001: POLITICAL 23 **ECONOMY** OFKHAS LAND IN BANGLADESH. http://www.hdrc-24 bd.com/admin_panel/images/notice/1389588575.3. cover 11 text.pdf (Accessed November 3, 25 2018).
- Barnett, J., and S. O'Neill, 2010: Maladaptation. Global Environmental Change. 26
- 27 , and J. P. Palutikof, 2014: The limits to adaptation: A comparative analysis. Applied Studies in 28 Climate Adaptation.
- 29 Barnett, J., S. Graham, C. Mortreux, R. Fincher, E. Waters, and A. Hurlimann, 2014; A local coastal 30 adaptation pathway. Nat. Clim. Chang., doi:10.1038/nclimate2383.
- 31 Barnett, T. P., J. C. Adam, and D. P. Lettenmaier, 2005: Potential impacts of a warming climate on water availability in snow-dominated regions. *Nature*, **438**, 303–309, doi:10.1038/nature04141. 32 33 http://www.nature.com/articles/nature04141 (Accessed May 24, 2018).
- 34 Barrett, C. B., 2005: Rural poverty dynamics: development policy implications. Agric. Econ., 32, 45– 35 60, doi:10.1111/j.0169-5150.2004.00013.x.
- 36 Barrientos, A., 2011: Social protection and poverty. Int. J. Soc. Welf., 20, 240–249, doi:10.1111/j.1468-37 2397.2011.00783.x.
- 38 Barros, F. S. M., and N. A. Honório, 2015: Deforestation and Malaria on the Amazon Frontier: Larval 39 Clustering of Anopheles darlingi (Diptera: Culicidae) Determines Focal Distribution of Malaria. 40 Trop. Med. 93. 939-953. doi:10.4269/aitmh.15-0042. Hvg..41 http://www.ajtmh.org/content/journals/10.4269/ajtmh.15-0042 (Accessed December 29, 2017).
- Bastos Lima, M. G., and Coauthors, 2017a: The Sustainable Development Goals and REDD+: assessing 42 43 institutional interactions and the pursuit of synergies, Int. Environ, Agreements Polit, Law Econ. 44 17, 589–606, doi:10.1007/s10784-017-9366-9.
- 45 Bastos Lima, M. G., I. J. Visseren-Hamakers, J. Braña-Varela, and A. Gupta, 2017b: A reality check on the landscape approach to REDD+: Lessons from Latin America. For. Policy Econ., 78, 10-46 doi:10.1016/J.FORPOL.2016.12.013. 47 20,

Subject to Copy-editing Do Not Cite, Quote or Distribute

- https://www.sciencedirect.com/science/article/pii/S1389934116301265 (Accessed October 15, 2018).
- Bates, S., and P. Saint-Pierre, 2018: Adaptive Policy Framework through the Lens of the Viability
 Theory: A Theoretical Contribution to Sustainability in the Anthropocene Era. *Ecol. Econ.*,
 doi:10.1016/j.ecolecon.2017.09.007.
- Batie, S. S., 2008: Wicked problems and applied economics. *Am. J. Agric. Econ.*, doi:10.1111/j.1467-8276.2008.01202.x.
- Baudron, F., M. Jaleta, O. Okitoi, and A. Tegegn, 2014: Conservation agriculture in African mixed crop-livestock systems: Expanding the niche. *Agric. Ecosyst. Environ.*, doi:10.1016/j.agee.2013.08.020.
- Baulch, B., J. Wood, and A. Weber, 2006: Developing a social protection index for asia. *Dev. Policy Rev.*, **24**, 5–29, doi:10.1111/j.1467-7679.2006.00311.x.
- Baumgart-Getz, A., L. S. Prokopy, and K. Floress, 2012: Why farmers adopt best management practice in the United States: A meta-analysis of the adoption literature. *J. Environ. Manage.*, **96**, 17–25, doi:10.1016/j.jenvman.2011.10.006.
- Bausch, J. ., L. Bojo'rquez-Tapia, and H. Eakin, 2014: Agro-environmental sustainability assessment using multi-criteria decision analysis and system analysis. *Sustain. Sci.*, **9**, 303–319.
- Bayisenge, J., 2018: From male to joint land ownership: Women's experiences of the land tenure reform programme in Rwanda. *J. Agrar. Chang.*, **18**, 588–605, doi:10.1111/joac.12257. http://doi.wiley.com/10.1111/joac.12257 (Accessed April 2, 2019).
- Bebbington, A. J., and Coauthors, 2018: Resource extraction and infrastructure threaten forest cover and community rights. *Proc. Natl. Acad. Sci.*, **115**, 13164–13173, doi:10.1073/PNAS.1812505115. https://www.pnas.org/content/115/52/13164.short (Accessed April 9, 2019).
- Beca Ltd, 2018: Assessment of the administration costs and barriers of scenarios to mitigate biological emissions from agriculture.
- Behera, B., B. Rahut, A. Jeetendra, and A. Ali, 2015a: Household collection and use of biomass energy sources in South Asia. *Energy*, **85**, 468–480, doi:10.1016/j.energy.2015.03.059. http://dx.doi.org/10.1016/j.energy.2015.03.059 (Accessed April 14, 2019).
- 30 ——, ——, and ——, 2015b: Household collection and use of biomass energy sources in South Asia. *Energy*, **85**, 468–480, doi:10.1016/j.energy.2015.03.059.
- 32 Behnke, R., 1994: Natural Resource Management in Pastoral Africa. *Dev. Policy Rev.*, **12**, 5–28, doi:10.1111/j.1467-7679.1994.tb00053.x. http://doi.wiley.com/10.1111/j.1467-7679.1994.tb00053.x (Accessed May 22, 2018).
- , and C. Kerven, 2013: Counting the costs: replacing pastoralism with irrigated agriculture in the
 Awash valley, north-eastern Ethiopia. *Pastoralism and development in Africa: dynamic changes at the margins*, J. and S.I. Catley, A., Lind, Ed., Routledge, London, p. 49
 https://www.jstor.org/stable/resrep01236 (Accessed April 13, 2019).
- Behrman, K. D., T. E. Juenger, J. R. Kiniry, and T. H. Keitt, 2015: Spatial land use trade-offs for maintenance of biodiversity, biofuel, and agriculture. *Landsc. Ecol.*, doi:10.1007/s10980-015-0225-1.
- Belcher, B., M. Ruíz-Pérez, and R. Achdiawan, 2005: Global patterns and trends in the use and management of commercial NTFPs: Implications for livelihoods and conservation. *World Dev.*, 44 33, 1435–1452, doi:10.1016/j.worlddev.2004.10.007.
- http://citeseerx.ist.psu.edu/viewdoc/download?doi=10.1.1.544.6523&rep=rep1&type=pdf

46 (Accessed May 17, 2018).

47 Bellemare, M. F., 2015: Rising food prices, food price volatility, and social unrest. Am. J. Agric. Econ.,

- 1 doi:10.1093/ajae/aau038.
- Below, T. B., K. D. Mutabazi, D. Kirschke, C. Franke, S. Sieber, R. Siebert, and K. Tscherning, 2012:
 Can farmers' adaptation to climate change be explained by socio-economic household-level variables? *Glob. Environ. Chang.*, doi:10.1016/j.gloenvcha.2011.11.012.
- Ben-Ari, T., and D. Makowski, 2016: Analysis of the trade-off between high crop yield and low yield instability at the global scale. *Environ. Res. Lett.*, **11**, doi:10.1088/1748-9326/11/10/104005.
- Béné, C., B. Hersoug, and E. H. Allison, 2010: Not by rent alone: analysing the pro-poor functions of small-scale fisheries in developing countries. *Dev. Policy Rev.*, **28**, 325–358.
- 9 —, and Coauthors, 2011: Testing resilience thinking in a poverty context: Experience from the Niger 10 River basin. *Glob. Environ. Chang.*, **21**, 1173–1184, doi:10.1016/j.gloenvcha.2011.07.002. http://linkinghub.elsevier.com/retrieve/pii/S0959378011001075 (Accessed November 4, 2018).
- 12 —, S. Devereux, and R. Sabates-Wheeler, 2012: *Shocks and social protection in the Horn of Africa:*13 *analysis from the Productive Safety Net programme in Ethiopia*. 1-120 pp.
- Bennett, J. E., 2013: Institutions and governance of communal rangelands in South Africa. *African J. Range Forage Sci.*, **30**, 77–83, doi:10.2989/10220119.2013.776634.
- Bennett, N. J., and P. Dearden, 2014: From measuring outcomes to providing inputs: Governance, management, and local development for more effective marine protected areas. *Mar. Policy*, doi:10.1016/j.marpol.2014.05.005.
- Bennich, T., S. Belyazid, T. Bennich, and S. Belyazid, 2017a: The Route to Sustainability—Prospects and Challenges of the Bio-Based Economy. *Sustainability*, **9**, 887, doi:10.3390/su9060887. http://www.mdpi.com/2071-1050/9/6/887 (Accessed April 8, 2019).
- 22 —, —, and —, 2017b: The Route to Sustainability—Prospects and Challenges of the Bio-23 Based Economy. *Sustainability*, **9**, 887, doi:10.3390/su9060887.
- Bentz, B. J., and Coauthors, 2010: Climate Change and Bark Beetles of the Western United States and Canada: Direct and Indirect Effects. *Bioscience*, **60**, 602–613, doi:10.1525/bio.2010.60.8.6. https://academic.oup.com/bioscience/article-lookup/doi/10.1525/bio.2010.60.8.6 (Accessed April 14, 2019).
- Benveniste, H., O. Boucher, C. Guivarch, H. Le Treut, and P. Criqui, 2018: Impacts of nationally determined contributions on 2030 global greenhouse gas emissions: uncertainty analysis and distribution of emissions. *Environ. Res. Lett.*, **13**, 014022, doi:10.1088/1748-9326/aaa0b9. http://stacks.iop.org/1748-
- 32 9326/13/i=1/a=014022?key=crossref.0425f40986caf3dddd8a8239f781d78b (Accessed March 17, 2019).
- van den Bergh, J. C. J. M., and W. J. W. Botzen, 2014: A lower bound to the social cost of CO2 emissions. *Nat. Clim. Chang.*, doi:10.1038/nclimate2135.
- Berhane, G., 2014: Can Social Protection Work in Africa? The Impact of Ethiopia's Productive Safety Net Programme. *Econ. Dev. Cult. Change*, doi:10.1086/677753.
- 38 Berke, P. R., and M. R. Stevens, 2016: Land Use Planning for Climate Adaptation. *J. Plan. Educ. Res.*, 39
 36, 283–289, doi:10.1177/0739456X16660714. http://journals.sagepub.com/doi/10.1177/0739456X16660714 (Accessed February 25, 2019).
- 41 Berkes, F., 2001: Managing small-scale fisheries: alternative directions and methods. IDRC,.
- Berndes, G., S. Ahlgren, P. Böorjesson, and A. L. Cowie, 2015: Bioenergy and Land Use Change-State of the Art. *Advances in Bioenergy: The Sustainability Challenge*.
- Bertram, M. Y., and Coauthors, 2018: Investing in non-communicable diseases: an estimation of the return on investment for prevention and treatment services. *The Lancet*.
- Bettini, G., and G. Gioli, 2016: Waltz with development: insights on the developmentalization of

- 1 climate-induced migration. *Migr. Dev.*, doi:10.1080/21632324.2015.1096143.
- Bettini, Y., R. R. Brown, and F. J. de Haan, 2015: Exploring institutional adaptive capacity in practice: Examining water governance adaptation in Australia. *Ecol. Soc.*, doi:10.5751/ES-07291-200147.
- Beuchelt, T. D., and L. Badstue, 2013: Gender, nutrition- and climate-smart food production: Opportunities and trade-offs. *Food Secur.*, **5**, 709–721, doi:10.1007/s12571-013-0290-8.
- Beuchle, R., R. C. Grecchi, Y. E. Shimabukuro, R. Seliger, H. D. Eva, E. Sano, and F. Achard, 2015: Land cover changes in the Brazilian Cerrado and Caatinga biomes from 1990 to 2010 based on a
- 8 systematic remote sensing sampling approach. *Appl. Geogr.*, **58**, 116–127, doi:10.1016/J.APGEOG.2015.01.017.
- https://www.sciencedirect.com/science/article/pii/S0143622815000284 (Accessed April 23, 2019).
- Bevir, M., 2011: The SAGE handbook of governance.
- Biagini, B., and A. Miller, 2013: Engaging the private sector in adaptation to climate change in developing countries: Importance, status, and challenges. *Clim. Dev.*, **5**, 242–252, doi:10.1080/17565529.2013.821053.
- —, L. Kuhl, K. S. Gallagher, and C. Ortiz, 2014: Technology transfer for adaptation. *Nat. Clim. Chang.*, **4**, 828–834, doi:10.1038/NCLIMATE2305. https://www-nature-com.ezp.sub.su.se/articles/nclimate2305.pdf (Accessed May 22, 2018).
- Biazin, B., G. Sterk, M. Temesgen, A. Abdulkedir, and L. Stroosnijder, 2012: Rainwater harvesting and management in rainfed agricultural systems in sub-Saharan Africa—A review. *Phys. Chem. Earth,* Parts A/B/C, 47–48, 139–151, doi:10.1016/J.PCE.2011.08.015. https://www.sciencedirect.com/science/article/pii/S147470651100235X (Accessed April 8, 2019).
- Bierbaum, R., and A. Cowie, 2018: *Integration: to solve complex environmental problems. Scientific*and Technical Advisory Panel to the Global Environment Facility. Washington D C,
 http://www.stapgef.org (Accessed February 28, 2019).
- Biermann, F., 2007: "Earth system governance" as a crosscutting theme of global change research. *Glob. Environ. Chang.*, **17**, 326–337, doi:10.1016/j.gloenvcha.2006.11.010.
- Biermann, F., and Coauthors, 2012: Science and government. Navigating the anthropocene: improving Earth system governance. *Science*, **335**, 1306–1307, doi:10.1126/science.1217255. http://www.ncbi.nlm.nih.gov/pubmed/22422966 (Accessed December 21, 2017).
- Biesbroek, G. R., R. J. Swart, T. R. Carter, C. Cowan, T. Henrichs, H. Mela, M. D. Morecroft, and D. Rey, 2010: Europe adapts to climate change: Comparing National Adaptation Strategies. *Glob. Environ. Chang.*, **20**, 440–450, doi:10.1016/j.gloenvcha.2010.03.005.
- Biesbroek, R., B. G. Peters, and J. Tosun, 2018: Public Bureaucracy and Climate Change Adaptation. *Rev. Policy Res.*, doi:10.1111/ropr.12316.
- Biggs, E. M., E. L. Tompkins, J. Allen, C. Moon, and R. Allen, 2013: Agricultural adaptation to climate change: observations from the Mid-Hills of Nepal. *Clim. Dev.*, 5, 165–173, doi:10.1080/17565529.2013.789791.
- 40 http://www.tandfonline.com/doi/abs/10.1080/17565529.2013.789791 (Accessed April 23, 2019).
- Biggs, E. M., and Coauthors, 2015: Sustainable development and the water-energy-food nexus: A perspective on livelihoods. *Environ. Sci. Policy*, **54**, 389–397, doi:10.1016/j.envsci.2015.08.002. http://dx.doi.org/10.1016/j.envsci.2015.08.002.
- Biggs, H. C., J. K. Clifford-Holmes, S. Freitag, F. J. Venter, and J. Venter, 2017: Cross-scale governance and ecosystem service delivery: A case narrative from the Olifants River in north-eastern South Africa. *Ecosyst. Serv.*, doi:10.1016/j.ecoser.2017.03.008.
- 47 Binswanger, H. P., K. Deininger, and F. Gershon, 1995: Power, distortions, revolt, and reform in

- 1 agricultural land relations. Handb. Dev. Econ.. 3. 2659-2772. http://documents.worldbank.org/curated/en/304261468764712147/Power-distortions-revolt-and-2 reform-in-agricultural-land-relations (Accessed November 3, 2018). 3
- 4 Birch, J. C., A. C. Newton, C. A. Aquino, E. Cantarello, C. Echeverría, T. Kitzberger, I. Schiappacasse, and N. T. Garavito, 2010: Cost-effectiveness of dryland forest restoration evaluated by spatial 5 analysis of ecosystem services. Proc. Natl. Acad. Sci., 107, 21925–21930. 6
- 7 Bird, T. J., and Coauthors, 2014: Statistical solutions for error and bias in global citizen science datasets. 144–154, doi:10.1016/J.BIOCON.2013.07.037. 8 Conserv.. **173**. 9 https://www.sciencedirect.com/science/article/pii/S0006320713002693 (Accessed October 2, 2018). 10
- 11 Bishop, I. D., C. J. Pettit, F. Sheth, and S. Sharma, 2013: Evaluation of Data Visualisation Options for Land-Use Policy and Decision Making in Response to Climate Change. Environ. Plan. B Plan. 12 13 Des., 40, 213–233, doi:10.1068/b38159. http://journals.sagepub.com/doi/10.1068/b38159 14 (Accessed December 19, 2017).
- 15 Bizikova, L., D. Roy, D. Swanson, and M. Venema, Henry David, McCandless, 2013: The Water-16 energy-food Security Nexus: Towards a Practical Planning and Decision-support Framework for 17 Landscape Investment and Risk Management. Int. Inst. Sustain. Dev.,.
- 18 Black, R., N. W. Arnell, W. N. Adger, D. Thomas, and A. Geddes, 2013: Migration, immobility and 19 displacement outcomes following extreme events. Environ. Sci. Policy. 20 doi:10.1016/j.envsci.2012.09.001.
- 21 Blackman, A., L. Corral, E. S. Lima, and G. P. Asner, 2017: Titling indigenous communities protects 22 forests in the Peruvian Amazon. Proc. Natl. Acad. Sci., 114. 23 doi:10.1073/pnas.1603290114.
- 24 Le Blanc, D., 2015: Towards integration at last? The sustainable development goals as a network of 25 targets. Sustain. Dev., 23, 176-187.
- 26 Blanc, D. Le, C. Freire, and M. Vierro, 2017: Mapping the linkages between oceans and other 27 Sustainable Development Goals: A preliminary exploration. DESA Work. Pap.,.
- 28 Blanco-Canqui, H., and R. Lal, 2009a: Crop Residue Removal Impacts on Soil Productivity and 29 Environmental Quality. CRC. Crit. Rev. Plant Sci., 139–163, 30 doi:10.1080/07352680902776507.
- 31 http://www.tandfonline.com/doi/abs/10.1080/07352680902776507 (Accessed April 14, 2019).
- 32 -, and —, 2009b: Crop Residue Removal Impacts on Soil Productivity and Environmental Quality. CRC. Crit. Rev. Plant Sci., 28, 139–163, doi:10.1080/07352680902776507. 33
- 34 Bloemen, P., M. Van Der Steen, and Z. Van Der Wal, 2018: Designing a century ahead: climate change 35 adaptation in the Dutch Delta. Policy and Society.
- Blue, G., and J. Medlock, 2014: Public Engagement with Climate Change as Scientific Citizenship: A 36 37 Case Study of World Wide Views on Global Warming. Sci. Cult. (Lond)., 23, 560-579, 38 doi:10.1080/09505431.2014.917620.
- 39 Bodnár, F., B. de Steenhuijsen Piters, and J. Kranen, 2011: Improving Food Security: A systematic review of the impact of interventions in agricultural production, value chains, market regulation 40 41 and land security. Minist. Foreign Aff. Netherlands,.
- 42 Bodnar, P., C. Ott, R. Edwards, S. Hoch, E. F. McGlynn, and G. Wagner, 2018: Underwriting 1.5°C: competitive approaches to financing accelerated climate change mitigation. Clim. Policy, 18, 368– 43 44 382, doi:10.1080/14693062.2017.1389687.
- 45 Bogaerts, M., L. Cirhigiri, I. Robinson, M. Rodkin, R. Hajjar, C. Costa Junior, and P. Newton, 2017: 46 Climate change mitigation through intensified pasture management: Estimating greenhouse gas emissions on cattle farms in the Brazilian Amazon. J. Clean. Prod., 162, 1539-1550. 47 doi:10.1016/J.JCLEPRO.2017.06.130. 48

Subject to Copy-editing

- https://www.sciencedirect.com/science/article/pii/S0959652617313008 (Accessed April 23, 2019).
- Bogale, A., 2015a: Weather-indexed insurance: an elusive or achievable adaptation strategy to climate variability and change for smallholder farmers in Ethiopia. *Clim. Dev.*, **7**, 246–256, doi:10.1080/17565529.2014.934769.
- 6 http://www.tandfonline.com/doi/full/10.1080/17565529.2014.934769 (Accessed May 16, 2018).
- 7 —, 2015b: Weather-indexed insurance: an elusive or achievable adaptation strategy to climate variability and change for smallholder farmers in Ethiopia. *Clim. Dev.*, **7**, 246–256, doi:10.1080/17565529.2014.934769.
- Bogardi, J. J., D. Dudgeon, R. Lawford, E. Flinkerbusch, A. Meyn, C. Pahl-Wostl, K. Vielhauer, and C. Vörösmarty, 2012: Water security for a planet under pressure: interconnected challenges of a changing world call for sustainable solutions. *Curr. Opin. Environ. Sustain.*, **4**, 35–43.
- Bohra-Mishra, P., and D. S. Massey, 2011: Environmental degradation and out-migration: New evidence from Nepal. *Migration and climate change*.
- Böhringer, C., J. C. Carbone, and T. F. Rutherford, 2012: Unilateral climate policy design: Ef fi ciency and equity implications of alternative instruments to reduce carbon leakage. *Energy Econ.*, **34**, S208–S217, doi:10.1016/j.eneco.2012.09.011. http://dx.doi.org/10.1016/j.eneco.2012.09.011.
- Boillat, S., and F. Berkes, 2013: Perception and interpretation of climate change among quechua farmers of bolivia: Indigenous knowledge as a resource for adaptive capacity. *Ecol. Soc.*, doi:10.5751/ES-05894-180421.
- Bommarco, R., D. Kleijn, and S. G. Potts, 2013: Ecological intensification: Harnessing ecosystem services for food security. *Trends Ecol. Evol.*, doi:10.1016/j.tree.2012.10.012.
- Bommel, P., and Coauthors, 2014: A Further Step Towards Participatory Modelling. Fostering Stakeholder Involvement in Designing Models by Using Executable UML. *J. Artif. Soc. Soc. Simul.*, **17**, doi:10.18564/jasss.2381. http://jasss.soc.surrey.ac.uk/17/1/6.html (Accessed December 12, 2017).
- Bonan, G. B., 2008: Forests and climate change: Forcings, feedbacks, and the climate benefits of forests. Science (80-.)., **320**, 1444–1449, doi:10.1126/science.1155121.
- Bonatti, M., and Coauthors, 2016: Climate vulnerability and contrasting climate perceptions as an element for the development of community adaptation strategies: Case studies in Southern Brazil. *Land use policy*, doi:10.1016/j.landusepol.2016.06.033.
- Bonney, R., J. L. Shirk, T. B. Phillips, A. Wiggins, H. L. Ballard, A. J. Miller-Rushing, and J. K. Parrish, 2014: Citizen science. Next steps for citizen science. *Science*, **343**, 1436–1437, doi:10.1126/science.1251554. http://www.ncbi.nlm.nih.gov/pubmed/24675940 (Accessed December 12, 2017).
- Bonsch, M., and Coauthors, 2016: Trade-offs between land and water requirements for large-scale bioenergy production. *GCB Bioenergy*, **8**, 11–24, doi:10.1111/gcbb.12226. http://doi.wiley.com/10.1111/gcbb.12226 (Accessed December 9, 2017).
- Bonsu, N. O., Á. N. Dhubháin, and D. O'Connor, 2017: Evaluating the use of an integrated forest landuse planning approach in addressing forest ecosystem services confliciting demands: Expereince within an Irish forest landscape. *Futures*, **86**, 1–17, doi:10.1016/j.futures.2016.08.004.
- Boonstra, W. J., and T. T. H. Hanh, 2015: Adaptation to climate change as social–ecological trap: a case study of fishing and aquaculture in the Tam Giang Lagoon, Vietnam. *Environ. Dev. Sustain.*, 17, 1527–1544.
- Borras Jr., S. M., R. Hall, I. Scoones, B. White, and W. Wolford, 2011: Towards a Better Understanding of Global Land Grabbing: an Editorial Introduction. *J. Peasant Stud.*, **38**, 209–216, doi:10.1080/03066150.2011.559005.

- Borras Jr, S. M., and Coauthors, 2011: Towards a better understanding of global land grabbing: An editorial introduction. *J. Peasant Stud.*, **38**, 209–216, doi:10.1080/03066150.2011.559005.
- Borychowski, M., and A. Czyżewski, 2015: Determinants of prices increase of agricultural commodities in a global context1. *Management*, doi:10.1515/manment-2015-0020.
- 5 Boyce, J. K., 2018: Carbon Pricing: Effectiveness and Equity. *Ecol. Econ.*, **150**, 52–61, doi:https://doi.org/10.1016/j.ecolecon.2018.03.030.
- 7 http://www.sciencedirect.com/science/article/pii/S092180091731580X.
- 8 Boyd, E., and C. Folke, 2011a: *Adapting institutions: Governance, complexity and social–ecological resilience.* 1-290 pp.
- 10 —, and —, 2011b: Adapting institutions: Governance, complexity and social–ecological resilience.
- ----, and ----, 2012: Adapting Institutions, Adaptive Governance and Complexity: an introduction.

 Adapting Institutions: Governance, complexity and social-ecological resilience, E. Boyd and C. Folke, Eds., Cambridge UP, Cambridge, United Kingdom and New York, NY, USA, 1–8.
- 15 —, B. Nykvist, S. Borgström, and I. A. Stacewicz, 2015: Anticipatory governance for social-16 ecological resilience. *Ambio*, **44**, 149–161, doi:10.1007/s13280-014-0604-x.
- Boyle, Michelle; Kay, James J.; Pond, B., 2001: MONITORING IN SUPPORT OF POLICY: AN ADAPTIVE ECOSYSTEM APPROACH. *Encylopedia Glob. Environ. Chang.*, **4**, 116–137.
- Boysen, L. R., W. Lucht, D. Gerten, and V. Heck, 2016: Impacts devalue the potential of large-scale terrestrial CO ₂ removal through biomass plantations. *Environ. Res. Lett.*, **11**, 095010, doi:10.1088/1748-9326/11/9/095010. http://stacks.iop.org/1748-9326/11/i=9/a=095010?key=crossref.244d75c1a47b210f79f0a1cb65588a46 (Accessed
- 22 9326/11/i=9/a=095010?key=crossref.244d75c1a47b210f79f0a1cb65588a46 (Accessed December 9, 2017).
- Boysen, L. R., W. Lucht, and D. Gerten, 2017a: Trade-offs for food production, nature conservation and climate limit the terrestrial carbon dioxide removal potential. *Glob. Chang. Biol.*, **23**, 4303–4317, doi:10.1111/gcb.13745.
- 27 ——, ——, V. Heck, T. M. Lenton, and H. J. Schellnhuber, 2017b: The limits to global-warming mitigation by terrestrial carbon removal. *Earth's Futur.*, **5**, 463–474, doi:10.1002/2016EF000469.
- Brancalion, P. H. S., R. A. G. Viani, B. B. N. Strassburg, and R. R. Rodrigues, 2012: Finding the money for tropical forest restoration. *Unasylva*, **63**, 239.
- Brander, K., and Keith, 2015: Improving the Reliability of Fishery Predictions Under Climate Change. *Curr. Clim. Chang. Reports*, **1**, 40–48, doi:10.1007/s40641-015-0005-7.
- Brander, K. M., 2007: Global fish production and climate change. *Proc. Natl. Acad. Sci.*, **104**, 19709–19714.
- Branger, F., and P. Quirion, 2014: Climate policy and the 'carbon haven' effect. *Wiley Interdiscip. Rev. Clim. Chang.*, **5**, doi:10.1002/wcc.245.
- 37 Bratton, M., 2007: Formal versus informal institutions in Africa. *J. Democr.*, **18**, 96–110, doi:10.1353/jod.2007.0041.
- Brechin, S. R., and M. I. Espinoza, 2017: A case for further refinement of the green climate fund's 50:50 ratio climate change mitigation and adaptation allocation framework: Toward a more targeted approach. *Clim. Change*, **142**, 311–320, doi:10.1007/s10584-017-1938-8.
- Breininger, D., B. Duncan, M. Eaton, F. Johnson, and J. Nichols, 2014: Integrating Land Cover Modeling and Adaptive Management to Conserve Endangered Species and Reduce Catastrophic Fire Risk. *Land*, **3**, 874–897, doi:10.3390/land3030874.
- Brenkert–Smith, H., P. A. Champ, and N. Flores, 2006: Insights into wildfire mitigation decisions among wildland–urban interface residents. *Soc. Nat. Resour.*, **19**, 759–768.

- Bresch, D. N., and Coauthors, 2017: Sovereign Climate and Disaster Risk Pooling. *World Bank Tech.*Contrib. to G20,. https://www.research-collection.ethz.ch/handle/20.500.11850/219554

 (Accessed May 25, 2018).
- Bright, R. M., E. Davin, T. O'Halloran, J. Pongratz, K. Zhao, and A. Cescatti, 2017: Local temperature response to land cover and management change driven by non-radiative processes. *Nat. Clim. Chang.*, **7**, doi:10.1038/nclimate3250.
- Broegaard, R. B., T. Vongvisouk, and O. Mertz, 2017: Contradictory Land Use Plans and Policies in Laos: Tenure Security and the Threat of Exclusion. *World Dev.*, **89**, 170–183, doi:10.1016/J.WORLDDEV.2016.08.008.
- 10 Brondizio, E. S., and F.-M. L. Tourneau, 2016: Environmental governance for all. *Science* (80-.)., **352**, 12 1272–1273, doi:10.1126/science.aaf5122. http://www.sciencemag.org/cgi/doi/10.1126/science.aaf5122 (Accessed April 15, 2019).
- Bronen, R., and F. S. Chapin, 2013: Adaptive governance and institutional strategies for climateinduced community relocations in Alaska. *Proc. Natl. Acad. Sci.*, doi:10.1073/pnas.1210508110.
- Brooks, J., 2014: Policy coherence and food security: The effects of OECD countries' agricultural policies. *Food Policy*, doi:10.1016/j.foodpol.2013.10.006.
- Brown, C., P. Alexander, S. Holzhauer, and M. D. A. Rounsevell, 2017: Behavioral models of climate change adaptation and mitigation in land-based sectors. *Wiley Interdiscip. Rev. Clim. Chang.*, **8**, e448, doi:10.1002/wcc.448. http://doi.wiley.com/10.1002/wcc.448 (Accessed December 12, 2017).
- Brown, I., and M. Castellazzi, 2014: Scenario analysis for regional decision-making on sustainable multifunctional land uses. *Reg. Environ. Chang.*, **14**, 1357–1371, doi:10.1007/s10113-013-0579-3.
- 24 Brown, M. L., 2010: Limiting Corrupt Incentives in a Global REDD Regime. *Ecol. Law Q.*, **37**, 237–25 267, doi:10.15779/Z38HC41. http://dx.doi.org/https://doi.org/10.15779/Z38HC41 (Accessed May 23, 2018).
- Bruce, J. W., and S. E. Migot-Adholla, 1994: Introduction: Are Indigenous African Tenure Systems
 Insecure? Searching for Land Tenure Security in Africa, Ohn W Bruce and Shem E MigotAdholla, Ed., Kendall/Hunt, p. 282
 http://www.cabdirect.org/abstracts/19951812654.html;jsessionid=62E08AE916A2DB0B48D97
- 31 616CFD46ACD (Accessed May 23, 2018).
- de Bruin, K., R. Dellink, S. Agrawala, and R. Dellink, 2009: Economic Aspects of Adaptation to Climate Change: Integrated Assessment Modelling of Adaptation Costs and Benefits. *OECD Environ. Work. Pap.*, 22; 36--38, doi:10.1787/225282538105.
- Bruvoll, A., and B. M. Larsen, 2004: Greenhouse gas emissions in Norway: Do carbon taxes work?
 Energy Policy, 32, 493–505, doi:10.1016/S0301-4215(03)00151-4.
- Bryan, B. A., D. King, and E. Wang, 2010: Biofuels agriculture: landscape-scale trade-offs between fuel, economics, carbon, energy, food, and fiber. *Gcb Bioenergy*, **2**, 330–345.
- Bryngelsson, D., S. Wirsenius, F. Hedenus, and U. Sonesson, 2016: How can the EU climate targets be met? A combined analysis of technological and demand-side changes in food and agriculture. *Food Policy*, doi:10.1016/j.foodpol.2015.12.012.
- Burby, R. J., and P. J. May, 2009: Command or Cooperate? Rethinking Traditional Central Governments' Hazard Mitigation Policies. 21-33 pp. http://ebooks.iospress.nl/publication/24857 (Accessed February 26, 2019).
- Burton, R. J. F., C. Kuczera, and G. Schwarz, 2008: Exploring farmers' cultural resistance to voluntary agri-environmental schemes. *Sociol. Ruralis*, **48**.
- Busch, J., 2018: Monitoring and evaluating the payment-for-performance premise of REDD+: the case

- of India's ecological fiscal transfers. *Ecosyst. Heal. Sustain.*, **4**, 169–175.
- and A. Mukherjee, 2017: Encouraging State Governments to Protect and Restore Forests Using
 Ecological Fiscal Transfers: India's Tax Revenue Distribution Reform. *Conserv. Lett.*, **00**, 1–10,
 doi:10.1111/conl.12416. http://doi.wiley.com/10.1111/conl.12416.
- Byerlee, D., X. Rueda, D. Byerlee, and X. Rueda, 2015: From Public to Private Standards for Tropical Commodities: A Century of Global Discourse on Land Governance on the Forest Frontier. *Forests*, **6**, 1301–1324, doi:10.3390/f6041301. http://www.mdpi.com/1999-4907/6/4/1301 (Accessed April 3, 2019).
- Byers, E., and Coauthors, 2018a: Global exposure and vulnerability to multi-sector development and
 climate change hotspots. *Environ. Res. Lett.*, 13, 055012, doi:10.1088/1748-9326/aabf45.
 http://stacks.iop.org/1748-
- 12 9326/13/i=5/a=055012?key=crossref.dcb006b2e0b98d78e8d8ed4aa6eb51fb (Accessed April 11, 2019).
- —, and Coauthors, 2018b: Global exposure and vulnerability to multi-sector development and climate change hotspots. *Environ. Res. Lett.*, **13**, 055012, doi:10.1088/1748-9326/aabf45.
- 16 Camacho, A. E., 2009: Adapting Governance to Climate Change: Managing Uncertainty through a Learning Infrastructure. *Emory Law J.*, doi:10.2139/ssrn.1352693.
- 18 Camacho, L. D., D. T. Gevaña, †Antonio P. Carandang, and S. C. Camacho, 2016: Indigenous 19 knowledge and practices for the sustainable management of Ifugao forests in Cordillera, 20 Ecosyst. Philippines. Int. J. Biodivers. Sci. Serv. 5-13, Manag., **12**, 21 doi:10.1080/21513732.2015.1124453.
- 22 https://www.tandfonline.com/doi/full/10.1080/21513732.2015.1124453 (Accessed April 23, 2019).
- Cameron, C., S. Pachauri, N. D. Rao, D. McCollum, J. Rogelj, and K. Riahi, 2016: Policy trade-offs
 between climate mitigation and clean cook-stove access in South Asia. *Nat. Energy*, 1,
 doi:10.1038/nenergy.2015.10.
- https://pdfs.semanticscholar.org/b5a1/a739df5dfcff81cf5c989ed9bc2050c5eba2.pdf (Accessed May 18, 2018).
- Campillo, G., M. Mullan, and L. Vallejo, 2017: Climate Change Adaptation and Financial Protection. doi:10.1787/0b3dc22a-en. http://www.oecd-ilibrary.org/environment/climate-change-adaptation-and-financial-protection_0b3dc22a-en (Accessed May 25, 2018).
- Caney, S., 2014: Climate change, intergenerational equity and the social discount rate. *Polit. Philos. Econ.*, doi:10.1177/1470594X14542566.
- Canonico, G. C., A. Arthington, J. K. McCrary, and M. L. Thieme, 2005: The effects of introduced tilapias on native biodiversity. *Aquat. Conserv. Mar. Freshw. Ecosyst.*, **15**, 463–483.
- Cantarello, E., C. A. Aquino, J. C. Birch, C. Echeverria, N. T. Garavito, T. Kitzberger, A. C. Newton,
 and I. Schiappacasse, 2010: Cost-effectiveness of dryland forest restoration evaluated by spatial
 analysis of ecosystem services. *Proc. Natl. Acad. Sci.*, doi:10.1073/pnas.1003369107.
- Capstick, S., L. Whitmarsh, W. Poortinga, N. Pidgeon, and P. Upham, 2015: International trends in public perceptions of climate change over the past quarter century. *Wiley Interdiscip. Rev. Clim. Chang.*, **6**, 35–61, doi:10.1002/wcc.321. http://doi.wiley.com/10.1002/wcc.321 (Accessed October 2, 2018).
- Cardona, O., 2012: Determinants of Risk: Exposure and Vulnerability Coordinating Lead Authors:
 Lead Authors: Review Editors: Contributing. Manag. Risks Extrem. Events Disasters to Adv.
 Clim. Chang. Adapt. A Spec. Rep. Work. Groups I II Intergov. Panel Clim. Chang.,
 doi:10.1017/CBO9781139177245.005.
- Carleton, T. A., and S. M. Hsiang, 2016a: Social and economic impacts of climate. *Science* (80-.)., 353, doi:10.1126/science.aad9837.

- 1 —, and —, 2016b: Social and economic impacts of climate. *Science* (80-.)., doi:10.1126/science.aad9837.
- Carroll, R., A. Stern, D. Zook, R. Funes, A. Rastegar, and Y. Lien, 2012: *Catalyzing Smallholder AGricultural Finance*.
- Carter, A., 2017: Placeholders and Changemakers: Women Farmland Owners Navigating Gendered Expectations. *Rural Sociol.*, **82**, 499–523, doi:10.1111/ruso.12131.
- Carter, E., M. Shan, Y. Zhong, W. Ding, Y. Zhang, J. Baumgartner, and X. Yang, 2018: Development of renewable, densified biomass for household energy in China. *Energy Sustain. Dev.*, **46**, 42–52, doi:10.1016/j.esd.2018.06.004. https://doi.org/10.1016/j.esd.2018.06.004 (Accessed April 15, 2019).
- 11 Carter, S., A. M. Manceur, R. Seppelt, K. Hermans-Neumann, M. Herold, and L. Verchot, 2017: Large 12 scale land acquisitions and REDD plus: a synthesis of conflicts and opportunities. *Environ. Res* 13 *Lett.*, 12, doi:10.1088/1748-9326/aa6056.
- 14 Carvalho, J. L. N., T. W. Hudiburg, H. C. J. Franco, and E. H. Delucia, 2016: Contribution of above-15 and belowground bioenergy crop residues to soil carbon. *GCB Bioenergy*, 16 doi:10.1111/gcbb.12411.
- 17 Casellas Connors, J. P., and A. Janetos, 2016: Assessing the Impacts of Multiple Breadbasket Failures.

 18 AGU Fall Meeting Abstracts.
- Cash, D. W., W. N. Adger, F. Berkes, P. Garden, L. Lebel, P. Olsson, L. Pritchard, and O. Young, 2006:
 Scale and Cross-Scale Dynamics: Governance and Information in a Multilevel World. *Ecol. Soc.*,
 11, art8, doi:10.5751/ES-01759-110208. http://www.ecologyandsociety.org/vol11/iss2/art8/
 (Accessed December 21, 2017).
- Castán Broto, V., 2017: Urban Governance and the Politics of Climate change. *World Dev.*, doi:10.1016/j.worlddev.2016.12.031.
- Castella, J.-C., J. Bourgoin, G. Lestrelin, and B. Bouahom, 2014: A model of the science–practice–policy interface in participatory land-use planning: lessons from Laos. *Landsc. Ecol.*, **29**, 1095–1107, doi:10.1007/s10980-014-0043-x. http://link.springer.com/10.1007/s10980-014-0043-x (Accessed December 12, 2017).
- Cavicchi, B., S. Palmieri, M. Odaldi, B. Cavicchi, S. Palmieri, and M. Odaldi, 2017: The Influence of Local Governance: Effects on the Sustainability of Bioenergy Innovation. *Sustainability*, **9**, 406, doi:10.3390/su9030406. http://www.mdpi.com/2071-1050/9/3/406 (Accessed April 11, 2019).
- CDM Executive Board, 2012: Default values of fraction of non-renewable biomass for least developed countries and small island developing States. 13 pp. https://cdm.unfccc.int/Reference/Notes/meth/meth_note12.pdf (Accessed April 14, 2019).
- Ceddia, M. ., U. Gunter, and A. Corriveau-Bourque, 2015: Land tenure and agricultural expansion in
 Latin America: The role of Indigenous Peoples' and local communities' forest rights. *Glob. Environ. Chang.*, 35, 316–322, doi:10.1016/j.gloenvcha.2015.09.010.
- Celentano, D., G. X. Rousseau, V. L. Engel, M. Zelarayán, E. C. Oliveira, A. C. M. Araujo, and E. G.
 de Moura, 2017: Degradation of Riparian Forest Affects Soil Properties and Ecosystem Services
 Provision in Eastern Amazon of Brazil. L. Degrad. Dev., doi:10.1002/ldr.2547.
- Cerutti, P. O., and Coauthors, 2015: The socioeconomic and environmental impacts of wood energy value chains in Sub-Saharan Africa: a systematic map protocol. *Environ. Evid.*, **4**, 12, doi:10.1186/s13750-015-0038-3.
- http://environmentalevidencejournal.biomedcentral.com/articles/10.1186/s13750-015-0038-3 (Accessed November 16, 2018).
- Chaffin, B. C., H. Gosnell, and B. A. Cosens, 2014: A decade of adaptive governance scholarship: Synthesis and future directions. *Ecol. Soc.*, doi:10.5751/ES-06824-190356.

- 1 Challinor, A. J., W. N. Adger, and T. G. Benton, 2017: Climate risks across borders and scales. Nat. Clim. Chang., 7, 621–623, doi:10.1038/nclimate3380. 2
- 3 Chambers, R., 1988: Managing canal irrigation: practical analysis from South Asia. Cambridge https://books.google.co.uk/books?hl=en&lr=&id=ma-4 University Press. 279 pp. 5 tccBqmG8C&oi=fnd&pg=PR13&dq=chambers+managing+canal+irrigation&ots=_xx9DbmVb
- Q&sig=NLHWRJYCCnXekZt1sqzj2Qhb2c0#v=onepage&q=chambers 6 managing 7 irrigation&f=false (Accessed April 12, 2019).
- 8 Chambwera, M., and G. Heal, 2014: Economics of Adaptation. Climate Change 2014 Impacts, 9 Adaptation and Vulnerability: Part A: Global and Sectoral Aspects, 945–977.
- 10 Chambwera, M., G. Heal, C. Dubeux, S. Hallegatte, L. Leclerc, A. Markandya, B. A. McCarl, and R. 11 Mechler, 2014a: Economics of adaptation. Impacts, Adaptation, and Vulnerability. Part A: Global 12 and Sectoral Aspects. Contribution of Working Group II to the Fifth Assessment Report of the 13 IPCC, 945–977.
- _____, and ______, 2014b: *Economics of adaptation*. 14
- Chambwera, M., and Coauthors, 2015: Economics of adaptation. Climate Change 2014 Impacts, 15 Adaptation and Vulnerability: Part A: Global and Sectoral Aspects. 16
- 17 Chandra, A., P. P. Saradhi, R. K. Maikhuri, K. G. Saxena, and K. S. Rao, 2011: Traditional agrodiversity management: A case study of central himalayan village ecosystem. J. Mt. Sci., 8, 62-74, 18 doi:10.1007/s11629-011-1081-3. http://link.springer.com/10.1007/s11629-011-1081-3 (Accessed 19 20 April 6, 2019).
- 21 Chaney, P., and R. Fevre, 2001: Inclusive governance and "minority" groups: The role of the third 22 sector in Wales. Voluntas, 12, 131–156, doi:10.1023/A:1011286602556.
- 23 Chang, S. E., T. L. McDaniels, J. Mikawoz, and K. Peterson, 2007: Infrastructure failure 24 interdependencies in extreme events: power outage consequences in the 1998 Ice Storm. Nat. 25 Hazards, 41, 337–358.
- 26 Chang, Y., G. Li, Y. Yao, L. Zhang, and C. Yu, 2016: Quantifying the water-energy-food nexus: Current 27 status and trends. Energies, doi:10.3390/en9020065.
- 28 Chanza, N., and A. de Wit, 2016: Enhancing climate governance through indigenous knowledge: Case 29 in sustainability science. S. Afr. J. Sci., Volume 112, 1-7, doi:10.17159/sajs.2016/20140286. 30 http://sajs.co.za/article/view/4058 (Accessed April 9, 2019).
- 31 Chapin, F. S., and Coauthors, 2010: Resilience of Alaska's boreal forest to climatic change. Can. J. 32 For. Res., 40, 1360-1370.
- 33 Chasek, P., U. Safriel, S. Shikongo, and V. F. Fuhrman, 2015: Operationalizing Zero Net Land 34 Degradation: The next stage in international efforts to combat desertification? J. Arid Environ., 35 **112**, 5–13, doi:10.1016/j.jaridenv.2014.05.020.
- 36 Chatzopoulos, T., I. Pérez Domínguez, M. Zampieri, and A. Toreti, 2019: Climate extremes and 37 agricultural commodity markets: A global economic analysis of regionally simulated events. Weather Clim. Extrem., doi:10.1016/j.wace.2019.100193. 38
- 39 Chávez Michaelsen, A., S. G. Perz, L. Huamani Briceño, R. Fernandez Menis, N. Bejar Chura, R. 40 Moreno Santillan, J. Díaz Salinas, and I. F. Brown, 2017: Effects of drought on deforestation 41 estimates from different classification methodologies: Implications for REDD+ and other 42 payments for environmental services programs. Remote Sens. Appl. Soc. Environ., 5, 36-44, doi:10.1016/J.RSASE.2017.01.003.
- 43
- 44 https://www.sciencedirect.com/science/article/pii/S2352938516300714 (Accessed October 15, 45 2018).
- 46 Chen, D., W. Wei, and L. Chen, 2017a: Effects of terracing practices on water erosion control in China: A meta-analysis. Earth-Science Rev., 173, 109–121, doi:10.1016/J.EARSCIREV.2017.08.007. 47 48 https://www.sciencedirect.com/science/article/pii/S0012825217300090 (Accessed April 8,

- 1 2019).
- 2 Chen, J., 2011: MODERN DISASTER THEORY: EVALUATING DISASTER LAW AS A 3 PORTFOLIO OF LEGAL RULES. Emory Int Law Rev,.
- 4 Chen, Y., Y. Tan, and Y. Luo, 2017b: Post-disaster resettlement and livelihood vulnerability in rural 5 China. Disaster Prev. Manag., doi:10.1108/DPM-07-2016-0130.
- 6 Cheng, C.-Y., and J. Urpelainen, 2014: Fuel stacking in India: Changes in the cooking and lighting mix, 7 1987e2010 Energy, 306-317. doi:10.1016/j.energy.2014.08.023. http://dx.doi.org/10.1016/j.energy.2014.08.023 (Accessed April 14, 2019). 8
- 9 Chhatre, A., and A. Agrawal, 2009: Trade-offs and synergies between carbon storage and livelihood 10 benefits from forest commons. *Proc. Natl. Acad. Sci.*, **106**, 17667–17670.
- 11 -, and S. Lakhanpal, 2018: For the environment, against conservation: Conflict between renewable 12 energy and biodiversity protection in India. Conservation and Development in India, Routledge, 52–72. 13
- 14 Chomba, S., J. Kariuki, J. F. Lund, and F. Sinclair, 2016: Roots of inequity: How the implementation reinforces 15 REDD+ past injustices. Land use policy, **50**. 202-213. doi:10.1016/j.landusepol.2015.09.021. 16
- 17 Chopra, K., 2017: Land and Forest Policy: Resources for Development or Our Natural Resources? 18 Development and Environmental Policy in India, Springer, 13–25.
- Christenson, E., M. Elliott, O. Banerjee, L. Hamrick, and J. Bartram, 2014: Climate-related hazards: A 19 20 method for global assessment of urban and rural population exposure to cyclones, droughts, and 21 floods. Int. J. Environ. Res. Public Health, 11, 2169–2192, doi:10.3390/ijerph110202169.
- 22 Christian-Smith, J., M. C. Levy, and P. H. Gleick, 2015: Maladaptation to drought: a case report from 23 California, Sustain. **10**, 491–501, doi:10.1007/s11625-014-0269-1. USA. Sci., 24 https://doi.org/10.1007/s11625-014-0269-1.
- 25 Chung Tiam Fook, T., 2017: Transformational processes for community-focused adaptation and social 26 change: a synthesis. Clim. Dev., doi:10.1080/17565529.2015.1086294.
- 27 Church, S. P., and Coauthors, 2017: Agricultural trade publications and the 2012 Midwestern U.S. drought: A missed opportunity for climate risk communication. Clim. Risk Manag., 28 29 doi:10.1016/j.crm.2016.10.006.
- 30 Clarke, D., and S. Dercon, 2016a: Dull Disasters? How Planning Ahead Will Make a Difference. Oxford 31 University Press, Oxford,.
- 32 —, 2016b: Dull Disasters? How Planning Ahead Will Make a Difference. First. Oxford 33 University Press, Oxford,.
- 34 Clarke, D. J., 2016: A Theory of Rational Demand for Index Insurance. Am. Econ. J. Microeconomics, **8**, 283–306, doi:10.1257/mic.20140103. http://pubs.aeaweb.org/doi/10.1257/mic.20140103 35 36 (Accessed April 3, 2019).
- Clarke, J., and M. Alston, 2017: Understanding the "local" and "global": 37 38 intersections engendering change for women in family farming in Australia | Request PDF. 39 Women in Agriculture Worldwide: Key issues and practical approaches, A. Fletcher and W. 40 Routledge. Abingdon Eds.. and 41 https://www.researchgate.net/publication/308893180 Understanding the local and global inte rsections_engendering_change_for_women_in_family_farming_in_Australia (Accessed April 4, 42 43 2019).
- 44 Clarvis, M. H., E. Bohensky, and M. Yarime, 2015: Can resilience thinking inform resilience investments? Learning from resilience principles for disaster risk reduction. Sustain., 7, 9048– 45 9066, doi:10.3390/su7079048. 46
- 47 Clemens, H., R. Bailis, A. Nyambane, and V. Ndung'u D, 2018: Africa Biogas Partnership Program: A

Subject to Copy-editing Do Not Cite, Quote or Distribute

- review of clean cooking implementation through market development in East Africa. *Energy Sustain. Dev.*, **46**, 23–31, doi:10.1016/j.esd.2018.05.012. https://doi.org/10.1016/j.esd.2018.05.012 (Accessed April 15, 2019).
- Clemens, M., J. Rijke, A. Pathirana, J. Evers, and N. Hong Quan, 2015: Social learning for adaptation to climate change in developing countries: insights from Vietnam. *J. Water Clim. Chang.*, **7**, jwc2015004, doi:10.2166/wcc.2015.004. https://iwaponline.com/jwcc/article/7/2/365-378/416 (Accessed October 2, 2018).
- Clover, J., and S. Eriksen, 2009: The effects of land tenure change on sustainability: human security and environmental change in southern African savannas. *Environ. Sci. Policy*, **12**, 53–70, doi:10.1016/j.envsci.2008.10.012.
- 11 Coady, D., I. Parry, L. Sears, and B. Shang, 2017: How Large Are Global Fossil Fuel Subsidies? *World Dev.*, doi:10.1016/j.worlddev.2016.10.004.
- Coates, J., 2013: Build it back better: Deconstructing food security for improved measurement and action. *Glob. Food Sec.*, doi:10.1016/j.gfs.2013.05.002.
- Cochran, F. V., N. A. Brunsell, A. Cabalzar, P.-J. van der Veld, E. Azevedo, R. A. Azevedo, R. A. Pedrosa, and L. J. Winegar, 2016: Indigenous ecological calendars define scales for climate change and sustainability assessments. *Sustain. Sci.*, **11**, 69–89, doi:10.1007/s11625-015-0303-y. http://link.springer.com/10.1007/s11625-015-0303-y (Accessed April 6, 2019).
- 19 Coenen, F., and F. H. J. M. Coenen, 2009: *Public Participation and Better Environmental Decisions*. 20 183-209 pp.
- Cohen, R., and M. Bradley, 2010: Disasters and Displacement: Gaps in Protection. *J. Int. Humanit. Leg. Stud.*, doi:10.1163/187815210X12766020139884.
- Cole, S., 2015: Overcoming Barriers to Microinsurance Adoption: Evidence from the Field†. *Geneva Pap. Risk Insur. Issues Pract.*, **40**, 720–740. https://ideas.repec.org/a/pal/gpprii/v40y2015i4p720-740.html (Accessed April 3, 2019).
- 26 —, X. Giné, J. Tobacman, P. Topalova, R. Townsend, and J. Vickery, 2013: Barriers to Household Risk Management: Evidence from India. *Am. Econ. J. Appl. Econ.*, **5**, 104–135, doi:10.1257/app.5.1.104. http://pubs.aeaweb.org/doi/10.1257/app.5.1.104 (Accessed April 3, 2019).
- Collar, N. J., P. Patil, and G. S. Bhardwaj, 2015: What can save the Great Indian Bustard Ardeotis nigriceps. *Bird. ASIA*, **23**, 15–24.
- Collins, A. M., 2014: Governing the Global Land Grab: What role for Gender in the VoluntaryGuidelines and the Principles for Responsible Investment? *GLOBALIZATIONS*, **11**, 189–203, doi:10.1080/14747731.2014.887388.
- Collins, R. D., R. de Neufville, J. Claro, T. Oliveira, and A. P. Pacheco, 2013: Forest fire management to avoid unintended consequences: A case study of Portugal using system dynamics. *J. Environ. Manage.*, **130**, 1–9, doi:10.1016/j.jenvman.2013.08.033.
- de Coninck, H., and Coauthors, 2018: Strengthening and implementing the global response. *Global*Warming of 1.5C: an IPCC special report on the impacts of global warming of 1.5C above preindustrial levels and related global greenhouse gas emission pathways, in the context of
 strengthening the global response to the threat of climate change http://www.ipcc.ch/report/sr15/.
- 42 Conrad, C. C., and K. G. Hilchey, 2011: A review of citizen science and community-based environmental monitoring: issues and opportunities. *Environ. Monit. Assess.*, **176**, 273–291, doi:10.1007/s10661-010-1582-5. http://link.springer.com/10.1007/s10661-010-1582-5 (Accessed December 11, 2017).
- 46 Conradt, S., R. Finger, and M. Spörri, 2015: Flexible weather index-based insurance design. *Clim. Risk* 47 *Manag.*, **10**, 106–117, doi:10.1016/j.crm.2015.06.003.

- Conway, D., and E. L. F. Schipper, 2011: Adaptation to climate change in Africa: Challenges and opportunities identified from Ethiopia. *Glob. Environ. Chang.*, **21**, 227–237, doi:10.1016/j.gloenycha.2010.07.013.
- 4 ——, and Coauthors, 2015: Climate and southern Africa's water–energy–food nexus. *Nat. Clim. Chang.*, **5**, 837. http://dx.doi.org/10.1038/nclimate2735.
- 6 Cook, S., and J. Pincus, 2015: Poverty, Inequality and Social Protection in Southeast Asia: An Introduction. *Southeast Asian Econ.*, doi:10.1355/ae31-1a.
- 8 Cooke, S. J., and Coauthors, 2016: On the sustainability of inland fisheries: finding a future for the forgotten. *Ambio*, **45**, 753–764.
- Cools, J., D. Innocenti, and S. O'Brien, 2016: Lessons from flood early warning systems. *Environ. Sci. Policy*, **58**, 117–122, doi:10.1016/J.ENVSCI.2016.01.006.
- https://www.sciencedirect.com/science/article/pii/S1462901116300065 (Accessed February 25, 2019).
- 14 Cooper, M. H., and C. Rosin, 2014: Absolving the sins of emission: The politics of regulating agricultural greenhouse gas emissions in New Zealand. *J. Rural Stud.*, **36**, 391–400, doi:http://dx.doi.org/10.1016/j.jrurstud.2014.06.008.
- Cooper, M. H., J. Boston, and J. Bright, 2013: Policy challenges for livestock emissions abatement: Lessons from New Zealand. *Clim. Policy*, **13**, 110–133, doi:10.1080/14693062.2012.699786.
- 19 Corfee-Morlot, J., L. Kamal-Chaoui, M. Donovan, I. Cochran, A. Robert, and P. Teasdale, 2009: *Cities, Climate Change and Multilevel Governance*. 0-125 pp.
- Corradini, M., V. Costantini, A. Markandya, E. Paglialunga, and G. Sforna, 2018: A dynamic assessment of instrument interaction and timing alternatives in the EU low-carbon policy mix design. *Energy Policy*, doi:10.1016/j.enpol.2018.04.068.
- Corsi, S., L. V. Marchisio, and L. Orsi, 2017: Connecting smallholder farmers to local markets: Drivers
 of collective action, land tenure and food security in East Chad. *Land use policy*, 68, 39–47,
 doi:10.1016/J.LANDUSEPOL.2017.07.025.
- https://www.sciencedirect.com/science/article/pii/S0264837716307104 (Accessed May 23, 2018).
- 29 Cosens, B., and Coauthors, 2017a: The role of law in adaptive governance. *Ecol. Soc.*, **22**, doi:10.5751/ES-08731-220130.
- 31 Cosens, B. A., and Coauthors, 2017b: The role of law in adaptive governance. *Ecol. Soc.*, **22**, doi:10.5751/ES-08731-220130.
- Costanza, R., R. De Groot, P. Sutton, S. Van Der Ploeg, S. J. Anderson, I. Kubiszewski, S. Farber, and R. K. Turner, 2014: Changes in the global value of ecosystem services. *Glob. Environ. Chang.*, doi:10.1016/j.gloenvcha.2014.04.002. http://dx.doi.org/10.1016/j.gloenvcha.2014.04.002.
- Costella, C., C. Jaime, J. Arrighi, E. Coughlan de Perez, P. Suarez, and M. van Aalst, 2017a: Scalable and Sustainable: How to Build Anticipatory Capacity into Social Protection Systems. *IDS Bull.*,
 48, 31–46, doi:10.19088/1968-2017.151. http://bulletin.ids.ac.uk/idsbo/article/view/2885
 (Accessed May 25, 2018).
- 41 ——, ——, ——, and ——, 2017b: Scalable and Sustainable: How to Build Anticipatory Capacity into Social Protection Systems. *IDS Bull.*, **48**, doi:10.19088/1968-2017.151.
- Cote, M., and A. J. Nightingale, 2012: Resilience thinking meets social theory: Situating social change in socio-ecological systems (SES) research. *Prog. Hum. Geogr.*, doi:10.1177/0309132511425708.
- Cotula, L., 2006a: Land and water rights in the Sahel: tenure challenges of improving access to water
 for agriculture. International Institute for Environment and Development, Drylands Programme,
 92

- https://books.google.co.uk/books?hl=en&lr=&id=D36jJpNx5S4C&oi=fnd&pg=PA1&dq=Cotula a+sahel&ots=u_mbF2pGfm&sig=GqC6CgG8wTIGr4GWELVL1BiPaJc#v=onepage&q=Cotula sahel&f=false (Accessed April 12, 2019).
- 4 —, 2006b: Land and water rights in the Sahel: tenure challenges of improving access to water for agriculture. International Institute for Environment and Development, Drylands Programme, 92 pp.
- Cotula, L., and Coauthors, 2014: Testing Claims about Large Land Deals in Africa: Findings from a Multi-Country Study. *J. Dev. Stud.*, **50**, 903–925, doi:10.1080/00220388.2014.901501. http://www.tandfonline.com/doi/abs/10.1080/00220388.2014.901501 (Accessed November 2, 2018).
- 11 Couvet, D., and A. C. Prevot, 2015: Citizen-science programs: Towards transformative biodiversity governance. *Environ. Dev.*, **13**, 39–45, doi:10.1016/j.envdev.2014.11.003.
- 13 Cowie, A. L., and Coauthors, 2011: Towards sustainable land management in the drylands: Scientific connections in monitoring and assessing dryland degradation, climate change and biodiversity. *L. Degrad. Dev.*, **22**, 248–260, doi:10.1002/ldr.1086.
- 16 Cowie, A. L., and Coauthors, 2018a: Land in balance: The scientific conceptual framework for Land Degradation Neutrality. *Environ. Sci. Policy*, **79**, 25–35, doi:10.1016/j.envsci.2017.10.011.
- 18 —, and Coauthors, 2018b: Land in balance: The scientific conceptual framework for Land Degradation Neutrality. *Environ. Sci. Policy*, doi:10.1016/j.envsci.2017.10.011.
- Craig, R. K., 2010: "Stationary is dead" long live transformation: five principles for climate change adaptation law. *Harvard Environ. Law Rev.*, **34**, 9–73, doi:10.2139/ssrn.1357766. http://www.law.harvard.edu/students/orgs/elr/vol34_1/9-74.pdf (Accessed May 18, 2018).
- Creutzig, F., P. Agoston, J. C. Goldschmidt, G. Luderer, G. Nemet, and R. C. Pietzcker, 2017: The underestimated potential of solar energy to mitigate climate change. *Nat. Energy*, **2**, 17140.
- Cummins, J. D., and M. A. Weiss, 2016: Equity Capital, Internal Capital Markets, and Optimal Capital
 Structure in the US Property-Casualty Insurance Industry. *Annu. Rev. Financ. Econ.*, 8, 121–153,
 doi:10.1146/annurev-financial-121415-032815.
- http://www.annualreviews.org/doi/10.1146/annurev-financial-121415-032815 (Accessed April 3, 2019).
- Cundale, K., R. Thomas, J. K. Malava, D. Havens, K. Mortimer, and L. Conteh, 2017: A health intervention or a kitchen appliance? Household costs and benefits of a cleaner burning biomass-fuelled cookstove in Malawi. *Soc. Sci. Med.*, **183**, 1–10, doi:10.1016/j.socscimed.2017.04.017. http://creativecommons.org/licenses/by/4.0/(Accessed April 15, 2019).
- Cutter, S., and Coauthors, 2012a: Managing the risks from climate extremes at the local level. *Managing the Risks of Extreme Events and Disasters to Advance Climate Change Adaptation*.
- Cutter, S., B. Osman-Elasha, J. Campbell, S.-M. Cheong, S. McCormick, R. Pulwarty, S. Supratid, and
 G. Ziervogel, 2012b: Managing the Risks from Climate Extremes at the Local Level. *Managing the Risks of Extreme Events and Disasters to Advance Climate Change Adaptation: Special Report of the Intergovernmental Panel on Climate Change*, 291–338.
- Cutz, L., O. Masera, D. Santana, and A. P. C. Faaij, 2017a: Switching to efficient technologies in traditional biomass intensive countries: The resultant change in emissions. *Energy*, **126**, 513–526, doi:10.1016/J.ENERGY.2017.03.025. https://www-sciencedirect-com.ezp.sub.su.se/science/article/pii/S0360544217303833 (Accessed May 23, 2018).
- 44 Cutz, L., O. Masera, D. Santana, and A. P. C. Faaij, 2017b: Switching to efficient technologies in 45 countries: The resultant traditional biomass intensive change in emissions. 46 doi:10.1016/j.energy.2017.03.025. http://dx.doi.org/10.1016/j.energy.2017.03.025 (Accessed 47 November 16, 2018).
- 48 Czembrowski, P., and J. Kronenberg, 2016: Hedonic pricing and different urban green space types and

- sizes: Insights into the discussion on valuing ecosystem services. *Landsc. Urban Plan.*, doi:10.1016/j.landurbplan.2015.10.005.
- Dale, V. H., R. A. Efroymson, K. L. Kline, and M. S. Davitt, 2015: A framework for selecting indicators of bioenergy sustainability. *Biofuels, Bioprod. Biorefining*, **9**, 435–446, doi:10.1002/bbb.1562.
- Dalin, C., Y. Wada, T. Kastner, and M. J. Puma, 2017: Groundwater depletion embedded in international food trade. *Nature*, **543**, 700.
- Dallimer, M., L. C. Stringer, S. E. Orchard, P. Osano, G. Njoroge, C. Wen, and P. Gicheru, 2018: Who uses sustainable land management practices and what are the costs and benefits? Insights from Kenya. *L. Degrad. Dev.*, doi:10.1002/ldr.3001.
- van Dam, J., M. Junginger, and A. P. C. Faaij, 2010: From the global efforts on certification of bioenergy towards an integrated approach based on sustainable land use planning. *Renew. Sustain. Energy Rev.*, **14**, 2445–2472, doi:10.1016/J.RSER.2010.07.010. https://www-sciencedirect-com.ezp.sub.su.se/science/article/pii/S1364032110001905 (Accessed May 23, 2018).
- Damnyag, L., O. Saastamoinen, M. Appiah, and A. Pappinen, 2012: Role of tenure insecurity in deforestation in Ghana's high forest zone. *For. Policy Econ.*, **14**, 90–98, doi:10.1016/j.forpol.2011.08.006.
- Dan, R., 2016: Optimal adaptation to extreme rainfalls in current and future climate. *Water Resour. Res.*, **53**, 535–543, doi:10.1002/2016WR019718.
- Daniel, S., 2011: Land Grabbing and Potential Implications for World Food Security. *Sustainable Agricultural Development*, 25–42.
- Darnhofer, I., 2014: Socio-technical transitions in farming: key concepts. *Transition pathways towards* sustainability in agriculture: case studies from Europe.
- Daron, J. D., and D. A. Stainforth, 2014: Assessing pricing assumptions for weather index insurance in a changing climate. *Clim. Risk Manag.*, doi:10.1016/j.crm.2014.01.001.
- Das, S., and J. R. Vincent, 2009: Mangroves protected villages and reduced death toll during Indian super cyclone. *Proc. Natl. Acad. Sci.*, **106**, 7357–7360.
- Dasgupta, P., A. P. Kinzig, and C. Perrings, 2013: The Value of Biodiversity. *Encyclopedia of Biodiversity: Second Edition*.
- Dasgupta, P., J. F. Morton, D. Dodman, B. Karapinar, F. Meza, M. G. Rivera-Ferre, A. Toure Sarr, and
 K. E. Vincent, 2014: Rural Areas. Climate Change 2014: Impacts, Adaptation, and Vulnerability.
 Part A: Global and Sectoral Aspects. Contribution of Working Group II to the Fifth Assessment
 Report of the Intergovernmental Panel on Climate Change, 613–657.
- Davies, J., 2017: *The Land in Drylands: Thriving in uncertainty through diversity*. Bonn, Germany, 18 pp. https://knowledge.unccd.int/sites/default/files/2018-06/15. The%2BLand%2Bin%2BDrylands__J_Davies.pdf (Accessed April 15, 2019).
- —, C. Ogali, P. Laban, and G. Metternicht, 2015: HOMING IN ON THE RANGE: Enabling
 Investments for Sustainable Land Management. www.iucn.org/drylands (Accessed November 3, 2018).
- Davies, M., B. Guenther, J. Leavy, T. Mitchell, and T. Tanner, 2009: Climate change adaptation, disaster risk reduction, and social protection: complementary roles in agriculture and rural growth? 1-37 pp.
- Davies, M., C. Béné, A. Arnall, T. Tanner, A. Newsham, and C. Coirolo, 2013: Promoting Resilient Livelihoods through Adaptive Social Protection: Lessons from 124 programmes in South Asia. Dev. Policy Rev., doi:10.1111/j.1467-7679.2013.00600.x.
- Davis, K. F., P. D'Odorico, and M. C. Rulli, 2014: Land grabbing: a preliminary quantification of economic impacts on rurallivelihoods. *Popul. Environ.*, **36**, 180–192, doi:10.1007/s11111-014-0215-2.

- 1 Davis, S. C., and Coauthors, 2013: Management swing potential for bioenergy crops. GCB Bioenergy, 2 doi:10.1111/gcbb.12042.
- 3 Debortoli, N. S., J. S. Sayles, D. G. Clark, and J. D. Ford, 2018: A systems network approach for climate
- change vulnerability assessment. Environ. Res. Lett., 13, 104019, doi:10.1088/1748-9326/aae24a. 4
- 5 http://stacks.iop.org/1748-
- 9326/13/i=10/a=104019?key=crossref.447573ce22ec275adaa5c597bc680a7e 6 (Accessed
- 7 November 1, 2018).
- 8 DeClerck, F., 2016: IPBES: Biodiversity central to food security. *Nature*, **531**, 305.
- 9 Deininger, K., 2011: Challenges posed by the new wave of farmland investment. J. Peasant Stud., 38, 10 217-247, doi:10.1080/03066150.2011.559007.
- 11 http://www.informaworld.com/smpp/title~content=t713673200URL:http://dx.doi.org/10.1080/0
- 3066150.2011.559007http://www.informaworld.com/(Accessed November 2, 2018). 12
- 13 Deininger, K., and O. Feder, 2009: Land registration, governance, and development: Evidence and 14 implications for policy. World Bank Res. Obs., 24, 233–266.
- 15 Deininger, K., and D. Byerlee, 2011: The rise of large farms in land abundant countries: Do they have 16 a future? 37 pp.
- 17 Dellasala, D. A., J. E. Williams, C. D. Williams, and J. F. Franklin, 2004: Beyond smoke and mirrors: A synthesis of fire policy and science. Conserv. Biol., 18, 976–986, doi:10.1111/j.1523-18 19 1739.2004.00529.x.
- 20 Dennison, P. E., S. C. Brewer, J. D. Arnold, and M. A. Moritz, 2014: Large wildfire trends in the 21 United States, 1984-2011. Geophys. Res. Lett., 41,
- 22 doi:10.1002/2014GL059576. http://doi.wiley.com/10.1002/2014GL059576 (Accessed April 14, 23
- 2019).
- 24 Denton, F., and Coauthors, 2014: Climate-resilient pathways: Adaptation, mitigation, and sustainable 25 development. Climate Change 2014 Impacts, Adaptation and Vulnerability: Part A: Global and 26 Sectoral Aspects, 1101–1131.
- 27 Dercon, S., R. V. Hill, D. Clarke, I. Outes-Leon, and A. Seyoum Taffesse, 2014: Offering rainfall 28 insurance to informal insurance groups: Evidence from a field experiment in Ethiopia. J. Dev. 29 Econ., 106, 132–143, doi:10.1016/j.jdeveco.2013.09.006.
- 30 Deryng, D., D. Conway, N. Ramankutty, J. Price, and R. Warren, 2014: Global crop yield response to 31 extreme heat stress under multiple climate change futures. Environ. Res. Lett., doi:10.1088/1748-32 9326/9/3/034011.
- 33 Deryugina, T., 2013: Reducing the Cost of Ex Post Bailouts with Ex Ante Regulation: Evidence from 34 Building Codes. SSRN Electron. J., doi:10.2139/ssrn.2314665. 35 https://www.ssrn.com/abstract=2314665 (Accessed April 3, 2019).
- Devereux, S., 2007: The impact of droughts and floods on food security and policy options to alleviate 36 37 negative effects. Agricultural Economics.
- 38 Dey Mayukh, 2018: Conserving river dolphins in a changing soundscape: acoustic and behavioural responses of Ganges river dolphins to anthropogenic noise in the Ganges River, India. Tata 39 40 Institute of Fundamental Research, India, .
- 41 Dey, P., and A. Sakar, 2011: Revisiting indigenous farming knowledge of Jharkhand (India) for 42 conservation of natural resources and combating climate change. *Indian J Tradit Knowl*, 10, 71– 43 79. http://nopr.niscair.res.in/handle/123456789/11067 (Accessed April 24, 2019).
- 44 Dharmadhikary, S., and Sandbhor, J., 2017: National Inland Waterways in India: A Strategic Status
- 45 Report. Manthan, India. http://www.manthan-india.org/wp-67 pp.
- 46 content/uploads/2018/04/Strategic-Status-Report-on-Inland-Waterways-V5-26-Apr-17-
- 47 FINAL.pdf.

- DIAZ-CHAVEZ, R., 2015: Assessing sustainability for biomass energy production and use. 199–227,
- 2 doi:10.4324/9781315723273-15. https://www-taylorfrancis-
- 3 com.ezp.sub.su.se/books/e/9781317527473/chapters/10.4324%2F9781315723273-15 (Accessed October 15, 2018).
- Diaz-Chavez, R. A., 2011: Assessing biofuels: Aiming for sustainable development or complying with the market? *Energy Policy*, **39**, 5763–5769, doi:10.1016/J.ENPOL.2011.03.054. https://www-
- sciencedirect-com.ezp.sub.su.se/science/article/pii/S0301421511002436 (Accessed May 23, 2018).
- 9 Díaz-Reviriego, I., Á. Fernández-Llamazares, P. L. Howard, J. L. Molina, and V. Reyes-García, 2017:
- Fishing in the Amazonian Forest: A Gendered Social Network Puzzle. *Soc. Nat. Resour.*, **30**, 690– doi:10.1080/08941920.2016.1257079.
- 12 https://www.tandfonline.com/doi/full/10.1080/08941920.2016.1257079 (Accessed April 9, 2019).
- Diaz, R. J., and R. Rosenberg, 2008: Spreading dead zones and consequences for marine ecosystems. Science (80-.)., **321**, 926–929.
- Díaz, S., and Coauthors, 2015: The IPBES Conceptual Framework—connecting nature and people. *Curr. Opin. Environ. Sustain.*, **14**, 1–16.
- Diffenbaugh, N. S., T. W. Hertel, M. Scherer, and M. Verma, 2012: Response of corn markets to climate volatility under alternative energy futures. *Nat. Clim. Chang.*, doi:10.1038/nclimate1491.
- Dillon, R. L., C. H. Tinsley, and W. J. Burns, 2014: Near-Misses and Future Disaster Preparedness. *Risk Anal.*, **34**, 1907–1922, doi:10.1111/risa.12209. http://www.ncbi.nlm.nih.gov/pubmed/24773610 (Accessed April 3, 2019).
- Distefano, T., F. Laio, L. Ridolfi, and S. Schiavo, 2018: Shock transmission in the international food trade network. *PLoS One*, doi:10.1371/journal.pone.0200639.
- Dittrich, R., A. Wreford, C. F. E. Topp, V. Eory, and D. Moran, 2017: A guide towards climate change adaptation in the livestock sector: adaptation options and the role of robust decision-making took for their economic appraisal. *Reg. Environ. Chang.*, 17, doi:10.1007/s10113-017-1134-4.
- Djalante, R., C. Holley, F. Thomalla, and M. Carnegie, 2013: Pathways for adaptive and integrated disaster resilience. *Nat. Hazards*, doi:10.1007/s11069-013-0797-5.
- Djoudi, H., and M. Brockhaus, 2011: Is adaptation to climate change gender neutral? Lessons from communities dependent on livestock and forests in northern Mali. *Int. For. Rev.*, **13**, 123–135, doi:10.1505/146554811797406606.
- Djoudi, H., B. Locatelli, C. Vaast, K. Asher, M. Brockhaus, and B. Basnett Sijapati, 2016: Beyond dichotomies: Gender and intersecting inequalities in climate change studies. *Ambio*, **45**, 248–262, doi:10.1007/s13280-016-0825-2.
- Domínguez, P., 2014: Current situation and future patrimonializing perspectives for the governance of agro-pastoral resources in the Ait Ikis transhumants of the High Atlas (Morocco). 148–166, doi:10.4324/9781315768014-14.
- 39 https://www.taylorfrancis.com/books/e/9781317665175/chapters/10.4324/9781315768014-14 (Accessed April 8, 2019).
- Donato, D. C., J. B. Kauffman, D. Murdiyarso, S. Kurnianto, M. Stidham, and M. Kanninen, 2011: Mangroves among the most carbon-rich forests in the tropics. *Nat. Geosci.*, **4**, 293.
- Dooley, K., and S. Kartha, 2018: Land-based negative emissions: risks for climate mitigation and impacts on sustainable development. *Int. Environ. Agreements Polit. Law Econ.*, **18**, 79–98,
- doi:10.1007/s10784-017-9382-9. http://link.springer.com/10.1007/s10784-017-9382-9 (Accessed March 29, 2019).
- Doss, C., C. Kovarik, A. Peterman, A. Quisumbing, and M. van den Bold, 2015a: Gender inequalities in ownership and control of land in Africa: myth and reality. *Agric. Econ.*, **46**, 403–434,

- doi:10.1111/agec.12171. http://doi.wiley.com/10.1111/agec.12171 (Accessed April 2, 2019).
- 2 —, —, —, and —, 2015b: Gender inequalities in ownership and control of land in Africa: myth and reality. *Agric. Econ.*, **46**, 403–434, doi:10.1111/agec.12171.
- 4 —, R. Meinzen-Dick, A. Quisumbing, and S. Theis, 2018a: Women in agriculture: Four myths. *Glob*.
- 5 Food Sec., **16**, 69–74, doi:10.1016/J.GFS.2017.10.001. https://www.sciencedirect.com/science/article/pii/S2211912417300779 (Accessed April 2.
- 6 https://www.sciencedirect.com/science/article/pii/S2211912417300779 (Accessed April 2, 2019).
- 8 —, —, and —, 2018b: Women in agriculture: Four myths. *Glob. Food Sec.*, **16**, 69–74, doi:10.1016/J.GFS.2017.10.001.
- Dougill, A. J., E. D. G. Fraser, and M. S. Reed, 2011: Anticipating Vulnerability to Climate Change in Dryland Pastoral Systems: Using Dynamic Systems Models for the Kalahari. *Ecol. Soc.*, **15**, doi:10.2307/26268132. http://www.istor.org/stable/26268132 (Accessed May 22, 2018).
- Douglas, I., K. Alam, M. Maghenda, Y. Mcdonnell, L. Mclean, and J. Campbell, 2008: Unjust waters: climate change, flooding and the urban poor in Africa. *Environ. Urban.*, **20**, 187–205, doi:10.1177/0956247808089156. http://journals.sagepub.com/doi/10.1177/0956247808089156

16 (Accessed May 17, 2018).

- Dow, K., F. Berkhout, and B. L. Preston, 2013: Limits to adaptation to climate change: A risk approach. *Curr. Opin. Environ. Sustain.*, doi:10.1016/j.cosust.2013.07.005.
- Dowdy, A. J., and A. Pepler, 2018: Pyroconvection Risk in Australia: Climatological Changes in Atmospheric Stability and Surface Fire Weather Conditions. *Geophys. Res. Lett.*, **45**, 2005–2013, doi:10.1002/2017GL076654. http://doi.wiley.com/10.1002/2017GL076654 (Accessed April 14,

22 2019).

- Downing, T.., 2012: Views of the frontiers in climate change adaptation economics. *Wiley Interdiscip. Rev. Clim. Chang.*, **3**, 161–170, doi:10.1002/wcc.157.
- Driscoll, D. A., M. Bode, R. A. Bradstock, D. A. Keith, T. D. Penman, and O. F. Price, 2016: Resolving future fire management conflicts using multicriteria decision making. *Conserv. Biol.*, **30**, 196–205, doi:10.1111/cobi.12580.
- Dryzek, J. S., and J. Pickering, 2017: Deliberation as a catalyst for reflexive environmental governance. *Ecol. Econ.*, **131**, 353–360, doi:10.1016/j.ecolecon.2016.09.011.
- Duchelle, A. E., and Coauthors, 2017: Balancing carrots and sticks in REDD+: implications for social safeguards. *Ecol. Soc.*, **22**, art2, doi:10.5751/ES-09334-220302. https://www.ecologyandsociety.org/vol22/iss3/art2/ (Accessed October 15, 2018).
- Duguma, L. A., P. A. Minang, O. E. Freeman, and H. Hager, 2014a: System wide impacts of fuel usage patterns in the Ethiopian highlands: Potentials for breaking the negative reinforcing feedback cycles. doi:10.1016/j.esd.2014.03.004. http://dx.doi.org/10.1016/j.esd.2014.03.004 (Accessed April 14, 2019).
- 37 —, —, and —, 2014b: System wide impacts of fuel usage patterns in the Ethiopian highlands: Potentials for breaking the negative reinforcing feedback cycles. 39 doi:10.1016/j.esd.2014.03.004.
- Duguma, L. A., P. A. Minang, D. Foundjem-Tita, P. Makui, and S. M. Piabuo, 2018: Prioritizing enablers for effective community forestry in Cameroon. *Ecol. Soc.*, doi:10.5751/ES-10242-230301.
- Durigan, G., and J. A. Ratter, 2016: The need for a consistent fire policy for Cerrado conservation. *J. Appl. Ecol.*, **53**, 11–15, doi:10.1111/1365-2664.12559.
- Duru, M., O. Therond, and M. Fares, 2015: Designing agroecological transitions; A review. *Agron. Sustain. Dev.*, doi:10.1007/s13593-015-0318-x.
- Dwyer, J., and I. Hodge, 2016: Governance structures for social-ecological systems: Assessing

- 1 institutional options against a social residual claimant. *Environ. Sci. Policy*, doi:10.1016/j.envsci.2016.07.017.
- Eakin, H. C., Cognitive and institutional influences on farmers' adaptive capacity: insights into barriers and opportunities for transformative change in central Arizona.
- Easdale, M. H., 2016: Zero net livelihood degradation-the quest for a multidimensional protocol to combat desertification. *SOIL*, **2**, 129–134, doi:10.5194/soil-2-129-2016.
- Easterly, W., 2008a: Institutions: Top Down or Bottom Up? *Am. Econ. Rev.*, **98**, 95–99, doi:10.1257/aer.98.2.95. http://pubs.aeaweb.org/doi/10.1257/aer.98.2.95 (Accessed May 22, 2018).
- 10 ——, 2008b: Institutions: Top down or bottom up? *Am. Econ. Rev.*, **98**, 95–99, doi:10.1257/aer.98.2.95. http://pubs.aeaweb.org/doi/10.1257/aer.98.2.95 (Accessed May 23, 2018).
- EEA, 2016: *Urban adaptation to climate change in Europe : Transforming Cities in a changing climate.*Copenhagen, Denmark, 135 pp. https://www.eea.europa.eu/publications/urban-adaptation-2016.
- Ehara, M., K. Hyakumura, R. Sato, K. Kurosawa, K. Araya, H. Sokh, and R. Kohsaka, 2018: Addressing
 Maladaptive Coping Strategies of Local Communities to Changes in Ecosystem Service
 Provisions Using the DPSIR Framework. *Ecol. Econ.*, doi:10.1016/j.ecolecon.2018.03.008.
- El-Naggar, A., and Coauthors, 2018: Influence of soil properties and feedstocks on biochar potential for carbon mineralization and improvement of infertile soils. *Geoderma*, **332**, 100–108, doi:10.1016/j.geoderma.2018.06.017. https://www-sciencedirect-com.ezp.sub.su.se/science/article/pii/S0016706118300715 (Accessed April 14, 2019).
- ELD Initiative, 2015: *The value of land: Prosperous lands and positive rewards through sustainable land management.* Bonn,.
- Eldridge, D. J., M. A. Bowker, F. T. Maestre, E. Roger, J. F. Reynolds, and W. G. Whitford, 2011:
 Impacts of shrub encroachment on ecosystem structure and functioning: towards a global synthesis. *Ecol. Lett.*, **14**, 709–722, doi:10.1111/j.1461-0248.2011.01630.x. http://www.ncbi.nlm.nih.gov/pubmed/21592276 (Accessed May 18, 2018).
- Eling, M., S. Pradhan, and J. T. Schmit, 2014: The Determinants of Microinsurance Demand. *Geneva Pap. Risk Insur. Issues Pract.*, **39**, 224–263, doi:10.1057/gpp.2014.5. http://link.springer.com/10.1057/gpp.2014.5 (Accessed April 3, 2019).
- 30 Ellis, F., S. Devereux, and P. White, 2009: Social Protection in Africa. *Enterp. Dev. Microfinance*, **20**, 158–160, doi:10.3362/1755-1986.2009.015.
- Ellison, D., and Coauthors, 2017: Trees, forests and water: Coolinsights for a hot world. *Glob. Environ. Chang.*, **43**, 51–61.
- Elmqvist, T., C. Folke, M. Nyström, G. Peterson, J. Bengtsson, B. Walker, and J. Norberg, 2003: Response diversity, ecosystem change, and resilience. *Front. Ecol. Environ.*, **1**, 488–494, doi:10.1890/1540-9295(2003)001[0488:rdecar]2.0.co;2.
- 37 —, M. Tuvendal, J. Krishnaswamy, and K. Hylander, 2013: Managing trade-offs in ecosystem services. *Values, payments institutions Ecosyst. Manag. Cheltenham Edward Elgar Publ.*, 70–89.
- Emerson, K., and A. K. Gerlak, 2014: Adaptation in Collaborative Governance Regimes. *Environ. Manage.*, doi:10.1007/s00267-014-0334-7.
- 41 Endres, J., R. Diaz-Chavez, S. R. Kaffka, L. Pelkmans, J. E. A. Seabra, and A. Walter, 2015:
- Sustainability Certification. Bioenergy & Sustainability: Bridging the gaps, L. Souza, G. M.,
- Victoria, R., Joly, C., Verdade, Ed., SCOPE, Paris
- http://bioenfapesp.org/scopebioenergy/images/chapters/bioen-scope_chapter19.pdf (Accessed May 23, 2018).
- Enfors, E. I., and L. J. Gordon, 2008: Dealing with drought: The challenge of using water system technologies to break dryland poverty traps. *Glob. Environ. Chang.*, **18**, 607–616,

- doi:10.1016/J.GLOENVCHA.2008.07.006.
- https://www.sciencedirect.com/science/article/abs/pii/S0959378008000575 (Accessed April 8, 2019).
- Engel, S., and A. Muller, 2016: Payments for environmental services to promote "climate-smart agriculture"? Potential and challenges. *Agric. Econ.*, **47**, 173–184, doi:10.1111/agec.12307. http://doi.wiley.com/10.1111/agec.12307 (Accessed December 28, 2017).
- Englund, O., and G. Berndes, 2015: How do sustainability standards consider biodiversity? *Wiley Interdiscip. Rev. Energy Environ.*, **4**, 26–50, doi:10.1002/wene.118. http://doi.wiley.com/10.1002/wene.118 (Accessed April 3, 2019).
- Ens, E. J., and Coauthors, 2015: Indigenous biocultural knowledge in ecosystem science and management: Review and insight from Australia. *Biol. Conserv.*, **181**, 133–149, doi:10.1016/J.BIOCON.2014.11.008.
- https://www.sciencedirect.com/science/article/abs/pii/S0006320714004339 (Accessed April 6, 2019).
- Ensor, J., 2011: *Uncertain futures : adapting development to a changing climate*. Practical Action Pub, 108 pp.
- ----, and B. Harvey, 2015: Social learning and climate change adaptation: evidence for international development practice. *Wiley Interdiscip. Rev. Clim. Chang.*, **6**, 509–522, doi:10.1002/wcc.348. http://doi.wiley.com/10.1002/wcc.348 (Accessed January 2, 2018).
- Eory, V., C. F. E. Topp, A. Butler, and D. Moran, 2018: Addressing Uncertainty in Efficient Mitigation of Agricultural Greenhouse Gas Emissions. *J. Agric. Econ.*, **69**, 627–645, doi:10.1111/1477-9552.12269.
- EPA, 2018: *Ireland's Final Greenhouse Gas Emissions: 1990 2016*. Dublin, http://www.epa.ie/pubs/reports/air/airemissions/ghgemissions2016/Report_GHG 1990-2016 April_for Website-v3.pdf.
- Epanchin-Niell, R. S., M. B. Hufford, C. E. Asian, J. P. Sexton, J. D. Port, and T. M. Waring, 2010:
 Controlling invasive species in complex social landscapes. *Front. Ecol. Environ.*, doi:10.1890/090029.
- Era Consultancy, 2006: *The Environment Impact Assessment (EIA) Notification*, 2006. New Delhi, http://www.eraconsultancy.org.in/pdf/EIA_Notification_2006.pdf (Accessed April 14, 2019).
- Eriksen, S., and Coauthors, 2011: When not every response to climate change is a good one: Identifying principles for sustainable adaptation. *Clim. Dev.*, **3**, 7–20, doi:10.3763/cdev.2010.0060.
- Erkossa, T., A. Wudneh, B. Desalegn, and G. Taye, 2015: Linking soil erosion to on-site financial cost:
 Lessons from watersheds in the Blue Nile basin. *Solid Earth*, **6**, 765–774, doi:10.5194/se-6-765-2015.
- Estrin, D., 2016: LIMITING DANGEROUS CLIMATE CHANGE THE CRITICAL ROLE OF CITIZEN
 SUITS AND DOMESTIC COURTS DESPITE THE PARIS AGREEMENT. 36 pp.
- and S. V. Tan, 2016: Thinking Outside the Boat about Climate Change Loss and Damage.
 https://www.cigionline.org/publications/thinking-outside-boat-about-climate-change-loss-and-damage (Accessed May 25, 2018).
- Estrin, S., and M. Prevezer, 2011: The role of informal institutions in corporate governance: Brazil, Russia, India, and China compared. *Asia Pacific J. Manag.*, **28**, 41–67, doi:10.1007/s10490-010-9229-1.
- Etkin, D., J. Medalye, and K. Higuchi, 2012: Climate warming and natural disaster management: An exploration of the issues. *Clim. Change*, doi:10.1007/s10584-011-0259-6.
- European Commission, 2012: *Renewable energy progress and biofuels sustainability*.

 http://ec.europa.eu/energy/renewables/reports/doc/2013 renewable energy progress.pdf

- 1 (Accessed October 15, 2018).
- 2 European Union, 2018: DIRECTIVES DIRECTIVE (EU) 2018/2001 OF THE EUROPEAN
- 3 PARLIAMENTAND OF THE COUNCIL of 11 December 2018 on the promotion of the use of
- 4 energy from renewable sources (recast) (Text with EEA relevance). https://eur-
- 5 lex.europa.eu/legal-content/EN/TXT/PDF/?uri=CELEX:32018L2001&from=EN (Accessed April 8, 2019).
- Ewel, K., R. TWILLEY, and J. I. N. Ong, 1998: Different kinds of mangrove forests provide different goods and services. *Glob. Ecol. Biogeogr. Lett.*, **7**, 83–94.
- 9 Faaij, A. P., 2018: Securing sustainable resource availability of biomass for energy applications in
- 10 Europe; review of recent literature. The role of biomass for energy and materials for GHG
- 11 mitigation from a global and European perspective. https://bioenergyeurope.org/wp-
- content/uploads/2018/11/Bioenergy-Europe-EU-Biomass-Resources-André-Faaij-Final.pdf
- 13 (Accessed April 8, 2019).
- 14 Fadairo, O. S., R. Calland, Y. Mulugetta, and J. Olawoye, 2017: A Corruption Risk Assessment for
- Reducing Emissions from Deforestation and Forest Degradation in Nigeria. *Int. J. Clim. Chang.*
- 16 Impacts Responses, **10**, 1–21, doi:10.18848/1835-7156/CGP/v10i01/1-21.
- 17 https://cgscholar.com/bookstore/works/a-corruption-risk-assessment-for-reducing-emissions-
- from-deforestation-and-forest-degradation-in-nigeria (Accessed May 23, 2018).
- Fairbairn, M., 2015: Foreignization, Financialization and Land Grab Regulation. *J. Agrar. Chang.*, **15**, 581–591, doi:10.1111/joac.12112.
- Falkenmark, M., 2001: The greatest water problem: the inability to link environmental security, water security and food security. *Int. J. Water Resour. Dev.*, **17**, 539–554.
- Falkowski, T. B., S. A. W. Diemont, A. Chankin, and D. Douterlungne, 2016: Lacandon Maya
- 24 traditional ecological knowledge and rainforest restoration: Soil fertility beneath six agroforestry
- 25 system trees. *Ecol. Eng.*, **92**, 210–217, doi:10.1016/J.ECOLENG.2016.03.002.
- https://www.sciencedirect.com/science/article/abs/pii/S0925857416301513 (Accessed April 6, 2019).
- Fameree, C., 2016: Political contestations around land deals: insights from Peru. *Can. J. Dev. Stud. Can. D ETUDES DUDEVELOPPEMENT*, **37**, 541–559, doi:10.1080/02255189.2016.1175340.
- 30 Fankhauser, S., 2017: Adaptation to Climate Change.
- FAO, 2010: Climate-Smart Agriculture: Policies, Practices and Financing for Food Security, Adaptation and Mitigation. Rome,.
- 33 —, 2011a: *State of Food and Agriculture 2010-2011*. 147 pp.
- 34 —, 2011b: THE STATE OF FOOD AND AGRICULTURE WOMEN IN AGRICULTURE 2010-11
- 35 . Closing the gender gap for development. http://www.fao.org/catalog/inter-e.htm (Accessed April
- 36 2, 2019).
- 37 —, 2011c: THE STATE OF FOOD AND AGRICULTURE WOMEN IN AGRICULTURE 2010-11
- 38 .Closing the gender gap for development.
- ——, 2015a: Voluntary Guidelines for Securing Sustainable Small-Scale Fisheries in the Context of Food Security and Poverty Eradication. *Food Agric. Organ. United Nations*,
- http://www.fao.org/3/a-i4356en.pdf (Accessed November 1, 2018).
- 42 —, 2015b: *The impact of disasters on agriculture and food security*. ITALY, http://www.fao.org/3/a-i5128e.pdf (Accessed October 3, 2018).
- 44 —, 2015c: Gender and Land Statistics Recent developments in FAO's Gender and Land Rights Database. ROME, www.fao.org/publications (Accessed April 4, 2019).
- 46 —, 2015d: Gender and Land Statistics Recent developments in FAO's Gender and Land Rights Database. ROME.

- 1 —, 2016: *The agriculture sectors in the Intended Nationally Determined Contributions: Analysis.*2 Rome, Italy, http://www.fao.org/3/a-i5687e.pdf.
- 3 —, 2017a: *The future of food and agriculture: Trends and challenges.* 180 pp. http://www.fao.org/3/a-i6583e.pdf.
- 5 —, 2017b: FAO Cereal Supply and Demand Brief | FAO | Food and Agriculture Organization of the United Nations. *Fao*, 1.
- Farber, D. A., 2015: Coping with uncertainty: Cost-benefit analysis, the precautionary principle, and climate change. *Washingt. Law Rev.*, doi:10.1525/sp.2007.54.1.23.
- Farfan, J., and C. Breyer, 2017: Structural changes of global power generation capacity towards sustainability and the risk of stranded investments supported by a sustainability indicator. *J. Clean. Prod.*, **141**, 370–384.
- Fawcett, A., L. Clarke, S. Rausch, and J. P. Weyant, 2014: Overview of EMF 24 Policy Scenarios. *Energy J.*, **35**, 33–60.
- Faye, B., and Coauthors, 2018: Impacts of 1.5 versus 2.0 °c on cereal yields in the West African Sudan Savanna. *Environ. Res. Lett.*, doi:10.1088/1748-9326/aaab40.
- Fearnside, P. M., 2015: Deforestation soars in the Amazon. *Nature*, **521**, 423–423, doi:10.1038/521423b. http://www.nature.com/articles/521423b (Accessed April 23, 2019).
- Feliciano, D., C. Hunter, B. Slee, and P. Smith, 2014: ScienceDirect Climate change mitigation options in the rural land use sector: Stakeholders' perspectives on barriers, enablers and the role of policy in North East Scotland. *Environ. Sci. Policy*, **44**, 26–38, doi:10.1016/j.envsci.2014.07.010. http://dx.doi.org/10.1016/j.envsci.2014.07.010.
- Fellmann, T., P. Witzke, F. Weiss, B. Van Doorslaer, D. Drabik, I. Huck, G. Salputra, and T. Jansson, 2018: Major challenges of integrating agriculture into climate change mitigation policy frameworks. 451–468, doi:10.1007/s11027-017-9743-2.
- Fencl, J. S., M. E. Mather, K. H. Costigan, and M. D. Daniels, 2015: How big of an effect do small dams have? Using geomorphological footprints to quantify spatial impact of low-head dams and identify patterns of across-dam variation. *PLoS One*, **10**, e0141210.
- Ferguson, G., and T. Gleeson, 2012: Vulnerability of coastal aquifers to groundwater use and climate change. *Nat. Clim. Chang.*, **2**, 342–345, doi:10.1038/nclimate1413. http://www.nature.com/articles/nclimate1413 (Accessed March 29, 2019).
- Fernandes, K., L. Verchot, W. Baethgen, V. Gutierrez-Velez, M. Pinedo-Vasquez, and C. Martius, 2017: Heightened fire probability in Indonesia in non-drought conditions: the effect of increasing temperatures. *Environ. Res. Lett.*, **12**, 054002, doi:10.1088/1748-9326/aa6884. http://stacks.iop.org/1748-
- 35 9326/12/i=5/a=054002?key=crossref.cb943b6a65dbd8384efb770f0ca7d8ed (Accessed April 14, 2019).
- 37 Fernandez-Gimenez, M. E., 2000: THE ROLE OF MONGOLIAN NOMADIC PASTORALISTS'
 38 ECOLOGICAL KNOWLEDGE IN RANGELAND MANAGEMENT. *Ecol. Appl.*, **10**, 1318–
 39 1326, doi:10.1890/1051-0761(2000)010[1318:TROMNP]2.0.CO;2.
 40 https://esajournals.onlinelibrary.wiley.com/doi/abs/10.1890/105141 0761(2000)010% 5B1318:TROMNP% 5D2.0.CO% 3B2 (Accessed April 8, 2019).
- 42 Few, R., and M. G. L. Tebboth, 2018: Recognising the dynamics that surround drought impacts. *J. Arid*
- Feyen, E., R. Lester, and R. Rocha, 2011: What drives the development of the insurance sector? an empirical analysis based on a panel of developed and developing countries. *Policy Res. Work.*Pap. Ser., https://ideas.repec.org/p/wbk/wbrwps/5572.html (Accessed April 3, 2019).
- 47 Filatova, T., 2014: Market-based instruments for flood risk management: A review of theory, practice

Environ.,.

43

- 1 and perspectives for climate adaptation policy. Environ. Sci. Policy, 37, 227-242, 2 doi:10.1016/j.envsci.2013.09.005.
- 3 Filiberto, B. D., E. Wethington, and K. Pillemer, 2010: Older People and Climate Change: 4 Vulnerability and Health Effects. Generations, 33, 19–26.
- 5 Findell, K. L., A. Berg, P. Gentine, J. P. Krasting, B. R. Lintner, S. Malyshev, J. A. Santanello, and E. Shevliakova, 2017: The impact of anthropogenic land use and land cover change on regional 6 7 climate extremes. *Nat. Commun.*, **8**, 989, doi:10.1038/s41467-017-01038-w.
- 8 Finley-Brook, M., 2007: Indigenous land tenure insecurity fosters illegal logging in Nicaragua. *Int. For.* Rev., 9, 850–864, doi:10.1505/ifor.9.4.850. 9
- 10 Fischer, C., and R. G. Newell, 2008: Environmental and technology policies for climate mitigation. J. 11 Environ. Econ. Manage., 55, 142–162, doi:10.1016/j.jeem.2007.11.001.
- 12 Fischer, E. M., and R. Knutti, 2015: Anthropogenic contribution to global occurrence of heavy-13 and high-temperature extremes. Clim. precipitation Nat. Chang.. 14 doi:10.1038/nclimate2617. http://www.nature.com/articles/nclimate2617 (Accessed April 14, 15 2019).
- Fischer, J., and Coauthors, 2017: Reframing the Food-Biodiversity Challenge. Trends Ecol. Evol., 16 doi:10.1016/j.tree.2017.02.009. 17
- 18 Fishman, R., N. Devineni, and S. Raman, 2015: Can improved agricultural water use efficiency save 19 India's groundwater? Environ. Res. Lett., doi:10.1088/1748-9326/10/8/084022.
- 20 Fiszbein, A., R. Kanbur, and R. Yemtsov, 2014: Social protection and poverty reduction: Global 21 patterns and some targets. World Dev., **61**, 167–177, doi:10.1016/j.worlddev.2014.04.010.
- 22 Flahaux, M.-L., and H. De Haas, 2016: African migration: trends, patterns, drivers. Comp. Migr. Stud., 23 doi:10.1186/s40878-015-0015-6.
- 24 Fleskens, Luuk, Stringer, L..., 2014: Land management and policy responses to mitigate desertification 25 degradation. L. Degrad. Dev., 25, 1–4, doi:10.1002/ldr.2272. 26 http://doi.wiley.com/10.1002/ldr.2272 (Accessed May 23, 2018).
- 27 Fleskens, L., D. Nainggolan, and L. C. Stringer, 2014: An Exploration of Scenarios to Support Sustainable Land Management Using Integrated Environmental Socio-economic Models. 28 29 Environ. Manage., 54, 1005–1021, doi:10.1007/s00267-013-0202-x.
- 30 Fletcher, A. J., 2017: Maybe tomorrow will be better": Gender and farm work in a changing climate. 31 Climate change and gender in rich countries: Work, public policy and action, M.. Cohen, Ed., 32 Routledge., Abingdon, Oxon; New York, NY:, 185-198.
- 33 Fletcher, A. J., 2018: What works for women in agriculture? Women in Agriculture Worldwide: Key 34 Issues and Practical Approaches, A.J. Fletcher and W. Kubik, Eds., Routledge, London and New 35 York, 257-268 https://www.routledge.com/Women-in-Agriculture-Worldwide-Key-issues-and-36 practical-approaches-1st/Fletcher-Kubik/p/book/9781472473080 (Accessed April 2, 2019).
- 37 Fletcher, A. J., and E. Knuttila, 2016: Gendering change: Canadian farm women respond to drought. 38 Vulnerability and adaptation to drought: The Canadian prairies and South America, H. Diaz, M. 39 Hurlbert, and J. Warren, Eds., University of Calgary Press, Calgary, AB, 159–177.
- 40 Fleurbaey, M., and Coauthors, 2014: Sustainable Development and Equity. Climate Change 2014: 41 Mitigation of Climate Change. Contribution of Working Group III to the Fifth Assessment Report 42 of the Intergovernmental Panel on Climate Change, 283–350.
- 43 Floater, G., P. Rode, B. Friedel, and A. Robert, 2014: Steering Urban Growth: Governance, Policy and 44 Finance. LSE Cities,.
- 45 Folke, C., S. R. Carpenter, B. Walker, M. Scheffer, T. Chapin, and J. Rockström, 2010: Resilience thinking: Integrating resilience, adaptability and transformability. Ecol. Soc., 15, doi:10.5751/ES-46 03610-150420. 47

- Fontaine, J. J., 2011: Improving our legacy: Incorporation of adaptive management into state wildlife action plans. *J. Environ. Manage.*, **92**, 1403–1408, doi:10.1016/j.jenvman.2010.10.015.
- Ford, A., R. Dawson, P. Blythe, and S. Barr, 2018: Land-use transport models for climate change mitigation and adaptation planning. *J. Transp. Land Use*, **11**, 83–101, doi:10.5198/jtlu.2018.1209. http://dx.doi.org/10.5198/jtlu.2018.1209 (Accessed February 25, 2019).
- Ford, J. D., and T. Pearce, 2010: What we know, do not know, and need to know about climate change vulnerability in the western Canadian Arctic: A systematic literature review. *Environ. Res. Lett.*, doi:10.1088/1748-9326/5/1/014008.
- 9 —, and C. Goldhar, 2012: Climate change vulnerability and adaptation in resource dependent communities: A case study from West Greenland. *Clim. Res.*, **54**, 181–196, doi:10.3354/cr01118.
- Ford, J. D., and L. Berrang-Ford, 2016: The 4Cs of adaptation tracking: consistency, comparability, comprehensiveness, coherency. *Mitig. Adapt. Strateg. Glob. Chang.*, **21**, 839–859, doi:10.1007/s11027-014-9627-7. https://doi.org/10.1007/s11027-014-9627-7.
- Ford, J. D., L. Cameron, J. Rubis, M. Maillet, D. Nakashima, A. C. Willox, and T. Pearce, 2016:
 Including indigenous knowledge and experience in IPCC assessment reports. *Nat. Clim. Chang.*,
 46, 349–353, doi:10.1038/nclimate2954. http://www.nature.com/articles/nclimate2954 (Accessed April 9, 2019).
- Forsyth, T., 2018: Is resilience to climate change socially inclusive? Investigating theories of change processes in Myanmar. *World Dev.*, **111**, 13–26, doi:10.1016/j.worlddev.2018.06.023. https://linkinghub.elsevier.com/retrieve/pii/S0305750X18302158 (Accessed April 16, 2019).
- Foudi, S., and K. Erdlenbruch, 2012: The role of irrigation in farmers' risk management strategies in France. *Eur. Rev. Agric. Econ.*, **39**, 439–457.
- Foxon, T. J., M. S. Reed, and L. C. Stringer, 2009: Governing Long-Term Social Ecological Change:
 What Can the Adaptive Management and Transition Management Approaches Learn from Each
 Other? *Change*, **20**, 3–20, doi:10.1002/eet.
- Fra. Paleo, U., 2015: Risk governance: The articulation of Hazard, politics and ecology.
- Frank, S., and Coauthors, 2017: Reducing greenhouse gas emissions in agriculture without compromising food security? *Environ. Res. Lett.*, **12**, 105004, doi:10.1088/1748-9326/aa8c83. http://stacks.iop.org/1748-
- 30 9326/12/i=10/a=105004?key=crossref.000b6ab1748d1b0af07f66e0f496f0a3 (Accessed December 13, 2017).
- Franz, M., N. Schlitz, and K. P. Schumacher, 2017: Globalization and the water-energy-food nexus-Using the global production networks approach to analyze society-environment relations. *Environmental Science and Policy*.
- Fraser, E. D. G., W. Mabee, and F. Figge, 2005: A framework for assessing the vulnerability of food systems to future shocks. *Futures*, **37**, 465–479, doi:10.1016/J.FUTURES.2004.10.011. https://www.sciencedirect.com/science/article/pii/S001632870400151X (Accessed May 17, 2018).
- Fraser, E. D. G., A. J. Dougill, K. Hubacek, C. H. Quinn, J. Sendzimir, and M. Termansen, 2011:
 Assessing Vulnerability to Climate Change in Dryland Livelihood Systems: Conceptual
 Challenges and Interdisciplinary Solutions. *Ecol. Soc.*, **16**, art3, doi:10.5751/ES-03402-160303.
 http://www.ecologyandsociety.org/vol16/iss3/art3/ (Accessed May 22, 2018).
- Fre, Z., 2018: *Knowledge Sovereignty Among African Cattle Herders*. UCL Press., https://www.ucl.ac.uk/bartlett/development/publications/2018/jun/knowledge-sovereignty-among-african-cattle-herders (Accessed April 24, 2019).
- 46 Frechette, A., C. Ginsburg, W. Walker, S. Gorelik, S. Keene, C. Meyer, K. Reytar, and P. Veit, 2018:
 47 A Global Baseline of Carbon Storage in Collective Lands. Washington D C,
 48 https://rightsandresources.org/wp-content/uploads/2018/09/A-Global-Baseline_RRI_Sept-

- 1 2018.pdf (Accessed April 13, 2019).
- 2 Fredriksson, P. G., and E. Neumayer, 2016: Corruption and Climate Change Policies: Do the Bad Old
- Days Matter? *Environ. Resour. Econ.*, **63**, 451–469, doi:10.1007/s10640-014-9869-6. http://link.springer.com/10.1007/s10640-014-9869-6 (Accessed October 5, 2018).
- Freebairn, J., 2016: A Comparison of Policy Instruments to Reduce Greenhouse Gas Emissions *. *Econ. Pap.*, **35**, 204–215, doi:10.1111/1759-3441.12141.
- French, S., 2013: Cynefin, statistics and decision analysis. *J. Oper. Res. Soc.*, doi:10.1057/jors.2012.23.
- 8 French, S., 2015: Cynefin: Uncertainty, small worlds and scenarios. *J. Oper. Res. Soc.*, **66**, 1635–1645, doi:10.1057/jors.2015.21.
- Fridahl, M., and B. O. Linnér, 2016: Perspectives on the Green Climate Fund: possible compromises on capitalization and balanced allocation. *Clim. Dev.*, **8**, 105–109, doi:10.1080/17565529.2015.1040368.
- Friis, C., and J. Ø. Nielsen, 2016: Small-scale land acquisitions, large-scale implications: Exploring the case of Chinese banana investments in Northern Laos. *Land use policy*, **57**, 117–129, doi:10.1016/j.landusepol.2016.05.028.
- Fritsche, U., and Coauthors, 2017a: *GLOBAL LAND OUTLOOK WORKING PAPER: ENERGY AND LAND USE*. Bonn, 60 pp. https://knowledge.unccd.int/sites/default/files/2018-06/2.
- 18 Fritsche% 2Bet% 2Bal% 2B% 282017% 29% 2BEnergy% 2Band% 2BLand% 2BUse% 2B-
- 19 %2BGLO%2Bpaper-corr.pdf (Accessed April 3, 2019).
- 20 —, and Coauthors, 2017b: *GLOBAL LAND OUTLOOK WORKING PAPER: ENERGY AND LAND USE*. Bonn, 60 pp.
- Fuerth, L. S., 2009: Operationalizing Anticipatory Governance. *Prism*,.
- 23 —, and E. M. H. Faber, 2013: Anticipatory governance: Winning the future. *Futurist*,.
- Fujimori, S., T. Hasegawa, J. Rogelj, X. Su, P. Havlik, V. Krey, K. Takahashi, and K. Riahi, 2018a:
- Inclusive climate change mitigation and food security policy under 1.5 °C climate goal. *Environ*.
- 26 Res. Lett., **13**, 074033, doi:10.1088/1748-9326/aad0f7. http://stacks.iop.org/1748-27 9326/13/i=7/a=074033?key=crossref.a32ea879418f0f13056428c7ab426997 (Accessed April 10,
- 28 2019).
- 29 _____, _____, _____, _____, and ______, 2018b: Inclusive climate change mitigation and
- food security policy under 1.5 °C climate goal. *Environ. Res. Lett.*, **13**, 074033, doi:10.1088/1748-9326/aad0f7. http://stacks.iop.org/1748-
- 32 9326/13/i=7/a=074033?key=crossref.a32ea879418f0f13056428c7ab426997 (Accessed April 23,
- 33 2019).
- 34 Fuller, T., and M. Qingwen, 2013: Understanding Agricultural Heritage Sites as Complex Adaptive
- 35 Systems: The Challenge of Complexity. https://doi.org/10.5814/j.issn.1674-764x.2013.03.002, 4,
- 36 195–201, doi:10.5814/J.ISSN.1674-764X.2013.03.002. https://bioone.org/journals/Journal-of-
- Resources-and-Ecology/volume-4/issue-3/j.issn.1674-764x.2013.03.002/Understanding-
- 38 Agricultural-Heritage-Sites-as-Complex-Adaptive-Systems--The/10.5814/j.issn.1674-
- 39 764x.2013.03.002.short (Accessed April 8, 2019).
- Fung, A., 2015: Putting the Public Back into Governance: The Challenges of Citizen Participation and Its Future. *Public Adm. Rev.*, **75**, 513–522, doi:10.1111/puar.12361. http://doi.wiley.com/10.1111/puar.12361 (Accessed October 2, 2018).
- Furtado, F., 2018: A construção da natureza e a natureza da construção: políticas de incentivo aos serviços ambientais no Acre e no Mato Grosso. *Estud. Soc. e Agric.*, 123–147. https://revistaesa.com/ojs/index.php/esa/article/view/1152 (Accessed March 9, 2019).
- Fuso Nerini, F., C. Ray, and Y. Boulkaid, 2017: The cost of cooking a meal. The case of Nyeri County, Kenya. *Environ. Res. Lett.*, **12**, 065007, doi:10.1088/1748-9326/aa6fd0.

- 1 http://stacks.iop.org/1748-
- 2 9326/12/i=6/a=065007?key=crossref.1232d9fca5f5811880c57142e5e84687 (Accessed May 23, 3
- 4 —, and Coauthors, 2018: Mapping synergies and trade-offs between energy and the Sustainable 5 Development Goals. Nat. Energy, 3. 10–15, doi:10.1038/s41560-017-0036-5. http://www.nature.com/articles/s41560-017-0036-5 (Accessed May 23, 2018). 6
- 7 Fuss, S., and Coauthors, 2014: Betting on negative emissions. Nat. Clim. Chang., 4, 850-853, doi:10.1038/nclimate2392. http://www.nature.com/doifinder/10.1038/nclimate2392 (Accessed 8 9 December 13, 2017).
- 10 -, and Coauthors, 2018: Negative emissions—Part 2: Costs, potentials and side effects. Environ. 11 Res. Lett., 13, 063002, doi:10.1088/1748-9326/aabf9f.
- 12 Fussell, E., L. M. Hunter, and C. L. Gray, 2014: Measuring the environmental dimensions of human 13 migration: The demographer's toolkit. Glob. Environ. Chang., 14 doi:10.1016/j.gloenvcha.2014.07.001.
- 15 Fyson, C., and L. Jeffery, 2018: Examining treatment of the LULUCF sector in the NDCs. 20th EGU Gen. Assem. EGU2018, Proc. from Conf. held 4-13 April. 2018 Vienna, Austria, p.16542, 20, 16 17 16542. http://adsabs.harvard.edu.ezp.sub.su.se/abs/2018EGUGA..2016542F (Accessed October 18 15, 2018).
- 19 Gabay, M., and M. Alam, 2017: Community forestry and its mitigation potential in the Anthropocene: 20 The importance of land tenure governance and the threat of privatization. For. Policy Econ., 79, 21 26–35, doi:10.1016/j.forpol.2017.01.011.
- 22 Gallagher, J., 2014: Learning about an Infrequent Event: Evidence from Flood Insurance Take-Up in 23 the United States. Am. Econ. J. Appl. Econ., 6, 206–233, doi:10.1257/app.6.3.206. 24 http://pubs.aeaweb.org/doi/10.1257/app.6.3.206 (Accessed April 3, 2019).
- Gallina, V., S. Torresan, A. Critto, A. Sperotto, T. Glade, and A. Marcomini, 2016: A review of multi-25 risk methodologies for natural hazards; Consequences and challenges for a climate change impact 26 27 assessment. J. Environ. Manage., 168, 123–132, doi:10.1016/j.jenvman.2015.11.011.
- 28 Gan, J., A. Jarrett, and C. J. Gaither, 2014: Wildfire risk adaptation: propensity of forestland owners to 29 purchase wildfire insurance in the southern United States. Can. J. For. Res., 44, 1376–1382, 30 doi:10.1139/cifr-2014-0301. http://www.nrcresearchpress.com/doi/10.1139/cjfr-2014-0301 31 (Accessed May 16, 2018).
- 32 Gandenberger, C., M. Bodenheimer, J. Schleich, R. Orzanna, and L. Macht, 2016: Factors driving 33 international technology transfer; empirical insights from a CDM project survey. Clim. Policy, 16, 34 1065-1084. doi:10.1080/14693062.2015.1069176. 35 https://www.tandfonline.com/doi/full/10.1080/14693062.2015.1069176 (Accessed March 17, 36 2019).
- 37 Garcia, C., and C. J. Fearnley, 2012: Evaluating critical links in early warning systems for natural 38 hazards. Environmental Hazards.
- 39 Gardner, T. A., and Coauthors, 2018a: Transparency and sustainability in global commodity supply 40 chains. doi:10.1016/j.worlddev.2018.05.025. https://doi.org/10.1016/j.worlddev.2018.05.025 41 (Accessed April 7, 2019).
- 42 -, and Coauthors, 2018b: Transparency and sustainability in global commodity supply chains. 43 doi:10.1016/j.worlddev.2018.05.025.
- 44 Garnett, S. T., and Coauthors, 2018: A spatial overview of the global importance of Indigenous lands 45 369-374. doi:10.1038/s41893-018-0100-6. for conservation. Nat. Sustain., 1. 46 http://www.nature.com/articles/s41893-018-0100-6 (Accessed April 11, 2019).
- 47 Garnett, T., and Coauthors, 2013: Sustainable Intensification in Agriculture: Premises and Policies. 48 Science (80-.)., **341**.

Subject to Copy-editing Do Not Cite, Quote or Distribute

- Garrett, R. D., and Coauthors, 2019: Criteria for effective zero-deforestation commitments. 1 doi:10.1016/j.gloenvcha.2018.11.003. http://creativecommons.org/licenses/BY-NC-ND/4.0/ 2 3 (Accessed April 7, 2019).
- 4 Gasparatos, A., and Coauthors, 2018a: Mechanisms and indicators for assessing the impact of biofuel feedstock production on ecosystem services. Biomass and Bioenergy, 114, 157-173, 5 doi:10.1016/j.biombioe.2018.01.024. 6
- https://linkinghub.elsevier.com/retrieve/pii/S0961953418300308 (Accessed April 13. 2019). 7
- 8 , and Coauthors, 2018b: Survey of local impacts of biofuel crop production and adoption of ethanol 9 southern Africa. Sci.Data, 5, 180186, doi:10.1038/sdata.2018.186. http://www.nature.com/articles/sdata2018186 (Accessed April 13, 2019). 10
- 11 Gasparatos, A., C. Romeu-Dalmau, G. von Maltitz, F. X. Johnson, C. B. Jumbe, P. Stromberg, and K. 12 Willis, 2018c: Using an ecosystem services perspective to assess biofuel sustainability. *Biomass* 114. $1-\bar{7}$. doi:10.1016/j.biombioe.2018.01.025. 13 Bioenergy. https://linkinghub.elsevier.com/retrieve/pii/S096195341830031X (Accessed April 13, 2019). 14
- 15 Gazol, A., J. J. Camarero, J. J. Jiménez, D. Moret-Fernández, M. V. López, G. Sangüesa-Barreda, and 16 J. M. Igual, 2018: Beneath the canopy: Linking drought-induced forest die off and changes in soil 17 properties. For. Ecol. Manage., doi:10.1016/j.foreco.2018.04.028.
- 18 GBEP, 2017: The Global Bioenergy Partnership A Global Commitment to Bioenergy. 4 pp. http://www.globalbioenergv.org/fileadmin/user_upload/gbep/docs/ENGLISH_Background_note 19 20 _GBEP_Setember_2016_FINAL.pdf (Accessed April 8, 2019).
- 21 Geddes, A., T. S. Schmidt, and B. Steffen, 2018: The multiple roles of state investment banks in low-22 carbon energy finance: An analysis of Australia, the UK and Germany. Energy Policy, 115, 158– 23 170, doi:10.1016/j.enpol.2018.01.009.
- 24 Geden, O., G. P. Peters, and V. Scott, 2019: Targeting carbon dioxide removal in the European Union. 25 Policy. **19**. 487–494. doi:10.1080/14693062.2018.1536600. 26 https://www.tandfonline.com/doi/full/10.1080/14693062.2018.1536600 (Accessed March 30, 27 2019).
- 28 van der Geest, K., and K. Warner, 2014: Vulnerability, Coping and Loss and Damage from Climate 29 Events. Hazards, Risks and, Disasters in Society.
- 30 Geisler, C., and B. Currens, 2017: Impediments to inland resettlement under conditions of accelerated 31 sea level rise. Land use policy, doi:10.1016/j.landusepol.2017.03.029.
- 32 German, L., and G. Schoneveld, 2012: A review of social sustainability considerations among EU-33 approved voluntary schemes for biofuels, with implications for rural livelihoods. Energy Policy, doi:10.1016/J.ENPOL.2012.09.022. 34 765–778. https://www-sciencedirect-35 com.ezp.sub.su.se/science/article/pii/S0301421512007975 (Accessed May 23, 2018).
- Gersonius, B., R. Ashley, A. Pathirana, and C. Zevenbergen, 2013: Climate change uncertainty: 36 37 building flexibility into water and flood risk infrastructure. Clim. Change, 116, 411–423.
- Gheewala, S. H., G. Berndes, and G. Jewitt, 2011: The bioenergy and water nexus. *Biofuels, Bioprod.* 38 39 *Biorefining*, **5**, 353–360.
- Ghilardi, A., and Coauthors, 2016a: Spatiotemporal modeling of fuelwood environmental impacts: 40 Towards improved accounting for non-renewable biomass. Environ. Model. Softw., 82, 241–254, 41 42 doi:10.1016/j.envsoft.2016.04.023.
- https://linkinghub.elsevier.com/retrieve/pii/S1364815216301189 (Accessed April 2, 2019). 43
- 44 , and Coauthors, 2016b: Spatiotemporal modeling of fuelwood environmental impacts: Towards 45 improved accounting for non-renewable biomass. Environ. Model. Softw., 82, 241-254, 46 doi:10.1016/j.envsoft.2016.04.023.
- 47 Ghilardi, A., A. Tarter, and R. Bailis, 2018: Potential environmental benefits from woodfuel transitions in Haiti: Geospatial scenarios to 2027. Environ. Res. Lett., 13, 035007, doi:10.1088/1748-48

Subject to Copy-editing

- 1 9326/aaa846. http://stacks.iop.org/1748-
- 9326/13/i=3/a=035007?key=crossref.a43a541bcd114bd335c7546a250389dc (Accessed April 2, 2 3
- Ghosh, A., S. Schmidt, T. Fickert, and M. Nüsser, 2015: The Indian Sundarban mangrove forests: 4 5 history, utilization, conservation strategies and local perception. *Diversity*, 7, 149–169.
- 6 Ghosh, S., H. Vittal, T. Sharma, S. Karmakar, K. S. Kasiviswanathan, Y. Dhanesh, K. P. Sudheer, and 7 S. S. Gunthe, 2016: Indian Summer Monsoon Rainfall: Implications of Contrasting Trends in the **Spatial** and 8 Variability of Means Extremes. PLoSOne,11, 9 doi:10.1371/journal.pone.0158670. http://dx.plos.org/10.1371/journal.pone.0158670 (Accessed 10 May 18, 2018).
- 11 Gibson, L., E. N. Wilman, and W. F. Laurance, 2017: How Green is 'Green' Energy? Trends Ecol. 12 Evol., 32, 922-935.
- 13 Giessen, L., S. Burns, M. A. K. Sahide, and A. Wibowo, 2016a: From governance to government: The 14 strengthened role of state bureaucracies in forest and agricultural certification. Policy Soc., 35, 15 71-89. doi:10.1016/j.polsoc.2016.02.001.
- https://www.tandfonline.com/doi/full/10.1016/j.polsoc.2016.02.001 (Accessed April 3, 2019). 16
- 17 —, and ——, 2016b: From governance to government: The strengthened role of state 18 bureaucracies in forest and agricultural certification. *Policy Soc.*, **35**, 71–89, 19 doi:10.1016/j.polsoc.2016.02.001.
- Gilbert, C. L., 2010: How to understand high food prices. J. Agric. Econ., doi:10.1111/j.1477-20 21 9552.2010.00248.x.
- 22 Gill, A. B., 2005: Offshore renewable energy: ecological implications of generating electricity in the 23 coastal zone. *J. Appl. Ecol.*, **42**, 605–615.
- 24 Girard, C., M. Pulido-Velazquez, J.-D. Rinaudo, C. Pagé, and Y. Caballero, 2015: Integrating top-down 25 and bottom-up approaches to design global change adaptation at the river basin scale. Glob. 26 Environ. Chang., 34, 132–146, doi:https://doi.org/10.1016/j.gloenvcha.2015.07.002.
- 27 Girma, H. M., R. M. Hassan, and G. Hertzler, 2012: Forest conservation versus conversion under 28 uncertain market and environmental forest benefits in Ethiopia: The case of Sheka forest. For. 29 Policy Econ., doi:10.1016/j.forpol.2012.01.001.
- 30 Gitau, J. K., and Coauthors, 2019: Implications on Livelihoods and the Environment of Uptake of 31 Cook Stoves among Kenya's Rural Households. Appl. Sci., 9, 1205, doi:10.3390/app9061205. https://www.mdpi.com/2076-3417/9/6/1205 (Accessed April 14, 32 33 2019).
- 34 Glachant, M., and A. Dechezleprêtre, 2017: What role for climate negotiations on technology transfer? 35 17. 962-981. doi:10.1080/14693062.2016.1222257. https://www.tandfonline.com/doi/full/10.1080/14693062.2016.1222257 (Accessed May 22, 36 37 2018).
- 38 Glauben, T., T. Herzfeld, S. Rozelle, and X. Wang, 2012: Persistent Poverty in Rural China: Where, 39 784-795. Why. and How to Escape? World Dev., 40. doi:https://doi.org/10.1016/j.worlddev.2011.09.023. 40 http://www.sciencedirect.com/science/article/pii/S0305750X11002452. 41
- 42 Gleick, P. H., 2014: Water, drought, climate change, and conflict in Syria. Weather. Clim. Soc., 6, 331-43 340.
- 44 Glemarec, Y., 2017: Addressing the gender differentiated investment risks to climate-smart agriculture. 45 doi:10.3934/agrfood.2017.1.56. **AIMS** Agric. Food. 56–74. http://www.aimspress.com/article/10.3934/agrfood.2017.1.56 (Accessed April 2, 2019). 46
- Go, A. W., A. T. Conag, R. M. B. Igdon, A. S. Toledo, and J. S. Malila, 2019a: Potentials of agricultural 47 48 and agro-industrial crop residues for the displacement of fossil fuels: A Philippine context. Energy

- 1 Strateg. Rev., 23, 100–113, doi:10.1016/j.esr.2018.12.010. https://www-sciencedirect-com.ezp.sub.su.se/science/article/pii/S2211467X18301226 (Accessed April 14, 2019).
- 3 —, —, —, and —, 2019b: Potentials of agricultural and agro-industrial crop residues 4 for the displacement of fossil fuels: A Philippine context. *Energy Strateg. Rev.*, **23**, 100–113, 5 doi:10.1016/j.esr.2018.12.010.
- Godar, J., and T. Gardner, 2019: Trade and Land-Use Telecouplings. *Telecoupling*, Springer International Publishing, Cham, 149–175 http://link.springer.com/10.1007/978-3-030-11105-2_8 (Accessed April 8, 2019).
- —, U. M. Persson, E. J. Tizado, and P. Meyfroidt, 2015: Methodological and Ideological Options
 Towards more accurate and policy relevant footprint analyses: Tracing fine-scale socioenvironmental impacts of production to consumption. *Ecol. Econ.*, **112**, 25–35,
 doi:10.1016/j.ecolecon.2015.02.003. http://dx.doi.org/10.1016/j.ecolecon.2015.02.003 (Accessed
 April 8, 2019).
- ——, C. Suavet, T. A. Gardner, E. Dawkins, and P. Meyfroidt, 2016: Balancing detail and scale in assessing transparency to improve the governance of agricultural commodity supply chains. *Environ. Res. Lett.*, **11**, doi:10.1088/1748-9326/11/3/035015. https://iopscience-ioporg.ezp.sub.su.se/article/10.1088/1748-9326/11/3/035015/pdf (Accessed April 8, 2019).
- Goetz, A., 2013: Private Governance and Land Grabbing: The Equator Principles and theRoundtable on Sustainable Biofuels. *GLOBALIZATIONS*, **10**, 199–204, doi:10.1080/14747731.2013.760949.
- Goetz, S. J., M. Hansen, R. A. Houghton, W. Walker, N. Laporte, and J. Busch, 2015: Measurement and monitoring needs, capabilities and potential for addressing reduced emissions from deforestation and forest degradation under REDD+. *Environ. Res. Lett.*, **10**, 123001, doi:10.1088/1748-9326/10/12/123001. http://stacks.iop.org/1748-9326/10/i=12/a=123001?key=crossref.0c01a5150ad68eef41d5cef761c1fe70 (Accessed October 15, 2018).
- Goh, A. H. X., 2012: A Literature Review of the Gender-differentiated Impacts of Climate Change On Women's and Men's Assets and Well-being in Developing Countries. *Int. Food Policy Res. Inst.*, CAPRi Work, doi:10.2499/CAPRiWP106.
- Golay, C., and I. Biglino, 2013: Human Rights Responses to Land Grabbing: a right to food perspective.
 Third World Q., 34, 1630–1650, doi:10.1080/01436597.2013.843853.
- Gold Standard, Gold Standard for the Global Goals. 2018,. https://www.goldstandard.org/our-work/what-we-do (Accessed April 8, 2019).
- Goldemberg, J., and S. Teixeira Coelho, 2004: Renewable energy-traditional biomass vs. modern biomass. *Energy Policy*, **32**, 711–714, doi:10.1016/S0301-4215(02)00340-3. https://pdf.sciencedirectassets.com/271097/1-s2.0-S0301421500X02716/1-s2.0-
- 36 S0301421502003403/main.pdf?x-amz-security-
- token=AgoJb3JpZ2luX2VjEBAaCXVzLWVhc3QtMSJHMEUCIQD9GM6XbFe5Y1cQOB38lu
 x7OzaaTw6pMtKmVfeW9bqJtAIgYV26FhAoJEoe1kwYnmybc66qvs%2FKx1NWxYkVOBi9
 ZU (Accessed April 14, 2019).
- 40 —, J. Martinez-Gomez, A. Sagar, and K. R. Smith, 2018a: Household air pollution, health, and climate change: cleaning the air. *Environ. Res. Lett.*, **13**, 030201, doi:10.1088/1748-9326/aaa49d. http://stacks.iop.org/1748-
- 43 9326/13/i=3/a=030201?key=crossref.1c1d7c558768fe35c23196a5c80296b1 (Accessed April 14, 2019).
- 45 ——, ——, and ——, 2018b: Household air pollution, health, and climate change: cleaning the air. *Environ. Res. Lett.*, **13**, 030201, doi:10.1088/1748-9326/aaa49d.
- Gómez-Baggethun, E., S. Mingorría, V. Reyes-García, L. Calvet, and C. Montes, 2010: Traditional Ecological Knowledge Trends in the Transition to a Market Economy: Empirical Study in the Doñana Natural Areas. *Conserv. Biol.*, **24**, 721–729, doi:10.1111/j.1523-1739.2009.01401.x.

- 1 http://doi.wiley.com/10.1111/j.1523-1739.2009.01401.x (Accessed April 6, 2019).
- 2 Gopakumar, G., 2014: Transforming Urban Water Supplies in India. Routledge,.
- 3 Gordon, S. M., 2016: The Foreign Corrupt Practices Act: Prosecute Corruption and End Transnational
- 4 Illegal Logging. Bost. Coll. Environ. Aff. Law Rev., 43.
- https://heinonline.org/HOL/Page?handle=hein.journals/bcenv43&id=122&div=8&collection=journals (Accessed November 2, 2018).
- Götz, L., T. Glauben, and B. Brümmer, 2013: Wheat export restrictions and domestic market effects in Russia and Ukraine during the food crisis. *Food Policy*, doi:10.1016/j.foodpol.2012.12.001.
- 9 Goudie, A. S., 2014: Desert dust and human health disorders. *Environ. Int.*, **63**, 101–113, doi:10.1016/J.ENVINT.2013.10.011.
- https://www.sciencedirect.com/science/article/pii/S0160412013002262?via%3Dihub (Accessed April 14, 2019).
- Goulder, L. H., and R. C. Williams, 2012: *The Choice of Discount Rate for Climate Change Policy Evaluation*.
- Government of France, 2019: Ending deforestation caused by importing unsustainable products |
 Gouvernment.fr. Website,. https://www.gouvernment.fr/en/ending-deforestation-caused-byimporting-unsustainable-products (Accessed April 8, 2019).
- Government of India, *National Mission for a Green India. Under The National Action Plan on Climate*Change. New Delhi, http://www.moef.gov.in/sites/default/files/GIM_Mission Document-1.pdf
 (Accessed April 14, 2019).
- 21 —, 2012: *Guidelines for Preparation of State Action Plan for Bustards' Recovery Programme.*22 http://envfor.nic.in/assets/wl-2072012.pdf (Accessed October 30, 2018).
- Government Office for Science, 2011: Migration and Global Environmental Change: Future Challenges and Opportunities. *Gov. Off. Sci. Foresight*, doi:10.1021/jp801592w.
- Van de Graaf, T., 2017: Is OPEC dead? Oil exporters, the Paris agreement and the transition to a postcarbon world. *Energy Res. Soc. Sci.*, **23**, 182–188.
- Graham, L. J., R. H. Haines-Young, and R. Field, 2015: Using citizen science data for conservation planning: Methods for quality control and downscaling for use in stochastic patch occupancy modelling. *Biol. Conserv.*, **192**, 65–73, doi:10.1016/j.biocon.2015.09.002.
- Grainger, A., 2015: Is Land Degradation Neutrality feasible in dry areas? *J. Arid Environ.*, **112**, 14–24, doi:10.1016/j.jaridenv.2014.05.014.
- Gray, S., and Coauthors, 2017: Combining participatory modelling and citizen science to support volunteer conservation action. *Biol. Conserv.*, **208**, 76–86, doi:10.1016/J.BIOCON.2016.07.037. http://www.sciencedirect.com/science/article/pii/S0006320716303020 (Accessed December 11,

35 2017).

- Greatrex, H., and Coauthors, 2015: Scaling up index insurance for smallholder farmers: Recent evidence and insights. *CCAFS Rep.*, **14**, 1–32, doi:1904-9005.
- Grecchi, R. C., Q. H. J. Gwyn, G. B. Bénié, A. R. Formaggio, and F. C. Fahl, 2014: Land use and land cover changes in the Brazilian Cerrado: A multidisciplinary approach to assess the impacts of agricultural expansion. *Appl. Geogr.*, **55**, 300–312, doi:10.1016/J.APGEOG.2014.09.014. https://www.sciencedirect.com/science/article/abs/pii/S0143622814002240 (Accessed April 23, 2019).
- Green, D., and G. Raygorodetsky, 2010: Indigenous knowledge of a changing climate. *Clim. Change*, **100**, 239–242.
- Di Gregorio, M., and Coauthors, 2017: Climate policy integration in the land use sector: Mitigation, adaptation and sustainable development linkages. *Environ. Sci. Policy*, **67**, 35–43, doi:10.1016/j.envsci.2016.11.004.

Subject to Copy-editing Do Not Cite, Quote or Distribute

- Greiner, R., and D. Gregg, 2011: Farmers' intrinsic motivations, barriers to the adoption of conservation practices and effectiveness of policy instruments: Empircal evidence from northern Australia.

 Land use policy, 28, 257–265.
- Griggs, D., and Coauthors, 2013: Sustainable development goals for people and planet. *Nature*, **495**, 305. http://dx.doi.org/10.1038/495305a.
- ----, and Coauthors, 2014: An integrated framework for sustainable development goals. *Ecol. Soc.*,

 19, art49-art49, doi:10.5751/ES-07082-190449.

 http://www.scopus.com/inward/record.url?eid=2-s2.0-
- 9 84924356905&partnerID=tZOtx3y1%5Cnhttp://www.ecologyandsociety.org/vol19/iss4/art49/.
- De Groot, R. S., R. Alkemade, L. Braat, L. Hein, and L. Willemen, 2010: Challenges in integrating the concept of ecosystem services and values in landscape planning, management and decision making. *Ecol. Complex.*, **7**, 260–272.
- Grosjean, G., and Coauthors, 2018: Options to overcome the barriers to pricing European agricultural emissions. *Clim. Policy*, **18**, 151–169, doi:10.1080/14693062.2016.1258630. https://doi.org/10.1080/14693062.2016.1258630.
- Del Grosso, S., P. Smith, M. Galdos, A. Hastings, and W. Parton, 2014: Sustainable energy crop production. *Curr. Opin. Environ. Sustain.*, doi:10.1016/j.cosust.2014.07.007.
- Grumbine, R. E., and M. K. Pandit, 2013: Threats from India's Himalaya dams. *Science* (80-.)., **339**, 36–37.
- Grzymala-Busse, A., 2010: The best laid plans: The impact of informal rules on formal institutions in transitional regimes. *Stud. Comp. Int. Dev.*, **45**, 311–333, doi:10.1007/s12116-010-9071-y.
- Gu, Y., and B. K. Wylie, 2017: Mapping marginal croplands suitable for cellulosic feedstock crops in the Great Plains, United States. *GCB Bioenergy*, doi:10.1111/gcbb.12388.
- Guerry, A. D., and Coauthors, 2015: Natural capital and ecosystem services informing decisions: From promise to practice. *Proc. Natl. Acad. Sci.*, **112**, 7348–7355.
- Gunderson, L. H., and C. . Holling, 2001: Panarchy: Understanding transformations. *Hum. Nat. Syst.*, 507.
- Gupta, H., and L. C. Dube, 2018: Addressing biodiversity in climate change discourse: Paris mechanisms hold more promise. *Int. For. Rev.*, **20**, 104–114, doi:10.1505/146554818822824282. http://www.ingentaconnect.com/content/10.1505/146554818822824282 (Accessed March 17,
- 31 2019).
- 32 Gupta, J., 2014: *The History of Global Climate Governance*. 1-244 pp.
- , and C. Vegelin, 2016: Sustainable development goals and inclusive development. *Int. Environ. Agreements Polit. Law Econ.*, doi:10.1007/s10784-016-9323-z.
- 35 —, and N. Pouw, 2017: Towards a trans-disciplinary conceptualization of inclusive development. 36 *Curr. Opin. Environ. Sustain.*, doi:10.1016/j.cosust.2017.03.004.
- —, C. Termeer, J. Klostermann, S. Meijerink, M. van den Brink, P. Jong, S. Nooteboom, and E. Bergsma, 2010: The Adaptive Capacity Wheel: A method to assess the inherent characteristics of institutions to enable the adaptive capacity of society. *Environ. Sci. Policy*, 13, 459–471, doi:10.1016/j.envsci.2010.05.006.
- Gupta, J., N. van der Grijp, and O. Kuik, 2013a: Climate Cahnge, Forests, and REDD Lessons for
 Institutional Design. J. Gupta, N. Van der Grijp, and O. Kuik, Eds. Routledge, London and New
 York..
- Gupta, J., C. Pahl-Wostl, and R. Zondervan, 2013b: "Glocal" water governance: a multi-level challenge in the anthropocene. *Curr. Opin. Environ. Sustain.*, **5**, 573–580, doi:10.1016/j.cosust.2013.09.003.
- 46 —, N. R. M. Pouw, and M. A. F. Ros-Tonen, 2015: Towards an Elaborated Theory of Inclusive

- 1 Development. Eur. J. Dev. Res., doi:10.1057/ejdr.2015.30.
- Gurung, A., and S. E. Oh, 2013a: Conversion of traditional biomass into modern bioenergy systems: A review in context to improve the energy situation in Nepal. *Renew. Energy*,
- 4 doi:10.1016/j.renene.2012.06.021. http://dx.doi.org/10.1016/j.renene.2012.06.021 (Accessed
- 5 April 14, 2019).
- 6 —, and —, 2013b: Conversion of traditional biomass into modern bioenergy systems: A review in context to improve the energy situation in Nepal. *Renew. Energy*, doi:10.1016/j.renene.2012.06.021.
- Haasnoot, M., J. H. Kwakkel, W. E. Walker, and J. ter Maat, 2013: Dynamic adaptive policy pathways:
 A method for crafting robust decisions for a deeply uncertain world. *Glob. Environ. Chang.*, 23, 485–498, doi:10.1016/j.gloenvcha.2012.12.006.
- S. van 't Klooster, and J. van Alphen, 2018: Designing a monitoring system to detect signals to adapt to uncertain climate change. *Glob. Environ. Chang.*, **52**, 273–285, doi:https://doi.org/10.1016/j.gloenvcha.2018.08.003.
- Hadarits, M., J. Pittman, D. Corkal, H. Hill, K. Bruce, and A. Howard, 2017: The interplay between
 incremental, transitional, and transformational adaptation: a case study of Canadian agriculture.
 Reg. Environ. Chang., 17, 1515–1525.
- Haddeland, I., and Coauthors, 2014: Global water resources affected by human interventions and climate change. *Proc. Natl. Acad. Sci. U. S. A.*, **111**, 3251–3256, doi:10.1073/pnas.1222475110. http://www.ncbi.nlm.nih.gov/pubmed/24344275 (Accessed April 11, 2019).
- Haites, E., 2018a: Carbon taxes and greenhouse gas emissions trading systems: what have we learned? Clim. Policy, 18, 955–966, doi:10.1080/14693062.2018.1492897. https://doi.org/10.1080/14693062.2018.1492897.
- 24 ——, 2018b: Carbon taxes and greenhouse gas emissions trading systems: what have we learned? *Clim. Policy*, **18**, 955–966, doi:10.1080/14693062.2018.1492897.
- Hajjar, R., R. A. Kozak, H. El-Lakany, and J. L. Innes, 2013: Community forests for forest communities: Integrating community-defined goals and practices in the design of forestry initiatives. *Land use policy*, doi:10.1016/j.landusepol.2013.03.002.
- Hall, R., M. Edelman, S. M. Borras Jr., I. Scoones, B. White, and W. Wolford, 2015: Resistance, acquiescence or incorporation? An introduction to landgrabbing and political reactions 'from below'. *J. Peasant Stud.*, **42**, 467–488, doi:10.1080/03066150.2015.1036746.
- Hall, S. J., R. Hilborn, N. L. Andrew, and E. H. Allison, 2013: Innovations in capture fisheries are an imperative for nutrition security in the developing world. *Proc. Natl. Acad. Sci.*, **110**, 8393–8398.
- Hallegatte, S., 2009: Strategies to adapt to an uncertain climate. *Glob. Environ. Chang.*, **19**, 240–247.
- Hallegatte, S., A. Shah, R. J. Lempert, C. Brown, and S. Gill, 2012: *Investment decision making under deep uncertainty--application to climate change*. W. Bank, Ed. Washington,.
- Hallegatte, S., C. Green, R. J. Nicholls, and J. Corfee-Morlot, 2013: Future flood losses in major coastal cities. *Nat. Clim. Chang.*, **3**, 802.
- 39 —, A. Vogt-Schilb, M. Bangalore, and J. Rozenberg, 2017: *Unbreakable: Building the Resilience of the Poor in the Face of Natural Disasters*. Washington, DC,.
- Haller, T., G. Acciaioli, and S. Rist, 2016: Constitutionality: Conditions for Crafting Local Ownership of Institution-Building Processes. *Soc. Nat. Resour.*, doi:10.1080/08941920.2015.1041661.
- Hanasaki, N., T. Inuzuka, S. Kanae, and T. Oki, 2010: An estimation of global virtual water flow and sources of water withdrawal for major crops and livestock products using a global hydrological model. *J. Hydrol.*, **384**, 232–244.
- 46 Hanasaki, N., and Coauthors, 2013a: A global water scarcity assessment under Shared Socio-economic

- Pathways & Damp; amp; ndash; Part 2: Water availability and scarcity. *Hydrol. Earth Syst. Sci.*, **17**, 2393–2413, doi:10.5194/hess-17-2393-2013. https://www.hydrol-earth-syst-sci.net/17/2393/2013/ (Accessed April 11, 2019).
- 4 —, and Coauthors, 2013b: A global water scarcity assessment under Shared Socio-economic Pathways & Damp; amp; ndash; Part 2: Water availability and scarcity. *Hydrol. Earth Syst. Sci.*, **17**, 2000 2012 and 12 2000 2012 and 15 2000 2012 and 15
- 6 2393–2413, doi:10.5194/hess-17-2393-2013.
- Handmer, J., and Coauthors, 2012: Changes in impacts of climate extremes: Human systems and ecosystems. Managing the Risks of Extreme Events and Disasters to Advance Climate Change Adaptation: Special Report of the Intergovernmental Panel on Climate Change.
- Hanger, S., C. Haug, T. Lung, and L. M. Bouwer, 2015: Mainstreaming climate change in regional development policy in Europe: five insights from the 2007–2013 programming period. *Reg. Environ. Chang.*, **15**, 973–985, doi:10.1007/s10113-013-0549-9. http://link.springer.com/10.1007/s10113-013-0549-9 (Accessed December 30, 2017).
- Hanjra, M. A., and M. Ejaz Qureshi, 2010: Global water crisis and future food security in an era of climate change. *Food Policy*, **35**, 365–377, doi:10.1016/j.foodpol.2010.05.006. https://pdfs.semanticscholar.org/ca39/7d84f756252ca7a2345cb9583d0729cd9c12.pdf (Accessed May 22, 2018).
- Hanson, S., R. Nicholls, N. Ranger, S. Hallegatte, J. Corfee-Morlot, C. Herweijer, and J. Chateau, 2011:
 A global ranking of port cities with high exposure to climate extremes. *Clim. Change*,
 doi:10.1007/s10584-010-9977-4.
- Härdle, W. K., and B. L. Cabrera, 2010: Calibrating CAT bonds for Mexican earthquakes. *J. Risk Insur.*, **77**, 625–650, doi:10.1111/j.1539-6975.2010.01355.x.
- 23 Harmsworth, G., and S. Awatere, 2013: 2013. Indigenous Māori knowledge and perspectives of 24 ecosystems, Ecosystem services in New Zealand – conditions and trends, J. Dymond, Ed., 25 Manaaki Whenua Press. Lincoln. New Zealand., 274 26 https://www.researchgate.net/publication/258423762 Harmsworth GR Awatere S 2013 Indig 27 enous_Maori_knowledge_and_perspectives_of_ecosystems_In_Dymond_JR_ed_Ecosystem_ser 28 vices in New Zealand -
- 29 __conditions_and_trends_Manaaki_Whenua_Press_Lincoln_New_Zealan (Accessed April 24, 30 2019).
- Harootunian, G., 2018: California: It's Complicated: Drought, Drinking Water and Drylands. *Resilience: The Science of Adaptation to Climate Change*, K. Alverson and Z. Zommers, Eds.,
 Elsevier, London.
- Harris, E., 2013: Financing social protection floors: Considerations of fiscal space. *Int. Soc. Secur. Rev.*, **66**, 111–143, doi:10.1111/issr.12021.
- Harris, Z. M., R. Spake, and G. Taylor, 2015: Land use change to bioenergy: A meta-analysis of soil carbon and GHG emissions. *Biomass and Bioenergy*, doi:10.1016/j.biombioe.2015.05.008.
- Harrod, K. S., 2015: Ebola: history, treatment, and lessons from a new emerging pathogen. *Am. J. Physiol. Lung Cell. Mol. Physiol.*, **308**, L307–L313, doi:10.1152/ajplung.00354.2014.
- Harvey, B., J. Ensor, L. Carlile, B. Garside, and Z. Patterson, 2012: Climate change communication and social learning-Review and strategy development for CCAFS.
- Harvey, C. A., and Coauthors, 2014a: Climate-Smart Landscapes: Opportunities and Challenges for Integrating Adaptation and Mitigation in Tropical Agriculture. *Conserv. Lett.*, **7**, 77–90, doi:10.1111/conl.12066. http://doi.wiley.com/10.1111/conl.12066 (Accessed December 21, 2017).
- Z. L. Rakotobe, N. S. Rao, R. Dave, H. Razafimahatratra, R. H. Rabarijohn, H. Rajaofara, and J.
 L. MacKinnon, 2014b: Extreme vulnerability of smallholder farmers to agricultural risks and climate change in Madagascar. *Philos. Trans. R. Soc. B Biol. Sci.*, doi:10.1098/rstb.2013.0089.

- Harvey, M., and S. Pilgrim, 2011: The new competition for land: Food, energy, and climate change. Food Policy, doi:10.1016/j.foodpol.2010.11.009.
- Hasegawa, T., S. Fujimori, K. Takahashi, T. Yokohata, and T. Masui, 2016: Economic implications of climate change impacts on human health through undernourishment. *Clim. Change*, **136**, 189–202, doi:10.1007/s10584-016-1606-4. http://dx.doi.org/10.1007/s10584-016-1606-4.
- 6 —, and Coauthors, 2018a: Risk of increased food insecurity under stringent global climate change 7 mitigation policy. *Nat. Clim. Chang.*, **8**, 699–703, doi:10.1038/s41558-018-0230-x. 8 http://www.nature.com/articles/s41558-018-0230-x (Accessed April 10, 2019).
- 9 —, and Coauthors, 2018b: Risk of increased food insecurity under stringent global climate change mitigation policy. *Nat. Clim. Chang.*, **8**, 699–703, doi:10.1038/s41558-018-0230-x.
- Hashemi, S.M. and de Montesquiou, A., 2011: Reaching the Poorest: Lessons from the Graduation Model. *Focus Note 69*,.
- Häyhä, T., and P. P. Franzese, 2014: Ecosystem services assessment: A review under an ecologicaleconomic and systems perspective. *Ecol. Modell.*, **289**, 124–132.
- Head, B. W., 2014: Evidence, uncertainty, and wicked problems in climate change decision making in Australia. *Environ. Plan. C Gov. Policy*, **32**, 663–679, doi:10.1068/c1240.
- Headey, D., 2011: Rethinking the global food crisis: The role of trade shocks. *Food Policy*, doi:10.1016/j.foodpol.2010.10.003.
- —, J. Hoddinott, and S. Park, 2017: Accounting for nutritional changes in six success stories: A regression-decomposition approach. *Glob. Food Sec.*, **13**, 12–20, doi:10.1016/j.gfs.2017.02.003.
- Heck, V., D. Gerten, W. Lucht, and A. Popp, 2018a: Biomass-based negative emissions difficult to reconcile with planetary boundaries. *Nat. Clim. Chang.*, **8**, 151–155, doi:10.1038/s41558-017-0064-y. http://www.nature.com/articles/s41558-017-0064-y (Accessed April 10, 2019).
- 24 —, —, and —, 2018b: Biomass-based negative emissions difficult to reconcile with planetary boundaries. *Nat. Clim. Chang.*, **8**, 151–155, doi:10.1038/s41558-017-0064-y.
- HEI/IHME, 2018: A Special Report on Global Exposure To Air Pollution and Its Disease Burden.
 Boston, 24 pp. http://www.stateofglobalair.org/sites/default/files/soga_2019_report.pdf
 (Accessed April 14, 2019).
- Hejazi, M. I., and Coauthors, 2014: Integrated assessment of global water scarcity over the 21st century under multiple climate change mitigation policies. *Hydrol. Earth Syst. Sci.*, **18**, 2859–2883, doi:10.5194/hess-18-2859-2014. https://www.hydrol-earth-syst-sci.net/18/2859/2014/ (Accessed April 10, 2019).
- Helmke, G., and S. Levitsky, 2004: Informal Institutions and Comparative Politics: A Research Agenda. *Perspect. Polit.*, **2**, 725–740, doi:10.1017/S1537592704040472.
- Hember, R. A., W. A. Kurz, and N. C. Coops, 2017: Relationships between individual-tree mortality and water-balance variables indicate positive trends in water stress-induced tree mortality across North America. *Glob. Chang. Biol.*, **23**, 1691–1710, doi:10.1111/gcb.13428. http://doi.wiley.com/10.1111/gcb.13428 (Accessed April 14, 2019).
- 39 Henderson, B., 2018: A GLOBAL ECONOMIC EVALUATION OF GHG MITIGATION POLICIES FOR AGRICULTURE.
- Hendrix, C. S., and I. Salehyan, 2012: Climate change, rainfall, and social conflict in Africa. *J. Peace Res.*, **49**, 35–50, doi:10.1177/0022343311426165.
- Henriksen, H. J., M. J. Roberts, P. van der Keur, A. Harjanne, D. Egilson, and L. Alfonso, 2018:
 Participatory early warning and monitoring systems: A Nordic framework for web-based flood risk management. *Int. J. Disaster Risk Reduct.*, doi:10.1016/j.ijdrr.2018.01.038.
- 46 Henstra, D., 2016: The tools of climate adaptation policy: analysing instruments and instrument

- 1 selection. *Clim. Policy*, **16**, 496–521, doi:10.1080/14693062.2015.1015946.
 2 https://doi.org/10.1080/14693062.2015.1015946.
- Herendeen, N., and N. Glazier, 2009: Agricultural best management practices for Conesus Lake: The role of extension and soil/water conservation districts. *J. Great Lakes Res.*, **35**, 15–22, doi:10.1016/j.jglr.2008.08.005.
- Herman, J. D., H. B. Zeff, P. M. Reed, and G. W. Characklis, 2014: Beyond optimality:
 Multistakeholder robustness tradeoffs for regional water portfolio planning under deep uncertainty. *Water Resour. Res.*, **50**, 7692–7713, doi:10.1002/2014WR015338.
- Hermann, A., Koferl, P., Mairhofer, J. P., 2016: Climate Risk Insurance: New Approaches and Schemes.
 https://www.allianz.com/v_1479816006000/media/economic_research/publications/working_papers/en/ClimateRisk.pdf (Accessed May 25, 2018).
- Hernandez, R. R., M. K. Hoffacker, M. L. Murphy-Mariscal, G. C. Wu, and M. F. Allen, 2015: Solar energy development impacts on land cover change and protected areas. *Proc. Natl. Acad. Sci.*, 112, 13579–13584.
- Hertel, T. W., M. B. Burke, and D. B. Lobell, 2010: The poverty implications of climate-induced crop yield changes by 2030. *Glob. Environ. Chang.*, doi:10.1016/j.gloenvcha.2010.07.001.
- Hewitt, K., I. R. Jahn, L. Guadagno, E. Gandia, V. Bonnefoy, and K. Hewitt, 2017: Identifying Emerging Issues in Disaster Risk Reduction, Migration, Climate Change and Sustainable Development. *Identifying Emerg. Issues Disaster Risk Reduction, Migr. Clim. Chang. Sustain.* Dev., doi:10.1007/978-3-319-33880-4.
- Hewitt, R., H. van Delden, and F. Escobar, 2014: Participatory land use modelling, pathways to an integrated approach. *Environ. Model. Softw.*, **52**, 149–165, doi:10.1016/J.ENVSOFT.2013.10.019.
- http://www.sciencedirect.com/science/article/pii/S1364815213002624 (Accessed December 12, 2017).
- Higgins, S. A., I. Overeem, K. G. Rogers, and E. A. Kalina, 2018: River linking in India: Downstream impacts on water discharge and suspended sediment transport to deltas. *Elem Sci Anth*, **6**, 20, doi:10.1525/elementa.269. http://www.elementascience.org/article/10.1525/elementa.269/ (Accessed May 18, 2018).
- Himanen, S. J., P. Rikkonen, and H. Kahiluoto, 2016: Codesigning a resilient food system. *Ecol. Soc.*, **21**, doi:10.5751/ES-08878-210441.
- Hinkel, J., and Coauthors, 2014: Coastal flood damage and adaptation costs under 21st century sealevel rise. *Proc. Natl. Acad. Sci.*, doi:10.1073/pnas.1222469111.
- Hirsch, A. L., and Coauthors, 2018: Biogeophysical Impacts of Land-Use Change on Climate Extremes
 in Low-Emission Scenarios: Results From HAPPI-Land. Earth's Futur., 6,
 doi:10.1002/2017EF000744.
- Hoegh-Guldberg, O., and Coauthors, 2018: Impacts of 1.5°C Global Warming on Natural and Human Systems. Global Warming of 1.5°C. An IPCC Special Report on the impacts of global warming of 1.5°C above pre-industrial levels and related global greenhouse gas emission pathways, in the context of strengthening the global response to the threat of climate change,
- Hoeinghaus, D. J., A. A. Agostinho, L. C. Gomes, F. M. Pelicice, E. K. Okada, J. D. Latini, E. A. L. Kashiwaqui, and K. O. Winemiller, 2009: Effects of river impoundment on ecosystem services of large tropical rivers: Embodied energy and market value of artisanal fisheries. *Conserv. Biol.*, 23, 1222–1231, doi:10.1111/j.1523-1739.2009.01248.x.
- Hoff, H., 2011: Understanding the Nexus. Backgr. Pap. Bonn2011 Conf. Water, Energy Food Secur.
 Nexus., 1–52.
- van der Hoff, R., R. Rajão, and P. Leroy, 2018: Clashing interpretations of REDD+ "results" in the Amazon Fund. *Clim. Change*, 1–13, doi:10.1007/s10584-018-2288-x.

Subject to Copy-editing

- 1 http://link.springer.com/10.1007/s10584-018-2288-x (Accessed October 15, 2018).
- 2 Hoffmann, H., G. Uckert, C. Reif, K. Müller, and S. Sieber, 2015a: Traditional biomass energy 3 consumption and the potential introduction of firewood efficient stoves: insights from western 4 Environ. Chang., 15, 1191–1201, doi:10.1007/s10113-014-0738-1. Tanzania. Reg.
- 5 http://link.springer.com/10.1007/s10113-014-0738-1 (Accessed April 14, 2019).
- 6 —, 2015b: Traditional biomass energy consumption and the potential 7 introduction of firewood efficient stoves: insights from western Tanzania. Reg. Environ. Chang., 8 **15**, 1191–1201, doi:10.1007/s10113-014-0738-1.
- 9 Hoffmann, H. K., K. Sander, M. Brüntrup, and S. Sieber, 2017: Applying the Water-Energy-Food 10 Nexus to the Charcoal Value Chain. Front. Environ. Sci., 5, 84, doi:10.3389/fenvs.2017.00084. 11 http://journal.frontiersin.org/article/10.3389/fenvs.2017.00084/full (Accessed April 14, 2019).
- 12 Höhne, N., and Coauthors, 2017: The Paris Agreement: resolving the inconsistency between global 13 goals and national contributions. Clim. Policy, 17, 16–32, doi:10.1080/14693062.2016.1218320.
- 14 Hojas-Gascon, L., H. D. Eva, D. Ehrlich, M. Pesaresi, F. Achard, and J. Garcia, 2016a: Urbanization 15 and forest degradation in east Africa - a case study around Dar es Salaam, Tanzania. 2016 IEEE International Geoscience and Remote Sensing Symposium (IGARSS), IEEE, 7293-7295 16 17 http://ieeexplore.ieee.org/document/7730902/ (Accessed April 14, 2019).
- -, —, and —, 2016b: Urbanization and forest degradation in east Africa a 18 case study around Dar es Salaam, Tanzania. 2016 IEEE International Geoscience and Remote 19 20 Sensing Symposium (IGARSS), IEEE, 7293–7295.
- 21 Holden, E., K. Linnerud, and D. Banister, 2017: The Imperatives of Sustainable Development. Sustain. 22 *Dev.*, **25**, 213–226, doi:10.1002/sd.1647. http://doi.wiley.com/10.1002/sd.1647.
- 23 Holden, S. T., and H. Ghebru, 2016: Land tenure reforms, tenure security and food security in poor 24 agrarian economies: Causal linkages and research gaps. Glob. Food Sec., 10, 21–28, 25 doi:10.1016/j.gfs.2016.07.002.
- 26 Holland, M. B., K. W. Jones, L. Naughton-Treves, J. L. Freire, M. Morales, and L. Suárez, 2017: Titling land to conserve forests: The case of Cuyabeno Reserve in Ecuador. Glob. Environ. Chang., 44, 27 28 27–38, doi:10.1016/j.gloenvcha.2017.02.004.
- 29 Holling, C. S., 1978: Adaptive Environmental Assessment and Management. Int. Ser. Appl. Syst. Anal., 30 402.
- 31 C. S., 1986: Adaptive environmental management. Environment, 28, 39, Holling, doi:10.1080/00139157.1986.9928829. 32
- 33 Holstenkamp, L., and F. Kahla, 2016: What are community energy companies trying to accomplish? 34 An empirical investigation of investment motives in the German case. Energy Policy, 97, 112– 35 122, doi:10.1016/j.enpol.2016.07.010.
- 36 Hordijk, M., L. M. Sara, and C. Sutherland, 2014: Resilience, transition or transformation? A 37 comparative analysis of changing water governance systems in four southern cities. Environ. 38 Urban., doi:10.1177/0956247813519044.
- 39 Hornsey, M. J., E. A. Harris, P. G. Bain, and K. S. Fielding, 2016: Meta-analyses of the determinants 40 and outcomes of belief in climate change. Nat. Clim. Chang., 6, 622-626, 41 doi:10.1038/nclimate2943.
- 42 Hossain, M., 2018: Introduction: Pathways to a Sustainable Economy. Pathways to a Sustainable 43 Economy, Springer International Publishing, Cham, 1–11 http://link.springer.com/10.1007/978-3-44 319-67702-6_1 (Accessed April 3, 2019).
- 45 Hou, D., 2016: Divergence in stakeholder perception of sustainable remediation. Sustain. Sci., 11, 215– 230, doi:10.1007/s11625-015-0346-0. 46
- 47 -, and A. Al-Tabbaa, 2014: Sustainability: A new imperative in contaminated land remediation.

- 1 Environ. Sci. Policy, **39**, 25–34, doi:10.1016/j.envsci.2014.02.003.
- Howlett, M., and J. Rayner, 2013: Patching vs Packaging in Policy Formulation: Assessing Policy Portfolio Design. *Polit. Gov.*, **1**, 170, doi:10.17645/pag.v1i2.95.
- Huang, J., and G. Yang, 2017: Understanding recent challenges and new food policy in China. *Glob. Food Sec.*, doi:10.1016/j.gfs.2016.10.002.
- Huang, J., H. Yu, X. Guan, G. Wang, and R. Guo, 2016: Accelerated dryland expansion under climate change. *Nat. Clim. Chang.*, **6**, 166–171, doi:10.1038/nclimate2837. http://www.nature.com/articles/nclimate2837 (Accessed April 9, 2019).
- 9 —, —, A. Dai, Y. Wei, and L. Kang, 2017: Drylands face potential threat under 2 °C global warming target. *Nat. Clim. Chang.*, **7**, 417–422, doi:10.1038/nclimate3275. http://www.nature.com/articles/nclimate3275 (Accessed April 11, 2019).
- 12 Huang, R., D. Tian, J. Liu, S. Lv, X. He, and M. Gao, 2018: Responses of soil carbon pool and soil 13 aggregates associated organic carbon to straw and straw-derived biochar addition in a dryland 14 cropping mesocosm system. Agric. Ecosyst. Environ.. 265. 576-586. 15 doi:10.1016/J.AGEE.2018.07.013. https://www-sciencedirectcom.ezp.sub.su.se/science/article/pii/S0167880918302901?via%3Dihub (Accessed April 14, 16 17 2019).
- Huber-Sannwald, E., M. R. Palacios, J. T. A. Moreno, M. Braasch, R. M. M. Peña, J. G. de A. Verduzco,
 and K. M. Santos, 2012: Navigating challenges and opportunities of land degradation and
 sustainable livelihood development in dryland social-ecological systems: A case study from
 Mexico. *Philos. Trans. R. Soc. B Biol. Sci.*, doi:10.1098/rstb.2011.0349.
- Hudiburg, T. W., S. C. Davis, W. Parton, and E. H. Delucia, 2015: Bioenergy crop greenhouse gas mitigation potential under a range of management practices. *GCB Bioenergy*, doi:10.1111/gcbb.12152.
- Hudson, P., W. J. W. Botzen, L. Feyen, and J. C. J. H. Aerts, 2016: Incentivising flood risk adaptation through risk based insurance premiums: Trade-offs between affordability and risk reduction. *Ecol. Econ.*, 125, 1–13, doi:10.1016/J.ECOLECON.2016.01.015. https://www.sciencedirect.com/science/article/pii/S0921800916301240 (Accessed May 16, 2018).
- Hugo, G. J., 2011: Lessons from Past Forced Resettlement for Climate Change Migration. *Migration and Climate Change*.
- Huisheng, S., 2015: Between the Formal and Informal: Institutions and Village Governance in Rural China. *An Int. J.*, **13**, 24–44. https://muse.jhu.edu/article/589970 (Accessed December 22, 2017).
- Humpenöder, F., and Coauthors, 2017: Large-scale bioenergy production: How to resolve sustainability trade-offs? *Environ. Res. Lett.*, doi:10.1088/1748-9326/aa9e3b. http://iopscience.iop.org/article/10.1088/1748-9326/aa9e3b (Accessed December 8, 2017).
- Hunsberger, C., and Coauthors, 2017: Climate change mitigation, land grabbing and conflict: towards a landscape-based and collaborative action research agenda. *Can. J. Dev. Stud.*, **38**, 305–324, doi:10.1080/02255189.2016.1250617.
- Hunzai, K., T. Chagas, L. Gilde, T. Hunzai, and N. Krämer, 2018: Finance options and instruments for
 Ecosystem-based Adaptation. Overview and compilation of ten examples. Bonn,.
- 42 Hurlbert, M., 2015a: Climate justice: A call for leadership. *Environ. Justice*, **8**, 51–55, doi:10.1089/env.2014.0035.
- 44 ——, 2015b: Learning, participation, and adaptation: exploring agri-environmental programmes. *J. Environ. Plan. Manag.*, **58**, 113–134, doi:10.1080/09640568.2013.847823.
- 46 —, 2018a: The challenge of integrated flood risk governance: case studies in Alberta and Saskatchewan, Canada. *Int. J. River Basin Manag.*, doi:10.1080/15715124.2018.1439495.

- 1 —, and J. Pittman, 2014: Exploring adaptive management in environmental farm programs in 2 Saskatchewan, Canada. *J. Nat. Resour. Policy Res.*, **6**, 195–212, doi:10.1080/19390459.2014.915131.
- 4 —, and J. Gupta, 2015: The split ladder of participation: A diagnostic, strategic, and evaluation tool to assess when participation is necessary. *Environ. Sci. Policy*, **50**, 100–113, doi:10.1016/j.envsci.2015.01.011.
- 7 ——, and ——, 2016: Adaptive Governance, Uncertainty, and Risk: Policy Framing and Responses to Climate Change, Drought, and Flood. *Risk Anal.*, **36**, 339–356, doi:10.1111/risa.12510.
- 9 —, and P. Mussetta, 2016: Creating resilient water governance for irrigated producers in Mendoza, Argentina. *Environ. Sci. Policy*, **58**, 83–94, doi:10.1016/j.envsci.2016.01.004.
- 11 —, and J. Gupta, 2017: The adaptive capacity of institutions in Canada, Argentina, and Chile to droughts and floods. *Reg. Environ. Chang.*, **17**, doi:10.1007/s10113-016-1078-0.
- Hurlbert, M. A., 2018b: Adaptive Governance of Disaster: Drought and Flood in Rural Areas. Springer,
 Cham, Switzerland,.
- Hurlbert, M. A., and H. Diaz, 2013: Water governance in Chile and Canada: A comparison of adaptive characteristics. *Ecol. Soc.*, **18**, doi:10.5751/ES-06148-180461.
- ----, and E. Montana, 2015: Dimensions of adaptive water governance and drought in Argentina and Canada. *J. Sustain. Dev.*, **8**, 120–137, doi:10.5539/jsd.v8n1p120.
- Hurlbert, M. A., and J. Gupta, 2018: An institutional analysis method for identifying policy instruments facilitating the adaptive governance of drought. *Environ. Sci. Policy*, **forthcomin**.
- Hurlimann, A. C., and A. P. March, 2012: The role of spatial planning in adapting to climate change. Wiley Interdiscip. Rev. Clim. Chang., 3, 477–488, doi:10.1002/wcc.183.
- Huttunen, S., P. Kivimaa, and V. Virkamäki, 2014: The need for policy coherence to trigger a transition to biogas production. *Environ. Innov. Soc. Transitions*, **12**, 14–30, doi:10.1016/j.eist.2014.04.002.
- Huyer, S., J. Twyman, M. Koningstein, J. Ashby, and S. Vermeulen, 2015a: Supporting women farmers in a changing climate: five policy lessons. *CGIAR*, *CCAFS*., https://ccafs.cgiar.org/publications/supporting-women-farmers-changing-climate-five-policy-
- 28 lessons#.XKNBVJgzY2w (Accessed April 2, 2019).
- 29 —, —, —, and —, 2015b: Supporting women farmers in a changing climate: five policy lessons. *CGIAR*, *CCAFS*...
- Iacobuta, G., N. K. Dubash, P. Upadhyaya, M. Deribe, and N. Höhne, 2018: National climate change mitigation legislation, strategy and targets: a global update. *Clim. Policy*, doi:10.1080/14693062.2018.1489772.
- ICCC, 2018: Interim Climate Change Committee Terms of Reference and Appointment. New Zealand,
 http://www.mfe.govt.nz/sites/default/files/media/Legislation/Cabinet paper/interim-climate-change-committee-tor.pdf.
- 37 ICSU, 2017: A Guide to SDG Interactions: from Science to Implentation. Paris,.
- 38 IEA, 2017: World Energy Outlook 2017. International Energy Agency, Paris,.
- Ighodaro, I. D., F. S. Lategan, and W. Mupindu, 2016: The Impact of Soil Erosion as a Food Security and Rural Livelihoods Risk in South Africa. *J. Agric. Sci.*, **8**, 1, doi:10.5539/jas.v8n8p1.
- Iglesias, A., and L. Garrote, 2015: Adaptation strategies for agricultural water management under climate change in Europe. *Agric. Water Manag.*, doi:10.1016/j.agwat.2015.03.014.
- 43 Iizumi, T., H. Sakuma, M. Yokozawa, J. J. Luo, A. J. Challinor, M. E. Brown, G. Sakurai, and T.
- 44 Yamagata, 2013: Prediction of seasonal climate-induced variations in global food production. *Nat. Clim. Chang.*, doi:10.1038/nclimate1945.

- Innocenti, D., and P. Albrito, 2011: Reducing the risks posed by natural hazards and climate change:
 The need for a participatory dialogue between the scientific community and policy makers.

 Environ. Sci. Policy, doi:10.1016/j.envsci.2010.12.010.
- Internal Displacement Monitoring Center, 2017: GLOBAL DISASTER DISPLACEMENT RISK A BASELINE FOR FUTURE WORK. *IDMC*,.
- 6 IPBES, 2018: *The assessment report on Land Degradation and Restoration*.
 7 https://www.ipbes.net/system/tdf/2018_ldr_full_report_book_v4_pages.pdf?file=1&type=node &id=29395.
- 9 IPCC, 2001: CLIMATE C HANGE 2001: impacts, adaptation and vulnerability. *Work. Gr. II Impacts Adapt. vulnerability*, 10, doi:10.1002/joc.775.
- —, 2012: Managing the Risks of Extreme Events and Disasters to Advance Climate Change
 Adaptation. A Special Report of Working Groups I and II of the Intergovernmental Panel on
 Climate Change. Cambridge and New york, https://www.ipcc.ch/pdf/special-reports/srex/SREX_Full_Report.pdf (Accessed October 31, 2018).
- —, 2014a: Climate Change 2014: Impacts, Adaptation, and Vulnerability. Part A: Global and
 Sectoral Aspects. Contribution of Working Group II to the Fifth Assessment Report of the
 Intergovernmental Panel on Climate Change. C.B. [Field et al., Eds. Cambridge University Press,
 Cambridge,.
- 20 —, 2014b: Summary for policymakers. In: Climate Change 2014: Impacts, Adaptation, and
 Vulnerability. Part A: Global and Sectoral Aspects. Contribution of Working Group II to the Fifth
 Assessment Report of the Intergovernmental Panel on Climate Change. And L.L.W. Field, C.B.,
 V.R. Barros, D.J. Dokken, K.J. Mach, M.D. Mastrandrea, T.E. Bilir, M. Chatterjee, K.L. Ebi, Y.O.
 Estrada, R.C. Genova, B. Girma, E.S. Kissel, A.N. Levy, S. MacCracken, P.R. Mastrandrea, and
 L.L. White Field, C.B., V.R. Barros, D.J. Dokken, K., Ed., Cambridge University Press,
 Cambridge, United Kingdom and New York, NY, USA.
- 26 —, 2014c: Climate Change 2014: Synthesis Report. Contribution of Working Groups I, II and III to 27 the Fifth Assessment Report of the Intergovernmental Panel on Climate Change. 151 pp.
- 28 —, 2018a: Summary for Policy Makers. In: Global Warming of 1.5°C. http://www.ipcc.ch/report/sr15/.
- 33 —, 2018c: Summary for Policymakers. *Global Warming of 1.5 °C an IPCC special report on the*34 *impacts of global warming of 1.5 °C above pre-industrial levels and related global greenhouse*35 *gas emission pathways, in the context of strengthening the global response to the threat of climate*36 *change* http://report.ipcc.ch/sr15/pdf/sr15_spm_final.pdf (Accessed October 29, 2018).
- ----, 2018d: Global Warming of 1.5 °C an IPCC special report on the impacts of global warming of 1.5 °C above pre-industrial levels and related global greenhouse gas emission pathways, in the context of strengthening the global response to the threat of climate change. http://www.ipcc.ch/report/sr15/.
- 41 —, 2018e: Summary for Policymakers. Global Warming of 1.5°C. An IPCC Special Report on the
 42 impacts of global warming of 1.5°C above pre-industrial levels and related global greenhouse
 43 gas emission pathways, in the context of strengthening the global response to the threat of climate
 44 change, H.-O. Masson-Delmotte, V., P. Zhai, D. Pörtner, A.P. Roberts, J. Skea, P.R. Shukla, X.
 45 W. Moufouma-Okia, C. Péan, R. Pidcock, S. Connors, J.B.R. Matthews, Y. Chen, M.I. Zhou, E.L.
 46 Gomis, and And T.W. T. Maycock, M. Tignor, Eds., World Meteorological Organization,
 47 Geneva, Switzerland, p. 32.
- 48 IPCC 2014, 2014: Climate Change 2014: Synthesis Report. Contribution of Working Groups I, II and 49 III to the Fifth Assessment Report of the Intergovernmental Panel on Climate Change. IPCC, Ed.

- 1 Gian-Kasper Plattner, Geneva, http://www.ipcc.ch. (Accessed October 31, 2018).
- 2 ISEAL Alliance, Private sustainability standards and the EU Renewable Energy Directive. 2018,. 3 https://www.isealalliance.org/impacts-and-benefits/case-studies/private-sustainability-standards-4 and-eu-renewable-energy (Accessed April 8, 2019a).
- 5 —, Private sustainability standards and the EU Renewable Energy Directive. 2018,...
- 6 Ishida, H., and Coauthors, 2014: Global-scale projection and its sensitivity analysis of the health burden 7 attributable to childhood undernutrition under the latest scenario framework for climate change 9. 064014. doi:10.1088/1748-9326/9/6/064014. 8 research. Environ. Res. Lett..

9 http://stacks.iop.org/1748-

- 10 9326/9/i=6/a=064014?key=crossref.288e05e1c145e8fa5c1873d6d19c9811 (Accessed April 14, 2019). 11
- Ismail, F., F. Amir, A. Md, H. S. Jaffer, K. Alajaji, L. Unwin, Y. Yee, and T. S. Jamil, 2017: Market 12 13 family and general Takaful. 14 http://www.milliman.com/uploadedFiles/insight/2017/Takaful-2017-full-report.pdf (Accessed 15 April 3, 2019).
- ISO, 2009: Australia and New Zealand Risk Management Standards 31000:2009. AS/NZS,.. 16
- Sustainability 17 13065:2015 criteria for bioenergy. pp. 18 https://www.iso.org/standard/52528.html (Accessed April 8, 2019).
- 19 -, 2017: Environmental management -- Guidelines for establishing good practices for combatting land degradation and desertification -- Part 1: Good practices framework, 31 pp. 20 21 https://www.iso.org/standard/64646.html.
- 22 IWAI, 2016: Consolidated Environmental Impact Assessment Report of National Waterways-1: 23 Volume - 3. http://documents.worldbank.org/curated/en/190981468255890798/pdf/SFG2231-V1-REVISED-EA-P148775-Box396336B-PUBLIC-Disclosed-12-5-2016.pdf. 24
- 25 Iyahen, E., and J. Syroka, 2018: Managing Risks from Climate Change on the African Continent: The 26 African Risk Capacity (ARC) as an Innovative Risk Financing Mechanism. Resilience: The 27 Science of Adaptation to Climate Change, Z. Zommers and K. Alverson, Eds., Elsevier.
- 28 Jagger, P., and J. Pender, 2006: Influences of programs and organizations on the adoption of sustainable 29 land management technologies in Uganda. Strategies for sustainable land management in the East 30 African highlands, J. Pender, F. Place, S. Ehui, and I.F.P.R. Institute, Eds., International Food Policy Research Institute., Washington, D.C, 277–306. 31
- Jagger, P., and N. Kittner, 2017: Deforestation and biomass fuel dynamics in Uganda. Biomass and 32 1–9, doi:10.1016/j.biombioe.2017.06.005. 33 Bioenergy, 105. http://dx.doi.org/10.1016/j.biombioe.2017.06.005 (Accessed April 15, 2019). 34
- 35 -, and I. Das, 2018: Implementation and scale-up of a biomass pellet and improved cookstove enterprise in Rwanda. Energy Sustain. Dev., 46, 32-41, doi:10.1016/j.esd.2018.06.005. 36 37 https://doi.org/10.1016/j.esd.2018.06.005 (Accessed April 15, 2019).
- 38 Jalbert, K., and A. J. Kinchy, 2016: Sense and Influence: Environmental Monitoring Tools and the 39 Power of Citizen Science. J. Environ. *Policy* Plan., **18**. 379–397. 40 doi:10.1080/1523908X.2015.1100985.
- http://www.tandfonline.com/doi/full/10.1080/1523908X.2015.1100985 (Accessed December 11, 41 2017). 42
- 43 Jaleta, M., M. Kassie, and B. Shiferaw, 2013: Tradeoffs in crop residue utilization in mixed crop-44 livestock systems and implications for conservation agriculture. 45 doi:10.1016/j.agsy.2013.05.006.
- 46 -, and O. Erenstein, 2015: Determinants of maize stover utilization as feed, fuel and soil 47 amendment mixed crop-livestock in systems, Ethiopia. Agric. Syst., 48 doi:10.1016/j.agsy.2014.08.010.

- James, J., R. Harrison, J. James, and R. Harrison, 2016: The Effect of Harvest on Forest Soil Carbon:

 A Meta-Analysis. *Forests*, **7**, 308, doi:10.3390/f7120308. http://www.mdpi.com/1999-4907/7/12/308 (Accessed April 14, 2019).
- James, R., R. Washington, C. F. Schleussner, J. Rogelj, and D. Conway, 2017: Characterizing half-adegree difference: a review of methods for identifying regional climate responses to global warming targets. *Wiley Interdiscip. Rev. Clim. Chang.*, doi:10.1002/wcc.457.
- Janetos, A., C. Justice, M. Jahn, M. Obersteiner, J. Glauber, and W. Mulhern, 2017: *The Risks of Multiple Breadbasket Failures in the 21st Century: A Science Research Agenda*. 24 pp.
- Janif, S. Z., P. D. Nunn, P. Geraghty, W. Aalbersberg, F. R. Thomas, and M. Camailakeba, 2016: Value of traditional oral narratives in building climate-change resilience: insights from rural communities in Fiji. *Ecol. Soc.*, **21**, art7, doi:10.5751/ES-08100-210207. http://www.ecologyandsociety.org/vol21/iss2/art7/ (Accessed April 7, 2019).
- Jansujwicz, J. S., A. J. K. Calhoun, and R. J. Lilieholm, 2013: The maine vernal pool mapping and assessment program: Engaging municipal officials and private landowners in community-based citizen science. *Environ. Manage.*, **52**, 1369–1385, doi:10.1007/s00267-013-0168-8.
- Jantarasami, L. C., J. J. Lawler, and C. W. Thomas, 2010: Institutional barriers to climate change adaptation in U.S. National parks and forests. *Ecol. Soc.*, doi:10.5751/ES-03715-150433.
- Jeffrey, S. R., D. E. Trautman, and J. R. Unterschultz, 2017: Canadian Agricultural Business Risk Management Programs: Implications for Farm Wealth and Environmental Stewardship. *Can. J. Agric. Econ. Can. d'agroeconomie*, **65**, 543–565, doi:10.1111/cjag.12145. http://doi.wiley.com/10.1111/cjag.12145.
- Jelsma, I., M. Slingerland, K. Giller, J. B.-J. of R. Studies, and undefined 2017, Collective action in a smallholder oil palm production system in Indonesia: The key to sustainable and inclusive smallholder palm oil? *Elsevier*,. https://www.sciencedirect.com/science/article/pii/S0743016716303941 (Accessed May 23, 2018).
- 26 2018).
- Jepson, E. J., and A. L. Haines, 2014: Zoning for Sustainability: A Review and Analysis of the Zoning Ordinances of 32 Cities in the United States. J. Am. Plan. Assoc., 80, 239–252, doi:10.1080/01944363.2014.981200.
- 30 http://www.tandfonline.com/doi/abs/10.1080/01944363.2014.981200 (Accessed February 25, 2019).
- Jeuland, M., S. K. Pattanayak, and R. Bluffstone, 2015: The Economics of Household Air Pollution.

 Annu. Rev. Resour. Econ., 7, 81–108, doi:10.1146/annurev-resource-100814-125048. http://www.annualreviews.org/doi/10.1146/annurev-resource-100814-125048 (Accessed April 15, 2019).
- Jiang, J., W. Wang, C. Wang, and Y. Liu, 2017: Chinese Journal of Population Resources and 36 37 Environment Combating climate change calls for a global technological cooperation system built 38 on the concept of ecological civilization) Combating climate change calls for a global 39 technological cooperation system built on the concept of ecological civilization Combating 40 climate change calls for a global technological cooperation system built on the concept of 41 J. Popul. civilization. Chinese Resour. Environ., 42 doi:10.1080/10042857.2017.1286145.
- http://www.tandfonline.com/action/journalInformation?journalCode=tpre20 (Accessed May 22, 2018).
- Jjemba, E. W., B. K. Mwebaze, J. Arrighi, E. Coughlan de Perez, and M. Bailey, 2018: Forecast-Based
 Financing and Climate Change Adaptation: Uganda Makes History Using Science to Prepare for
 Floods. Resilience: The Science of Adaptation to Climate Change, K. Alverson and Z. Zommers,
 Eds., Elsevier, Oxford, 237–243.
- Joana Specht, M., S. Rodrigo Ribeiro Pinto, U. Paulino Albuquerque, M. Tabarelli, F. P. Melo, and D.

1 Manuel de Medeiros, 2015a: Burning biodiversity: Fuelwood harvesting causes forest degradation 2 landscapes. human-dominated tropical Glob. Ecol.Conserv., 3 doi:10.1016/j.gecco.2014.12.002. http://dx.doi.org/10.1016/j.gecco.2014.12.002 (Accessed April 4 15, 2019). 5 —, and ——, 2015b: Burning biodiversity: Fuelwood harvesting causes forest degradation in human-dominated tropical landscapes. Glob. Ecol. Conserv., 3, 200–209, 6 7 doi:10.1016/j.gecco.2014.12.002. 8 Johnson, B. B., and M. L. Becker, 2015: Social-ecological resilience and adaptive capacity in a transboundary ecosystem. Soc. Nat. Resour., doi:10.1080/08941920.2015.1037035. 9 10 Johnson, F. A., 2011a: Learning and adaptation in the management of waterfowl harvests. J. Environ. Manage., 92, 1385–1394, doi:10.1016/j.jenvman.2010.10.064. 11 12 Johnson, F. X., 2011b: Regional-global Linkages in the Energy-Climate-Development Policy Nexus: 13 The Case of Biofuels in the EU Renewable Energy Directive. Renew. Energy Law Policy Rev., 2. 14 91–106, doi:10.2307/24324724. http://www.jstor.org.ezp.sub.su.se/stable/24324724 (Accessed 15 May 23, 2018). -, 2017: Biofuels, Bioenergy and the Bioeconomy in North and South. Ind. Biotechnol., 13, 289– 16 17 doi:10.1089/ind.2017.29106.fxi. 18 http://online.liebertpub.com/doi/10.1089/ind.2017.29106.fxj (Accessed May 23, 2018). 19 Johnson, F. X., and S. Silveira, 2014a: Pioneer countries in the transition to alternative transport fuels: 20 Comparison of ethanol programmes and policies in Brazil, Malawi and Sweden. *Environ. Innov.* 21 Soc. Transitions. 11. 1-24.doi:10.1016/i.eist.2013.08.001. 22 https://pdf.sciencedirectassets.com/270502/1-s2.0-S2210422414X00031/1-s2.0-23 S2210422413000579/main.pdf?x-amz-securitytoken = AgoJb3JpZ2luX2VjEDEaCXVzLWVhc3QtMSJHMEUCIQCxKeeiWkoCEE11MF2vYr24 25 Vc5lpbgKjIwRHhE9VET3n1%2FwIgZCCtwGy46P3jGnnFlwgEK7nSpt7hNZtl75w%2BivCnG 26 5Uq4wMI6v%2F%2F%2F%2F%2F%2F%2F%2F%2F%2FARACGgwwNTkwMDM1NDY4Nj 27 UiDLkan9pb6tXpEpa4eyq3A5FzqyvW83UvXXAUd8jut%2BKf1SxKqdhxA8WTpnvWR%2B 28 OSTHvZgZaTT7xmiM33d4w2q%2BMZej5PUdOBVWDI6D8tp7iEGzpnUxYesnCj9E0shLkV 29 8g%2BkcT%2Fc7au7Rk%2F4ECXCatVpHtn%2BdgrKqblUZNkUi24dyC9hWWyaYeK1vaV 30 WRsSp7WuRzTBZPlfUm%2BI34PRurto3hehN%2FLqszffBDp4sPlcRLMB881K9Vs2BNWiw KvQdFcj2yI5WxTb3bi%2FXCllEo6cJ5Ptzuu6pd0Y6Ca%2BlgdTjpQ5V0RkElV5Yhv1A9Xdru31 32 hiOVqAMFKqXfDsdBqOW2I8J%2BNa%2FoJowrjz7NWP5TdFDpVWY9C9dsJ184t6H%2Bv Bn55RyqOpC6wtzDJzxfvBtoDcOui5FT%2FGM2YleDUJBNPxw3ZGfIEiDUProp2ET7wjlTE9 33 34 EN7xNrXp32UxuOxCCBYcJE0GZoBowFx8v7AlpBaOTNb%2FdqhgDGOtXVvwWL%2Bba 35 HNktOQK5agucOcXm%2Bt2pkbxnjXUn%2FrHzx1vUpqJ4m%2B%2FQ%2BFXJlyA0VJZBig 36 fzLZlv1rI%2BOTA%2F4Ys28aQ27upmR7vJmJBMtfQwqqKc5QU6tAFr%2Fi0eKVlllDpEnfA 37 klxHHUtB3blhj1vMNBcYatQwCvknQn2uDb7vh72fm4gmP%2F7gKgDihBhh19rxEju0pveN9r r7xTjkrIGLvqRtpaYpVsWevE%2B3J1PEMP%2BRqYxKROsp1YZ06vXv9D7GZTd%2FRvew 38 Y62KOFbfQ9UuDhmYQ%2FkCZNP8077NZpUYzfJo90B3c9CbreIMa9F0sZpIiGxG4uRtask3 39 hxN%2F9wC9mwOTslHfpD%2Bz%2FelA%3D&AWSAccessKeyId=ASIAO3PHCVTYZZG3 40 7ROX&Expires=1554454766&Signature=yzyjweMRajqd414wik8YR7b6mg8%3D&hash=f2d7 41 42 0dd8c5ee3b6b323c3d49a548e9a73b7d2b7b7679ea75301b6ae95e563512&host=68042c9435910 43 13ac2b2430a89b270f6af2c76d8dfd086a07176afe7c76c2c61&pii=S2210422413000579&tid=sp 44 df-ec317f6f-6e1e-43d5-8161-45 f735b08b955f&sid=ad2c09fb85541046418a0064f452e0a12340gxrqb&type=client (Accessed 46 April 5, 2019). 47 —, 2014b: Pioneer countries in the transition to alternative transport fuels: Comparison of 48 ethanol programmes and policies in Brazil, Malawi and Sweden. Environ. Innov. Soc. Transitions, 49 **11**, 1–24, doi:10.1016/j.eist.2013.08.001. 50 -, H. Pacini, and E. Smeets, 2012: Transformations in EU biofuels markets under the Renewable

Energy

Directive

and

the

51

land

use,

trade

for

implications

and

forests.

- 1 https://www.cifor.org/publications/pdf_files/OccPapers/OP-78.pdf (Accessed May 23, 2018).
- 2 Johnson, M. F., C. Hannah, L. Acton, R. Popovici, K. K. Karanth, and E. Weinthal, 2014: Network
- environmentalism: Citizen scientists as agents for environmental advocacy. *Glob. Environ.*Chang., 29, 235–245, doi:10.1016/J.GLOENVCHA.2014.10.006.
- 5 http://www.sciencedirect.com/science/article/pii/S0959378014001733 (Accessed December 11, 2017).
- 7 ——, and Coauthors, 2017: Combining participatory modelling and citizen science to support volunteer conservation action. *Biol. Conserv.*, **208**, 76–86, doi:10.1016/j.biocon.2016.07.037.
- Jolly, W. M., M. A. Cochrane, P. H. Freeborn, Z. A. Holden, T. J. Brown, G. J. Williamson, and D. M. J. S. Bowman, 2015: Climate-induced variations in global wildfire danger from 1979 to 2013. *Nat. Commun.*, **6**, 7537, doi:10.1038/ncomms8537. http://www.nature.com/articles/ncomms8537 (Accessed April 14, 2019).
- Jones, A., and B. Hiller, 2017: Exploring the Dynamics of Responses to Food Production Shocks. *Sustainability*, **9**, 960, doi:10.3390/su9060960.
- Jones, D., C. M. Ryan, and J. Fisher, 2016a: Charcoal as a diversification strategy: The flexible role of charcoal production in the livelihoods of smallholders in central Mozambique. doi:10.1016/j.esd.2016.02.009. http://dx.doi.org/10.1016/j.esd.2016.02.009 (Accessed April 15, 2019).
- 19 —, —, and —, 2016b: Charcoal as a diversification strategy: The flexible role of charcoal 20 production in the livelihoods of smallholders in central Mozambique. 21 doi:10.1016/j.esd.2016.02.009.
- Jones, N., and E. Presler-Marshall, 2015: Cash Transfers. *International Encyclopedia of the Social & Behavioral Sciences: Second Edition*.
- Jones, R. N., and Coauthors, 2014: 95 2 Foundations for Decision Making Coordinating Lead Authors:
 Lead Authors: Volunteer Chapter Scientist. 195–228. http://www.ipcc.ch/pdf/assessment-report/ar5/wg2/WGIIAR5-Chap2_FINAL.pdf (Accessed December 19, 2017).
- Jongman, B., and Coauthors, 2014: Increasing stress on disaster-risk finance due to large floods. *Nat. Clim. Chang.*, **4**, 264–268, doi:10.1038/nclimate2124.
- Jordan, A. J., and Coauthors, 2015a: Emergence of polycentric climate governance and its future prospects. *Nat. Clim. Chang.*, **5**, 977–982, doi:10.1038/nclimate2725. http://www.nature.com/doifinder/10.1038/nclimate2725 (Accessed December 21, 2017).
- Jordan, R., A. Crall, S. Gray, T. Phillips, and D. Mellor, 2015b: Citizen science as a distinct field of inquiry. *Bioscience*, **65**, 208–211, doi:10.1093/biosci/biu217.
- Jost, C., and Coauthors, 2016: Understanding gender dimensions of agriculture and climate change in smallholder farming communities. *Clim. Dev.*, **8**, 133–144, doi:10.1080/17565529.2015.1050978.
- Juhola, S., E. Glaas, B. O. Linnér, and T. S. Neset, 2016: Redefining maladaptation. *Environ. Sci. Policy*, doi:10.1016/j.envsci.2015.09.014.
- Jumani, S., S. Rao, S. Machado, and A. Prakash, 2017: Big concerns with small projects: Evaluating the socio-ecological impacts of small hydropower projects in India. *Ambio*, **46**, 500–511, doi:10.1007/s13280-016-0855-9. http://www.ncbi.nlm.nih.gov/pubmed/28074405 (Accessed May 18, 2018).
- 42 —, —, N. Kelkar, S. Machado, J. Krishnaswamy, and S. Vaidyanathan, 2018: Fish community 43 responses to stream flow alterations and habitat modifications by small hydropower projects in 44 the Western Ghats biodiversity hotspot, India. *Aquat. Conserv. Mar. Freshw. Ecosyst.*, **28**, 979– 45 993.
- Junior, S., S. R. Santos, M. Travassos, and M. Vianna, 2012: Impact on a fish assemblage of the maintenance dredging of a navigation channel in a tropical coastal ecosystem. *Brazilian J.*

- 1 Oceanogr., 60, 25-32.
- 2 Júnior, W. S. F., F. R. Santoro, I. Vandebroek, and U. P. Albuquerque, 2016: Urbanization,
- 3 Modernization, and Nature Knowledge. Introduction to Ethnobiology, Springer International
- 4 Publishing, Cham, 251–256 http://link.springer.com/10.1007/978-3-319-28155-1 37 (Accessed
- 5 April 9, 2019).
- 6 Jürisoo, M., F. Lambe, and M. Osborne, 2018: Beyond buying: The application of service design
- 7 methodology to understand adoption of clean cookstoves in Kenya and Zambia. Energy Res. Soc.
- Sci., 39, 164–176, doi:10.1016/j.erss.2017.11.023. https://doi.org/10.1016/j.erss.2017.11.023 8
- 9 (Accessed April 15, 2019).
- 10 Kabeer, N., K. Mumtaz, and A. Sayeed, 2010: Beyond risk management: Vulnerability, social protection and citizenship in Pakistan. J. Int. Dev., 22, 1–19, doi:10.1002/jid.1538. 11
- 12 Kaenzig, R., and E. Piguet, 2014: Migration and Climate Change in Latin America and the Caribbean.
- 13 People on the Move in a Changing Climate. The Regional Impact of Environmental Change on
- 14 Migration.
- 15 Kaijser, A., and A. Kronsell, 2014: Climate change through the lens of intersectionality. Env. Polit., 23, 16 417-433. doi:10.1080/09644016.2013.835203.
- 17 http://www.tandfonline.com/doi/abs/10.1080/09644016.2013.835203 (Accessed April 2, 2019).
- Kainuma, M., K. Miwa, T. Ehara, O. Akashi, and Y. Asayama, 2013: A low-carbon society: Global 18 19 visions, pathways, and challenges. Clim. Policy, doi:10.1080/14693062.2012.738016.
- 20 Kaisa, K. K., B. Maria, M. Efrian, J. Sirkku, M. Moira, M. Cynthia, and D. Bimo, 2017: Analyzing 21 REDD+ as an experiment of transformative climate governance: Insights from Indonesia. Environ.
- 22 Sci. Policy, doi:10.1016/j.envsci.2017.03.014.
- 23 Kakota, T., D. Nyariki, D. Mkwambisi, and W. Kogi-Makau, 2011: Gender vulnerability to climate
- 24 household food insecurity. Clim. Dev.,
- 25 doi:10.1080/17565529.2011.627419.
- 26 Kale, E., 2017: Problematic uses and practices of farm ponds in Maharashtra. Econ. Polit. Wkly., 52, 27 20-22.
- 28 Kallbekken, S., and H. Sælen, 2013: 'Nudging' hotel guests to reduce food waste as a win-win
- 29 environmental measure. Econ. Lett.. 119. 325-327.
- doi:https://doi.org/10.1016/j.econlet.2013.03.019. 30
- 31 http://www.sciencedirect.com/science/article/pii/S0165176513001286.
- 32 Kangalawe.R.Y.M, Noe.C, Tungaraza.F.S.K, N. . & M. ., 2014: Understanding of Traditional
- 33 Knowledge and Indigenous Institutions on Sustainable Land Management in Kilimanjaro Region
- 34 , Tanzania. *Open J. Soil Sci.*, **4**, 469–493, doi:http://dx.doi.org/10.4236/ojss.2014.413046.
- 35 Kanta Kafle, S., 2017: Disaster Early Warning Systems in Nepal: Institutional and Operational 36 Frameworks. J. Geogr. Nat. Disasters, doi:10.4172/2167-0587.1000196.
- Kanter, D. R., and Coauthors, 2016: Evaluating agricultural trade-offs in the age of sustainable 37 38 development. Agric. Syst., doi:10.1016/J.AGSY.2016.09.010.
- 39 Karabulut, A. A., E. Crenna, S. Sala, and A. Udias, 2018: A proposal for integration of the ecosystem-
- 40 water-food-land-energy (EWFLE) nexus concept into life cycle assessment: A synthesis matrix
- 41 system for food security. J. Clean. Prod., doi:10.1016/j.jclepro.2017.05.092.
- 42 Karar, E., and I. Jacobs-Mata, 2016: Inclusive Governance: The Role of Knowledge in Fulfilling the 43 Obligations of Citizens. Aquat. Procedia, 6, 15–22, doi:10.1016/j.aqpro.2016.06.003.
- 44 Karim, M. R., and A. Thiel, 2017: Role of community based local institution for climate change
- 45 adaptation in the Teesta riverine area of Bangladesh. Clim.
- 46 doi:10.1016/j.crm.2017.06.002.
- 47 Karlberg, L., and Coauthors, 2015: Tackling Complexity: Understanding the Food-Energy-

- Environment Nexus in Ethiopia's Lake Tana Sub-basin. *Water Altern.*, **8**. www.water-alternatives.org (Accessed April 13, 2019).
- Karnib, A., 2017: A Quanitative Nexus Approach to Analyse the Interlinkages across the Sustainable Development Goals. *J. Sustain. Dev.*, **10**, 173–180.
- Karpouzoglou, T., A. Dewulf, and J. Clark, 2016: Advancing adaptive governance of social-ecological systems through theoretical multiplicity. *Environ. Sci. Policy*, **57**, 1–9, doi:10.1016/j.envsci.2015.11.011.
- 8 Kasperson, R. E., 2012: Coping with deep uncertainty: Challenges for environmental assessment and decision-making. *Uncertainty and Risk: Multidisciplinary Perspectives*.
- Kates, R. W., W. R. Travis, and T. J. Wilbanks, 2012: Transformational adaptation when incremental adaptations to climate change are insufficient. *Proc. Natl Acad. Sci. Usa*, **109**, 7156–7161.
- 12 Kaufmann, D., 2009: Governance Matters VIII Aggregate and Individual Governance Indicators. *World Bank Policy Res. Work. Pap. No. 4978*, doi:10.1080/713701075.
- 14 Kaval, P., J. Loomis, and A. Seidl, 2007: Willingness-to-pay for prescribed fire in the Colorado (USA) 15 wildland urban interface. *For. Policy Econ.*, **9**, 928–937.
- Keenan, R. J., 2015: Climate change impacts and adaptation in forest management: a review. *Ann. For. Sci.*, doi:10.1007/s13595-014-0446-5.
- Kelkar, N., 2016: Digging Our Rivers' Graves. *Dams, Rivers People Newsl.*, **14**, 1–6. https://sandrp.in/2016/02/19/digging-our-rivers-graves/.
- Kelley, C. P., S. Mohtadi, M. A. Cane, R. Seager, and Y. Kushnir, 2015: Climate change in the Fertile Crescent and implications of the recent Syrian drought. *Proc. Natl. Acad. Sci.*, **112**, 3241–3246, doi:10.1073/pnas.1421533112. http://www.pnas.org/lookup/doi/10.1073/pnas.1421533112.
- Kemp, R., S. Parto, and R. Gibson, 2005: Governance for sustainable development: moving from theory to practice. *Internaional J. Sustain. Dev.*, doi:10.1504/IJSD.2005.007372.
- 25 Kern, F., and M. Howlett, 2009: Implementing transition management as policy reforms: A case study of the Dutch energy sector. *Policy Sci.*, **42**, 391–408, doi:10.1007/s11077-009-9099-x.
- Kerr, S., and A. Sweet, 2008: Inclusion of agriculture into a domestic emissions trading scheme: New Zealand's experience to date. *Farm Policy J.*, **4**.
- Kesternich, M., C. Reif, and D. Rübbelke, 2017: Recent Trends in Behavioral Environmental Economics. *Environ. Resour. Econ.*, **67**, 403–411, doi:10.1007/s10640-017-0162-3.
- Khan, M. R., and J. T. Roberts, 2013: Adaptation and international climate policy. *Wiley Interdiscip. Rev. Clim. Chang.*, **4**, 171–189, doi:10.1002/wcc.212.
- Khandelwal, M., M. E. Hill, P. Greenough, J. Anthony, M. Quill, M. Linderman, and H. S. Udaykumar, 2017: Why Have Improved Cook-Stove Initiatives in India Failed? *World Dev.*, **92**, 13–27, doi:10.1016/j.worlddev.2016.11.006. http://dx.doi.org/10.1016/j.worlddev.2016.11.006
- 36 (Accessed April 15, 2019).
- Kibler, K. M., and D. D. Tullos, 2013: Cumulative biophysical impact of small and large hydropower development in Nu River, China. *Water Resour. Res.*, **49**, 3104–3118.
- Kiendrebeogo, Y., K. Assimaidou, and A. Tall, 2017: Social protection for poverty reduction in times of crisis. *J. Policy Model.*, **39**, 1163–1183, doi:10.1016/j.jpolmod.2017.09.003.
- Kim, K., T. Park, S. Bang, and H. Kim, 2017: Real Options-based framework for hydropower plant adaptation to climate change. *J. Manag. Eng.*, **33**.
- Kimmerer, R. W., 2000: Native Knowledge for Native Ecosystems. J. For., 98, 4–9,
- doi:10.1093/jof/98.8.4. https://academic.oup.com/jof/article/98/8/4/4614233 (Accessed April 7,

45 2019).

- Kiruki, H. M., E. H. van der Zanden, Ž. Malek, and P. H. Verburg, 2017a: Land Cover Change and 1 Woodland Degradation in a Charcoal Producing Semi-Arid Area in Kenya. L. Degrad. Dev., 28, 2 3 472–481, doi:10.1002/ldr.2545. http://doi.wiley.com/10.1002/ldr.2545 (Accessed May 23, 2018).
- 4 —, and ——, 2017b: Land Cover Change and Woodland Degradation in a Charcoal Producing Semi-Arid Area in Kenya. L. Degrad. Dev., 28, 472-481, doi:10.1002/ldr.2545. 5 http://doi.wiley.com/10.1002/ldr.2545 (Accessed May 18, 2018). 6
- 7 Kissinger, G., M. Herold, and V. De Sy, 2012: Drivers of Deforestation and Forest Degradation: A 8 Synthesis Report for REDD+ Policymakers. 48.
- 9 -, A. Gupta, I. Mulder, and N. Unterstell, 2019: Climate financing needs in the land sector under 10 the Paris Agreement: An assessment of developing country perspectives. Land use policy, 83, 11 256-269. doi:10.1016/j.landusepol.2019.02.007. https://linkinghub.elsevier.com/retrieve/pii/S0264837717313728. 12
- 13 Kivimaa, P., and F. Kern, 2016: Creative destruction or mere niche support? Innovation policy mixes 14 for sustainability transitions. Res. Policy, 45, 205–217, doi:10.1016/j.respol.2015.09.008.
- -, M. Hildén, D. Huitema, A. Jordan, and J. Newig, 2017a: Experiments in climate governance A 15 systematic review of research on energy and built environment transitions. J. Clean. Prod., 16 17 doi:10.1016/j.jclepro.2017.01.027.
- 18 -, H. L. Kangas, and D. Lazarevic, 2017b: Client-oriented evaluation of "creative destruction" in 19 policy mixes: Finnish policies on building energy efficiency transition. Energy Research and 20 Social Science.
- Klein, R.J.T., G.F. Midgley, B.L. Preston, M. Alam, F.G.H. Berkhout, K. D., and M. . Shaw, 2014: 21 22 Adaptation opportunities, constraints, and limits. In: Climate Change 2014: Impacts, Adaptation, 23 and Vulnerability. Part A: Global and Sectoral Aspects. Contribution of Working Group II to the 24 Fifth Assessment Report of the Intergovernmental Panel on Climate Change, Field, C.B., V.R. 25 Barros, D.J. Dokken, K.J. Mach, M.D. Mastrandrea, T.E. Bilir, M. Chatterjee, K.L. Ebi, Y.O. 26 Estrada, R.C. Genova, B. Girma, E.S. Kissel, A.N. Levy, S. MacCracken, P.. Mastreanda, and L. 27 White, Eds., Cambridge University Press, 899–943.
- 28 Klein, R. J. T., and Coauthors, 2015: Adaptation opportunities, constraints, and limits. Climate Change 29 2014 Impacts, Adaptation and Vulnerability: Part A: Global and Sectoral Aspects, 899–944.
- 30 Kleindorfer, P. R., H. Kunreuther, and C. Ou-Yang, 2012: Single-year and multi-year insurance policies 31 in a competitive market. J. Risk Uncertain., 45, 51-78, doi:10.1007/s11166-012-9148-2. 32 http://link.springer.com/10.1007/s11166-012-9148-2 (Accessed April 3, 2019).
- 33 Kline, K. L., and Coauthors, 2017: Reconciling food security and bioenergy: priorities for action. GCB 34 Bioenergy, 9, 557–576, doi:10.1111/gcbb.12366. http://doi.wiley.com/10.1111/gcbb.12366 35 (Accessed May 23, 2018).
- 36 Knoke, T., K. Messerer, and C. Paul, 2017: The Role of Economic Diversification in Forest Ecosystem 37 93–106. doi:10.1007/s40725-017-0054-3. Management. Curr. For. Reports, 3. 38 https://doi.org/10.1007/s40725-017-0054-3.
- 39 Knook, J., V. Eory, M. Brander, and D. Moran, 2018: Evaluation of farmer participatory extension 40 programmes. J. Agric. Educ. Ext., 24, 309–325, doi:10.1080/1389224X.2018.1466717. 41 https://doi.org/10.1080/1389224X.2018.1466717.
- 42 Knorr, W., A. Arneth, and L. Jiang, 2016a: Demographic controls of future global fire risk. Nat. Clim. 43 Chang., 6, 781–785, doi:10.1038/nclimate2999. http://www.nature.com/articles/nclimate2999 44 (Accessed April 12, 2019).
- 45 —, 2016b: Demographic controls of future global fire risk. Nat. Clim. Chang., 6, 46 781–785, doi:10.1038/nclimate2999.
- Koechlin, L., J. Quan, and H. Mulukutla, 2016: Tackling corruption in land governance. 47 48 www.landportal.info/partners/legend (Accessed April 13, 2019).

- 1 Koh, I., S. Kim, and D. Lee, 2010: Effects of bibosoop plantation on wind speed, humidity, and
- evaporation in a traditional agricultural landscape of Korea: Field measurements and modeling.
- 3 Agric. Ecosyst. Environ., 135, 294–303, doi:10.1016/J.AGEE.2009.10.008.
- https://www.sciencedirect.com/science/article/pii/S0167880909003119 (Accessed April 7, 2019).
- 6 Koizumi, T., 2014: Biofuels and food security. SpringerBriefs in Applied Sciences and Technology.
- Kolstad, C., and Coauthors, 2014: Social, Economic and Ethical Concepts and Methods. *Climate Change 2014: Mitigation of Climate Change. Contribution of Working Group III to the Fifth*
- 9 Assessment Report of the Intergovernmental Panel on Climate Change, O. Edenhofer et al., Eds.,
- Cambridge University Press, Cambridge, United Kingdom and New York, NY, USA.
- Kompas, T., V. H. Pham, and T. N. Che, 2018: The Effects of Climate Change on GDP by Country and the Global Economic Gains From Complying With the Paris Climate Accord. *Earth's Futur.*. **6**.
- 13 1153–1173, doi:10.1029/2018EF000922. https://doi.org/10.1029/2018EF000922.
- 14 Koohafkan, P., and M. A. Altieri, 2011: Globally Important Agricultural Heritage Systems A Legacy
- for the Future GIAHS Globally Important Agricultural Heritage Systems. Rome,
- http://www.fao.org/fileadmin/templates/giahs/PDF/GIAHS_Booklet_EN_WEB2011.pdf
- 17 (Accessed April 15, 2019).
- 18 Koontz, T. M., D. Gupta, P. Mudliar, and P. Ranjan, 2015: Adaptive institutions in social-ecological
- systems governance: A synthesis framework. *Environ. Sci. Policy*, doi:10.1016/j.envsci.2015.01.003.
- 20 doi:10.1010/j.envsci.2015.01.005.
- Van Koppen, B., L. Hope, and W. Colenbrander, 2013a: *Gender Aspects of Small-scale Private Irrigation in Africa, IWMI Working Paper*. www.iwmi.org (Accessed April 2, 2019).
- 23 —, —, and —, 2013b: Gender Aspects of Small-scale Private Irrigation in Africa, IWMI 24 Working Paper.
- Kousky, C., and R. Cooke, 2012: Explaining the Failure to Insure Catastrophic Risks. *Geneva Pap. Risk Insur. Issues Pract.*, **37**, 206–227, doi:10.1057/gpp.2012.14. http://link.springer.com/10.1057/gpp.2012.14 (Accessed April 3, 2019).
- 28 —, E. O. Michel-Kerjan, and P. A. Raschky, 2018a: Does federal disaster assistance crowd out flood insurance? *J. Environ. Econ. Manage.*, **87**, 150–164, doi:10.1016/j.jeem.2017.05.010. https://linkinghub.elsevier.com/retrieve/pii/S0095069617303479 (Accessed February 26, 2019).
- 31 —, —, J. Linnerooth-Bayer, and S. Hochrainer-Stigler, 2018b: Does federal disaster 32 assistance crowd out flood insurance? *J. Environ. Econ. Manage.*, **133**, 33 doi:10.1016/j.jeem.2017.05.010.
- Krätli, S., 2008: Cattle Breeding, Complexity and Mobility in a Structurally Unpredictable Environment: The WoDaaBe Herders of Niger. *Nomad. People.*, **12**, 11–41, doi:10.3167/np.2008.120102. http://openurl.ingenta.com/content/xref?genre=article&issn=0822-7942&volume=12&issue=1&spage=11 (Accessed April 7, 2019).
- 38 —, and N. Schareika, 2010: Living Off Uncertainty: The Intelligent Animal Production of Dryland Pastoralists. *Eur. J. Dev. Res.*, **22**, 605–622, doi:10.1057/ejdr.2010.41. http://link.springer.com/10.1057/ejdr.2010.41 (Accessed April 7, 2019).
- Krause, A., and Coauthors, 2017: Global consequences of afforestation and bioenergy cultivation on ecosystem service indicators. *Biogeosciences*, **14**, 4829–4850, doi:10.5194/bg-14-4829-2017. https://www.biogeosciences.net/14/4829/2017/ (Accessed December 8, 2017).
- 44 ——, and Coauthors, 2018: Large uncertainty in carbon uptake potential of land-based climate-change mitigation efforts. *Glob. Chang. Biol.*, **24**, 3025–3038, doi:10.1111/gcb.14144.
- Krishnaswamy, J., R. John, and S. Joseph, 2014: Consistent response of vegetation dynamics to recent climate change in tropical mountain regions. *Glob. Chang. Biol.*, **20**, 203–215.

- 1 Kristjanson, P., A. Waters-Bayer, N. Johnson, A. Tipilda, J. Njuki, I. Baltenweck, D. Grace, and S. MacMillan, 2014: Livestock and women's livelihoods. *Gender in Agriculture: Closing the Knowledge Gap*, 209–234.
- Krug, J. H. A., 2018: Accounting of GHG emissions and removals from forest management: a long road from Kyoto to Paris. *Carbon Balance Manag.*, **13**, 1, doi:10.1186/s13021-017-0089-6. https://cbmjournal.springeropen.com/articles/10.1186/s13021-017-0089-6 (Accessed May 22, 2018).
- 8 Kuhfuss, L., R. Préget, S. Thoyer, N. Hanley, P. Le Coent, and M. Désolé, 2016: Nudges, social norms, and permanence in agri-environmental schemes. *Land Econ.*, **92**, 641–655, doi:10.3368/le.92.4.641. https://www.scopus.com/inward/record.uri?eid=2-s2.0-84995695081&doi=10.3368%2Fle.92.4.641&partnerID=40&md5=7cd4c76f7009a72ccd224443 782bb4f6.
- Kullenberg, C., and D. Kasperowski, 2016: What Is Citizen Science? A Scientometric Meta-Analysis.

 PLoS One, 11, e0147152, doi:10.1371/journal.pone.0147152. http://dx.plos.org/10.1371/journal.pone.0147152 (Accessed December 11, 2017).
- Kumar Nath, T., T. Kumar Baul, M. M. Rahman, M. T. Islam, and M. Harun-Or-Rashid, 2013a:
 TRADITIONAL BIOMASS FUEL CONSUMPTION BY RURAL HOUSEHOLDS IN DEGRADED
 SAL (SHOREA ROBUSTA) FOREST AREAS OF BANGLADESH. 537-544 pp. www.ijetae.com
 (Accessed April 14, 2019).
- 20 —, —, —, and —, 2013b: TRADITIONAL BIOMASS FUEL CONSUMPTION BY
 21 RURAL HOUSEHOLDS IN DEGRADED SAL (SHOREA ROBUSTA) FOREST AREAS OF
 22 BANGLADESH. 537-544 pp.
- Kumpula, T., A. Pajunen, E. Kaarlejärvi, B. C. Forbes, and F. Stammler, 2011: Land use and land cover change in Arctic Russia: Ecological and social implications of industrial development. *Glob. Environ. Chang.*, doi:10.1016/j.gloenvcha.2010.12.010.
- Kundzewicz, Z. W., 2002: Non-structural Flood Protection and Sustainability. *Water Int.*, 27, 3–13, doi:10.1080/02508060208686972.
- Kunreuther, H., and R. Lyster, 2016: The role of public and private insurance in reducing losses from extreme weather events and disasters'. *Asia Pacific J. Environ. Law*, **19**, 29–54.
- Kunreuther, H., and Coauthors, 2014: Integrated Risk and Uncertainty Assessment of Climate Change
 Response Policies. Climate Change 2014: Mitigation of Climate Change. Contribution of Working
 Group III to the Fifth Assessment Report of the Intergovernmental Panel on Climate Change, O.
 Edenhofer et al., Eds., Cambridge University Press, Cambridge, United Kingdom and New York,
 NY, USA.
- Kuriakose, A. T., R. Heltberg, W. Wiseman, C. Costella, R. Cipryk, and S. Cornelius, 2012: Climate-Responsive Social Protection Climate - responsive Social Protection. *Strategy*,.
- Kurian, M., 2017: The water-energy-food nexus: Trade-offs, thresholds and transdisciplinary approaches to sustainable development. *Environ. Sci. Policy*, doi:10.1016/j.envsci.2016.11.006.
- Kust, G., O. Andreeva, and A. Cowie, 2017: Land Degradation Neutrality: Concept development, practical applications and assessment. *J. Environ. Manage.*, **195**, 16–24, doi:10.1016/j.jenvman.2016.10.043.
- Kuzdas, C., A. Wiek, B. Warner, R. Vignola, and R. Morataya, 2015: Integrated and participatory analysis of water governance regimes: The case of the Costa Rican dry tropics. *World Dev.*, **66**, 254–266, doi:10.1016/j.worlddev.2014.08.018.
- Kwakkel, J. H., M. Haasnoot, and W. E. Walker, 2016: Comparing Robust Decision-Making and Dynamic Adaptive Policy Pathways for model-based decision support under deep uncertainty. *Environ. Model. Softw.*, **86**, 168–183, doi:10.1016/j.envsoft.2016.09.017.
- 48 Kweka, E. J., E. E. Kimaro, and S. Munga, 2016: Effect of Deforestation and Land Use Changes on

- Mosquito Productivity and Development in Western Kenya Highlands: Implication for Malaria Risk. *Front. public Heal.*, **4**, 238, doi:10.3389/fpubh.2016.00238. http://www.ncbi.nlm.nih.gov/pubmed/27833907 (Accessed December 29, 2017).
- Laakso, S., A. Berg, and M. Annala, 2017: Dynamics of experimental governance: A meta-study of functions and uses of climate governance experiments. *J. Clean. Prod.*, doi:10.1016/j.jclepro.2017.04.140.
- Laczko, F., and E. Piguet, 2014: Regional Perspectives on Migration, the Environment and Climate Change. *People on the Move in an Changing Climate: The Regional Impact of Environmental Change on Migration*.
- Lahiff, E., 2015: The great African land grab? Agricultural investments and the global food system. *J. Peasant Stud.*, **42**, 239–242, doi:10.1080/03066150.2014.978141.
- Lal, P. N., T. Mitchell, P. Aldunce, H. Auld, R. Mechler, A. Miyan, L. E. Romano, and S. Zakaria, 2012: National Systems for Managing the Risks from Climate Extremes and Disasters. *Managing*
- the Risks of Extreme Events and Disasters to Advance Climate Change Adaptation. A Special
- 15 Report of Working Groups I and II of the Intergovernmental Panel on Climate Change (IPCC).,
- 16 C.B. Field et al., Eds., Cambridge University Press, Cambridge, UK, and New York, NY, USA, 339–392.
- 18 Lal, R., 2013: Food security in a changing climate. *Ecohydrol. Hydrobiol.*, doi:10.1016/j.ecohyd.2013.03.006.
- Lam, P. T. I., and A. O. K. Law, 2016: Crowdfunding for renewable and sustainable energy projects:
 An exploratory case study approach. *Renew. Sustain. Energy Rev.*, **60**, 11–20, doi:10.1016/j.rser.2016.01.046.
- Lam, Q. D., B. Schmalz, and N. Fohrer, 2011: The impact of agricultural Best Management Practices on water quality in a North German lowland catchment. *Environ. Monit. Assess.*, doi:10.1007/s10661-011-1926-9.
- 26 Lamarque, P., A. Artaux, C. Barnaud, L. Dobremez, B. Nettier, and S. Lavorel, 2013: Taking into 27 account farmers' decision making to map fine-scale land management adaptation to climate and 28 socio-economic scenarios. Landsc. Urban Plan.. 119. 147–157. 29 doi:10.1016/j.landurbplan.2013.07.012. https://ac-els-cdn-30 com.ezp.sub.su.se/S0169204613001503/1-s2.0-S0169204613001503-main.pdf? tid=258dc34c-31 e703-11e7-8467-00000aab0f01&acdnat=1513938816 91bf3d0d1be78804d5c5b2418e4336c2 32 (Accessed December 22, 2017).
- Lambin, E. F., and Coauthors, 2001: The causes of land-use and land-cover change: moving beyond the myths. *Glob. Environ. Chang.*, **11**, 261–269, doi:10.1016/S0959-3780(01)00007-3. http://linkinghub.elsevier.com/retrieve/pii/S0959378001000073 (Accessed May 22, 2018).
- 36 —, and Coauthors, 2014: Effectiveness and synergies of policy instruments for land use governance
 37 in tropical regions. *Glob. Environ. Chang.*, 28, 129–140,
 38 doi:10.1016/J.GLOENVCHA.2014.06.007. https://www-sciencedirect-com.ezp.sub.su.se/science/article/pii/S0959378014001125 (Accessed May 23, 2018).
- 40 Lane, C., and R. Moorehead, 1995: New directions in rangeland and resource tenure and policy. *Living* 41 with Uncertainty: New directions in pastoral Development in Africa., I. Scoones, Ed., Practical
 42 Action Publishing, Rugby, Warwickshire, United Kingdom, 116–133
 43 https://www.developmentbookshelf.com/doi/10.3362/9781780445335.007 (Accessed November
 44 3, 2018).
- Lane, C. R., 1998: Custodians of the commons: pastoral land tenure in East and West Africa.
 Earthscan, 238 pp.
 https://books.google.co.uk/books?hl=en&lr=&id=LB9pAwAAQBAJ&oi=fnd&pg=PP1&dq=lan
- e+custodians+of+the+commons&ots=XCsNJKXH_c&sig=KRkhlsb0ix38asdEnSYQq_wyqz4#v =onepage&q=lane custodians of the commons&f=false (Accessed May 22, 2018).

Subject to Copy-editing

- Lane, R., and R. McNaught, 2009: Building gendered approaches to adaptation in the Pacific. *Gend. Dev.*, **17**, 67–80, doi:10.1080/13552070802696920.

 https://www.tandfonline.com/doi/full/10.1080/13552070802696920 (Accessed April 8, 2019).
- Lange, E., and S. Hehl-Lange, 2011: Citizen participation in the conservation and use of rural landscapes in Britain: The Alport Valley case study. *Landsc. Ecol. Eng.*, **7**, 223–230, doi:10.1007/s11355-010-0115-2.
- Langholtz, M., and Coauthors, 2014: Climate risk management for the U.S. cellulosic biofuels supply chain. *Clim. Risk Manag.*, doi:10.1016/j.crm.2014.05.001.
- Larcom, S., and T. van Gevelt, 2017: Regulating the water-energy-food nexus: Interdependencies, transaction costs and procedural justice. *Environ. Sci. Policy*, doi:10.1016/j.envsci.2017.03.003.
- Larkin, A., J. Kuriakose, M. Sharmina, and K. Anderson, 2018: What if negative emission technologies fail at scale? Implications of the Paris Agreement for big emitting nations. *Clim. Policy*, **18**, 690–714, doi:10.1080/14693062.2017.1346498. https://www.tandfonline.com/doi/full/10.1080/14693062.2017.1346498 (Accessed March 30,

15 2019).

- Larsen, P. H., S. Goldsmith, O. Smith, M. L. Wilson, K. Strzepek, P. Chinowsky, and B. Saylor, 2008:
 Estimating future costs for Alaska public infrastructure at risk from climate change. *Glob. Environ. Chang.*, 18, 442–457, doi:10.1016/j.gloenvcha.2008.03.005.
- Larson, A., and J. Pulhin, 2012: Enhancing forest tenure reforms through more responsive regulations.
 Conserv. Soc., 10, 103, doi:10.4103/0972-4923.97482.
- Lashley, J. G., and K. Warner, 2015: Evidence of demand for microinsurance for coping and adaptation to weather extremes in the Caribbean. *Clim. Change*, doi:10.1007/s10584-013-0922-1.
- Laube, W., B. Schraven, and M. Awo, 2012: Smallholder adaptation to climate change: Dynamics and limits in Northern Ghana. *Clim. Change*, doi:10.1007/s10584-011-0199-1.
- Lavell, A., and Coauthors, 2012: Climate change: New dimensions in disaster risk, exposure, vulnerability, and resilience. *Managing the Risks of Extreme Events and Disasters to Advance Climate Change Adaptation: Special Report of the Intergovernmental Panel on Climate Change*, Vol. 9781107025 of, 25–64.
- Lavers, T., 2012: 'Land grab' as development strategy? The political economy of agricultural investment in Ethiopia. *J. Peasant Stud.*, **39**, 105–132, doi:10.1080/03066150.2011.652091.
- Lawrence, J., R. Bell, P. Blackett, S. Stephens, and S. Allan, 2018: National guidance for adapting to coastal hazards and sea-level rise: Anticipating change, when and how to change pathway. *Environ. Sci. Policy*, doi:10.1016/j.envsci.2018.01.012.
- 7. R. Bell, and A. Stroombergen, 2019: A hybrid process to address uncertainty and changing climate risk in coastal areas using Dynamic adaptive pathways planning, multi-criteria decision analysis & Real options analysis: A New Zealand application. *Sustain.*, 11, 1–18, doi:10.3390/su11020406.
- Layke, C., 2009: Measuring nature's benefits: a preliminary roadmap for improving ecosystem service indicators. *World Resour. Inst. Washingt.*,.
- 40 Lazo, J. K., A. Bostrom, R. Morss, J. Demuth, and H. Lazrus, *Communicating Hurricane Warnings:*41 Factors Affecting Protective Behavior. https://cdn1.sph.harvard.edu/wp-content/uploads/sites/1273/2014/02/Risk-Perception-Lazo-et-al.pdf (Accessed April 3, 2019).
- 43 Leach, G., 1992: The energy transition. *Energy Policy*, **20**, 116–123, doi:10.1016/0301-4215(92)90105-44 B. https://www-sciencedirect-com.ezp.sub.su.se/science/article/pii/030142159290105B (Accessed April 14, 2019).
- Ledec, George C.; Rapp, Kennan W.; Aiello, R. G., 2011: *Greening the wind: environmental and social considerations for wind power development*. World Bank., Washington, DC,

- http://documents.worldbank.org/curated/en/239851468089382658/Greening-the-wind-environmental-and-social-considerations-for-wind-power-development.
- Lee, C. M., and M. Lazarus, 2013: Bioenergy projects and sustainable development: which project types offer the greatest benefits? *Clim. Dev.*, **5**, 305–317, doi:10.1080/17565529.2013.812951. http://www.tandfonline.com/doi/abs/10.1080/17565529.2013.812951 (Accessed May 22, 2018).
- Lee, M., C. Armeni, J. de Cendra, S. Chaytor, S. Lock, M. Maslin, C. Redgwell, and Y. Rydin, 2013:
 Public participation and climate change infrastructure. *J. Environ. Law*, **25**, 33–62, doi:10.1093/jel/eqs027.
- 9 Lele, U., M. Klousia-Marquis, and S. Goswami, 2013: Good Governance for Food, Water and Energy Security. *Aquat. Procedia*, doi:10.1016/j.aqpro.2013.07.005.
- Lelieveld, J., C. Barlas, D. Giannadaki, and A. Pozzer, 2013: Model calculated global, regional and megacity premature mortality due to air pollution. *Atmos. Chem. Phys.*, **13**, 7023–7037, doi:10.5194/acp-13-7023-2013.
- Lemann, A. B., 2018: Stronger Than the Storm: Disaster Law in a Defiant Age. 78 La. L. Rev,. http://scholarship.law.marquette.edu/facpubhttp://scholarship.law.marquette.edu/facpub/687 (Accessed October 3, 2018).
- Lempert, R., 2013: Scenarios that illuminate vulnerabilities and robust responses. *Clim. Change*, **117**, 627–646, doi:10.1007/s10584-012-0574-6.
- Lempert, R. J., and M. E. Schlesinger, 2000: Robust strategies for abating climate change. *Clim. Change*, **45**, 387–401.
- Lenderink, G., and E. van Meijgaard, 2008: Increase in hourly precipitation extremes beyond expectations from temperature changes. *Nat. Geosci.*, **1**, 511–514, doi:10.1038/ngeo262. http://www.nature.com/articles/ngeo262 (Accessed April 14, 2019).
- Leonard, S., M. Parsons, K. Olawsky, and F. Kofod, 2013: The role of culture and traditional knowledge in climate change adaptation: Insights from East Kimberley, Australia. *Glob. Environ. Chang.*,
 23, 623–632, doi:10.1016/J.GLOENVCHA.2013.02.012. https://www.sciencedirect.com/science/article/abs/pii/S0959378013000423 (Accessed April 8, 2019).
- Leys, A. J., and J. K. Vanclay, 2011: Social learning: A knowledge and capacity building approach for adaptive co-management of contested landscapes. *Land use policy*, **28**, 574–584, doi:10.1016/j.landusepol.2010.11.006.
- Li, Z., and H. Fang, 2016a: Impacts of climate change on water erosion: A review. *Earth-Science Rev.*, 33

 163, 94–117, doi:10.1016/J.EARSCIREV.2016.10.004. https://www.sciencedirect.com/science/article/pii/S0012825216303555 (Accessed April 14, 2019).
- 36 —, and —, 2016b: Impacts of climate change on water erosion: A review. *Earth-Science Rev.*,
 37 163, 94–117, doi:10.1016/J.EARSCIREV.2016.10.004.
- Lilleør, H. B., and K. Van den Broeck, 2011: Economic drivers of migration and climate change in LDCs. *Glob. Environ. Chang.*, doi:10.1016/j.gloenvcha.2011.09.002.
- 40 Lin, B., and X. Li, 2011: The effect of carbon tax on per capita CO2 emissions. *Energy Policy*, **39**, 5137–5146, doi:10.1016/j.enpol.2011.05.050.
- Lin, Y.-P., D. Deng, W.-C. Lin, R. Lemmens, N. D. Crossman, K. Henle, and D. S. Schmeller, 2015:
 Uncertainty analysis of crowd-sourced and professionally collected field data used in species distribution models of Taiwanese moths. *Biol. Conserv.*, **181**, 102–110,
- 45 doi:10.1016/J.BIOCON.2014.11.012.
- https://www.sciencedirect.com/science/article/pii/S0006320714004376 (Accessed October 2, 2018).

- 1 Lindner, M., and Coauthors, 2010: Climate change impacts, adaptive capacity, and vulnerability of 2 For. European forest ecosystems. Ecol.Manage., 259, 698–709,
- 3 doi:10.1016/J.FORECO.2009.09.023.
- 4 https://www.sciencedirect.com/science/article/pii/S0378112709006604 (Accessed April 14, 5 2019).
- 6 Liniger, H., N. Harari, G. van Lynden, R. Fleiner, J. de Leeuw, Z. Bai, and W. Critchley, 2019: 7 Achieving land degradation neutrality: The role of SLM knowledge in evidence-based decision-8 making. *Environ. Sci. Policy*, doi:10.1016/j.envsci.2019.01.001.
- 9 Linnerooth-bayer, J., S. Surminski, L. M. Bouwer, I. Noy, and R. Mechler, 2018: Insurance as a 10 Response to Loss and Damage? Loss and Damage from Climate Change: Concepts. Methods and 11 Policy Options, R. Mechler, L.M. Bouwer, T. Schinko, S. Surminski, and J. Linnerooth-bayer, 12 Eds., Springer.
- 13 —, and ——, 2019: Insurance as a Response to Loss and Damage? Loss and 14 Damage from Climate Change: Concepts, Methods and Policy Options, Springer International 15 Publishing, Berlin.
- 16 Linnerooth-Bayer, J., and S. Hochrainer-Stigler, 2015: Financial instruments for disaster risk 17 management and climate change adaptation. Clim. Change, 133, 85–100, doi:10.1007/s10584-013-1035-6. 18
- 19 Lipper, L., and Coauthors, 2014a: Climate-smart agriculture for food security. Nat. Clim. Chang., 4. 20 1068-1072, doi:10.1038/nclimate2437.
- 21 Lipper, L., and Coauthors, 2014b: Climate-smart agriculture for food security. Nat. Clim. Chang., 22 doi:10.1038/nclimate2437.
- 23 Lipper, L., and Coauthors, 2014c: Climate-smart agriculture for food security. Nat. Clim. Chang., 4, 1068-1072, doi:10.1038/nclimate2437, http://www.nature.com/articles/nclimate2437 (Accessed 24 25 May 18, 2018).
- 26 Little, P. D., H. Mahmoud, and D. L. Coppock, 2001: When deserts flood: Risk management and 27 climatic processes among East African pastoralists. Clim. Res., doi:10.3354/cr019149.
- 28 Liu, J., and Coauthors, 2017: Challenges in operationalizing the water–energy–food nexus. Hydrol. Sci. 29 *J.*, **62**, 1714–1720, doi:10.1080/02626667.2017.1353695.
- 30 Liu, P., and N. Ravenscroft, 2017: Collective action in implementing top-down land policy: The case 31 of Chengdu, China. Land use policy, 65, 45–52, doi:10.1016/J.LANDUSEPOL.2017.03.031. https://www.sciencedirect.com/science/article/pii/S0264837716309140 (Accessed May 23, 32

33 2018).

- 34 Loaiza, T., U. Nehren, and G. Gerold, 2015: REDD+ and incentives: An analysis of income generation 35 in forest-dependent communities of the Yasuní Biosphere Reserve, Ecuador, Appl. Geogr., 62. 36 225-236. doi:10.1016/J.APGEOG.2015.04.020.
- 37 https://www.sciencedirect.com/science/article/abs/pii/S0143622815001034 (Accessed October 38 15, 2018).
- 39 -, M. O. Borja, U. Nehren, and G. Gerold, 2017: Analysis of land management and legal 40 arrangements in the Ecuadorian Northeastern Amazon as preconditions for REDD+ 41 implementation. For. Policy Econ., 83, 19–28, doi:10.1016/J.FORPOL.2017.05.005. https://www.sciencedirect.com/science/article/pii/S1389934116303938 (Accessed October 15, 42

43 2018).

- 44 Loarie, S. R., P. B. Duffy, H. Hamilton, G. P. Asner, C. B. Field, and D. D. Ackerly, 2009: The velocity 45 of climate change. Nature, doi:10.1038/nature08649.
- 46 Lobell, D. B., U. L. C. Baldos, and T. W. Hertel, 2013: Climate adaptation as mitigation: The case of agricultural investments. *Environ. Res. Lett.*, **8**, doi:10.1088/1748-9326/8/1/015012. 47
- 48 Locatelli, B., P. Imbach, and S. Wunder, 2014: Synergies and trade-offs between ecosystem services in

- 1 Costa Rica. Environ. Conserv., 41, 27–36.
- 2 —, G. Fedele, V. Fayolle, and A. Baglee, 2016: Synergies between adaptation and mitigation in climate change finance. *Int. J. Clim. Chang. Strateg. Manag.*, **8**, 112–128, doi:10.1108/IJCCSM-07-2014-0088.
- Lontzek, T. S., Y. Cai, K. L. Judd, and T. M. Lenton, 2015: Stochastic integrated assessment of climate tipping points indicates the need for strict climate policy. *Nat. Clim. Chang.*, doi:10.1038/nclimate2570.
- Loos, J., A. I. Horcea-Milcu, P. Kirkland, T. Hartel, M. Osváth-Ferencz, and J. Fischer, 2015: Challenges for biodiversity monitoring using citizen science in transitioning social–ecological systems. *J. Nat. Conserv.*, **26**, 45–48, doi:10.1016/j.jnc.2015.05.001.
- López-i-Gelats, F., E. D. G. Fraser, J. F. Morton, and M. G. Rivera-Ferre, 2016: What drives the vulnerability of pastoralists to global environmental change? A qualitative meta-analysis. *Glob. Environ. Chang.*, **39**, 258–274, doi:10.1016/J.GLOENVCHA.2016.05.011. https://www.sciencedirect.com/science/article/pii/S095937801630070X (Accessed May 22, 2018).
- Lotze-Campen, H., and A. Popp, 2012: Agricultural Adaptation Options: Production Technology,
 Insurance, Trade. *Climate Change, Justice and Sustainability*, Springer Netherlands, Dordrecht,
 171–178 http://www.springerlink.com/index/10.1007/978-94-007-4540-7_16 (Accessed May 16,
 2018).
- Louhaichi, M., and A. Tastad, 2010: The Syrian Steppe: Past Trends, Current Status, and Future Priorities. *Rangelands*, **32**, 2–7, doi:10.2307/40588043. https://www.jstor.org/stable/40588043 (Accessed April 8, 2019).
- Lubis, R. F., R. Delinom, S. Martosuparno, and H. Bakti, 2018: Water-Food Nexus in Citarum Watershed, Indonesia. *IOP Conference Series: Earth and Environmental Science*.
- Luderer, G., R. C. Pietzcker, C. Bertram, E. Kriegler, M. Meinshausen, and O. Edenhofer, 2013: Economic mitigation challenges: how further delay closes the door for achieving climate targets. doi:10.1088/1748-9326/8/3/034033.
- Lundmark, T., and Coauthors, 2014: Potential Roles of Swedish Forestry in the Context of Climate Change Mitigation. *Forests*, **5**, 557–578, doi:10.3390/f5040557. http://www.mdpi.com/1999-4907/5/4/557 (Accessed April 5, 2019).
- Lunt, T., A. W. Jones, W. S. Mulhern, D. P. M. Lezaks, and M. M. Jahn, 2016: Vulnerabilities to agricultural production shocks: An extreme, plausible scenario for assessment of risk for the insurance sector. *Clim. Risk Manag.*, **13**, 1–9, doi:10.1016/j.crm.2016.05.001.
- Lybbert, T. J., and D. A. Sumner, 2012: Agricultural technologies for climate change in developing countries: Policy options for innovation and technology diffusion. *Food Policy*, **37**, 114–123, doi:10.1016/j.foodpol.2011.11.001. http://www.aatf-africa.org/userfiles/WEMA-brief.pdf (Accessed October 15, 2018).
- Lynch, A. J., and Coauthors, 2016: The social, economic, and environmental importance of inland fish and fisheries. *Environ. Rev.*, **24**, 115–121.
- 40 MacGregor, S., 2010: 'Gender and climate change': from impacts to discourses. *J. Indian Ocean Reg.*, 41 **6**, 223–238, doi:10.1080/19480881.2010.536669. http://www.tandfonline.com/doi/abs/10.1080/19480881.2010.536669 (Accessed April 2, 2019).
- 43 Macintosh, A. K., 2012: LULUCF in the post-2012 regime: fixing the problems of the past? *Clim.*44 *Policy*, **12**, 341–355, doi:10.1080/14693062.2011.605711.
 45 http://www.tandfonline.com/doi/abs/10.1080/14693062.2011.605711 (Accessed May 22, 2018).
- 46 Magnan, A., 2014: Avoiding maladaptation to climate change: towards guiding principles.

S.A.P.I.E.N.S..

47

- Magnan, A. K., and Coauthors, 2016: Addressing the risk of maladaptation to climate change. *Wiley Interdiscip. Rev. Clim. Chang.*, **7**, 646–665, doi:10.1002/wcc.409.
- Mahul, O., and F. Ghesquiere, 2010: Financial protection of the state against natural disasters: a primer. doi:10.1596/1813-9450-5429.
- Maikhuri, R. K., R. L. Senwal, K. S. Rao, and K. G. Saxena, 1997: Rehabilitation of degraded community lands for sustainable development in Himalaya: A case study in Garhwal Himalaya, India. *Int. J. Sustain. Dev. World Ecol.*, **4**, 192–203, doi:10.1080/13504509709469954. https://www.tandfonline.com/doi/full/10.1080/13504509709469954 (Accessed April 7, 2019).
- 9 Majumder, M., 2015: *Impact of Urbanization on Water Shortage in Face of Climatic Aberrations*.
 10 Springer Singapore, Singapore, http://link.springer.com/10.1007/978-981-4560-73-3.
- Makkonen, M., S. Huttunen, E. Primmer, A. Repo, and M. Hildén, 2015: Policy coherence in climate change mitigation: An ecosystem service approach to forests as carbon sinks and bioenergy sources. *For. Policy Econ.*, **50**, 153–162, doi:10.1016/j.forpol.2014.09.003. http://dx.doi.org/10.1016/j.forpol.2014.09.003 (Accessed April 12, 2019).
- Maldonado, J. K., C. Shearer, R. Bronen, K. Peterson, and H. Lazrus, 2014: The impact of climate change on tribal communities in the US: Displacement, relocation, and human rights. *Climate Change and Indigenous Peoples in the United States: Impacts, Experiences and Actions*.
- Mallampalli, V. R., and Coauthors, 2016: Methods for translating narrative scenarios into quantitative assessments of land use change. *Environ. Model. Softw.*, **82**, 7–20, doi:10.1016/J.ENVSOFT.2016.04.011.
- http://www.sciencedirect.com/science/article/pii/S1364815216301037 (Accessed December 12, 2017).
- Malogdos, F. K., and E. Yujuico, 2015a: Reconciling formal and informal decision-making on ecotourist infrastructure in Sagada, Philippines. *J. Sustain. Tour.*, doi:10.1080/09669582.2015.1049608.
- 26 —, and —, 2015b: Reconciling formal and informal decision-making on ecotourist infrastructure
 27 in Sagada, Philippines. *J. Sustain. Tour.*, 23, 1482–1503, doi:10.1080/09669582.2015.1049608.
 28 http://www.tandfonline.com/doi/full/10.1080/09669582.2015.1049608 (Accessed December 22, 2017).
- von Maltitz, G. P., G. Henley, M. Ogg, P. C. Samboko, A. Gasparatos, M. Read, F. Engelbrecht, and A. Ahmed, 2018: Institutional arrangements of outgrower sugarcane production in Southern Africa. *Dev. South. Afr.*, 1–23, doi:10.1080/0376835X.2018.1527215. https://www.tandfonline.com/doi/full/10.1080/0376835X.2018.1527215 (Accessed April 13, 2019).
- Maltsoglou, I., and Coauthors, 2014: Combining bioenergy and food security: An approach and rapid appraisal to guide bioenergy policy formulation. *Biomass and Bioenergy*, doi:10.1016/j.biombioe.2015.02.007.
- Manning, P., G. Taylor, and M. E. Hanley, 2015: Bioenergy, Food Production and Biodiversity An Unlikely Alliance? *GCB Bioenergy*, **7**, 570–576, doi:10.1111/gcbb.12173. http://doi.wiley.com/10.1111/gcbb.12173 (Accessed May 24, 2018).
- Mantel, S. K., D. A. Hughes, and N. W. J. Muller, 2010: Ecological impacts of small dams on South African rivers Part 1: drivers of change-water quantity and quality. *Water Sa*, **36**, 351–360.
- 43 Mapfumo, P., F. Mtambanengwe, and R. Chikowo, 2016: Building on indigenous knowledge to strengthen the capacity of smallholder farming communities to adapt to climate change and variability in southern Africa. *Clim. Dev.*, **8**, 72–82, doi:10.1080/17565529.2014.998604. http://www.tandfonline.com/doi/full/10.1080/17565529.2014.998604 (Accessed April 23, 2019).
- 47 ——, and Coauthors, 2017: Pathways to transformational change in the face of climate impacts: an analytical framework. *Clim. Dev.*, **9**, doi:10.1080/17565529.2015.1040365.

- 1 Maraseni, T. N., and T. Cadman, 2015: A comparative analysis of global stakeholders' perceptions of
- 2 the governance quality of the clean development mechanism (CDM) and reducing emissions from
- deforestation and forest degradation (REDD+). *Int. J. Environ. Stud.*, **72**, 288–304, doi:10.1080/00207233.2014.993569.
- 5 http://www.tandfonline.com/doi/full/10.1080/00207233.2014.993569 (Accessed May 22, 2018).
- 6 Marcacci, S., 2018: India Coal Power Is About To Crash: 65% Of Existing Coal Costs More Than New 7 Wind And Solar. *FORBES ENERGY INNOVATION*
- https://www.forbes.com/sites/energyinnovation/2018/01/30/india-coal-power-is-about-to-crash-65-of-existing-coal-costs-more-than-new-wind-and-solar/#5c53d9344c0f.
- Marchand, P., and Coauthors, 2016: Reserves and trade jointly determine exposure to food supply shocks. *Environ. Res. Lett.*, doi:10.1088/1748-9326/11/9/095009.
- Marjanac, S., L. Patton, and J. Thornton, 2017: Acts of god, human infuence and litigation. *Nat. Geosci.*, **10**, 616–619, doi:10.1038/ngeo3019.
- Markusson, N., D. McLaren, and D. Tyfield, 2018a: Towards a cultural political economy of mitigation deterrence by negative emissions technologies (NETs). *Glob. Sustain.*, **1**, e10, doi:10.1017/sus.2018.10.
- https://www.cambridge.org/core/product/identifier/S2059479818000108/type/journal_article (Accessed March 30, 2019).
- 19 —, —, and —, 2018b: Towards a cultural political economy of mitigation deterrence by negative emissions technologies (NETs). *Glob. Sustain.*, **1**, e10, doi:10.1017/sus.2018.10.
- Marshall, N. ., S. . Park, W. N. Adger, K. Brown, and S. . Howden, 2012: Transformational capacity and the influence of place and identity. *Environ. Res. Lett.*, **7**.
- 23 Martin, D. R., and K. L. Pope, 2011: Luring anglers to enhance fisheries. *J. Environ. Manage.*, **92**, 1409–1413, doi:10.1016/j.jenvman.2010.10.002.
- St. Martin, K., 2009: Toward a Cartography of the Commons: Constituting the Political and Economic
 Possibilities of Place. *Prof. Geogr.*, 61, 493–507, doi:10.1080/00330120903143482.
 http://www.tandfonline.com/doi/abs/10.1080/00330120903143482 (Accessed April 9, 2019).
- Martin Persson, U., 2015: The Impact of Biofuel Demand on Agricultural Commodity Prices: A Systematic Review. *Advances in Bioenergy: The Sustainability Challenge*.
- Martinez, G., E. Williams, and S. Yu, 2015: The Economics of Health Damage and Adaptation to Climate Change in Europe: A Review of the Conventional and Grey Literature. *Climate*, **3**, 522–541, doi:10.3390/cli3030522. http://www.mdpi.com/2225-1154/3/3/522/.
- Martins, M., P. M. Costa, J. Raimundo, C. Vale, A. M. Ferreira, and M. H. Costa, 2012: Impact of remobilized contaminants in Mytilus edulis during dredging operations in a harbour area: bioaccumulation and biomarker responses. *Ecotoxicol. Environ. Saf.*, **85**, 96–103.
- Masera, O. R., R. Bailis, R. Drigo, A. Ghilardi, and I. Ruiz-Mercado, 2015: Environmental Burden of Traditional Bioenergy Use. *Annu. Rev. Environ. Resour.*, **40**, 121–150, doi:10.1146/annurev-environ-102014-021318. http://www.annualreviews.org/doi/10.1146/annurev-environ-102014-021318 (Accessed November 16, 2018).
- Mathy, S., and O. Blanchard, 2016: Proposal for a poverty-adaptation-mitigation window within the Green Climate Fund. *Clim. Policy*, **16**, 752–767, doi:10.1080/14693062.2015.1050348.
- 42 Matthies, B. D., T. Kalliokoski, T. Ekholm, H. F. Hoen, and L. T. Valsta, 2015: Risk, reward, and payments for ecosystem services: A portfolio approach to ecosystem services and forestland investment. *Ecosyst. Serv.*, doi:10.1016/j.ecoser.2015.08.006.
- 45 Maxwell, D., and K. Wiebe, 1999: Land tenure and food security: Exploring dynamic linkages. *Dev. Change*, **30**, 825–849, doi:10.1111/1467-7660.00139.
- 47 Maynard, T., 2015: Food system shock: The insurance impacts of acute disruption to global food

- 1 supply.
- Mayor, B., E. López-Gunn, F. I. Villarroya, and E. Montero, 2015: Application of a water–energy–food nexus framework for the Duero river basin in Spain. *Water Int.*, doi:10.1080/02508060.2015.1071512.
- Maystadt, J. F., and O. Ecker, 2014: Extreme weather and civil war: Does drought fuel conflict in Somalia through livestock price shocks? *Am. J. Agric. Econ.*, doi:10.1093/ajae/aau010.
- McCall, M. K., and C. E. Dunn, 2012: Geo-information tools for participatory spatial planning: Fulfilling the criteria for 'good' governance? *Geoforum*, **43**, 81–94, doi:10.1016/j.geoforum.2011.07.007.
- http://linkinghub.elsevier.com/retrieve/pii/S0016718511001369 (Accessed November 3, 2018).
- McCarter, J., M. C. Gavin, S. Baereleo, and M. Love, 2014: The challenges of maintaining indigenous ecological knowledge. *Ecol. Soc.*, **19**, art39, doi:10.5751/ES-06741-190339. http://www.ecologyandsociety.org/vol19/iss3/art39/(Accessed April 15, 2019).
- McClean, C., R. Whiteley, and N. M. Hayes, 2010: ISO 31000 The New, Streamlined Risk Management Standard. 1-4 pp.
- McClelland, S. C., C. Arndt, D. R. Gordon, and G. Thoma, 2018: Type and number of environmental impact categories used in livestock life cycle assessment: A systematic review. *Livest. Sci.*, **209**, 39–45, doi:https://doi.org/10.1016/j.livsci.2018.01.008.
- McCollum, D. L., and Coauthors, 2018: Connecting the sustainable development goals by their energy inter-linkages. *Environ. Res. Lett.*, **13**, 033006, doi:10.1088/1748-9326/aaafe3. http://stacks.iop.org/1748-
- 22 9326/13/i=3/a=033006?key=crossref.403628ea12e248e0377412ee8730f0cc (Accessed November 16, 2018).
- Mcdermott, C. L., L. C. Irland, and P. Pacheco, 2015: Forest certification and legality initiatives in the Brazilian Amazon: Lessons for effective and equitable forest governance. *For. Policy Econ.*, **50**, 134–142, doi:10.1016/j.forpol.2014.05.011. http://dx.doi.org/10.1016/j.forpol.2014.05.011 (Accessed April 8, 2019).
- McDowell, N. G., and C. D. Allen, 2015a: Darcy's law predicts widespread forest mortality under climate warming. *Nat. Clim. Chang.*, **5**, 669–672, doi:10.1038/nclimate2641. http://www.nature.com/doifinder/10.1038/nclimate2641 (Accessed November 30, 2017).
- 31 —, and —, 2015b: Darcy's law predicts widespread forest mortality under climate warming. *Nat. Clim. Chang.*, **5**, 669–672, doi:10.1038/nclimate2641.
- McGrath, D. G., F. de Castro, C. Futemma, B. D. de Amaral, and J. Calabria, 1993: Fisheries and the evolution of resource management on the lower Amazon floodplain. *Hum. Ecol.*, **21**, 167–195, doi:10.1007/BF00889358. http://link.springer.com/10.1007/BF00889358 (Accessed November 4, 2018).
- Mcintosh, C., A. Sarris, and F. Papadopoulos, 2013: Productivity, credit, risk, and the demand for weather index insurance in smallholder agriculture in Ethiopia. *Agric. Econ. (United Kingdom)*, **44**, 399–417, doi:10.1111/agec.12024.
- McKinley, D. C., and Coauthors, 2017: Citizen science can improve conservation science, natural resource management, and environmental protection. *Biol. Conserv.*, **208**, 15–28, doi:10.1016/j.biocon.2016.05.015.
- 43 McKinnon, A., 2010: Green logistics: the carbon agenda. *Electron. Sci. J. Logist.*, **6**.
- McLeman, R. A., 2013: Climate and Human Migration. Clim. Hum. Migr. Past Exp. Futur. Challenges,
 doi:10.1017/CBO9781139136938.
- McMichael, A. J., R. E. Woodruff, and S. Hales, 2006: Climate change and human health: present and future risks. *Lancet*, doi:10.1016/S0140-6736(06)68079-3.

- McNicol, I. M., C. M. Ryan, and E. T. A. Mitchard, 2018a: Carbon losses from deforestation and
- widespread degradation offset by extensive growth in African woodlands. *Nat. Commun.*, **9**, 3045,
- doi:10.1038/s41467-018-05386-z. http://www.nature.com/articles/s41467-018-05386-z
- 4 (Accessed April 14, 2019).
- 5 —, —, and —, 2018b: Carbon losses from deforestation and widespread degradation offset by extensive growth in African woodlands. *Nat. Commun.*, **9**, 3045, doi:10.1038/s41467-018-05386-
- 7 z.
- McSweeney, K., and O. T. Coomes, 2011: Climate-related disaster opens a window of opportunity for rural poor in northeastern Honduras. *Proc. Natl. Acad. Sci.*, **108**, 5203–5208,
- 10 doi:10.1073/pnas.1014123108.
- Measham, T. G., B. L. Preston, T. F. Smith, C. Brooke, R. Gorddard, G. Withycombe, and C. Morrison,
- 12 2011: Adapting to climate change through local municipal planning: Barriers and challenges.
- 13 *Mitig. Adapt. Strateg. Glob. Chang.*, doi:10.1007/s11027-011-9301-2.
- Mechler, R., L. M. Bouwer, J. Linnerooth-Bayer, S. Hochrainer-Stigler, J. C. J. H. Aerts, S. Surminski,
- and K. Williges, 2014: Managing unnatural disaster risk from climate extremes. *Nat. Clim. Chang.*
- 16 2014 44,..
- Mehta, L., G. J. Veldwisch, and J. Franco, 2012: Introduction to the Special Issue: Water grabbing?
- Focus on the (re)appropriation of finite water resources. Water Altern., 5, 193–207. www.water-
- alternatives.org (Accessed April 13, 2019).
- 20 Meijer, S. S., D. Catacutan, O. C. Ajayi, G. W. Sileshi, and M. Nieuwenhuis, 2015: The role of
- 21 knowledge, attitudes and perceptions in the uptake of agricultural and agroforestry innovations
- 22 among smallholder farmers in sub-Saharan Africa. Int. J. Agric. Sustain.
- 23 doi:10.1080/14735903.2014.912493.
- van Meijl, H., and Coauthors, 2018a: Comparing impacts of climate change and mitigation on global
- agriculture by 2050. Environ. Res. Lett., 13, 064021, doi:10.1088/1748-9326/aabdc4.
- 26 http://stacks.iop.org/1748-
- 27 9326/13/i=6/a=064021?key=crossref.42a4eb1897f2ed545f2b0dc439d03e64 (Accessed April 12,
- 28 2019).
- 29 —, and Coauthors, 2018b: Comparing impacts of climate change and mitigation on global agriculture
- 30 by 2050. Environ. Res. Lett., 13, 064021, doi:10.1088/1748-9326/aabdc4.
- 31 Meinzen-dick, R., A. Quisumbing, J. Behrman, P. Biermayr-Jenzano, V. Wilde, M. Noordeloos, C.
- Ragasa, and N. Beintema, 2010: Engendering Agricultural Research. IFPRI Disscussion Pap. 973,
- 33 72.
- Mekonnen, M. M., and A. Y. Hoekstra, 2016: Sustainability: Four billion people facing severe water
- 35 scarcity. *Sci. Adv.*, doi:10.1126/sciadv.1500323.
- Meli, P., K. D. Holl, J. M. R. Benayas, H. P. Jones, P. C. Jones, D. Montoya, and D. M. Mateos, 2017:
- A global review of past land use, climate, and active vs. passive restoration effects on forest
- 38 recovery. *PLoS One*, **12**, e0171368.
- 39 Mello, D., and M. Schmink, 2017a: Amazon entrepreneurs: Women's economic empowerment and the
- potential for more sustainable land use practices. Womens. Stud. Int. Forum, 65, 28–36,
- 41 doi:10.1016/J.WSIF.2016.11.008.
- https://www.sciencedirect.com/science/article/abs/pii/S027753951530176X (Accessed April 2,
- 43 2019).
- 44 —, and —, 2017b: Amazon entrepreneurs: Women's economic empowerment and the potential
- 45 for more sustainable land use practices. Womens. Stud. Int. Forum, 65, 28–36,
- 46 doi:10.1016/J.WSIF.2016.11.008.
- 47 Mello, F. F. C., and Coauthors, 2014: Payback time for soil carbon and sugar-cane ethanol. Nat. Clim.
- 48 *Chang.*, doi:10.1038/nclimate2239.

- Melvin, A. M., and Coauthors, 2017: Climate change damages to Alaska public infrastructure and the economics of proactive adaptation. *Proc. Natl. Acad. Sci.*, doi:10.1073/pnas.1611056113.
- Menz, M. H. M., K. W. Dixon, and R. J. Hobbs, 2013: Hurdles and opportunities for landscape-scale restoration. *Science* (80-.)., **339**, 526–527.
- Mersha, A. A., and F. Van Laerhoven, 2016: A gender approach to understanding the differentiated impact of barriers to adaptation: responses to climate change in rural Ethiopia. *Reg. Environ. Chang.*, **16**, 1701–1713, doi:10.1007/s10113-015-0921-z.
- Messerli, P., M. Giger, M. B. Dwyer, T. Breu, and S. Eckert, 2014a: The geography of large-scale land acquisitions: Analysing socio-ecological patterns of target contexts in the global South. *Appl. Geogr.*, 53, 449–459, doi:10.1016/J.APGEOG.2014.07.005. https://www.sciencedirect.com/science/article/pii/S0143622814001611 (Accessed April 9,

12 2019).

- Metternicht, G., 2018: Contributions of Land Use Planning to Sustainable Land Use and Management.

 Springer, Cham, 35–51 http://link.springer.com/10.1007/978-3-319-71861-3_4 (Accessed October 31, 2018).
- Metz, B., J. K. Turkson, and Intergovernmental Panel on Climate Change. Working Group III., 2000: *Methodological and technological issues in technology transfer.* Published for the Intergovernmental Panel on Climate Change [by] Cambridge University Press, 466 pp.
- Meyer, M. A., and J. A. Priess, 2014: Indicators of bioenergy-related certification schemes An analysis of the quality and comprehensiveness for assessing local/regional environmental impacts. *Biomass and Bioenergy*, **65**, 151–169, doi:10.1016/J.BIOMBIOE.2014.03.041. https://www-sciencedirect-com.ezp.sub.su.se/science/article/pii/S0961953414001706 (Accessed May 23, 2018).
- Meyfroidt, P., E. F. Lambin, K. H. Erb, and T. W. Hertel, 2013: Globalization of land use: Distant drivers of land change and geographic displacement of land use. *Curr. Opin. Environ. Sustain.*, doi:10.1016/j.cosust.2013.04.003.
- Michaelowa, K., and A. Michaelowa, 2017: Transnational Climate Governance Initiatives: Designed for Effective Climate Change Mitigation? *Int. Interact.*, **43**, 129–155, doi:10.1080/03050629.2017.1256110.
- 33 https://www.tandfonline.com/doi/full/10.1080/03050629.2017.1256110 (Accessed December 12, 2017).
- Michel-Kerjan, E., 2011: Catastrophe Financing for Governments: Learning from the 2009-2012
 MultiCat Program in Mexico.
- Middleton, N., U. Kang, N. Middleton, and U. Kang, 2017: Sand and Dust Storms: Impact Mitigation.
 Sustainability, 9, 1053, doi:10.3390/su9061053.
- Milder, J. C., and Coauthors, 2015: An agenda for assessing and improving conservation impacts of sustainability standards in tropical agriculture. *Conserv. Biol.*, **29**, 309–320, doi:10.1111/cobi.12411. http://doi.wiley.com/10.1111/cobi.12411 (Accessed April 3, 2019).
- Milkoreit, M., M. L. Moore, M. Schoon, and C. L. Meek, 2015: Resilience scientists as change-makers-Growing the middle ground between science and advocacy? *Environ. Sci. Policy*, doi:10.1016/j.envsci.2014.08.003.
- Millar, C. I., N. L. Stephenson, and S. L. Stephens, 2007: Climate change and forests of the future: managing in the face of uncertainty. *Ecol. Appl.*, **17**, 2145–2151.
- Miller, L., R. Carriveau, and S. Harper, 2018: Innovative financing for renewable energy project development recent case studies in North America. *Int. J. Environ. Stud.*, **75**, 121–134,

- 1 doi:10.1080/00207233.2017.1403758.
- 2 https://www.tandfonline.com/doi/full/10.1080/00207233.2017.1403758.
- 3 Millo, G., 2016: The Income Elasticity of Nonlife Insurance: A Reassessment. J. Risk Insur., 83, 335– 4 362, doi:10.1111/jori.12051. http://doi.wiley.com/10.1111/jori.12051 (Accessed April 3, 2019).
- Milton, S. J., W. R. J. Dean, and D. M. Richardson, 2003: Economic incentives for restoring natural 5 6 capital in southern African rangelands. Front. Ecol. Environ., 1, 247–254.
- 7 Mimura, N., R. S. Pulwarty, D. M. Duc, I. Elshinnawy, M. H. Redsteer, H. O. Huang, J. N. Nkem, and R. a. S. Rodriguez, 2014: 15. Adaptation Planning and Implementation. Assess. Rep. 5- Clim. 8 9 Chang. 2014 Impacts, Adapt. Vulnerability. Part A Glob. Sect. Asp., 869–898.
- 10 doi:10.1029/2003JD004173.Aires.
- Minang, P. A., and Coauthors, 2014: REDD+ Readiness progress across countries: time for 11 doi:10.1080/14693062.2014.905822. 12 reconsideration. Clim. Policy, 14, 685–708,
- http://www.tandfonline.com/doi/abs/10.1080/14693062.2014.905822 (Accessed October 15, 13 14 2018).
- Mini, C., T. S. Hogue, and S. Pincetl, 2015: The effectiveness of water conservation measures on 15 summer residential water use in Los Angeles, California. Resour. Conserv. Recycl., 16 17 doi:10.1016/j.resconrec.2014.10.005.
- Ministry of Environment and Forests and Ministry, and N. D. Tribal Affairs, Government of India, 18 19 2010: Manthan: Report of the National Committee on Forest Rights Act.
- 20 Mistry, J., and A. Berardi, 2016: Bridging indigenous and scientific knowledge. Science (80-.). 21 doi:10.1126/science.aaf1160.
- 22 Mitchell, D., 2010: Land Tenure and Disaster Risk Management. L. Tenure J., 1, 121–141. 23 http://www.fao.org/nr/tenure/land-tenure-journal/index.php/LTJ/article/viewArticle/11/40 24 (Accessed November 3, 2018).
- 25 Mitchell, D., S. Enemark, and P. van der Molen, 2015: Climate resilient urban development: Why governance 26 responsible land is important. Land use policy. 48. 190-198. 27 doi:10.1016/J.LANDUSEPOL.2015.05.026.
- 28 https://www.sciencedirect.com/science/article/abs/pii/S0264837715001660 (Accessed 29 November 3, 2018).
- 30 Miteva, D. A., C. J. Loucks, and S. K. Pattanayak, 2015: Social and Environmental Impacts of Forest 31 Certification Indonesia. e0129675, Management in PLoS10. 32 doi:10.1371/journal.pone.0129675. https://dx.plos.org/10.1371/journal.pone.0129675 (Accessed 33 April 8, 2019).
- 34 Mobarak, A. M., and M. R. Rosenzweig, 2013: Informal risk sharing, index insurance, and risk taking 35 in developing countries. American Economic Review, Vol. 103 of, 375–380.
- Mochizuki, J., S. Vitoontus, B. Wickramarachchi, S. Hochrainer-Stigler, K. Williges, R. Mechler, and 36 37 R. Sovann, 2015: Operationalizing iterative risk management under limited information: Fiscal 38 and economic risks due to natural disasters in Cambodia. Int. J. Disaster Risk Sci., 6, 321-334, 39 doi:10.1007/s13753-015-0069-y.
- Mohapatra, S., 2013: Displacement due to Climate Change and International Law. Int. J. Manag. Soc. 40 41 Sci. Res...
- 42 Mohmmed, A., and Coauthors, 2018: Assessing drought vulnerability and adaptation among farmers in 43 Gadaref region, Eastern Sudan. Land **70**, 402–413, use policy, 44 doi:10.1016/j.landusepol.2017.11.027.
- 45 http://linkinghub.elsevier.com/retrieve/pii/S0264837717305355 (Accessed May 16, 2018).
- 46 Mohr, A., T. Beuchelt, R. € El Schneider, and D. Virchow, 2016: Food security criteria for voluntary 47 biomass sustainability standards and certifications. Biomass and Bioenergy, 89, 133–145, 48 doi:10.1016/j.biombioe.2016.02.019. http://dx.doi.org/10.1016/j.biombioe.2016.02.019

Subject to Copy-editing Do Not Cite, Quote or Distribute

- 1 (Accessed April 13, 2019).
- van der Molen, P., and D. Mitchell, 2016: Climate change, land use and land surveyors. Surv. Rev., 48,
 148–155,
 doi:10.1179/1752270615Y.0000000029.
- 4 https://www.tandfonline.com/doi/full/10.1179/1752270615Y.0000000029 (Accessed May 22, 2018).
- Mollenkamp, S., and B. Kasten, 2009: Institutional Adaptation to Climate Change: The Current Status and Future Strategies in the Elbe Basin, Germany. *Climate change adaptation in the water sector*, 227–249.
- Monchuk, V., 2014: Reducing Poverty and Investing in People The New Role of Safety Nets in Africa
 Human Development. World Bank,.
 https://openknowledge.worldbank.org/bitstream/handle/10986/16256/9781464800948.pdf
 (Accessed May 26, 2018).
- Monkelbaan, J., 2019: Governance for the Sustainable Development Goals: exploring an integrative framework of theories, tools, and competencies. 1st ed. Springer Singapore, XXI, 214 pp.
- Montaña, E., H. P. Diaz, and M. Hurlbert, 2016: Development, local livelihoods, and vulnerabilities to global environmental change in the South American Dry Andes. *Reg. Environ. Chang.*, doi:10.1007/s10113-015-0888-9.
- Montanarella, L., 2015: The Importance of Land Restoration for Achieving a Land Degradation-Neutral World. *Land Restoration: Reclaiming Landscapes for a Sustainable Future*, 249–258.
- Monterrosso, I., P. Cronkleton, D. Pinedo, and A. Larson, 2017: *Reclaiming collective rights: land and forest tenure reforms in Peru (1960-2016)*. Center for International Forestry Research (CIFOR), http://www.cifor.org/library/6426/reclaiming-collective-rights-land-and-forest-tenure-reforms-in-peru-1960-2016/ (Accessed April 9, 2019).
- Moore, C. T., E. V. Lonsdorf, M. G. Knutson, H. P. Laskowski, and S. K. Lor, 2011: Adaptive management in the U.S. National Wildlife Refuge System: Science-management partnerships for conservation delivery. *J. Environ. Manage.*, **92**, 1395–1402, doi:10.1016/j.jenvman.2010.10.065.
- Moore, F. C., and D. B. Diaz, 2015: Temperature impacts on economic growth warrant stringent mitigation policy. **5**, 127–132, doi:10.1038/NCLIMATE2481.
- Moosa, C. S., and N. Tuana, 2014: Mapping a Research Agenda Concerning Gender and Climate Change: A Review of the Literature. *Hypatia*, **29**, 677–694, doi:10.1111/hypa.12085. http://doi.wiley.com/10.1111/hypa.12085 (Accessed April 2, 2019).
- Moran, D., 2011: Marginal Abatement Cost Curves for UK Agricultural Greenhouse Gas Emissions. *J. Agric. Econ.*, **62**, 93–118.
- Morita, K., and K. Matsumoto, 2018: Synergies among climate change and biodiversity conservation measures and policies in the forest sector: A case study of Southeast Asian countries. *For. Policy Econ.*, **87**, 59–69, doi:https://doi.org/10.1016/j.forpol.2017.10.013. http://www.sciencedirect.com/science/article/pii/S1389934117302009.
- Moroni, S., 2018: Property as a human right and property as a special title. Rediscussing private ownership of land. *Land use policy*, **70**, 273–280, doi:10.1016/J.LANDUSEPOL.2017.10.037. https://www.sciencedirect.com/science/article/pii/S0264837717303368?via%3Dihub (Accessed May 23, 2018).
- Morton, J., 2017: Climate change and African agriculture: unlocking the potential of research and advisory services. *Making Climate Compatible Development Happen*, F. Nunan, Ed., Routledge, 87–113 http://gala.gre.ac.uk/16696/ (Accessed November 2, 2018).
- Morton, J. F., 2007: The impact of climate change on smallholder and subsistence agriculture. *Proc. Natl. Acad. Sci. U. S. A.*, 104, 19680–19685, doi:10.1073/pnas.0701855104.
 http://www.ncbi.nlm.nih.gov/pubmed/18077400 (Accessed May 22, 2018).

- Mostert, E., C. Pahl-Wostl, Y. Rees, B. Searle, D. Tàbara, and J. Tippett, 2007: Social learning in European river-basin management: Barriers and fostering mechanisms from 10 river basins. *Ecol. Soc.*, **12**, doi:19.
- Mowo, J., Z. Adimassu, D. Catacutan, J. Tanui, K. Masuki, and C. Lyamchai, 2013: The Importance of
 Local Traditional Institutions in the Management of Natural Resources in the Highlands of East
 Africa. *Hum. Organ.*, 72, 154–163, doi:10.17730/humo.72.2.e1x3101741127x35.
- Mozumder, P., R. Helton, and R. P. Berrens, 2009: Provision of a wildfire risk map: informing residents in the wildland urban interface. *Risk Anal. An Int. J.*, **29**, 1588–1600.
- 9 —, E. Flugman, and T. Randhir, 2011: Adaptation behavior in the face of global climate change:
 10 Survey responses from experts and decision makers serving the Florida Keys. *Ocean Coast.*11 *Manag.*, doi:10.1016/j.ocecoaman.2010.10.008.
- Mubaya, C. P., and P. Mafongoya, 2017: The role of institutions in managing local level climate change adaptation in semi-arid Zimbabwe. *Clim. Risk Manag.*, doi:10.1016/j.crm.2017.03.003.
- Mudombi, S., and Coauthors, 2018a: Multi-dimensional poverty effects around operational biofuel projects in Malawi, Mozambique and Swaziland. *Biomass and Bioenergy*, **114**, 41–54, doi:10.1016/j.biombioe.2016.09.003.
- https://linkinghub.elsevier.com/retrieve/pii/S0961953416302938 (Accessed April 13, 2019).
- ---, and Coauthors, 2018b: Multi-dimensional poverty effects around operational biofuel projects in Malawi, Mozambique and Swaziland. *Biomass and Bioenergy*, **114**, 41–54, doi:10.1016/j.biombioe.2016.09.003.
- 21 —, A. Nyambane, G. P. von Maltitz, A. Gasparatos, F. X. Johnson, M. L. Chenene, and B. Attanassov, 2018c: User perceptions about the adoption and use of ethanol fuel and cookstoves in Maputo, Mozambique. *Energy Sustain. Dev.*, **44**, 97–108, doi:10.1016/j.esd.2018.03.004. https://linkinghub.elsevier.com/retrieve/pii/S0973082617305458 (Accessed April 13, 2019).
- Mukherjee, N., J. Hugé, W. J. Sutherland, J. Mcneill, M. Van Opstal, F. Dahdouh-Guebas, and N. Koedam, 2015: The Delphi technique in ecology and biological conservation: Applications and guidelines. *Methods Ecol. Evol.*, **6**, 1097–1109, doi:10.1111/2041-210X.12387.
- Mukhtarov, F., P. Osseweijer, and R. Pierce, Global governance of biofuels: a case for public-private governance? doi:10.13128/BAE-14767. www.fupress.com/bae (Accessed April 12, 2019a).
- 30 —, —, and —, Global governance of biofuels: a case for public-private governance? doi:10.13128/BAE-14767.
- Müller, A., J. Weigelt, A. Götz, O. Schmidt, I. Lobos Alva, I. Matuschke, U. Ehling, and T. Beringer,
 2015: IASS Work ING pAper The Role of Biomass in the Sustainable Development Goals: A Reality
 Check and Governance Implications. http://publications.iass-potsdam.de/pubman/item/escidoc:1014893:4/component/escidoc:1014896/IASS_Working_Pape
 r_1014893.pdf (Accessed April 12, 2019).
- Muller, C., and H. Yan, 2018: Household fuel use in developing countries: Review of theory and evidence. *Energy Econ.*, **70**, 429–439, doi:10.1016/j.eneco.2018.01.024. https://www-sciencedirect-com.ezp.sub.su.se/science/article/pii/S014098831830032X (Accessed April 14, 2019).
- Müller, C., and Coauthors, 2013: Assessing agricultural risks of climate change in the 21st century in a global gridded crop model intercomparison. *Proc. Natl. Acad. Sci.*, doi:10.1073/pnas.1222463110.
- Munang, R., I. Thiaw, K. Alverson, M. Mumba, J. Liu, and M. Rivington, 2013: Climate change and
 Ecosystem-based Adaptation: A new pragmatic approach to buffering climate change impacts.
 Curr. Opin. Environ. Sustain., 5, 67–71, doi:10.1016/j.cosust.2012.12.001.
- Munene, M. B., Å. G. Swartling, and F. Thomalla, 2018: Adaptive governance as a catalyst for transforming the relationship between development and disaster risk through the Sendai

- Framework? Int. J. Disaster Risk Reduct., doi:10.1016/j.ijdrr.2018.01.021.
- Munthali, K., and Y. Murayama, 2013: Interdependences between Smallholder Farming and Environmental Management in Rural Malawi: A Case of Agriculture-Induced Environmental Degradation in Malingunde Extension Planning Area (EPA). *Land*, doi:10.3390/land2020158.
- Muradian, R., and L. Rival, 2012: Between markets and hierarchies: the challenge of governing ecosystem services. *Ecosyst. Serv.*, **1**, 93–100.
- Muratori, M., K. Calvin, M. Wise, P. Kyle, and J. Edmonds, 2016: Global economic consequences of deploying bioenergy with carbon capture and storage (BECCS). *Environ. Res. Lett.*, doi:10.1088/1748-9326/11/9/095004.
- Murphy, K., G. A. Kirkman, S. Seres, and E. Haites, 2015: Technology transfer in the CDM: an updated
 analysis. *Clim. Policy*, 15, 127–145, doi:10.1080/14693062.2013.812719.
 http://www.tandfonline.com/doi/abs/10.1080/14693062.2013.812719 (Ac cessed May 22, 2018).
- Murthy, I. K., V. Varghese, P. Kumar, and S. Sridhar, 2018a: Experience of Participatory Forest
 Management in India: Lessons for Governance and Institutional Arrangements Under REDD+.

 Global Forest Governance and Climate Change, Springer International Publishing, Cham, 175—

201 http://link.springer.com/10.1007/978-3-319-71946-7_7 (Accessed March 9, 2019).

- 17 —, —, and —, 2018b: Experience of Participatory Forest Management in India: Lessons 18 for Governance and Institutional Arrangements Under REDD+. *Global Forest Governance and* 19 *Climate Change*, Springer International Publishing, Cham, 175–201.
- Mustalahti, I., and O. S. Rakotonarivo, 2014: REDD+ and Empowered Deliberative Democracy: Learning from Tanzania. *World Dev.*, **59**, 199–211, doi:10.1016/j.worlddev.2014.01.022.
- Naeem, S., and Coauthors, 2015: Get the science right when paying for nature's services. *Science* (80-)., **347**, 1206–1207.
- Naess, L. O., 2013: The role of local knowledge in adaptation to climate change. *Wiley Interdiscip. Rev. Chang.*, doi:Doi 10.1002/Wcc.204.
- Nagel, L. M., and Coauthors, 2017: Adaptive silviculture for climate change: a national experiment in manager-scientist partnerships to apply an adaptation framework. *J. For.*, **115**, 167–178.
- Nagendra, H., and E. Ostrom, 2012: Polycentric governance of multifunctional forested landscapes. *Int. J. Commons*, **6**, 104–133, doi:10.18352/ijc.321.
- Naicker, P. ., 2011: The impact of climate change and other factors on zoonotic diseases. *Arch. Clin. Microbiol.*, **2**.
- https://www.researchgate.net/publication/287523149_The_impact_of_climate_change_and_othe r_factors_on_zoonotic_diseases (Accessed April 25, 2019).
- Nakashima, D., K. G. McLean, H. D. Thulstrup, A. R. Castillo, and J. T. Rubis, 2013: *Weathering uncertainty: traditional knowledge for climate change assessment and adaptation.* D. McDonald, Ed. UNESCO and UNU, Paris, 120 pp. www.unutki.org (Accessed April 15, 2019).
- Nakhooda, S., C. Watson, and L. Schalatek, 2016: The Global Climate Finance Architecture. *Clim. Financ. Fundam.*, 5.
- Nalau, J., and J. Handmer, 2015: When is transformation a viable policy alternative? *Environ. Sci. Policy*, doi:10.1016/j.envsci.2015.07.022.
- Namubiru-Mwaura, E., 2014a: LAND TENURE AND GENDER: APPROACHES AND CHALLENGES
 FOR STRENGTHENING RURAL WOMEN'S LAND RIGHTS.
 www.worldbank.org/gender/agency (Accessed April 2, 2019).
- 44 —, 2014b: LAND TENURE AND GENDER: APPROACHES AND CHALLENGES FOR STRENGTHENING RURAL WOMEN'S LAND RIGHTS.
- Nanda, A. V. ., J. Rijke, L. Beesley, B. Gersonius, M. R. Hipsey, and A. Ghadouani, 2018: Matching

- Ecosystem Functions with Adaptive Ecosystem Management: Decision Pathways to Overcome Institutional Barriers. *Water*, **10**, doi:10.3390/w10060672.
- Narassimhan, E., K. S. Gallagher, S. Koester, J. Rivera, K. S. Gallagher, and S. Koester, 2018: Carbon pricing in practice: a review of existing emissions trading systems. **3062**, doi:10.1080/14693062.2018.1467827.
- Nawrotzki, R. J., and M. Bakhtsiyarava, 2017: International Climate Migration: Evidence for the Climate Inhibitor Mechanism and the Agricultural Pathway. *Popul. Space Place*, doi:10.1002/psp.2033.
- 9 —, A. M. Schlak, and T. A. Kugler, 2016: Climate, migration, and the local food security context: introducing Terra Populus. *Popul. Environ.*, doi:10.1007/s11111-016-0260-0.
- Nayak, R. R., S. Vaidyanathan, and J. Krishnaswamy, 2014: Fire and grazing modify grass community response to environmental determinants in savannas: Implications for sustainable use. *Agric. Ecosyst. Environ.*, **185**, 197–207.
- Ndegwa, G. M., U. Nehren, F. Grüninger, M. Iiyama, and D. Anhuf, 2016: Charcoal production through selective logging leads to degradation of dry woodlands: a case study from Mutomo District, Kenya. *J. Arid Land*, **8**, 618–631, doi:10.1007/s40333-016-0124-6. http://link.springer.com/10.1007/s40333-016-0124-6 (Accessed May 23, 2018).
- Nelson, G. C., V. Harris, and S. W. Stone, 2001: Deforestation, Land Use, and Property Rights: Empirical Evidence from Darien, Panama. *Land Econ.*, 77, 187, doi:10.2307/3147089.
- Nelson, R., M. Howden, and M. S. Smith, 2008: Using adaptive governance to rethink the way science supports Australian drought policy. *Environ. Sci. Policy*, **11**, 588–601, doi:10.1016/j.envsci.2008.06.005.
- Nelson, R., P. Kokic, S. Crimp, P. Martin, H. Meinke, S. M. Howden, P. de Voil, and U. Nidumolu, 2010: The vulnerability of Australian rural communities to climate variability and change: Part II-Integrating impacts with adaptive capacity. *Environ. Sci. Policy*, 13, 18–27, doi:10.1016/j.envsci.2009.09.007.
- NEPSTAD, D., and Coauthors, 2006: Inhibition of Amazon Deforestation and Fire by Parks and Indigenous Lands. *Conserv. Biol.*, **20**, 65–73, doi:10.1111/j.1523-1739.2006.00351.x. http://doi.wiley.com/10.1111/j.1523-1739.2006.00351.x (Accessed April 9, 2019).
- Nepstad, D. C., C. M. Stickler, B. Soares-Filho, and F. Merry, 2008: Interactions among Amazon land use, forests and climate: prospects for a near-term forest tipping point. *Philos. Trans. R. Soc. London B Biol. Sci.*, **363**, 1737–1746.
- Neufeldt, H., and Coauthors, 2013: Beyond climate-smart agriculture: toward safe operating spaces for global food systems. *Agric. Food Secur.*, **2**, (30 August 2013), doi:10.1186/2048-7010-2-12.
- New Zealand Ministry for the Environment, 2018: New Zealand's Greenhouse Gas Inventory 1990-2016. Wellington, https://www.mfe.govt.nz/sites/default/files/media/Climate Change/National GHG Inventory Report 1990-2016-final.pdf.
- New Zealand Productivity Commission, 2018: Low-Emissions Economy: Final Report. Wellington, https://www.productivity.govt.nz/sites/default/files/Productivity Commission_Low-emissions economy_Final Report_FINAL_2.pdf.
- Newell, P., and O. Taylor, 2017: Contested landscapes: the global political economy of climate-smart agriculture. *J. Peasant Stud.*, **0**, 1–22, doi:10.1080/03066150.2017.1324426.
- Newig, J., D. Gunther, and C. Pahl-Wostl, 2010: Synapses in the Network: Learning in Governance Networks in the. *Ecol. Soc.*, **15**, 24, doi:10.1197/jamia.M2338.
- Newton, A. C., 2016: Biodiversity Risks of Adopting Resilience as a Policy Goal. *Conserv. Lett.*, doi:10.1111/conl.12227.
- Newton, P., R. Benzeev, A. Agrawal, C. Liao, C. Watkins, L. V. Rasmussen, and R. Hajjar, 2018: The

- role of zero-deforestation commitments in protecting and enhancing rural livelihoods. *Curr. Opin. Environ.* Sustain., 32, 126–133, doi:10.1016/j.cosust.2018.05.023. https://doi.org/10.1016/j.cosust.2018.05.023 (Accessed April 7, 2019).
- Nguyen, T., and J. Lindenmeier, 2014: Catastrophe risks, cat bonds and innovation resistance. *Qual. Res. Financ. Mark.*, **6**, 75–92, doi:10.1108/QRFM-06-2012-0020.
- Nicholls, R. J., and A. Cazenave, 2010: Sea-level rise and its impact on coastal zones. *Science* (80-.)., 328, 1517–1520.
- Nieto-Romero, M., A. Milcu, J. Leventon, F. Mikulcak, and J. Fischer, 2016: The role of scenarios in fostering collective action for sustainable development: Lessons from central Romania. *Land use policy*, **50**, 156–168, doi:10.1016/J.LANDUSEPOL.2015.09.013. https://www.sciencedirect.com/science/article/pii/S0264837715002847 (Accessed May 23,

12 2018).

- Nikolakis, W., S. Akter, and H. Nelson, 2016: The effect of communication on individual preferences for common property resources: A case study of two Canadian First Nations. *Land use policy*, **58**, 70–82, doi:10.1016/J.LANDUSEPOL.2016.07.007.
- https://www.sciencedirect.com/science/article/pii/S0264837716306913 (Accessed May 23, 2018).
- Nilsson, C., and K. Berggren, 2000: Alterations of Riparian Ecosystems Caused by River Regulation:
 Dam operations have caused global-scale ecological changes in riparian ecosystems. How to
 protect river environments and human needs of rivers remains one of the most important questions
 of ou. *AIBS Bull.*, **50**, 783–792.
- Nilsson, M., and Å. Persson, 2012: Can Earth system interactions be governed? Governance functions for linking climate change mitigation with land use, freshwater and biodiversity protection. *Ecol. Econ.*, 75, 61–71, doi:10.1016/J.ECOLECON.2011.12.015. http://www.sciencedirect.com.ezp.sub.su.se/science/article/pii/S0921800911005313 (Accessed December 12, 2017).
- Nilsson, M., D. Griggs, and M. Visback, 2016a: Map the interactions between Sustainable Development Goa. *Nature*, **534**, 320–322, doi:10.1038/534320a. http://dx.doi.org/10.1787/.
- Nilsson, M., D. Griggs, and M. Visbeck, 2016b: Map the interactions between sustainable development goals: Mans Nilsson, Dave Griggs and Martin Visbeck present a simple way of rating relationships between the targets to highlight priorities for integrated policy. *Nature*, **534**, 320–323.
- Niño-Zarazúa, M., A. Barrientos, S. Hickey, and D. Hulme, 2012: Social Protection in Sub-Saharan Africa: Getting the Politics Right. *World Dev.*, doi:10.1016/j.worlddev.2011.04.004.
- Nischalke, S. M., 2015: Adaptation Options Adaptation options to Improve Food Security in a Changing Climate in the Hindu Kush-Himalayan Region. *Handbook of Climate Change Adaptation*, Springer Berlin Heidelberg, Berlin, Heidelberg, 1423–1442 http://link.springer.com/10.1007/978-3-642-38670-1_103 (Accessed May 16, 2018).
- Njenga, M., and R. Mendum, 2018: *Recovering bioenergy in Sub-Saharan Africa: gender dimensions,* lessons and challenges. Nairobi, Kenya, 96 pp. http://www.iwmi.cgiar.org/publications/resource-recovery-reuse/special-issue/ (Accessed April 14, 2019).
- Nkengasong, J. N., and P. Onyebujoh, 2018: Response to the Ebola virus disease outbreak in the Democratic Republic of the Congo. *Lancet*, **391**, 2395–2398, doi:10.1016/S0140-6736(18)31326-6.
- Nkoana, E. M., T. Waas, A. Verbruggen, C. J. Burman, and J. Hugé, 2017: Analytic framework for assessing participation processes and outcomes of climate change adaptation tools. *Environ. Dev. Sustain.*, 19, 1731–1760, doi:10.1007/s10668-016-9825-4. http://link.springer.com/10.1007/s10668-016-9825-4 (Accessed May 23, 2018).
- 48 Nkonya, E., J. von Braun, A. Mirzabaev, Q. B. Le, H. Y. Kwon, and O. Kirui, 2013: Economics of

- Land Degradation Initiative: Methods and Approach for Global and National Assessments. *SSRN Electron. J.*, doi:10.2139/ssrn.2343636. http://www.ssrn.com/abstract=2343636 (Accessed May 23, 2018).
- 4 —, T. Johnson, H. Y. Kwon, and E. Kato, 2015: Economics of land degradation in sub-Saharan

 5 Africa. Economics of Land Degradation and Improvement A Global Assessment for Sustainable

 6 Development.
- 7 —, W. Anderson, E. Kato, J. Koo, A. Mirzabaev, J. von Braun, and S. Meyer, 2016: Global Cost of
 8 Land Degradation BT Economics of Land Degradation and Improvement A Global
 9 Assessment for Sustainable Development. E. Nkonya, A. Mirzabaev, and J. Von Braun, Eds.,
 10 Springer International Publishing, Cham, 117–165 https://doi.org/10.1007/978-3-319-19168-3_6.
- Noble, I. R., S. Huq, Y. a. Anokhin, J. Carmin, D. Goudou, F. P. Lansigan, B. Osman-Elasha, and A. Villamizar, 2014: *IPCC 5th report WGII: Adaptation Needs and Options*. 833-868 pp.
- Nolte, K., W. Chamberlain, and M. Giger, 2016: International Land Deals for Agriculture. Fresh insights from the Land Matrix: Analytical Report II. Bern, Montpellier, Hamburg, Pretoria, https://www.researchgate.net/publication/308983402_International_Land_Deals_for_Agricultur e_Fresh_insights_from_the_Land_Matrix_Analytical_Report_II.
- Nordhaus, W., 2014: Estimates of the social cost of carbon: concepts and results from the DICE-2013R model and alternative approaches. *J. Assoc. Environ. Resour. Econ.*, **1**, 273–312.
- Nordhaus, W. D., 1999: Roll the DICE Again: The Economics of Global Warming. *Draft Version*, **28**, 1999.
- Norström, A., and Coauthors, 2014: Three necessary conditions for establishing effective Sustainable Development Goals in the Anthropocene. *Ecol. Soc.*, **19**.
- 23 North, D., 1991: Institutions. *J. Econ. Perspect.*, doi:10.1257/jep.5.1.97.
- Northrup, J. M., and G. Wittemyer, 2013: Characterising the impacts of emerging energy development on wildlife, with an eye towards mitigation. *Ecol. Lett.*, **16**, 112–125.
- Nugent, R., M. Y. Bertram, S. Jan, L. W. Niessen, F. Sassi, D. T. Jamison, E. G. Pier, and R. Beaglehole, 27 2018: Investing in non-communicable disease prevention and management to advance the 28 Sustainable Development Goals. *The Lancet*.
- Nuhoff-Isakhanyan, G., E. Wubben, and S. W. F. Omta, 2016: Sustainability Benefits and Challenges of Inter-Organizational Collaboration in Bio-Based Business: A Systematic Literature Review. Sustainability, 8, 307, doi:10.3390/su8040307. http://www.mdpi.com/2071-1050/8/4/307 (Accessed December 30, 2017).
- Nyong, A., F. Adesina, and B. Osman Elasha, 2007a: The value of indigenous knowledge in climate change mitigation and adaptation strategies in the African Sahel. *Mitig. Adapt. Strateg. Glob. Chang.*, **12**, 787–797, doi:10.1007/s11027-007-9099-0. http://link.springer.com/10.1007/s11027-007-9099-0 (Accessed May 18, 2018).
- 37 —, —, and —, 2007b: The value of indigenous knowledge in climate change mitigation and
 38 adaptation strategies in the African Sahel. *Mitig. Adapt. Strateg. Glob. Chang.*, 12, 787–797,
 39 doi:10.1007/s11027-007-9099-0. http://link.springer.com/10.1007/s11027-007-9099-0 (Accessed
 40 December 30, 2017).
- 41 Nyström, M., and Coauthors, 2012: Confronting Feedbacks of Degraded Marine Ecosystems.
 42 *Ecosystems*, **15**, 695–710, doi:10.1007/s10021-012-9530-6.
 43 http://link.springer.com/10.1007/s10021-012-9530-6 (Accessed May 25, 2018).
- O' Brien, K., and Coauthors, 2012: Toward a sustainable and resilient future. *Managing the Risks of Extreme Events and Disasters to Advance Climate Change Adaptation: Special Report of the Intergovernmental Panel on Climate Change*, Vol. 9781107025 of, 437–486.
- O'Brien, C.O., Scott, Z., Smith, G., Barca, V., Kardan, A., Holmes, R. Watson, C., 2018: Shock-

- 1 REsponsive Social Protection Systems Research Synthesis REport.
- O'Hare, P., I. White, and A. Connelly, 2016: Insurance as maladaptation: Resilience and the 'business as usual' paradox. *Environ. Plan. C Gov. Policy*, **34**, 1175–1193,
- doi:10.1177/0263774X15602022. http://journals.sagepub.com/doi/10.1177/0263774X15602022 (Accessed February 26, 2019).
- O'Neill, B. C., and Coauthors, 2017a: IPCC reasons for concern regarding climate change risks. *Nat. Clim. Chang.*, doi:10.1038/nclimate3179.
- 8 —, and Coauthors, 2017b: IPCC reasons for concern regarding climate change risks. *Nat. Clim.*9 *Chang.*, **7**, 28–37, doi:10.1038/nclimate3179.
 10 http://www.nature.com/doifinder/10.1038/nclimate3179 (Accessed December 15, 2017).
- Oakes, L. E., N. M. Ardoin, and E. F. Lambin, 2016: & amp;#8220;I know, therefore I adapt?& amp;#8221; Complexities of individual adaptation to climate-induced forest dieback in Alaska. *Ecol. Soc.*, **21**, art40, doi:10.5751/ES-08464-210240. http://www.ecologyandsociety.org/vol21/iss2/art40/ (Accessed April 14, 2019).
- Oba, G., 1994: THE IMPORTANCE OF PASTORALISTS' INDIGENOUS COPING STRATEGIES FOR PLANNING DROUGHT MANAGEMENT IN THE ARID ZONE OF KENYA. *Nomad. People.*, **5**, 89–119, doi:10.2307/43123620. http://www.jstor.org/stable/43123620 (Accessed May 22, 2018).
- —, 2013: The sustainability of pastoral production in Africa. 54–61, doi:10.4324/9780203105979 11. https://www.taylorfrancis.com/books/e/9781136255854/chapters/10.4324/9780203105979 11 (Accessed April 7, 2019).
- Oberlack, C., 2017: Diagnosing institutional barriers and opportunities for adaptation to climate change. *Mitig. Adapt. Strateg. Glob. Chang.*, doi:10.1007/s11027-015-9699-z.
- 24 Ochieng, C., S. Juhola, and F. X. Johnson, 2014: The societal role of charcoal production in climate 25 change adaptation of the arid and semi-arid lands (ASALs) of Kenya. Climate change adaptation 26 and development: transforming paradigms and practices, T.H. Inderberg, S.H. Eriksen, K.L. 27 Routledge, London O'Brien. L. Sygna, Eds., http://su.diva-28 portal.org.ezp.sub.su.se/smash/record.jsf?pid=diva2%3A788097&dswid=-3459 (Accessed April 29 14, 2019).
- Ockwell, D., A. Sagar, and H. de Coninck, 2015: Collaborative research and development (R&D) for climate technology transfer and uptake in developing countries: towards a needs driven approach. *Clim. Change*, **131**, 401–415, doi:10.1007/s10584-014-1123-2. http://link.springer.com/10.1007/s10584-014-1123-2 (Accessed May 22, 2018).
- 34 OECD, 2014: Social Institutions and Gender Index. Paris, France,.
- 35 —, 2015: Climate Finance in 2013-14 and the USD 100 billion goal. World Econ. Forum,
 36 doi:http://dx.doi.org/10.1787/9789264249424-en.
- 37 —, 2018: Joint Working Party on Agriculture and the Environment: A Global Economic Evaluation
 38 Of GHG Mitigation Policies For Agriculture. Paris,.
- Oels, A., 2013: Rendering climate change governable by risk: From probability to contingency. 40 *Geoforum*, **45**, 17–29, doi:10.1016/j.geoforum.2011.09.007.
- Oglethorpe, J., J. Ericson, R. . Bilsborrow, and J. Edmond, 2007: People on the Move: Reducing the Impact of Human Migration on Biodiversity. *World Wildl. Fund Conserv. Int. Found.*, doi:10.13140/2.1.2987.0083.
- https://www.researchgate.net/publication/267327782_People_on_the_Move_Reducing_the_Impact_of_Human_Migration_on_Biodiversity (Accessed May 22, 2018).
- Ojea, E., 2015: Challenges for mainstreaming Ecosystem-based Adaptation into the international climate agenda. *Curr. Opin. Environ. Sustain.*, **14**, 41–48, doi:10.1016/j.cosust.2015.03.006.

- 1 Oke, T. R., G. Mills, A. Christen, and J. A. Voogt, 2017: *Urban climates*.
- Oladele, S. O., A. J. Adeyemo, and M. A. Awodun, 2019: Influence of rice husk biochar and inorganic
- 3 fertilizer on soil nutrients availability and rain-fed rice yield in two contrasting soils. *Geoderma*,
- 4 **336**, 1–11, doi:10.1016/J.GEODERMA.2018.08.025. https://www-sciencedirect-
- 5 com.ezp.sub.su.se/science/article/pii/S0016706118303653?via%3Dihub (Accessed April 15, 2019).
- Oliveira Júnior, J. G. C., R. J. Ladle, R. Correia, and V. S. Batista, 2016: Measuring what matters Identifying indicators of success for Brazilian marine protected areas. *Mar. Policy*, doi:10.1016/j.marpol.2016.09.018.
- Oliver, D. M., R. D. Fish, M. Winter, C. J. Hodgson, A. L. Heathwaite, and D. R. Chadwick, 2012:
 Valuing local knowledge as a source of expert data: Farmer engagement and the design of decision support systems. *Environ. Model. Softw.*, **36**, 76–85, doi:10.1016/J.ENVSOFT.2011.09.013.
 https://www.sciencedirect.com/science/article/pii/S1364815211002118 (Accessed April 9,
- 14 2019).
- Olsson, A., S. Grö Nkvist, M. Rten Lind, and J. Yan, 2016: The elephant in the room A comparative study of uncertainties in carbon offsets. doi:10.1016/j.envsci.2015.11.004. https://ac-els-cdn-com.ezp.sub.su.se/S1462901115301052/1-s2.0-S1462901115301052-main.pdf?_tid=53efa47e-5a81-44b3-b913-525206d5918f&acdnat=1527022084 bf39aa58dded8f9904de9ace7eb0c428
- 19 (Accessed May 22, 2018).
- Olsson, L., and Coauthors, 2014: Livelihoods and Poverty. Climate Change 2014: Impacts, Adaptation,
- and Vulnerability. Part A: Global and Sectoral Aspects. Contribution of Working Group II to the Fifth Assessment Report of the Intergovernmental Panel on Climate Change, T.E.B. Field, C.B.,
- V.R. Barros, D.J. Dokken, K.J. Mach, M.D. Mastrandrea, S.M. M. Chatterjee, K.L. Ebi, Y.O.
- Estrada, R.C. Genova, B. Girma, E.S. Kissel, A.N. Levy, and And L.L.W. P.R. Mastrandrea,
- 25 Eds., Cambridge University Press, Cambridge and New York
- https://www.ipcc.ch/site/assets/uploads/2018/02/WGIIAR5-Chap13_FINAL.pdf (Accessed April 9, 2019).
- 28 —, and Coauthors, 2015a: Livelihoods and poverty. *Climate Change 2014 Impacts, Adaptation and Vulnerability: Part A: Global and Sectoral Aspects*, 793–832.
- 30 —, A. Jerneck, H. Thoren, J. Persson, and D. O'Byrne, 2015b: Why resilience is unappealing to social science: Theoretical and empirical investigations of the scientific use of resilience. *Sci. Adv.*, doi:10.1126/sciadv.1400217.
- Olsson, P., L. H. Gunderson, S. R. Carpenter, P. Ryan, L. Lebel, C. Folke, and C. S. Holling, 2006: Shooting the rapids: Navigating transitions to adaptive governance of social-ecological systems. *Ecol. Soc.*, **11**, doi:18.
- Onibon, A., B. Dabiré, and L. Ferroukhi, 1999: Local practices and the decentralization and devolution of natural resource management in French-speaking West Africa. *Unasylva*,.
- Oppenheimer, M., and Coauthors, 2014: Emergent risks and key vulnerabilities. *Climate Change 2014 Impacts, Adaptation and Vulnerability: Part A: Global and Sectoral Aspects*, 1039–1100.
- Organization for Economic Cooperation and Development, 2008: *Economic aspects of adaptation to climate change: Costs, benefits and policy instruments.* 133 pp.
- Orlove, B., C. Roncoli, M. Kabugo, and A. Majugu, 2010: Indigenous climate knowledge in southern
 Uganda: the multiple components of a dynamic regional system. *Clim. Change*, **100**, 243–265,
 doi:10.1007/s10584-009-9586-2. http://link.springer.com/10.1007/s10584-009-9586-2 (Accessed
- 45 April 7, 2019).
- Orlowsky, B., and S. I. Seneviratne, 2012: Global changes in extreme events: regional and seasonal dimension. *Clim. Change*, **110**, 669–696, doi:10.1007/s10584-011-0122-9.
- 48 http://link.springer.com/10.1007/s10584-011-0122-9 (Accessed April 9, 2019).

- Orr, A. L., and Coauthors, 2017: Scientific Conceptual Framework for Land Degradation Neutrality. A Report of the Science-Policy Interface. Bonn, Germany, http://catalogue.unccd.int/814_LDN_CF_report_web-english.pdf.
- Osei-Tutu, P., M. Pregernig, and B. Pokorny, 2014: Legitimacy of informal institutions in contemporary local forest management: insights from Ghana. *Biodivers. Conserv.*, **23**, 3587–3605, doi:10.1007/s10531-014-0801-8.
- Ostrom, E., 2010: Beyond markets and states: Polycentric governance of complex economic systems. 8 *Am. Econ. Rev.*, **100**, 641–672, doi:10.1257/aer.100.3.641.
- 9 —, 2011: Background on the Institutional Analysis and. *Policy Stud. J.*, **39**, 7–27, doi:10.1111/j.1541-0072.2010.00394.x.
- ——, 2012: Nested externalities and polycentric institutions: Must we wait for global solutions to climate change before taking actions at other scales? *Econ. Theory*, doi:10.1007/s00199-010-0558-6.
- Oteros-Rozas, E., R. Ontillera-Sánchez, P. Sanosa, E. Gómez-Baggethun, V. Reyes-García, and J. A González, 2013: Traditional ecological knowledge among transhumant pastoralists in Mediterranean Spain. *Ecol. Soc.*, **18**, art33, doi:10.5751/ES-05597-180333. http://www.ecologyandsociety.org/vol18/iss3/art33/(Accessed April 7, 2019).
- Otto, F. E. L., and Coauthors, 2015: Explaining extreme events of 2014 from a climate perspective: Factors other than climate change, main drivers of 2014/2015 water shortage in Southeast Brazil *Bull. Am. Meteorol. Soc.*, **96**, S35–S40, doi:10.1175/BAMS-D-15-00120.1.
- Van Oudenhoven, A. P. E., K. Petz, R. Alkemade, L. Hein, and R. S. de Groot, 2012: Framework for systematic indicator selection to assess effects of land management on ecosystem services. *Ecol. Indic.*, **21**, 110–122.
- Outka, U., 2012: Environmental Law and Fossil Fuels: Barriers to Renewable Energy. *Vanderbilt Law Rev.*, **65**, 1679–1721.
- Outreville, J. F., 2011a: The relationship between insurance growth and economic development 80 empirical papers for a review of the literature. *ICER Work. Pap.*,. https://ideas.repec.org/p/icr/wpicer/12-2011.html (Accessed April 3, 2019).
- 29 —, 2011b: The relationship between insurance growth and economic development 80 empirical papers for a review of the literature. *ICER Work. Pap.*,.
- Owen, R., G. Brennan, and F. Lyon, 2018: Enabling investment for the transition to a low carbon economy: government policy to finance early stage green innovation. *Curr. Opin. Environ.*Sustain., 31, 137–145, doi:10.1016/j.cosust.2018.03.004.

 https://doi.org/10.1016/j.cosust.2018.03.004.
- Pacetti, T., E. Caporali, and M. C. Rulli, 2017: Floods and food security: A method to estimate the effect of inundation on crops availability. *Adv. Water Resour.*, doi:10.1016/j.advwatres.2017.06.019.
- Pachauri, S., and L. Jiang, 2008: The household energy transition in India and China. *Energy Policy*, 39 36, 4022–4035, doi:10.1016/j.enpol.2008.06.016. https://www-sciencedirect-com.ezp.sub.su.se/science/article/pii/S0301421508003029 (Accessed April 14, 2019).
- 41 —, N. D. Rao, and C. Cameron, 2018: Outlook for modern cooking energy access in Central America.
 42 *PLoS One*, **13**, e0197974, doi:10.1371/journal.pone.0197974.
 43 https://dx.plos.org/10.1371/journal.pone.0197974 (Accessed November 16, 2018).
- Pacheco, P., D. Barry, P. Cronkleton, and A. Larson, 2012: The Recognition of Forest Rights in Latin
 America: Progress and Shortcomings of Forest Tenure Reforms. *Soc. Nat. Resour.*, **25**, 556–571,
 doi:10.1080/08941920.2011.574314.
- 47 —, R. Poccard-Chapuis, I. Garcia Drigo, M.-G. Piketty, and M. Thales, 2016: Linking sustainable

- production and enhanced landscape governance in the Amazon: towards territorial certification (TerraCert). http://agritrop.cirad.fr/583047/ (Accessed May 23, 2018).
- Pagdee, A., Y. S. Kim, and P. J. Daugherty, 2006: What makes community forest management successful: A meta-study from community forests throughout the world. *Soc. Nat. Resour.*, **19**, 33–52, doi:10.1080/08941920500323260.
- Pahl-Wostl, C., 2009: A conceptual framework for analysing adaptive capacity and multi-level learning processes in resource governance regimes. *Glob. Environ. Chang.*, **19**, 354–365, doi:10.1016/j.gloenvcha.2009.06.001.
- 9 —, 2017a: Governance of the water-energy-food security nexus: A multi-level coordination challenge. *Environmental Science and Policy*.
- 11 —, 2017b: An Evolutionary Perspective on Water Governance: From Understanding to Transformation. *Water Resour. Manag.*, **31**, 2917–2932, doi:10.1007/s11269-017-1727-1.
- —, J. Sendzimir, P. Jeffrey, J. Aerts, G. Berkamp, and K. Cross, 2007: Managing change toward adaptive water management through social learning. *Ecol. Soc.*, **12**, doi:30.
- C. Vörösmarty, A. Bhaduri, J. Bogardi, J. Rockström, and J. Alcamo, 2013: Towards a sustainable water future: shaping the next decade of global water research. *Curr. Opin. Environ. Sustain.*, 5, 708–714, doi:https://doi.org/10.1016/j.cosust.2013.10.012. http://www.sciencedirect.com/science/article/pii/S1877343513001425.
- —, A. Bhaduri, and A. Bruns, 2018a: Editorial special issue: The Nexus of water, energy and food 20 An environmental governance perspective. *Environ. Sci. Policy*, doi:10.1016/j.envsci.2018.06.021.
- 22 —, —, and —, 2018b: Editorial special issue: The Nexus of water, energy and food An environmental governance perspective. *Environmental Science and Policy*.
- Palmer, J. R., 2014: Biofuels and the politics of land-use change: Tracing the interactions of discourse and place in European policy making. *Environ. Plan. A*, doi:10.1068/a4684.
- Palomo, I., M. R. Felipe-Lucia, E. M. Bennett, B. Martín-López, and U. Pascual, 2016: *Disentangling the Pathways and Effects of Ecosystem Service Co-Production*. 1st ed. Elsevier Ltd., 245-283 pp. http://dx.doi.org/10.1016/bs.aecr.2015.09.003.
- Pandey, A., and Coauthors, 2017: Aerosol emissions factors from traditional biomass cookstoves in India: insights from field measurements. *Atmos. Chem. Phys.*, **17**, 13721–13729, doi:10.5194/acp-17-13721-2017. https://www.atmos-chem-phys.net/17/13721/2017/ (Accessed April 14, 2019).
- Pannell, D., 2008: Public Benefits, Private Benefits, and Policy Mechanism Choice for Land-Use Change for Environmental Benefits. *Land Econ.*, **84**, 225–240.
- Panteli, M., and P. Mancarella, 2015: Influence of extreme weather and climate change on the resilience of power systems: Impacts and possible mitigation strategies. *Electr. Power Syst. Res.*, **127**, 259–270, doi:10.1016/j.epsr.2015.06.012.
- Papaioannou, K. J., 2016: Climate shocks and conflict: Evidence from colonial Nigeria. *Polit. Geogr.*, **50**, 33–47, doi:10.1016/j.polgeo.2015.07.001.
- Papathoma-Köhle, M., C. Promper, and T. Glade, 2016: A Common Methodology for Risk Assessment and Mapping of Climate Change Related Hazards—Implications for Climate Change Adaptation Policies. *Climate*, doi:10.3390/cli4010008.
- Park, S. E., N. Marshall, E. Jakku, A. Dowd, S. Howden, E. Mendham, and A. Fleming, 2012: Informing adaptation responses through theories of transformation. *Glob. Environ. Chang.*, **22**, 115–126.
- Parnell, S., and R. Walawege, 2011: Sub-Saharan African urbanisation and global environmental change. *Glob. Environ. Chang.*, doi:10.1016/j.gloenvcha.2011.09.014.

- Pascual, U., and Coauthors, 2017: Valuing nature's contributions to people: the IPBES approach. *Cur. Opin. Environ. Sustain.*, **26–27**, 7–16, doi:10.1016/j.cosust.2016.12.006.
- 3 Pathirana, A., Radhakrishnan, M., Ashley, R. et al, 2018: Climatic Change (2018) 149: 57. 4 https://doi.org/10.1007/s10584-017-2059-0. *Clim. Change*, **149**, 57–74. 5 https://doi.org/10.1007/s10584-017-2059-0.
- Pathirana, A., Radhakrishnan, M., Quan, N. H. et al., 2018: Managing urban water systems with significant adaptation deficits unified framework for secondary cities: Part II conceptual framework. *Clim. Change*, **149**, 43–56.
- Patterson, J., and Coauthors, 2017: Exploring the governance and politics of transformations towards sustainability. *Environ. Innov. Soc. Transitions*, **24**, 1–16, doi:10.1016/j.eist.2016.09.001. http://linkinghub.elsevier.com/retrieve/pii/S2210422416300843 (Accessed May 26, 2018).
- Patz, J. A., and Coauthors, 2004: Unhealthy landscapes: Policy recommendations on land use change and infectious disease emergence. *Environ. Health Perspect.*, **112**, 1092–1098, doi:10.1289/EHP.6877. http://www.ncbi.nlm.nih.gov/pubmed/15238283 (Accessed May 22, 2018).
- Paul, S., S. Ghosh, K. Rajendran, and R. Murtugudde, 2018: Moisture Supply From the Western Ghats Forests to Water Deficit East Coast of India. *Geophys. Res. Lett.*, **45**, 4337–4344.
- Paveglio, T. B., C. Kooistra, T. Hall, and M. Pickering, 2016: Residents 'Well-Being: What Factors Influence. **62**, 59–69.
- Payne, G., 2001: Urban land tenure policy options: titles or rights? *Habitat Int.*, **3**, 415–429. https://www.infona.pl/resource/bwmeta1.element.elsevier-f73bf0a7-8135-368b-bd9d-1f65e75b167b (Accessed November 3, 2018).
- Pearson, T. R. H., S. Brown, L. Murray, and G. Sidman, 2017: Greenhouse gas emissions from tropical forest degradation: an underestimated source. *Carbon Balance Manag.*, **12**, 3, doi:10.1186/s13021-017-0072-2.
- https://cbmjournal.biomedcentral.com/articles/10.1186/s13021-017-0072-2 (Accessed April 15, 2019).
- Pecl, G. T., and Coauthors, 2017: Biodiversity redistribution under climate change: Impacts on ecosystems and human well-being. *Science* (80-.)., doi:10.1126/science.aai9214.
- Peel, J., and H. M. Osofsky, 2017: A Rights Turn in Climate Change Litigation?†. *Transnational Environmental Law*.
- 32 Pelling, M., 2010: Adaptation to climate change: From resilience to transformation.
- 33 —, 2011: Adaptation to climate change: from resilience to transformation. Routledge, 203 pp.
 34 https://www.routledge.com/Adaptation-to-Climate-Change-From-Resilience-to-Transformation 35 1st-Edition/Pelling/p/book/9780415477505 (Accessed April 3, 2019).
- 36 —, and B. Wisner, 2012: African cities of hope and risk. *Disaster Risk Reduction: Cases from Urban Africa*.
- Pendrill, F., M. Persson, J. Godar, and T. Kastner, 2019: Deforestation displaced: trade in forest-risk commodities and the prospects for a global forest transition. *Environ. Res. Lett.*, doi:10.1088/1748-9326/ab0d41. http://iopscience.iop.org/article/10.1088/1748-9326/ab0d41 (Accessed April 8, 2019).
- Pereira, H. M., and Coauthors, 2010: Scenarios for global biodiversity in the 21st century. *Science* (80-1)., 330, 1496–1501, doi:10.1126/science.1196624.
- Perera, N., E. Boyd Gill Wilkins, and R. Phillips Itty, 2015: *Literature Review on Energy Access and Adaptation to Climate Change*. London, 89 pp.
- https://assets.publishing.service.gov.uk/media/57a0896b40f0b652dd0001fe/LitRev-
- 47 Energy Access and Adaptation-Final-2.pdf (Accessed April 14, 2019).

- Pérez, I., M. A. Janssen, and J. M. Anderies, 2016: Food security in the face of climate change: Adaptive capacity of small-scale social-ecological systems to environmental variability. *Glob. Environ. Chang.*, **40**, 82–91, doi:https://doi.org/10.1016/j.gloenvcha.2016.07.005.
- Perry, J., 2015: Climate change adaptation in the world's best places: A wicked problem in need of immediate attention. *Landsc. Urban Plan.*, **133**, 1–11.
- Persha, L., and K. Andersson, 2014: Elite capture risk and mitigation in decentralized forest governance regimes. *Glob. Environ. Chang.*, **24**, 265–276, doi:10.1016/J.GLOENVCHA.2013.12.005. https://www.sciencedirect.com/science/article/pii/S0959378013002355 (Accessed October 3, 2018).
- Persha, L., A. Agrawal, and A. Chhatre, 2011: Social and Ecological Synergy: Local Rulemaking, Forest Livelihoods, and Biodiversity Conservation. *Science* (80-.)., 331, 1606–1608, doi:10.1126/science.1199343. http://www.sciencemag.org/cgi/doi/10.1126/science.1199343 (Accessed April 9, 2019).
- Persson, J., E. L. Johansson, and L. Olsson, 2018: Harnessing local knowledge for scientific knowledge production: challenges and pitfalls within evidence-based sustainability studies. *Ecol. Soc.*, **23**, art38, doi:10.5751/ES-10608-230438. https://www.ecologyandsociety.org/vol23/iss4/art38/ (Accessed April 8, 2019).
- Pert, P. L., R. Hill, K. Maclean, A. Dale, P. Rist, J. Schmider, L. Talbot, and L. Tawake, 2015: Mapping cultural ecosystem services with rainforest aboriginal peoples: Integrating biocultural diversity, governance and social variation. *Ecosyst. Serv.*, doi:10.1016/j.ecoser.2014.10.012.
- Von Peter, G., S. Von Dahlen, and S. Saxena, 2012: *Unmitigated disasters? New evidence on the macroeconomic cost of natural catastrophes*. www.bis.org (Accessed April 3, 2019).
- Pezzey, J. C. V., 2019: Why the social cost of carbon will always be disputed. *Wiley Interdiscip. Rev. Clim. Chang.*, **10**, 1–12, doi:10.1002/wcc.558.
- Pielke, R. A., G. Marland, R. A. Betts, T. N. Chase, J. L. Eastman, J. O. Niles, D. d. S. Niyogi, and S. W. Running, 2002: The influence of land-use change and landscape dynamics on the climate system: relevance to climate-change policy beyond the radiative effect of greenhouse gases.
 Philos. Trans. R. Soc. A Math. Phys. Eng. Sci., 360, 1705–1719, doi:10.1098/rsta.2002.1027. http://www.ncbi.nlm.nih.gov/pubmed/12460493 (Accessed May 18, 2018).
- Pieraccini, M., 2015: Rethinking participation in environmental decision-making: Epistemologies of marine conservation in South-East England. *J. Environ. Law*, **27**, 45–67, doi:10.1093/jel/equ035.
- Pierson, F. B., and C. J. Williams, 2016: Ecohydrologic Impacts of Rangeland Fire on Runoff and
 Erosion: A Literature Synthesis. US Dep. Agric. For. Serv. Rocky Mt. Res. Station. Gen. Tech.
 Rep. RMRS-GTR-351., 110 p.
- Pierson, F. B., C. J. Williams, S. P. Hardegree, M. A. Weltz, J. J. Stone, and P. E. Clark, 2011: Fire, plant invasions, and erosion events on Western Rangelands. *Rangel. Ecol. Manag.*, doi:10.2111/REM-D-09-00147.1.
- Pingali, P., 2015: Agricultural policy and nutrition outcomes getting beyond the preoccupation with staple grains. *Food Secur.*, doi:10.1007/s12571-015-0461-x.
- Pingali, P. L., 2012: Green Revolution: Impacts, limits, and the path ahead. *Proc. Natl. Acad. Sci.*, doi:10.1073/pnas.0912953109.
- Pinho, P., R. Maia, and A. Monterroso, 2007: The quality of Portuguese Environmental Impact Studies:
 The case of small hydropower projects. *Environ. Impact Assess. Rev.*, **27**, 189–205.
- Pistorius, T., S. Reinecke, and A. Carrapatoso, 2017: A historical institutionalist view on merging LULUCF and REDD+ in a post-2020 climate agreement. *Int. Environ. Agreements Polit. Law*
- 46 *Econ.*, **17**, 623–638, doi:10.1007/s10784-016-9330-0. http://link.springer.com/10.1007/s10784-016-9330-0 (Accessed May 22, 2018).

- Pittelkow, C. M., and Coauthors, 2015: Productivity limits and potentials of the principles of conservation agriculture. *Nature*, **517**, doi:10.1038/nature13809.
- Plambeck, E. L., C. Hope, and J. Anderson, 1997: The Page95 model: Integrating the science and economics of global warming. *Energy Econ.*, **19**, 77–101, doi:http://dx.doi.org/10.1016/S0140-9883(96)01008-0.
- Plummer, R., and J. Baird, 2013: Adaptive co-management for climate change adaptation: Considerations for the barents region. *Sustain.*, **5**, 629–642, doi:10.3390/su5020629.
- 8 Poff, N. L., and Coauthors, 2003: River flows and water wars: emerging science for environmental decision making. *Front. Ecol. Environ.*, **1**, 298–306, doi:10.1890/1540-9295(2003)001[0298:RFAWWE]2.0.CO;2. http://www.esajournals.org/doi/abs/10.1890/1540-9295(2003)001% 5B0298:RFAWWE% 5D2.0.CO;2 (Accessed May 24, 2018).
- Pokharel, P., and S. X. Chang, 2019: Manure pellet, woodchip and their biochars differently affect wheat yield and carbon dioxide emission from bulk and rhizosphere soils. *Sci. Total Environ.*, 659, 463–472, doi:10.1016/J.SCITOTENV.2018.12.380. https://www-sciencedirect-com.ezp.sub.su.se/science/article/pii/S0048969718352744?via%3Dihub (Accessed April 15, 2019).
- Popp, A., and Coauthors, 2014a: Land-use transition for bioenergy and climate stabilization: Model comparison of drivers, impacts and interactions with other land use based mitigation options. *Clim. Change*, doi:10.1007/s10584-013-0926-x.
- 20 —, and Coauthors, 2017: Land-use futures in the shared socio-economic pathways. *Glob. Environ.* 21 *Chang.*, **42**, 331–345, doi:10.1016/J.GLOENVCHA.2016.10.002.
- Popp, J., K. Peto, and J. Nagy, 2013: Pesticide productivity and food security. Areview. *Agron. Sustain. Dev.*, doi:10.1007/s13593-012-0105-x.
- Popp, J., Z. Lakner, M. Harangi-Rákos, and M. Fári, 2014b: The effect of bioenergy expansion: Food, energy, and environment. *Renew. Sustain. Energy Rev.*, doi:10.1016/j.rser.2014.01.056.
- Porras, I., and N. Asquith, 2018: Ecosystems, poverty alleviation and conditional transfers Guidance
 for practitioners. IIED, London, www.iied.org (Accessed November 1, 2018).
- Porter, J. R., L. Xie, A. J. Challinor, K. Cochrane, S. M. Howden, M. M. Iqbal, D. B. Lobell, and M. I.
 Travasso, 2014: Food security and food production systems. Climate Change 2014: Impacts,
 Adaptation, and Vulnerability. Part A: Global and Sectoral Aspects. Contribution of Working
 Group II to the Fifth Assessment Report of the Intergovernmental Panel on Climate Change, 485–
 533.
- Poudyal, M., B. S. Ramamonjisoa, N. Hockley, O. S. Rakotonarivo, J. M. Gibbons, R. Mandimbiniaina, A. Rasoamanana, and J. P. G. Jones, 2016: Can REDD+ social safeguards reach the "right" people? Lessons from Madagascar. *Glob. Environ. Chang.*, **37**, 31–42, doi:10.1016/j.gloenycha.2016.01.004.
- Premalatha, M., T. Abbasi, and S. A. Abbasi, 2014a: Wind energy: Increasing deployment, rising environmental concerns. *Renew. Sustain. Energy Rev.*, **31**, 270–288.
- 39 —, —, and —, 2014b: A critical view on the eco-friendliness of small hydroelectric installations. 40 *Sci. Total Environ.*, **481**, 638–643.
- Priefer, C., J. Jörissen, and O. Frör, 2017: Pathways to Shape the Bioeconomy. *Resources*, **6**, 10, doi:10.3390/resources6010010. http://www.mdpi.com/2079-9276/6/1/10 (Accessed May 23, 2018).
- 44 Prober, S. M., and Coauthors, 2017: Informing climate adaptation pathways in multi-use woodland landscapes using the values-rules-knowledge framework. *Agric. Ecosyst. Environ.*, **241**, 39–53, doi:10.1016/j.agee.2017.02.021. http://dx.doi.org/10.1016/j.agee.2017.02.021.
- 47 Prokopy, L. S., K. Floress, D. Klotthor-Weinkauf, and A. Baumgart-Getz, 2008: Determinants of

- agricultural best management practice adoption: Evidence from the literature. *J. Soil Water Conserv.*, **63**, 300–311, doi:10.2489/jswc.63.5.300.
- Prokopy, L. S., J. G. Arbuckle, A. P. Barnes, V. R. Haden, A. Hogan, M. T. Niles, and J. Tyndall, 2015: Farmers and Climate Change: A Cross-National Comparison of Beliefs and Risk Perceptions in High-Income Countries. *Environ. Manage.*, **56**, 492–504, doi:10.1007/s00267-015-0504-2.
- 6 http://link.springer.com/10.1007/s00267-015-0504-2 (Accessed May 29, 2018).
- Public Safety Canada, 2017: 2016-2017 Evaluation of the Disaster Financial Assistance Arrangements.
 Ottawa Canada, https://www.publicsafety.gc.ca/cnt/rsrcs/pblctns/vltn-dsstr-fnncl-ssstnc-2016-17/index-en.aspx (Accessed October 3, 2018).
- Puma, M. J., S. Bose, S. Y. Chon, and B. I. Cook, 2015: Assessing the evolving fragility of the global food system. *Environ. Res. Lett.*, doi:10.1088/1748-9326/10/2/024007.
- Pungetti, G., G. Oviedo, and D. Hooke, 2012: Sacred species and sites: advances in biocultural conservation. Cambridge University Press, 472 pp. https://books.google.co.uk/books?hl=en&lr=&id=14MhAwAAQBAJ&oi=fnd&pg=PR11&dq=S acred+species+and+sites:+Advances+in+biocultural+conservation&ots=eO4fsxYezZ&sig=Nrc6 dmXvHO2wUhGEqda1Wsxo4fw#v=onepage&q=Sacred species and sites%3A Advances in biocultural conservation&f=false (Accessed April 7, 2019).
- Purkus, Alexandra; Gawel, Erik; Thrän, D., 2012: *Bioenergy governance between market and government failures: A new institutional economics perspective*. Leipzig, 27 pp. http://hdl.handle.net/10419/64556 (Accessed April 11, 2019).
- Purkus, A., E. Gawel, and D. Thrän, 2018: Addressing uncertainty in decarbonisation policy mixes Lessons learned from German and European bioenergy policy. *Energy Res. Soc. Sci.*, **33**, 82–94, doi:10.1016/j.erss.2017.09.020. http://dx.doi.org/10.1016/j.erss.2017.09.020 (Accessed April 12, 2019).
- Pynegar, E. L., J. P. G. Jones, J. M. Gibbons, and N. M. Asquith, 2018: The effectiveness of Payments for Ecosystem Services at delivering improvements in water quality: lessons for experiments at the landscape scale. *PeerJ*, doi:10.7717/peerj.5753.
- Qasim, S., R. P. Shrestha, G. P. Shivakoti, and N. K. Tripathi, 2011: Socio-economic determinants of land degradation in Pishin sub-basin, Pakistan. *Int. J. Sustain. Dev. World Ecol.*, **18**, 48–54, doi:10.1080/13504509.2011.543844.
- Qin, Z., J. B. Dunn, H. Kwon, S. Mueller, and M. M. Wander, 2016: Soil carbon sequestration and land use change associated with biofuel production: Empirical evidence. *GCB Bioenergy*, doi:10.1111/gcbb.12237.
- Quan, J., and N. Dyer, 2008: Climate change and land tenure: The implications of climate change for land tenure and land policy. FAO L. Tenure Work. Pap.,. ftp://ftp.fao.org/docrep/fao/011/aj332e/aj332e00.pdf%5Cnhttp://files/4335/2146.html (Accessed May 23, 2018).
- 38 —, L. O. Naess, A. Newsham, A. Sitoe, and M. C. Fernandez, 2017: The political economy of
 39 REDD+ in mozambique: Implications for climate compatible development. *Mak. Clim. Compat.* 40 Dev. Happen, 151–181, doi:10.4324/9781315621579. https://eprints.soas.ac.uk/22587/ (Accessed
 41 May 23, 2018).
- 42 Quatrini, S., and N. D. Crossman, 2018: Most finance to halt desertification also benefits multiple ecosystem services: A key to unlock investments in Land Degradation Neutrality? *Ecosyst. Serv.*, doi:10.1016/j.ecoser.2018.04.003.
- 45 Quay, R., 2010: Anticipatory Governance. *J. Am. Plan. Assoc.*, **76**, 496–511, doi:10.1080/01944363.2010.508428.
- 47 Le Quesne, F., 2017: The role of insurance in integrated disaster and climate risk management: Evidence and lessons learned.

- Quinn, A. K., and Coauthors, 2018a: An analysis of efforts to scale up clean household energy for cooking around the world. *Energy Sustain. Dev.*, **46**, 1–10, doi:10.1016/j.esd.2018.06.011. http://creativecommons.org/licenses/by/4.0/(Accessed April 15, 2019).
- 4 —, and Coauthors, 2018b: An analysis of efforts to scale up clean household energy for cooking around the world. *Energy Sustain. Dev.*, **46**, 1–10, doi:10.1016/j.esd.2018.06.011.
- Quirion, P., 2009: Historic versus output-based allocation of GHG tradable allowances: A comparison. *Clim. Policy*, **9**, 575–592, doi:10.3763/cpol.2008.0618.
- Quisumbing, A. R., R. Meinzen-Dick, T. L. Raney, A. Croppenstedt, J. A. Behrman, and A. Peterman, 2014: Closing the Knowledge Gap on Gender in Agriculture. *Gender in Agriculture*, Springer Netherlands, Dordrecht, 3–27 http://link.springer.com/10.1007/978-94-017-8616-4_1 (Accessed April 2, 2019).
- Radeloff, V. C., and Coauthors, 2018: Rapid growth of the US wildland-urban interface raises wildfire risk. *Proc. Natl. Acad. Sci.*, **115**, 3314–3319.
- Radhakrishnan, M., Nguyen, H., Gersonius, B. et al., 2018: The planning and phasing of adaptation responses are essential to tackle uncertainties and ensure positive outcomes while adapting to changing circumstances. Understanding the evolution of coping and adaptation responses and their capacities is a prerequi. *Clim. Change*, **149**, 29–41. https://doi.org/10.1007/s10584-017-1999-8.
- Radhakrishnan, M., A. Pathirana, R. Ashley, and C. Zevenbergen, 2017: Structuring Climate
 Adaptation through Multiple Perspectives: Framework and Case Study on Flood Risk
 Management. *Water*, doi:10.3390/w9020129.
- Rahman, M.M., Khan, M.N.I., Hoque, A.K.F., Ahmed, I., 2014: Carbon stockin the Sundarbans mangrove forest: spatial variations in vegetation types and salinity zones. *Wetl. Ecol. Manag.*,.
- Rahman, H. M. T., S. K. Sarker, G. M. Hickey, M. Mohasinul Haque, and N. Das, 2014: Informal Institutional Responses to Government Interventions: Lessons from Madhupur National Park, Bangladesh. *Environ. Manage.*, **54**, 1175–1189, doi:10.1007/s00267-014-0325-8.
- 27 Rahman, M. A., 2018: Governance matters: climate change, corruption, and livelihoods in Bangladesh. 28 *Clim. Change*, **147**, 313–326, doi:10.1007/s10584-018-2139-9. https://doi.org/10.1007/s10584-018-2139-9.
- 30 Rajamani, L., 2011: The cancun climate agreements: Reading the text, subtext and tea leaves. *Int. Comp. Law Q.*, **60**, 499–519, doi:10.1017/S0020589311000078.
- Raju, K. V, A. Aziz, S. S. M. Sundaram, M. Sekher, S. P. Wani, and T. K. Sreedevi, 2008: *Guidelines*for Planning and Implementation of Watershed Development Program in India: A Review. Global
 Theme on Agroecosystems Report no. 48. International Crops Research Institute for the Semi-Arid
 Tropics, http://oar.icrisat.org/2353/ (Accessed April 4, 2019).
- Raleigh, C., H. J. Choi, and D. Kniveton, 2015: The devil is in the details: An investigation of the relationships between conflict, food price and climate across Africa. *Glob. Environ. Chang.*, doi:10.1016/j.gloenycha.2015.03.005.
- Ramnath, M., 2008: Surviving the Forest Rights Act: Between Scylla and Charybdis. *Econ. Polit. Wkly.*, 40 **43**, 37–42. https://www.epw.in/journal/2008/09/perspectives/surviving-forest-rights-act-between-scylla-and-charybdis.html (Accessed November 3, 2018).
- Ramos, J. M., 2014: Anticipatory governance: Traditions and trajectories for strategic design. *J. Futur. Stud.*, **19**, 35–52.
- Ranatunga, T., S. T. Y. Tong, Y. Sun, and Y. J. Yang, 2014: A total water management analysis of the Las Vegas Wash watershed, Nevada. *Phys. Geogr.*, doi:10.1080/02723646.2014.908763.
- Rao, N., 2017a: Assets, Agency and Legitimacy: Towards a Relational Understanding of Gender Equality Policy and Practice. *World Dev.*, **95**, 43–54, doi:10.1016/j.worlddev.2017.02.018.

- 1 https://linkinghub.elsevier.com/retrieve/pii/S0305750X15308810 (Accessed April 2, 2019).
- 2 ——, 2017b: Assets, Agency and Legitimacy: Towards a Relational Understanding of Gender Equality Policy and Practice. *World Dev.*, **95**, 43–54, doi:10.1016/j.worlddev.2017.02.018.
- Rao, N. D., and S. Pachauri, 2017: Energy access and living standards: some observations on recent trends. *Environ. Res. Lett.*, **12**, 025011, doi:10.1088/1748-9326/aa5b0d.
- 6 http://stacks.iop.org/1748-
- 7 9326/12/i=2/a=025011?key=crossref.695ec63a546756c629d9924c69c1a863 (Accessed November 16, 2018).
- Rasul, G., 2014: Food, water, and energy security in South Asia: A nexus perspective from the Hindu Kush Himalayan region{star, open}. *Environ. Sci. Policy*, doi:10.1016/j.envsci.2014.01.010.
- 11 —, and B. Sharma, 2016: The nexus approach to water–energy–food security: an option for adaptation to climate change. *Clim. Policy*, **16**, 682–702, doi:10.1080/14693062.2015.1029865. http://dx.doi.org/10.1080/14693062.2015.1029865.
- Rauken, T., P. K. Mydske, and M. Winsvold, 2014: Mainstreaming climate change adaptation at the local level. *Local Environ.*, **20**, 408–423, doi:10.1080/13549839.2014.880412.
- Ravera, F., I. Iniesta-Arandia, B. Martín-López, U. Pascual, and P. Bose, 2016: Gender perspectives in resilience, vulnerability and adaptation to global environmental change. *Ambio*, **45**, 235–247, doi:10.1007/s13280-016-0842-1. http://link.springer.com/10.1007/s13280-016-0842-1 (Accessed
- 19 April 2, 2019).
- Ray, B., and R. Shaw, 2016: Water Stress in the Megacity of Kolkata, India, and Its Implications for Urban Resilience. *Urban Disasters and Resilience in Asia*, Elsevier Inc., 317–336.
- Raza, W., and E. Poel, 2016: Impact and spill-over effects of an asset transfer program on malnutrition: Evidence from a randomized control trial in Bangladesh. doi:10.13140/RG.2.1.2283.0967.
- Reddy, M. G., K. A. Kumar, P. T. Rao, and O. Springate-Baginski, 2011: Issues related to Implementation of the Forest rights Act in Andhra Pradesh. *Econ. Polit. Wkly.*, 73–81.
- Reed, M., and Coauthors, 2010: What is Social Learning? Ecol. Soc., 15, r1, doi:Article.
- Reed, M. S., and Coauthors, 2014: Improving the link between payments and the provision of ecosystem services in agri-environment schemes. *Ecosyst. Serv.*, doi:10.1016/j.ecoser.2014.06.008.
- Reichardt, K., K. S. Rogge, and S. Negro, 2015: Unpacking the policy processes for addressing systemic problems: The case of the technological innovation system of offshore wind in Germany. *Work. Pap. Sustain. Innov. No. S 02/2015*, doi:10.1017/CBO9781107415324.004.
- Reid, H., 2016: Ecosystem- and community-based adaptation: learning from community-based natural resource management management. *Clim. Dev.*, **8**, 4–9, doi:10.1080/17565529.2015.1034233.
- Reisinger, A., P. Havlik, K. Riahi, O. van Vliet, M. Obersteiner, and M. Herrero, 2013: Implications of alternative metrics for global mitigation costs and greenhouse gas emissions from agriculture. *Clim. Change*, **117**, 677–690, doi:10.1007/s10584-012-0593-3. https://doi.org/10.1007/s10584-012-0593-3.
- Ren, Z., and Coauthors, 2016: Predicting malaria vector distribution under climate change scenarios in China: Challenges for malaria elimination. *Sci. Rep.*, **6**, 20604, doi:10.1038/srep20604. http://www.nature.com/articles/srep20604 (Accessed December 29, 2017).
- 41 Renn, O., and P. Schweizer, 2009: Inclusive Risk Governance: Concepts and. *Environ. Policy Gov.*, 42 **19**, 174–185, doi:10.1002/eet.
- Reyer, C. P. O., K. K. Rigaud, E. Fernandes, W. Hare, O. Serdeczny, and H. J. Schellnhuber, 2017:
 Turn down the heat: regional climate change impacts on development. *Regional Environmental Change*.
- 46 Riahi, K., and Coauthors, 2017: The Shared Socioeconomic Pathways and their energy, land use, and

- greenhouse gas emissions implications: An overview. *Glob. Environ. Chang.*, **42**, 153–168, doi:10.1016/J.GLOENVCHA.2016.05.009.
- Richards, M., Bruun, T.B., Campbell, B.M., Gregersen, L.E., Huyer, S. et al., 2015: *How countries plan to address agricultural adaptation and mitigation*. 1-8 pp.
- Richards, M., and Coauthors, 2017: High-resolution spatial modelling of greenhouse gas emissions from land-use change to energy crops in the United Kingdom. *GCB Bioenergy*, doi:10.1111/gcbb.12360.
- 8 Richards, P., 1985: Indigenous agricultural revolution: ecology and food production in west Africa.
 9 http://www.sidalc.net/cgi-
- bin/w xis.exe/?IsisScript=UACHBC.xis&method=post&formato=2&cantidad=1&expresion=mfn =053258 (Accessed April 7, 2019).
- Richter, B. D., and Coauthors, 2017: Opportunities for saving and reallocating agricultural water to alleviate water scarcity. *Water Policy*, doi:10.2166/wp.2017.143.
- Rietig, K., 2018: The Links Among Contested Knowledge, Beliefs, and Learning in European Climate Governance: From Consensus to Conflict in Reforming Biofuels Policy. *Policy Stud. J.*, **46**, 137–159, doi:10.1111/psj.12169. http://doi.wiley.com/10.1111/psj.12169 (Accessed April 12, 2019).
- Rights and Resources Initiative, 2015a: Who owns the world's land? A global baseline of formally recognized indigenous and community land rights. Washington D C, www.rightsandresources.org. (Accessed April 13, 2019).
- 20 —, 2015b: Who owns the world's land? A global baseline of formally recognized indigenous and community land rights. Washington D C,.
- 22 —, 2018a: At a Crossroads: Consequential Trends in Recognition of Community-based Forest
 23 Tenure From 2002-2017. *Rights Resour. Initiat.*, https://rightsandresources.org/en/publication/at24 a-crossroads-trends-in-recognition-of-community-based-forest-tenure-from-200225 2017/#.XLIQ3-gzY2w (Accessed April 13, 2019).
- 26 —, 2018b: At a Crossroads: Consequential Trends in Recognition of Community-based Forest Tenure From 2002-2017. *Rights Resour. Initiat.*,
- Rigon, A., 2014: Building Local Governance: Participation and Elite Capture in Slum-upgrading in Kenya. *Dev. Change*, **45**, 257–283, doi:10.1111/dech.12078. http://doi.wiley.com/10.1111/dech.12078 (Accessed October 3, 2018).
- Van Rijn, F., E. Bulte, and A. Adekunle, 2012: Social capital and agricultural innovation in Sub-Saharan Africa. *Agric. Syst.*, **108**, 112–122, doi:10.1016/j.agsy.2011.12.003.
- Riley, M., H. Sangster, H. Smith, R. Chiverrell, and J. Boyle, 2018: Will farmers work together for conservation? The potential limits of farmers' cooperation in agri-environment measures. *Land use policy*, **70**, 635–646, doi:10.1016/J.LANDUSEPOL.2017.10.049. https://www.sciencedirect.com/science/article/pii/S0264837717312759 (Accessed May 23, 2018).
- Ring, I., and C. Schröter-Schlaack, 2011: *Instruments mixes for biodiversity policies*. 119-144 pp.
- Ringler, E., A. Pašukonis, W. T. Fitch, L. Huber, W. Hödl, and M. Ringler, 2015: Flexible compensation of uniparental care: female poison frogs take over when males disappear. *Behav. Ecol.*, **26**, 1219–1225, doi:10.1093/beheco/arv069. https://academic.oup.com/beheco/article-lookup/doi/10.1093/beheco/arv069.
- del Río, P., and E. Cerdá, 2017: The missing link: The influence of instruments and design features on the interactions between climate and renewable electricity policies. *Energy Res. Soc. Sci.*, **33**, 49–58, doi:10.1016/j.erss.2017.09.010.
- Rivera-Ferre, M. G., and Coauthors, 2016: Local agriculture traditional knowledge to ensure food availability in a changing climate: revisiting water management practices in the Indo-Gangetic

- 1 Plains. Agroecol. Sustain. Food Syst., doi:10.1080/21683565.2016.1215368.
- 2 Roberts, J. T., 2017: How will we pay for loss and damage? *Ethics, Policy Environ.*, **20**, 208–226.
- 3 Roberts, M. J., and W. Schlenker, 2013: Identifying supply and demand elasticities of agricultural commodities: Implications for the US ethanol 4 mandate. Am. Econ. Rev.,
- 5 doi:10.1257/aer.103.6.2265.
- 6 Robinson, B. E., M. B. Holland, and L. Naughton-Treves, 2014: Does secure land tenure save forests?
- 7 A meta-analysis of the relationship between land tenure and tropical deforestation. Glob. Environ. 8 Chang.. 281–293. doi:10.1016/J.GLOENVCHA.2013.05.012.
- 9
- https://www.sciencedirect.com/science/article/pii/S0959378013000976 (Accessed May 23, 10 2018).
- Robledo-Abad, C., and Coauthors, 2017: Bioenergy production and sustainable development: science 11 12 base for policymaking remains limited. GCB Bioenergy, 9, 541–556, doi:10.1111/gcbb.12338.
- 13 Rocca, M. E., P. M. Brown, L. H. MacDonald, and C. M. Carrico, 2014: Climate change impacts on 14 fire regimes and key ecosystem services in Rocky Mountain forests. For. Ecol. Manage., 327, 15 290–305, doi:10.1016/j.foreco.2014.04.005.
- Rochecouste, J.-F., P. Dargusch, D. Cameron, and C. Smith, 2015: An analysis of the socio-economic 16 17 factors influencing the adoption of conservation agriculture as a climate change mitigation activity dryland production. 18 Australian grain 135. 20-30. Agric. Syst., doi:http://dx.doi.org/10.1016/j.agsy.2014.12.002. 19
- http://www.sciencedirect.com/science/article/pii/S0308521X1400170X. 20
- 21 Rocheleau, D., and D. Edmunds, 1997: Women, men and trees: Gender, power and property in forest 22 and agrarian landscapes. World Dev., 25, 1351–1371.
- 23 Rockström, Johan Steffen, W., and Coauthors, 2009: A safe operating space for humanity. Nature, 24 doi:10.1038/461472a.
- 25 Rockström, J., and Coauthors, 2009: A safe operating space for humanity. *Nature*, **461**, 472–475, 26 doi:10.1038/461472a.
- 27 -, and Coauthors, 2017: Sustainable intensification of agriculture for human prosperity and global 28 sustainability. Ambio, 46, 4–17.
- 29 Rocle, N., and D. Salles, 2018: "Pioneers but not guinea pigs": experimenting with climate change 30 adaptation in French coastal areas. *Policy Sci.*, doi:10.1007/s11077-017-9279-z.
- 31 Rodell, M., I. Velicogna, and J. S. Famiglietti, 2009: Satellite-based estimates of groundwater depletion 999-1002, 32 in India. Nature. 460. doi:10.1038/nature08238. 33 http://www.ncbi.nlm.nih.gov/pubmed/19675570 (Accessed May 18, 2018).
- 34 Rodríguez-Morales, J. E., 2018: Convergence, conflict and the historical transition of bioenergy for 35 transport in Brazil: The political economy of governance and institutional change. Energy Res. 36 324-335. doi:10.1016/j.erss.2018.05.031. 44. 37 https://linkinghub.elsevier.com/retrieve/pii/S2214629618305346 (Accessed April 13, 2019).
- 38 Rodriguez-Takeuchi, L., and K. S. Imai, 2013: Food price surges and poverty in urban colombia: New 39 evidence from household survey data. Food Policy, doi:10.1016/j.foodpol.2013.09.017.
- 40 Rodriguez-Ward, D., A. M. Larson, and H. G. Ruesta, 2018: Top-down, Bottom-up and Sideways: The 41 Multilayered Complexities of Multi-level Actors Shaping Forest Governance and REDD+ Arrangements in Madre de Dios, Peru. Environ. Manage., 62, 98-116, doi:10.1007/s00267-017-42 0982-5. http://link.springer.com/10.1007/s00267-017-0982-5 (Accessed October 15, 2018). 43
- Rodríguez, J., T. D. Beard Jr, E. Bennett, G. Cumming, S. Cork, J. Agard, A. Dobson, and G. Peterson, 44 2006: Trade-offs across space, time, and ecosystem services. Ecol. Soc., 11. 45
- Rodríguez Morales, J. E., and F. Rodríguez López, 2017: The political economy of bioenergy in the 46 47 United States: A historical perspective based on scenarios of conflict and convergence. *Energy*

- 1 Res. Soc. Sci., doi:10.1016/j.erss.2017.03.002.
- Roelich, K., and J. Giesekam, 2019: Decision making under uncertainty in climate change mitigation: introducing multiple actor motivations, agency and influence. *Clim. Policy*, **19**, 175–188, doi:10.1080/14693062.2018.1479238.
- Rogelj, J., and Coauthors, 2016: Paris Agreement climate proposals need a boost to keep warming well below 2 °C. *Nature*, **534**, 631–639, doi:10.1038/nature18307. http://www.nature.com/doifinder/10.1038/nature18307.
- Rogelj, J., and Coauthors, 2018: Mitigation pathways compatible with 1.5°C in the context of sustainable development. Global Warming of 1.5°C an IPCC special report on the impacts of global warming of 1.5°C above pre-industrial levels and related global greenhouse gas emission pathways, in the context of strengthening the global response to the threat of climate change http://www.ipcc.ch/report/sr15/.
- Rogge, K. S., and K. Reichardt, 2016: Policy mixes for sustainability transitions: An extended concept and framework for analysis. *Res. Policy*, doi:10.1016/j.respol.2016.04.004.
- Romijn, H. A., 2011: Land clearing and greenhouse gas emissions from Jatropha biofuels on African Miombo Woodlands. *Energy Policy*, **39**, 5751–5762, doi:10.1016/J.ENPOL.2010.07.041. https://www.sciencedirect.com/science/article/pii/S0301421510005719 (Accessed April 9, 2019).
- Roncoli, C., C. Jost, C. Perez, K. Moore, A. Ballo, S. Cissé, and K. Ouattara, 2007: Carbon sequestration from common property resources: Lessons from community-based sustainable pasture management in north-central Mali. *Agric. Syst.*, **94**, 97–109, doi:10.1016/j.agsy.2005.10.010. http://linkinghub.elsevier.com/retrieve/pii/S0308521X06001132 (Accessed November 3, 2018).
- Rosenthal, J., A. Quinn, A. P. Grieshop, A. Pillarisetti, and R. I. Glass, 2017: Clean cooking and the SDGs: Integrated analytical approaches to guide energy interventions for health and environment goals *\(\frac{1}{2} \), *\(\frac{1}{2} \), doi:10.1016/j.esd.2017.11.003. https://doi.org/10.1016/j.esd.2017.11.003 (Accessed April 15, 2019).
- Rosenzweig, C., and Coauthors, 2014: Assessing agricultural risks of climate change in the 21st century in a global gridded crop model intercomparison. *Proc. Natl. Acad. Sci.*, doi:10.1073/pnas.1222463110.
- Rosillo Callé, F., and F. X. Johnson, 2010a: Food versus fuel: an informed introduction to biofuels.

 Zed Books, 217 pp. http://www.diva-portal.org.ezp.sub.su.se/smash/record.jsf?pid=diva2%3A501125&dswid=-6156 (Accessed April 8, 2019).
- 34 —, and —, 2010b: Food versus fuel: an informed introduction to biofuels. Zed Books, 217 pp.
- Rosin, C., 2013: Food security and the justification of productivism in New Zealand. *J. Rural Stud.*, **29**, 50–58, doi:10.1016/j.jrurstud.2012.01.015.
- Roudier, P., B. Muller, P. Aquino, C. Roncoli, M. A. Soumaré, L. Batté, and B. Sultan, 2014: Climate Risk Management The role of climate forecasts in smallholder agriculture: Lessons from participatory research in two communities in Senegal. *Clim. Risk Manag.*, doi:10.1016/j.crm.2014.02.001.
- Rouillard, J., D. Benson, A. K. Gain, and C. Giupponi, 2017: Governing for the Nexus: Empirical, Theoretical and Normative Dimensions. *Water-energy-food Nexus Princ. Pract.*,.
- Rouillard, J. J., K. V. Heal, T. Ball, and A. D. Reeves, 2013: Policy integration for adaptive water governance: Learning from Scotland's experience. *Environ. Sci. Policy*, doi:10.1016/j.envsci.2013.07.003.
- Roy, J., and Coauthors, 2018: Sustainable Development, Poverty Eradication and Reducing Inequalities. *Global Warming of 1.5 °C an IPCC special report on the impacts of global warming*

- of 1.5 °C above pre-industrial levels and related global greenhouse gas emission pathways, in the context of strengthening the global response to the threat of climate change http://www.ipcc.ch/report/sr15/.
- Rozin, P., S. Scott, M. Dingley, J. K. Urbanek, H. Jiang, and M. Kaltenbach, 2011: Nudge to nobesity

 I: Minor changes in accessibility decrease food intake. *Judgm. Decis. Mak.*, **6**, 323–332. https://www.scopus.com/inward/record.uri?eid=2-s2.0-79960040698&partnerID=40&md5=4044400d8018add3e8a59f5558f9c460.
- Rudolph, D. L., J. F. Devlin, and L. Bekeris, 2015: Challenges and a strategy for agricultural BMP monitoring and remediation of nitrate contamination in unconsolidated aquifers. *Groundw. Monit. Remediat.*, doi:10.1111/gwmr.12103.
- Ruiz-Mercado, I., and O. Masera, 2015a: Patterns of Stove Use in the Context of Fuel-Device Stacking:
 Rationale and Implications. *Ecohealth*, **12**, 42–56, doi:10.1007/s10393-015-1009-4. https://link-springer-com.ezp.sub.su.se/content/pdf/10.1007%2Fs10393-015-1009-4.pdf (Accessed April 14, 2019).
- 15 —, and —, 2015b: Patterns of Stove Use in the Context of Fuel-Device Stacking: Rationale and Implications. *Ecohealth*, **12**, 42–56, doi:10.1007/s10393-015-1009-4.
- Rulli, M. C., A. Saviori, and P. D'Odorico, 2013: Global land and water grabbing. *Proc. Natl. Acad.*Sci., 110, 892–897, doi:10.1073/PNAS.1213163110.

 https://www.pnas.org/content/110/3/892.short (Accessed April 12, 2019).
- 20 —, D. Bellomi, A. Cazzoli, G. De Carolis, and P. D'Odorico, 2016: The water-land-food nexus of first-generation biofuels. *Sci. Rep.*, doi:10.1038/srep22521.
- Ryan, S. J., A. McNally, L. R. Johnson, E. A. Mordecai, T. Ben-Horin, K. Paaijmans, and K. D. Lafferty, 2015: Mapping Physiological Suitability Limits for Malaria in Africa Under Climate Change. *Vector-Borne Zoonotic Dis.*, **15**, 718–725, doi:10.1089/vbz.2015.1822. http://online.liebertpub.com/doi/10.1089/vbz.2015.1822 (Accessed December 29, 2017).
- Safriel, U., 2017: Land degradation neutrality (LDN) in drylands and beyond where has it come from and where does it go. *Silva Fenn.*, doi:10.14214/sf.1650.
- 28 —, and Z. Adeel, 2008: Development paths of drylands: thresholds and sustainability. *Sustain. Sci.*,
 29 3, 117–123, doi:10.1007/s11625-007-0038-5. http://link.springer.com/10.1007/s11625-007-0038-5 (Accessed April 8, 2019).
- Salehyan, I., and C. S. Hendrix, 2014: Climate shocks and political violence. *Glob. Environ. Chang.*, doi:10.1016/j.gloenycha.2014.07.007.
- Saluja, N and Singh, S., 2018: Coal-fired power plants set to get renewed push. *Economic Times*, June https://economictimes.indiatimes.com/industry/energy/power/coal-fired-power-plants-set-to-get-renewed-push/articleshow/64769464.cms.
- Salvati, L., and M. Carlucci, 2014: Zero Net Land Degradation in Italy: The role of socioeconomic and agro-forest factors. *J. Environ. Manage.*, **145**, 299–306, doi:10.1016/j.jenvman.2014.07.006.
- Salzman, J., G. Bennett, N. Carroll, A. Goldstein, and M. Jenkins, 2018: The global status and trends of Payments for Ecosystem Services. *Nat. Sustain.*, doi:10.1038/s41893-018-0033-0.
- Samaddar, S., M. Yokomatsu, F. Dayour, M. Oteng-Ababio, T. Dzivenu, M. Adams, and H. Ishikawa, 2015: Evaluating Effective Public Participation in Disaster Management and Climate Change Adaptation: Insights From Northern Ghana Through a User-Based Approach. *Risk, Hazards Cris. Public Policy*, **6**, 117–143, doi:10.1002/rhc3.12075. http://doi.wiley.com/10.1002/rhc3.12075 (Accessed May 22, 2018).
- Samanta, A., S. Ganguly, H. Hashimoto, S. Devadiga, E. Vermote, Y. Knyazikhin, R. R. Nemani, and R. B. Myneni, 2010: Amazon forests did not green-up during the 2005 drought. *Geophys. Res. Lett.*, 37.

- Samuwai, J., and J. . Hills, 2018: Assessing Climate Finance Readiness in the Asia-Pacific Region. 1– 18, doi:10.3390/su10041192.
- 3 Sánchez, B., A. Iglesias, A. McVittie, J. Álvaro-Fuentes, J. Ingram, J. Mills, J. P. Lesschen, and P. J.
- 4 Kuikman, 2016: Management of agricultural soils for greenhouse gas mitigation: Learning from
- 5 a case study in NE Spain. J. Environ. Manage., 170, 37–49,
- 6 doi:http://dx.doi.org/10.1016/j.jenvman.2016.01.003.
- 7 http://www.sciencedirect.com/science/article/pii/S0301479716300032.
- Sánchez, J. M. T., and R. C. Maseda, 2016: Forcing and avoiding change. Exploring change and continuity in local land-use planning in Galicia (Northwest of Spain) and The Netherlands. *Land* use policy. **50.** 74–82. doi:10.1016/J.LANDUSEPOL.2015.09.006.
- https://www.sciencedirect.com/science/article/pii/S0264837715002768 (Accessed May 23, 2018).
- Sanderson, T., G. Hertzler, T. Capon, and P. Hayman, 2016: A real options analysis of Australian wheat production under climate change. *Aust. J. Agric. Resour. Econ.*, **60**, 79–96, doi:10.1111/1467-8489.12104.
- Sandifer, P. A., A. E. Sutton-Grier, and B. P. Ward, 2015: Exploring connections among nature, biodiversity, ecosystem services, and human health and well-being: Opportunities to enhance health and biodiversity conservation. *Ecosyst. Serv.*, doi:10.1016/j.ecoser.2014.12.007.
- Sandstrom, S., and S. Juhola, 2017: Continue to blame it on the rain? Conceptualization of drought and failure of food systems in the Greater Horn of Africa. *Environ. Hazards*, **16**, 71–91.
- Santos, M. J., S. C. Dekker, V. Daioglou, M. C. Braakhekke, and D. P. van Vuuren, 2017: Modeling the Effects of Future Growing Demand for Charcoal in the Tropics. *Front. Environ. Sci.*, **5**, doi:10.3389/fenvs.2017.00028.
- 24 http://journal.frontiersin.org/article/10.3389/fenvs.2017.00028/full (Accessed April 5, 2019).
- Sanz, M. J., and Coauthors, 2017: Sustainable Land Management contribution to successful land-based climate change adaptation and mitigation. A Report of the Science-Policy Interface. Bonn, Germany, https://www.unccd.int/sites/default/files/documents/2017-09/UNCCD_Report_SLM.pdf (Accessed March 29, 2019).
- Sarap, K., T. K. Sarangi, and J. Naik, 2013: Implementation of Forest Rights Act 2006 in Odisha: process, constraints and outcome. *Econ. Polit. Wkly.*, 61–67.
- Sarzynski, A., 2015: Public participation, civic capacity, and climate change adaptation in cities. *Urban Clim.*, 14, 52–67, doi:10.1016/J.UCLIM.2015.08.002.
- https://www.sciencedirect.com/science/article/pii/S2212095515300158 (Accessed May 16 2018).
- Sassi, F., and Coauthors, 2018: Equity impacts of price policies to promote healthy behaviours. *The Lancet*.
- Satterthwaite, D., 2007: Climate Change and Urbanization: Effects and Implications for Urban Governance. http://www.un.org/esa/population/meetings/EGM_PopDist/P16_Satterthwaite.pdf (Accessed November 3, 2018).
- 40 —, D. Archer, S. Colenbrander, D. Dodman, J. Hardoy, and S. Patel, 2018: *Responding to climate change in cities and in their informal settlements and economies*. https://citiesipcc.org/wp-content/uploads/2018/03/Informality-background-paper-for-IPCC-Cities.pdf (Accessed November 3, 2018).
- Sauerwald, S., and M. W. Peng, 2013: Informal institutions, shareholder coalitions, and principal-principal conflicts. *Asia Pacific J. Manag.*, **30**, 853–870, doi:10.1007/s10490-012-9312-x.
- Savaresi, A., 2016: Journal of Energy & Samp; Natural Resources Law The Paris Agreement: a new beginning? *J. Energy Nat. Resour. Law*, **34**, 16–26, doi:10.1080/02646811.2016.1133983.

11

- http://www.tandfonline.com/action/journalInformation?journalCode=rnrl20 (Accessed May 22, 2018).
- Sayer, J. Margules, C., Boedhihartono, A., 2015: The Role of Citizen Science in Landscape and Seascape Approaches to Integrating Conservation and Development. *Land*, **4**, 1200–1212.
- Scarano, F. R., 2017: Ecosystem-based adaptation to climate change: concept, scalability and a role for conservation science. *Perspect. Ecol. Conserv.*, **15**, 65–73, doi:10.1016/j.pecon.2017.05.003.
- 7 Scarlat, N., and J.-F. Dallemand, 2011: Recent developments of biofuels/bioenergy sustainability 8 certification: Α global overview. Energy Policy. **39**. 1630-1646. 9 doi:10.1016/J.ENPOL.2010.12.039. https://www-sciencedirect-10 com.ezp.sub.su.se/science/article/pii/S0301421510009390 (Accessed May 23, 2018).

Schalatek, L., and S. Nakhooda, 2013: The Green Climate Fund. Clim. Financ. Fundam., 11, 1–4.

- 10 Conn.ezp.sub.su.se/science/article/pii/50301421310009390 (Accessed Way 23, 2016).
- Scheffran, J., E. Marmer, and P. Sow, 2012: Migration as a contribution to resilience and innovation in climate adaptation: Social networks and co-development in Northwest Africa. *Appl. Geogr.*, doi:10.1016/j.apgeog.2011.10.002.
- Scherr, S. J., S. Shames, and R. Friedman, 2012: From climate-smart agriculture to climate-smart landscapes. *Agric. Food Secur.*, **1**, 12, doi:10.1186/2048-7010-1-12. http://agricultureandfoodsecurity.biomedcentral.com/articles/10.1186/2048-7010-1-12 (Accessed December 21, 2017).
- Schick, A., C. Sandig, A. Krause, P. R. Hobson, S. Porembski, and P. L. Ibisch, 2018: People-Centered and Ecosystem-Based Knowledge Co-Production to Promote Proactive Biodiversity Conservation and Sustainable Development in Namibia. *Environ. Manage.*, **62**, 858–876, doi:10.1007/s00267-018-1093-7. http://link.springer.com/10.1007/s00267-018-1093-7 (Accessed April 8, 2019).
- Schlager, E., and E. Ostrom, 1992: Property-Rights Regimes and Natural Resources: A Conceptual Analysis. *Land Econ.*, **68**, 249, doi:10.2307/3146375. http://www.jstor.org/stable/3146375?origin=crossref (Accessed May 22, 2018).
- Schleussner, C. F., and Coauthors, 2016: Differential climate impacts for policy-relevant limits to global warming: The case of 1.5 °c and 2 °c. *Earth Syst. Dyn.*, **7**, 327–351, doi:10.5194/esd-7-327-2016.
- Schmalensee, R., and R. N. Stavins, 2017: Lessons learned from three decades of experience with cap and trade. *Rev. Environ. Econ. Policy*, **11**, 59–79, doi:10.1093/reep/rew017.
- Schmidhuber, J., and F. N. Tubiello, 2007: Global food security under climate change. *Proc. Natl. Acad. Sci. U. S. A.*, 104, 19703–19708, doi:10.1073/pnas.0701976104.
 http://www.ncbi.nlm.nih.gov/pubmed/18077404 (Accessed May 18, 2018).
- Schmitz, C., A. Biewald, H. Lotze-Campen, A. Popp, J. P. Dietrich, B. Bodirsky, M. Krause, and I. Weindl, 2012: Trading more food: Implications for land use, greenhouse gas emissions, and the food system. *Glob. Environ. Chang.*, doi:10.1016/j.gloenvcha.2011.09.013.
- Schmitz, O. J., and Coauthors, 2015: Conserving Biodiversity: Practical Guidance about Climate Change Adaptation Approaches in Support of Land-use Planning. *Source Nat. Areas J.*, **35**, 190–203, doi:10.3375/043.035.0120. https://depts.washington.edu/landecol/PDFS/Schmitz et al.2015.pdf (Accessed February 25, 2019).
- Schneider, L., and S. La Hoz Theuer, 2019: Environmental integrity of international carbon market mechanisms under the Paris Agreement. *Clim. Policy*, **19**, 386–400, doi:10.1080/14693062.2018.1521332.
- 43 https://www.tandfonline.com/doi/full/10.1080/14693062.2018.1521332 (Accessed March 17, 2019).
- Schröder, P., and Coauthors, 2018: Intensify production, transform biomass to energy and novel goods and protect soils in Europe—A vision how to mobilize marginal lands. *Sci. Total Environ.*, doi:10.1016/j.scitotenv.2017.10.209.

- Schultz, L., C. Folke, H. Österblom, and P. Olsson, 2015: Adaptive governance, ecosystem management, and natural capital. *Proc. Natl. Acad. Sci.*, doi:10.1073/pnas.1406493112.
- Schut, M., N. C. Soares, G. Van De Ven, and M. Slingerland, 2013: Multi-actor governance of sustainable biofuels in developing countries: The case of Mozambique.
- 5 doi:10.1016/j.enpol.2013.09.007. http://dx.doi.org/10.1016/j.enpol.2013.09.007 (Accessed April 12, 2019).
- De Schutter, O., 2011: How not to think of land-grabbing: three critiques of large-scale investments in farmland. *J. Peasant Stud.*, **38**, 249–279, doi:10.1080/03066150.2011.559008. http://www.tandfonline.com/action/journalInformation?journalCode=fjps20 (Accessed November 2, 2018).
- Schuur, E. A. G., and Coauthors, 2015: Climate change and the permafrost carbon feedback. *Nature*, 520, 171–179, doi:10.1038/nature14338. http://www.nature.com/articles/nature14338 (Accessed May 24, 2018).
- Schwartz, N. B., M. Uriarte, R. DeFries, V. H. Gutierrez-Velez, and M. A. Pinedo-Vasquez, 2017:

 Land-use dynamics influence estimates of carbon sequestration potential in tropical secondgrowth forest. *Environ. Res. Lett.*, 12, 074023, doi:10.1088/1748-9326/aa708b.

 http://stacks.iop.org/1748-
- 18 9326/12/i=7/a=074023?key=crossref.de820ae6e07cc2cc7d048a9a07b54c13 (Accessed May 22, 2018).
- Schwilch, G., and Coauthors, 2011: Experiences in monitoring and assessment of sustainable land management. *L. Degrad. Dev.*, **22**, 214–225, doi:10.1002/ldr.1040. http://doi.wiley.com/10.1002/ldr.1040 (Accessed April 9, 2019).
- Scott, C. A., S. A. Pierce, M. J. Pasqualetti, A. L. Jones, B. E. Montz, and J. H. Hoover, 2011: Policy and institutional dimensions of the water-energy nexus. *Energy Policy*, **39**, 6622–6630, doi:10.1016/j.enpol.2011.08.013.
- Scott, D., C. M. Hall, and S. Gössling, 2016: A report on the Paris Climate Change Agreement and its implications for tourism: Why we will always have Paris. *J. Sustain. Tour.*, **24**, 933–948.
- Seager, J., 2014: Disasters are gendered: What's new? *Reducing disaster: Early warning systems For climate change*, A. Singh and Z. Zommers, Eds., Springer, Dordrecht, 265–281.
- Seaman, J. A., G. E. Sawdon, J. Acidri, and C. Petty, 2014: The household economy approach.
 managing the impact of climate change on poverty and food security in developing countries. *Clim. Risk Manag.*, doi:10.1016/j.crm.2014.10.001.
- Selvaraju, R., 2011: Climate risk assessment and management in agriculture. *Build. Resil. Adapt. to Clim. Chang. Agric. Sect.*, doi:doi:10.1103/PhysRevD.64.104020.
- Selvaraju, R., 2012: Climate risk assessment and management in agriculture. Building Resilience for
 Adaptation to Climate change in the Agriculture Sector, Proceedings of a Joint FAO/OECD
 Workshop, April 23-24, 2012, V. Meybeck, A., Lankoski, J., Redfern S., Azzu, N., Gitz, Ed., 71–
 90
- https://www.researchgate.net/publication/303539375_Climate_risk_assessment_and_manageme nt_in_agriculture (Accessed February 25, 2019).
- Seng, D. C., 2013: Improving the Governance Context and Framework Conditions of Natural Hazard Early Warning Systems. *J. Integr. Disaster Risk Manag.*, doi:10.5595/idrim.2012.0020.
- Serrao-Neumann, S., B. P. Harman, and D. Low Choy, 2013: The Role of Anticipatory Governance in Local Climate Adaptation: Observations from Australia. *Plan. Pract. Res.*, doi:10.1080/02697459.2013.795788.
- F. Crick, B. Harman, G. Schuch, and D. L. Choy, 2015a: Maximising synergies between disaster risk reduction and climate change adaptation: Potential enablers for improved planning outcomes.
 Environ. Sci. Policy, 50, 46–61, doi:10.1016/j.envsci.2015.01.017.

- Harman, A. Leitch, and D. Low Choy, 2015b: Public engagement and climate adaptation: insights from three local governments in Australia. *J. Environ. Plan. Manag.*, **58**, 1196–1216, doi:10.1080/09640568.2014.920306.
- Seto, K. C., 2011: Exploring the dynamics of migration to mega-delta cities in Asia and Africa:
 Contemporary drivers and future scenarios. *Glob. Environ. Chang.*,
 doi:10.1016/j.gloenvcha.2011.08.005.
- Shaaban, M., L. Van Zwieten, S. Bashir, and et al, 2018: A concise review of biochar application to agricultural soils to improve soil conditions and fight pollution. *J. Environ. Manage.*, **228**, 429–440, doi:10.1016/J.JENVMAN.2018.09.006. https://www-sciencedirect-com.ezp.sub.su.se/science/article/pii/S0301479718309976?via%3Dihub (Accessed April 15, 2019).
- Sharples, J. J., and Coauthors, 2016a: Natural hazards in Australia: extreme bushfire. *Clim. Change*, 139, 85–99, doi:10.1007/s10584-016-1811-1. http://dx.doi.org/10.1007/s10584-016-1811-1.
- ——, and Coauthors, 2016b: Natural hazards in Australia: extreme bushfire. *Clim. Change*, **139**, 85–99, doi:10.1007/s10584-016-1811-1.
- Sheil, D., M. Boissière, and G. Beaudoin, 2015: Unseen sentinels: local monitoring and control in conservation's blind spots. *Ecol. Soc.*, **20**, art39, doi:10.5751/ES-07625-200239. http://www.ecologyandsociety.org/vol20/iss2/art39/(Accessed April 9, 2019).
- Sheng, J., X. Han, H. Zhou, and Z. Miao, 2016: Effects of corruption on performance: Evidence from the UN-REDD Programme. *Land use policy*, **59**, 344–350, doi:10.1016/j.landusepol.2016.09.014. https://linkinghub.elsevier.com/retrieve/pii/S026483771630134X (Accessed November 3, 2018).
- 22 Shiferaw, B., K. Tesfaye, M. Kassie, T. Abate, B. M. Prasanna, and A. Menkir, 2014: Managing 23 vulnerability to drought and enhancing livelihood resilience in sub-Saharan Africa: Technological, options. 24 institutional and policy Weather Clim. Extrem., 3. 67–79. 25 doi:10.1016/j.wace.2014.04.004. http://libcatalog.cimmyt.org/Download/cis/98992.pdf 26 (Accessed May 16, 2018).
- Shindell, D., and Coauthors, 2012: Simultaneously mitigating near-term climate change and improving human health and food security. *Science*, **335**, 183–189, doi:10.1126/science.1210026. http://www.ncbi.nlm.nih.gov/pubmed/22246768 (Accessed November 16, 2018).
- 30 Shogren, J. ., and L. . Taylor, 2008: On behavioural-environmental economics. *Rev. Environ. Econ. Policy*, **2**.
- Shreve, C. M., and I. Kelman, 2014: Does mitigation save? Reviewing cost-benefit analyses of disaster risk reduction. doi:10.1016/j.ijdrr.2014.08.004. https://pdfs.semanticscholar.org/2b43/95d2e6471b5bd3743b66eec6ae28b68a474c.pdf (Accessed

35 April 3, 2019).

- Shue, H., 2018a: Mitigation gambles: uncertainty, urgency and the last gamble possible. *Philos. Trans. R. Soc. A Math. Eng. Sci.*, **376**, 20170105, doi:10.1098/rsta.2017.0105. http://rsta.royalsocietypublishing.org/lookup/doi/10.1098/rsta.2017.0105 (Accessed March 30, 2019).
- 40 ——, 2018b: Mitigation gambles: uncertainty, urgency and the last gamble possible. *Philos. Trans. R. Soc. A Math. Eng. Sci.*, **376**, 20170105, doi:10.1098/rsta.2017.0105.
- Shvidenko, A. Z., D. G. Shchepashchenko, E. A. Vaganov, A. I. Sukhinin, S. S. Maksyutov, I. McCallum, and I. P. Lakyda, 2012: Impact of wildfire in Russia between 1998–2010 on ecosystems and the global carbon budget. *Dokl. Earth Sci.*, **441**, 1678–1682, doi:10.1134/s1028334x11120075.
- Siahaya, M. E., T. R. Hutauruk, H. S. E. S. Aponno, J. W. Hatulesila, and A. B. Mardhanie, 2016:
 Traditional ecological knowledge on shifting cultivation and forest management in East Borneo,
 Indonesia. *Int. J. Biodivers. Sci. Ecosyst. Serv. Manag.*, 12, 14–23,

- doi:10.1080/21513732.2016.1169559.
- 2 https://www.tandfonline.com/doi/full/10.1080/21513732.2016.1169559 (Accessed April 8, 2019).
- Siddig, E. F. A., K. El Harizi, and B. Prato, 2007: Managing Conflict Over Natural Resources in Greater Kordofan, Sudan: Some Recurrent Patterns and Governance Implications. *Int. Food Policy Res. Cent.*,.
- Siebert, A., 2016: Analysis of the future potential of index insurance in the West African Sahel using CMIP5 GCM results. *Clim. Change*, **134**, 15–28, doi:10.1007/s10584-015-1508-x. http://link.springer.com/10.1007/s10584-015-1508-x (Accessed May 16, 2018).
- Siegmeier, J., and Coauthors, 2018: The fiscal benefits of stringent climate change mitigation: an overview. **3062**, doi:10.1080/14693062.2017.1400943.
- Sietz, D., L. Fleskens, and L. C. Stringer, 2017: Learning from Non-Linear Ecosystem Dynamics Is Vital for Achieving Land Degradation Neutrality. *L. Degrad. Dev.*, **28**, 2308–2314, doi:10.1002/ldr.2732.
- Sigurdsson, J. H., L. A. Walls, and J. L. Quigley, 2001: Bayesian belief nets for managing expert judgement and modelling reliability. *Qual. Reliab. Eng. Int.*, **17**, 181–190, doi:10.1002/qre.410.
- Silva-Olaya, A. M., C. E. P. Cerri, S. Williams, C. C. Cerri, C. A. Davies, and K. Paustian, 2017:
 Modelling SOC response to land use change and management practices in sugarcane cultivation in South-Central Brazil. *Plant Soil*, doi:10.1007/s11104-016-3030-y.
- Silva, R. A., and Coauthors, 2013: Global premature mortality due to anthropogenic outdoor air pollution and the contribution of past climate change. *Environ. Res. Lett.*, doi:10.1088/1748-9326/8/3/034005.
- 23 —, and Coauthors, 2016: The effect of future ambient air pollution on human premature mortality to 2100 using output from the ACCMIP model ensemble. *Atmos. Chem. Phys.*, doi:10.5194/acp-16-25 9847-2016.
- Silvano, R. A. M., and J. Valbo-Jørgensen, 2008: Beyond fishermen's tales: contributions of fishers' local ecological knowledge to fish ecology and fisheries management. *Environ. Dev. Sustain.*, 10, 657–675, doi:10.1007/s10668-008-9149-0. http://link.springer.com/10.1007/s10668-008-9149-0 (Accessed November 4, 2018).
- 30 Silveira, S., and F. X. Johnson, 2016: Navigating the transition to sustainable bioenergy in Sweden and Brazil: Lessons learned in a European and International context. *Energy Res. Soc. Sci.*, **13**, 180–193, doi:10.1016/j.erss.2015.12.021. https://linkinghub.elsevier.com/retrieve/pii/S2214629615300839 (Accessed April 13, 2019).
- 34 Silvertown, J., 2009: A new dawn for citizen science. 467–471, doi:10.1016/j.tree.2009.03.017.
- Simonet, G., J. Subervie, D. Ezzine-de-Blas, M. Cromberg, and A. E. Duchelle, 2019: Effectiveness of a REDD+ Project in Reducing Deforestation in the Brazilian Amazon. *Am. J. Agric. Econ.*, **101**, 211–229, doi:10.1093/ajae/aay028. https://academic.oup.com/ajae/article/101/1/211/5039934 (Accessed March 9, 2019).
- Sindhu, S., V. Nehra, and S. Luthra, 2017: Investigation of feasibility study of solar farms deployment using hybrid AHP-TOPSIS analysis: Case study of India. *Renew. Sustain. Energy Rev.*, **73**, 496–511.
- Singh, R., P. M. Reed, and K. Keller, 2015: Many-objective robust decision making for managing an ecosystem with a deeply uncertain threshold response. *Ecol. Soc.*, **20**.
- Singh, R. K., S. M. Hussain, T. Riba, A. Singh, E. Padung, O. Rallen, Y. J. Lego, and A. K. Bhardwaj, 2018: Classification and management of community forests in Indian Eastern Himalayas:
- implications on ecosystem services, conservation and livelihoods. *Ecol. Process.*, **7**, 27, doi:10.1186/s13717-018-0137-5.
- https://ecologicalprocesses.springeropen.com/articles/10.1186/s13717-018-0137-5 (Accessed

- 1 April 25, 2019).
- Singh, S. P., and M. Swanson, 2017: How issue frames shape beliefs about the importance of climate change policy across ideological and partisan groups. *PLoS One*, **12**, doi:10.1371/journal.pone.0181401.
- Slater, R., 2011: Cash transfers, social protection and poverty reduction. *Int. J. Soc. Welf.*,
 doi:10.1111/j.1468-2397.2011.00801.x.
- Smeets, E., F. X. Johnson, and G. Ballard-Tremeer, 2012a: Traditional and Improved Use of Biomass for Energy in Africa. *Bioenergy for Sustainable Development in Africa*, Springer Netherlands, Dordrecht, 3–12 http://www.springerlink.com/index/10.1007/978-94-007-2181-4_1 (Accessed April 14, 2019).
- 11 —, —, and —, 2012b: Traditional and Improved Use of Biomass for Energy in Africa.

 12 *Bioenergy for Sustainable Development in Africa*, Springer Netherlands, Dordrecht, 3–12.
- Smith, C. B., 2011: Adaptive management on the central Platte River. *J Env. Manag.*, **92**, 1414–1419.
- Smith, H. E., F. Eigenbrod, D. Kafumbata, M. D. Hudson, and K. Schreckenberg, 2015: Criminals by necessity: the risky life of charcoal transporters in Malawi. *For. Trees Livelihoods*, **24**, 259–274, doi:10.1080/14728028.2015.1062808.
- 17 http://www.tandfonline.com/doi/full/10.1080/14728028.2015.1062808 (Accessed November 16, 2018).
- Smith, K. R., and Coauthors, 2014a: Millions Dead: How Do We Know and What Does It Mean?

 Methods Used in the Comparative Risk Assessment of Household Air Pollution. *Annu. Rev.*Public Health, 35, 185–206, doi:10.1146/annurev-publhealth-032013-182356. http://www.annualreviews.org/doi/10.1146/annurev-publhealth-032013-182356 (Accessed May 23, 2018).
- Smith, P., and J. E. Olesen, 2010: Synergies between the mitigation of, and adaptation to, climate change in agriculture. *J. Agric. Sci.*, **148**, 543–552.
- Smith, P., and Coauthors, 2007: Policy and technological constraints to implementation of greenhouse gas mitigation options in agriculture. *Agric. Ecosyst. Environ.*, doi:10.1016/j.agee.2006.06.006.
- Smith, P., and Coauthors, 2014b: Chapter 11 Agriculture, forestry and other land use (AFOLU). http://pure.iiasa.ac.at/id/eprint/11115/ (Accessed April 25, 2019).
- Smith, P., and Coauthors, 2016: Biophysical and economic limits to negative CO2 emissions. *Nat. Clim. Chang.*, doi:10.1038/nclimate2870.
- Smucker, T. A., and E. E. Wangui, 2016: Gendered knowledge and adaptive practices: Differentiation and change in Mwanga District, Tanzania. *Ambio*, **45**, 276–286, doi:10.1007/s13280-016-0828-z. http://link.springer.com/10.1007/s13280-016-0828-z (Accessed April 2, 2019).
- Soizic Le Saout, and A. S. L. R. Michael Hoffmann, Yichuan Shi, Adrian Hughes, Cyril Bernard, Thomas
 M. Brooks, Bastian Bertzky, Stuart H.M. Butchart, Simon N. Stuart, Tim Badman, 2013: Protected
 areas and effective biodiversity conservation. *Science* (80-.)., 342, 803–805.
 http://www.lerf.eco.br/img/publicacoes/Science-2013-Areas Protegidas mundo.pdf (Accessed
 May 17, 2018).
- Sola, P., C. Ochieng, J. Yila, and M. Iiyama, 2016a: Links between energy access and food security in sub Saharan Africa: an exploratory review. *Food Secur.*, **8**, 635–642, doi:10.1007/s12571-016-0570-1. http://link.springer.com/10.1007/s12571-016-0570-1 (Accessed April 2, 2019).
- 43 —, —, and —, 2016b: Links between energy access and food security in sub Saharan Africa: an exploratory review. *Food Secur.*, **8**, 635–642, doi:10.1007/s12571-016-0570-1.
- Solomon, D., and J. Lehmann, 2017: Socio-economic scenarios of low hanging fruits for developing climate-smart biochar systems in Ethiopia: Biomass resource availability to sustainably improve soil fertility, agricultural productivity and food and nutrition security.

- 1 https://ecommons.cornell.edu/handle/1813/55321 (Accessed November 16, 2018).
- Somanathan, E., R. Prabhakar, and B. S. Mehta, 2009: Decentralization for cost-effective conservation.
 Proc. Natl. Acad. Sci., **106**, 4143–4147.
- Somanthan, E., and Coauthors, 2014: *15. National and Sub-national Policies and Institutions.* 1141-1206 pp.
- Song, X.-P., M. C. Hansen, S. V. Stehman, P. V. Potapov, A. Tyukavina, E. F. Vermote, and J. R. Townshend, 2018: Global land change from 1982 to 2016. *Nature*, **560**, 639–643, doi:10.1038/s41586-018-0411-9. http://www.nature.com/articles/s41586-018-0411-9 (Accessed April 14, 2019).
- Sonnino, R., C. Lozano Torres, and S. Schneider, 2014: Reflexive governance for food security: The example of school feeding in Brazil. *J. Rural Stud.*, **36**, 1–12, doi:10.1016/j.jrurstud.2014.06.003.
- Sorice, M. G., C. Josh Donlan, K. J. Boyle, W. Xu, and S. Gelcich, 2018: Scaling participation in payments for ecosystem services programs. *PLoS One*, doi:10.1371/journal.pone.0192211.
- Sorokin, A., A. Bryzzhev, A. Strokov, A. Mirzabaev, T. Johnson, and S. V. Kiselev, 2015: The Economics of land degradation in Russia. *Economics of Land Degradation and Improvement A Global Assessment for Sustainable Development*.
- Sovacool, B. K., 2018: Bamboo Beating Bandits: Conflict, Inequality, and Vulnerability in the Political Ecology of Climate Change Adaptation in Bangladesh. *World Dev.*, **102**, 183–194, doi:10.1016/J.WORLDDEV.2017.10.014.
- 20 https://www.sciencedirect.com/science/article/pii/S0305750X17303285 (Accessed May 23, 2018).
- Sparrevik, M., C. Adam, V. Martinsen, and G. Cornelissen, 2015: Emissions of gases and particles from charcoal/biochar production in rural areas using medium-sized traditional and improved `retort' kilns. doi:10.1016/j.biombioe.2014.11.016.
 www.sciencedirect.com/http://www.elsevier.com/locate/biombioehttp://dx.doi.org/10.1016/j.bio

26 mbioe.2014.11.0160961-9534/ (Accessed April 15, 2019).

- Sparrow, R., A. Suryahadi, and W. Widyanti, 2013: Social health insurance for the poor: Targeting and impact of Indonesia's Askeskin programme. *Soc. Sci. Med.*, **96**, 264–271.
- Spence, A., W. Poortinga, and N. Pidgeon, 2012: The Psychological Distance of Climate Change. *Risk* Anal., 32, 957–972, doi:10.1111/j.1539-6924.2011.01695.x.
- Speranza, C. I., B. Kiteme, P. Ambenje, U. Wiesmann, and S. Makali, 2010: Indigenous knowledge related to climate variability and change: Insights from droughts in semi-arid areas of former Makueni District, Kenya. *Clim. Change*, **100**, 295–315, doi:10.1007/s10584-009-9713-0. http://link.springer.com/10.1007/s10584-009-9713-0 (Accessed January 2, 2018).
- Spoon, J., 2014: Quantitative, qualitative, and collaborative methods: approaching indigenous ecological knowledge heterogeneity. *Ecol. Soc.*, **19**, art33, doi:10.5751/ES-06549-190333. http://www.ecologyandsociety.org/vol19/iss3/art33/(Accessed April 7, 2019).
- Spracklen, D. V, S. R. Arnold, and C. M. Taylor, 2012: Observations of increased tropical rainfall preceded by air passage over forests. *Nature*, **489**, 282.
- Springmann, M., H. C. J. Godfray, M. Rayner, and P. Scarborough, 2016: Analysis and valuation of the health and climate change cobenefits of dietary change. *Proc. Natl. Acad. Sci.*, doi:10.1073/pnas.1523119113.
- Stattman, S., A. Gupta, L. Partzsch, P. Oosterveer, S. L. Stattman, A. Gupta, L. Partzsch, and P. Oosterveer, 2018a: Toward Sustainable Biofuels in the European Union? Lessons from a Decade of Hybrid Biofuel Governance. *Sustainability*, **10**, 4111, doi:10.3390/su10114111. http://www.mdpi.com/2071-1050/10/11/4111 (Accessed April 8, 2019).
- 47 —, —, —, —, and —, 2018b: Toward Sustainable Biofuels in the

- European Union? Lessons from a Decade of Hybrid Biofuel Governance. *Sustainability*, **10**, 4111, doi:10.3390/su10114111.
- Stattman, S. L., A. Gupta, and L. Partzsch, *Biofuels in the European Union: Can Hybrid Governance*Promote Sustainability? https://ecpr.eu/Filestore/PaperProposal/4562fec9-d9e6-4806-876b-17bfda3ff128.pdf (Accessed April 12, 2019).
- Stavi, I., and R. Lal, 2015: Achieving Zero Net Land Degradation: Challenges and opportunities. *J. Arid Environ.*, **112**, 44–51, doi:10.1016/j.jaridenv.2014.01.016.
- Stavropoulou, M., R. Holmes, and N. Jones, 2017: Harnessing informal institutions to strengthen social protection for the rural poor. *Glob. Food Sec.*, **12**, 73–79, doi:10.1016/j.gfs.2016.08.005.
- Steffen, W., and Coauthors, 2015: Planetary boundaries: Guiding human development on a changing planet. *Science* (80-.)., doi:10.1126/science.1259855.
- Stephens, S., R. Bell, and J. Lawrence, 2017: Applying Principles of Uncertainty within Coastal Hazard Assessments to Better Support Coastal Adaptation. *J. Mar. Sci. Eng.*, doi:10.3390/jmse5030040.
- Stephens, S. A., R. G. Bell, and J. Lawrence, 2018: Developing signals to trigger adaptation to sea-level rise. *Environ. Res. Lett.*, doi:10.1088/1748-9326/aadf96.
- Stern, N., 2007: *The economics of climate change*. Cambridge University Press, Cambridge, UK, and New York, NY, USA,.
- Stern, N., 2013: The Structure of Economic Modeling of the Potential Impacts of Climate Change:
 Grafting Gross Underestimation of Risk onto Already Narrow Science Models. *J. Econ. Lit.*, **51**,
 838–859, doi:10.1257/jel.51.3.838.
- Sternberg, T., 2012: Chinese drought, bread and the Arab Spring. *Appl. Geogr.*, doi:10.1016/j.apgeog.2012.02.004.
- 23 —, 2017: Climate hazards in Asian drylands. Climate Hazard Crises in Asian Societies and Environments.
- Stevanovic, M., and Coauthors, 2016: The impact of high-end climate change on agricultural welfare.

 Sci. Adv., 2, e1501452–e1501452, doi:10.1126/sciadv.1501452.

 http://advances.sciencemag.org/cgi/doi/10.1126/sciadv.1501452 (Accessed December 9, 2017).
- Stickler, M. M., H. Huntington, A. Haflett, S. Petrova, and I. Bouvier, 2017: Does de facto forest tenure affect forest condition? Community perceptions from Zambia. *For. Policy Econ.*, **85**, 32–45, doi:10.1016/j.forpol.2017.08.014.
- Stoa, R. B., 2015: Droughts, Floods, and Wildfires: Paleo Perspectives on Diaster Law in the Anthropocene. *Georg. Int. Environ. Law Rev.*, 27, 393–446. http://commons.cu-portland.edu/lawfaculty (Accessed October 3, 2018).
- Stone, B., J. J. Hess, and H. Frumkin, 2010: Urban form and extreme heat events: are sprawling cities more vulnerable to climate change than compact cities? *Environ. Health Perspect.*, **118**, 1425.
- Stone, J., J. Barclay, P. Simmons, P. D. Cole, S. C. Loughlin, P. Ramón, and P. Mothes, 2014: Risk reduction through community-based monitoring: the vigías of Tungurahua, Ecuador. *J. Appl. Volcanol.*, 3, 11, doi:10.1186/s13617-014-0011-9.
- http://appliedvolc.springeropen.com/articles/10.1186/s13617-014-0011-9 (Accessed December 11, 2017).
- Storbjörk, S., 2010: "It takes more to get a ship to change course": Barriers for organizational learning and local climate adaptation in Sweden. *J. Environ. Policy Plan.*, doi:10.1080/1523908X.2010.505414.
- Stringer, L. C., and A. J. Dougill, 2013: Channelling science into policy: Enabling best practices from research on land degradation and sustainable land management in dryland Africa. *J. Environ. Manage.*, **114**, 328–335, doi:10.1016/j.jenvman.2012.10.025.

- 1 —, J. C. Dyer, M. S. Reed, A. J. Dougill, C. Twyman, and D. Mkwambisi, 2009: Adaptations to
- climate change, drought and desertification: local insights to enhance policy in southern Africa. *Environ. Sci. Policy*, **12**, 748–765, doi:10.1016/J.ENVSCI.2009.04.002.
- https://www.sciencedirect.com/science/article/pii/S1462901109000604 (Accessed April 7, 2019).
- Stringer, L. C., and Coauthors, 2018: A New Framework to Enable Equitable Outcomes: Resilience and Nexus Approaches Combined. *Earth's Futur.*, **6**, 902–918, doi:10.1029/2017EF000694. http://doi.wiley.com/10.1029/2017EF000694 (Accessed April 7, 2019).
- Stupak, I., and K. Raulund-Rasmussen, 2016: Historical, ecological, and governance aspects of intensive forest biomass harvesting in Denmark. *Wiley Interdiscip. Rev. Energy Environ.*, **5**, 588–610, doi:10.1002/wene.206. http://doi.wiley.com/10.1002/wene.206 (Accessed April 12, 2019).
- ----, and Coauthors, 2016: A global survey of stakeholder views and experiences for systems needed to effectively and efficiently govern sustainability of bioenergy. *Wiley Interdiscip. Rev. Energy Environ.*, **5**, 89–118, doi:10.1002/wene.166. http://doi.wiley.com/10.1002/wene.166 (Accessed April 11, 2019).
- Sturm, M., M. Goldstein, H. P. Huntington, and T. Douglas, 2017: Using an option pricing approach to evaluate strategic decisions in a rapidly changing climate: Black Scholes and climate change. *Clim. Change*, **140**.
- Sturrock, R. N., S. J. Frankel, A. V. Brown, P. E. Hennon, J. T. Kliejunas, K. J. Lewis, J. J. Worrall,
 and A. J. Woods, 2011: Climate change and forest diseases. *Plant Pathol.*, 60, 133–149,
 doi:10.1111/j.1365-3059.2010.02406.x.
- Suckall, N., L. C. Stringer, and E. L. Tompkins, 2015: Presenting Triple-Wins? Assessing Projects That
 Deliver Adaptation, Mitigation and Development Co-benefits in Rural Sub-Saharan Africa.
 Ambio, 44, 34–41, doi:10.1007/s13280-014-0520-0.
- Sudmeier-Rieux, K., M. Fernández, J. C. Gaillard, L. Guadagno, and M. Jaboyedoff, 2017:
 Introduction: Exploring Linkages Between Disaster Risk Reduction, Climate Change Adaptation,
 Migration and Sustainable Development. Identifying Emerging Issues in Disaster Risk Reduction,
 Migration, Climate Change and Sustainable Development.
- Suich, H., C. Howe, and G. Mace, 2015: Ecosystem services and poverty alleviation: a review of the empirical links. *Ecosyst. Serv.*, **12**, 137–147.
- Sumiya, B., 2016: Energy Poverty in Context of Climate Change: What Are the Possible Impacts of Improved Modern Energy Access on Adaptation Capacity of Communities? *Int. J. Environ. Sci. Dev.*, 7, 7, doi:10.7763/IJESD.2016.V7.744. http://www.ijesd.org/vol7/744-E0006.pdf (Accessed April 14, 2019).
- Sun, K., and S. S. Chaturvedi, 2016: Forest conservation and climate change mitigation potential through REDD+ mechanism in Meghalaya, North Eastern India: a review. *Int. J. Sci. Environ. Technol.*, **5**, 3643–3650.
- Sunderlin, W., C. de Sassi, A. Ekaputri, M. Light, and C. Pratama, 2017: REDD+ Contribution to Well-Being and Income Is Marginal: The Perspective of Local Stakeholders. *Forests*, **8**, 125, doi:10.3390/f8040125. http://www.mdpi.com/1999-4907/8/4/125 (Accessed October 15, 2018).
- Sunderlin, W. D., and Coauthors, 2018: Creating an appropriate tenure foundation for REDD+: The record to date and prospects for the future. *World Dev.*, **106**, 376–392, doi:10.1016/J.WORLDDEV.2018.01.010.
- https://www.sciencedirect.com/science/article/pii/S0305750X18300202 (Accessed May 22, 2018).
- Sundström, A., 2016: Understanding illegality and corruption in forest governance. *J. Environ.*47

 Manage., 181, 779–790, doi:10.1016/j.jenvman.2016.07.020.
 48

 http://www.ncbi.nlm.nih.gov/pubmed/27444722 (Accessed November 3, 2018).

- Surminski, S., 2013: Private-sector adaptation to climate risk. *Nat. Clim. Chang.*, **3**, 943–945, doi:10.1038/nclimate2040.
- 3 Surminski, S., 2016: Submission to the UNFCCC Warsaw International Mechanism by the Loss and Damage Network.
- Surminski, S., L. M. Bouwer, and J. Linnerooth-Bayer, 2016: How insurance can support climate resilience. *Nat. Clim. Chang.*, **6**, 333–334, doi:10.1038/nclimate2979.
- Suzuki, R., 2012: Linking Adaptation and Mitigation through Community Forestry: Case Studies from Asia. RECOFTC The Center for People and Forests. 80 pp.
- Swanson, A., M. Kosmala, C. Lintott, and C. Packer, 2016: A generalized approach for producing, quantifying, and validating citizen science data from wildlife images. *Conserv. Biol.*, **30**, 520–531, doi:10.1111/cobi.12695. http://doi.wiley.com/10.1111/cobi.12695 (Accessed October 2, 2018).
- Tàbara, J. D., X. Dai, G. Jia, D. McEvoy, H. Neufeldt, A. Serra, S. Werners, and J. J. West, 2010: The climate learning ladder. A pragmatic procedure to support climate adaptation. *Environ. Policy Gov.*, **20**, 1–11, doi:10.1002/eet.530.
- Takama, T., S. Tsephel, and F. X. Johnson, 2012: Evaluating the relative strength of product-specific factors in fuel switching and stove choice decisions in Ethiopia. A discrete choice model of household preferences for clean cooking alternatives. *Energy Econ.*, **34**, 1763–1773, doi:10.1016/J.ENECO.2012.07.001. https://www-sciencedirect-com.ezp.sub.su.se/science/article/pii/S0140988312001375 (Accessed May 23, 2018).
- Tallis, H., P. Kareiva, M. Marvier, and A. Chang, 2008: An ecosystem services framework to support both practical conservation and economic development. *Proc. Natl. Acad. Sci.*, **105**, 9457–9464.
- Tanner, T., and Coauthors, 2015: Livelihood resilience in the face of climate change. *Nat. Clim. Chang.*, doi:10.1038/nclimate2431.
- Tao, H.-H., J. L. Snaddon, E. M. Slade, J.-P. Caliman, R. H. Widodo, Suhardi, and K. J. Willis, 2017: Long-term crop residue application maintains oil palm yield and temporal stability of production. *Agron. Sustain. Dev.*, 37, 33, doi:10.1007/s13593-017-0439-5. http://link.springer.com/10.1007/s13593-017-0439-5 (Accessed April 15, 2019).
- Taylor, R. G., and Coauthors, 2013: Ground water and climate change. *Nat. Clim. Chang.*, **3**, 322–329, doi:10.1038/nclimate1744. http://www.nature.com/articles/nclimate1744 (Accessed May 18, 2018).
- TEEB, T., 2009: The Economics of Ecosystems and Biodiversity for National and International Policy Makers—Summary: Responding to the Value of Nature 2009.
- Temper, L., and J. Martinez-Alier, 2013: The god of the mountain and Godavarman: Net Present Value, indigenous territorial rights and sacredness in a bauxite mining conflict in India. *Ecol. Econ.*, **96**, 79–87.
- Tengberg, A., and S. Valencia, 2018: Integrated approaches to natural resources management-Theory and practice. *L. Degrad. Dev.*, **29**, 1845–1857, doi:10.1002/ldr.2946. http://doi.wiley.com/10.1002/ldr.2946 (Accessed February 25, 2019).
- 40 —, F. Radstake, K. Zhang, and B. Dunn, 2016: Scaling up of Sustainable Land Management in the Western People's Republic of China: Evaluation of a 10-Year Partnership. *L. Degrad. Dev.*, **27**, 134–144, doi:10.1002/ldr.2270.
- Tengö, M., E. S. Brondizio, T. Elmqvist, P. Malmer, and M. Spierenburg, 2014: Connecting diverse knowledge systems for enhanced ecosystem governance: The multiple evidence base approach. *Ambio*, **43**, 579–591, doi:10.1007/s13280-014-0501-3.
- Tennigkeit, T., and W. Andreas, 2008: Working Paper An Assessment of the Potential for Carbon Finance in Rangelands.

- http://www.worldagroforestry.org/downloads/Publications/PDFS/WP15892.pdf (Accessed November 3, 2018).
- Termeer, C. J. A. M., A. Dewulf, and G. R. Biesbroek, 2017: Transformational change: governance interventions for climate change adaptation from a continuous change perspective. *J. Environ. Plan. Manag.*, doi:10.1080/09640568.2016.1168288.
- Terrazas, W. C. M., V. de S. Sampaio, D. B. de Castro, R. C. Pinto, B. C. de Albuquerque, M. Sadahiro, R. A. dos Passos, and J. U. Braga, 2015: Deforestation, drainage network, indigenous status, and geographical differences of malaria in the State of Amazonas. *Malar. J.*, **14**, 379, doi:10.1186/s12936-015-0859-0. http://www.malariajournal.com/content/14/1/379 (Accessed December 29, 2017).
- Tessler, Z. D., C. J. Vörösmarty, M. Grossberg, I. Gladkova, H. Aizenman, J. P. M. Syvitski, and E. Foufoula-Georgiou, 2015: Profiling risk and sustainability in coastal deltas of the world. *Science* (80-.)., doi:10.1126/science.aab3574.
- Thaker, M, Zambre, A. Bhosale, H., 2018: Wind farms have cascading impacts on ecosystems across trophic levels. *Nat. Ecol. Evol.*,.
- Thaler, R. H., and C. R. Sunstein, 2008: *Nudge: Improving decisions about health, wealth, and happiness.* 1-293 pp. https://www.scopus.com/inward/record.uri?eid=2-s2.0-84903035283&partnerID=40&md5=dcaa45ffc4e37961daa79f6dadadfb71.
- Thamo, T., and D. J. Pannell, 2016: Challenges in developing effective policy for soil carbon sequestration: perspectives on additionality, leakage, and permanence. *Clim. Policy*, **16**, 973–992, doi:10.1080/14693062.2015.1075372.
- 22 https://www.tandfonline.com/doi/full/10.1080/14693062.2015.1075372 (Accessed May 22, 2018).
- Theisen, O. M., H. Holtermann, and H. Buhaug, 2011: Climate Wars? Assessing the Claim That Drought Breeds Conflict. *Int. Secur.*, doi:10.1162/isec_a_00065.
- Theriault, V., M. Smale, and H. Haider, 2017a: How Does Gender Affect Sustainable Intensification of
 Cereal Production in the West African Sahel? Evidence from Burkina Faso. World Dev., 92, 177–
 doi:10.1016/J.WORLDDEV.2016.12.003.
- https://www.sciencedirect.com/science/article/pii/S0305750X16305575 (Accessed April 2, 2019).
- 31 —, —, and —, 2017b: How Does Gender Affect Sustainable Intensification of Cereal 32 Production in the West African Sahel? Evidence from Burkina Faso. *World Dev.*, **92**, 177–191, 33 doi:10.1016/J.WORLDDEV.2016.12.003.
- Thomas, A., and L. Benjamin, 2017: Policies and mechanisms to address climate-induced migration and displacement in Pacific and Caribbean small island developing states. *Int. J. Clim. Chang. Strateg. Manag.*, doi:10.1108/IJCCSM-03-2017-0055.
- Thomas, D. H. L., 1996: Fisheries tenure in an African floodplain village and the implications for management. *Hum. Ecol.*, **24**, 287–313.
- Thompson-Hall, M., E. R. Carr, and U. Pascual, 2016: Enhancing and expanding intersectional research for climate change adaptation in agrarian settings. *Ambio*, **45**, 373–382, doi:10.1007/s13280-016-0827-0. http://link.springer.com/10.1007/s13280-016-0827-0 (Accessed April 2, 2019).
- Thompson, I., B. Mackey, S. McNulty, and A. Mosseler, 2009: Forest resilience, biodiversity, and climate change. *Secretariat of the Convention on Biological Diversity, Montreal. Technical Series* no. 43. 1-67., Vol. 43 of, 1–67.
- 45 Thorén, H., and L. Olsson, 2017: Is resilience a normative concept? *Resilience*, 46 doi:10.1080/21693293.2017.1406842.
- Tidwell, J. H., and G. L. Allan, 2001: Fish as food: aquaculture's contribution: Ecological and economic impacts and contributions of fish farming and capture fisheries. *EMBO Rep.*, **2**, 958–963.

- 1 Tierney, J. E., C. C. Ummenhofer, and P. B. DeMenocal, 2015: Past and future rainfall in the Horn of 2 Africa. Sci. Adv., doi:10.1126/sciadv.1500682.
- 3 Tigchelaar, M., D. Battisti, R. . Naylor, and D. . Ray, 2018: Probability of globally synchronized maize 4 production shocks. Proc. Natl. Acad. Sci., 115, 6644–6649.
- Timberlake, T. J., and C. A. Schultz, 2017: Policy, practice, and partnerships for climate change 5 6 adaptation on US national forests. Clim. Change, doi:10.1007/s10584-017-2031-z.
- 7 Tittonell, P., 2014: Livelihood strategies, resilience and transformability in African agroecosystems. 8 Agric. Syst., 126, 3–14, doi:10.1016/j.agsy.2013.10.010.
- 9 Tjaden, N. B., J. E. Suk, D. Fischer, S. M. Thomas, C. Beierkuhnlein, and J. C. Semenza, 2017: 10 Modelling the effects of global climate change on Chikungunya transmission in the 21 st century. 11 Sci. Rep., doi:10.1038/s41598-017-03566-3.
- 12 Tompkins, E. L., and W. N. Adger, 2004: Does Adaptive Management of Natural Resources Enhance 13 Resilience to Climate Change? Ecol. Soc., 9, 10.
- 14 Torvanger, A., 2019a: Governance of bioenergy with carbon capture and storage (BECCS): accounting, 15 rewarding. and the Paris agreement. Clim. Policy. **19**. 329-341. 16 doi:10.1080/14693062.2018.1509044.
- 17 https://www.tandfonline.com/doi/full/10.1080/14693062.2018.1509044 (Accessed April 11, 18 2019).
- 19 -, 2019b: Governance of bioenergy with carbon capture and storage (BECCS): accounting, rewarding, 20 and the **Paris** agreement. Clim. Policy, 19, 329-341, 21 doi:10.1080/14693062.2018.1509044.
- 22 Tóth, G., T. Hermann, M. R. da Silva, and L. Montanarella, 2018: Monitoring soil for sustainable 23 development and land degradation neutrality. Environ. Monit. Assess., doi:10.1007/s10661-017-24 6415-3.
- 25 Totin, E., A. Segnon, M. Schut, H. Affognon, R. Zougmoré, T. Rosenstock, and P. Thornton, 2018: 26 Institutional Perspectives of Climate-Smart Agriculture: A Systematic Literature Review. 27 Sustainability, 10, 1990, doi:10.3390/su10061990. http://www.mdpi.com/2071-1050/10/6/1990 28 (Accessed October 15, 2018).
- 29 Toulmin, C., and J. Quan, 2000: Evolving land rights, policy and tenure in Africa. IIED, 324 pp. 30 www.iied.org (Accessed May 23, 2018).
- 31 Travis, W. R., 2013: Design of a severe climate change early warning system. Weather Clim. Extrem., 32 doi:10.1016/j.wace.2013.10.006.
- 33 Tribbia, J., and S. C. Moser, 2008: More than information: what coastal managers need to plan for 34 climate change. Environ. Sci. Policy, 11, 315–328, doi:10.1016/J.ENVSCI.2008.01.003. 35 https://www.sciencedirect.com/science/article/pii/S1462901108000130 (Accessed May 24, 36 2018).
- 37 Trieb, F., H. Müller-Steinhagen, and J. Kern, 2011: Financing concentrating solar power in the Middle 38 East and North Africa—Subsidy or investment? *Energy Policy*, **39**, 307–317.
- 39 Tschakert, P., 2007: Views from the vulnerable: Understanding climatic and other stressors in the Sahel. 40 Glob. Environ. Chang., 17, 381–396.
- 41 Tucker Lima, J. M., A. Vittor, S. Rifai, and D. Valle, 2017: Does deforestation promote or inhibit 42 malaria transmission in the Amazon? A systematic literature review and critical appraisal of 43 current evidence. Philos. Trans. R. Soc. Lond. B. Biol. Sci., 372, 20160125, 44 doi:10.1098/rstb.2016.0125. http://www.ncbi.nlm.nih.gov/pubmed/28438914 (Accessed 45 December 29, 2017).
- 46
 - Tularam, G., and M. Krishna, 2009: Long term consequences of groundwater pumping in Australia: A 47 review of impacts around the globe. J. Appl. Sci. Environ. Sanit., 4, 151-166. https://research-

- 1 repository.griffith.edu.au/handle/10072/29294 (Accessed March 29, 2019).
- 2 Turkelboom, F., and Coauthors, 2018: When we cannot have it all: Ecosystem services trade-offs in the 3 context of spatial planning. *Ecosyst. Serv.*, **29**, 566–578.
- 4 Turnhout, E., K. Neves, and E. de Liister, 2014: 'Measurementality'in biodiversity governance:
- knowledge, transparency, and the Intergovernmental Science-Policy Platform on Biodiversity and 5 6 Ecosystem Services (IPBES). Environ. Plan. A, 46, 581–597.
- 7 von Uexkull, N., M. Croicu, H. Fielde, and H. Buhaug, 2016: Civil conflict sensitivity to growing-8 season drought. Proc. Natl. Acad. Sci., doi:10.1073/pnas.1607542113.
- 9 Ulrich-Schad, J.D., Garcia de Jalon, S., Babin, N., Paper, A., P. L. S., 2017: Measuring and 10 understanding agricultural producers' adoption of nutrient best management practices. J. Soil 11 Water Conserv., 72, 506–518, doi:10.2489/jswc.72.5.506.
- 12 Umukoro, N., 2013: Poverty and Social Protection in Nigeria. J. Dev. Soc., 29, 305-322, doi:10.1177/0169796X13494281. 13
- 14 UNCCD/Science-Policy-Interface, 2016: Land in Balance The Scientific Conceptual Framework for 15 Land Degradation Neutrality The principles of LDN. Sci. Br.,.
- 16 UNCCD, 2015: Land Degradation Neutrality: The Target Setting Programme. 22 pp.
- UNEP, 2009: Secretariat of the Convention on Biological Diversity STATEMENT by AHMED 17 18
- DJOGHLAF EXECUTIVE SECRETARY at the Meeting of Steering Committee Global Form on 19 Oceans, Coasts and Islands. http://www.cbd.intsecretariat@cbd.int (Accessed October 31, 2018).
- 20 -, 2016: The Adaptation Finance Gap Report 2016.
- 21 UNFCCC, 2007: Climate Change: Impacts, Vulnerabilities and Adaptation in Developing Countries. 22 United Nations Framew. Conv. Clim. Chang., 68, doi:10.1029/2005JD006289.
- 23 —, 2018a: Paris Rulebook: Proposal by the President, Informal compilation of L-documents. 24 UNFCCC. https://unfccc.int/sites/default/files/resource/Informal Katowice. 25 Compilation proposal by the President rev.pdf (Accessed March 17, 2019).
- 26 -, 2018b: Paris Rulebook: Proposal by the President, Informal compilation of L-documents. 27 UNFCCC, Katowice,..
- 28 UNFCCC (United Nations Framework Convention on Climate Change), 2016: Paris Agreement. Paris 29 Agreem. - Pre 2020 Action,.
- 30 United Nations Environment Programme, 2017: The Emissions Gap Report 2017. 1-86 pp.
- 31 Urwin, K., and A. Jordan, 2008: Does public policy support or undermine climate change adaptation? 32 Exploring policy interplay across different scales of governance. Glob. Environ. Chang., 18, 180-
- 33 191, doi:10.1016/j.gloenvcha.2007.08.002.
- 34 Usher, P. J., 2000: Traditional Ecological Knowledge in Environmental Assessment and Management. 35 183-193 pp.
- 36 http://citeseerx.ist.psu.edu/viewdoc/download?doi=10.1.1.474.5055&rep=rep1&type=pdf 37 (Accessed April 15, 2019).
- 38 Uzun, B., and M. Cete, 2004: A Model for Solving Informal Settlement Issues in Developing Countries. 39 Planning, Valuat. Environ.,.
- 40 Valatin, G., D. Moseley, and N. Dandy, 2016: Insights from behavioural economics for forest 41 economics and environmental policy: Potential nudges to encourage woodland creation for and adaptation? 42 change mitigation For. Policy Econ..
- doi:10.1016/j.forpol.2016.06.012. 43
- 44 Valérie Masson-Delmotte, H.-O. Pörtner, J. Skea, P. Zhai, D. Roberts, and P. R. Shukla, 2018:
- 45 Intergovernmental Panel on Climate Change Global Warming of 1.50 C Report Summary for Policy Makers. 46

Subject to Copy-editing

- Valipour, A., T. Plieninger, Z. Shakeri, H. Ghazanfari, M. Namiranian, and M. J. Lexer, 2014: Traditional silvopastoral management and its effects on forest stand structure in northern Zagros, Iran. For. Ecol. Manage., 327, 221–230, doi:10.1016/j.foreco.2014.05.004.
- Vandersypen, K., A. C. T. Keita, Y. Coulibaly, D. Raes, and J. Y. Jamin, 2007: Formal and informal decision making on water management at the village level: A case study from the Office du Niger
- 6 irrigation scheme (Mali). Water Resour. Res., doi:10.1029/2006WR005132.
- Vanmaercke, M., and Coauthors, 2016a: How fast do gully headcuts retreat? *Earth-Science Rev.*, **154**, 8 336–355, doi:10.1016/J.EARSCIREV.2016.01.009.
- 9 https://www.sciencedirect.com/science/article/pii/S0012825216300083 (Accessed April 14, 2019).
- 11 ——, and Coauthors, 2016b: How fast do gully headcuts retreat? *Earth-Science Rev.*, **154**, 336–355, doi:10.1016/J.EARSCIREV.2016.01.009.
- Velthof, G. L., J. P. Lesschen, J. Webb, S. Pietrzak, Z. Miatkowski, M. Pinto, J. Kros, and O. Oenema,
 2014: The impact of the Nitrates Directive on nitrogen emissions from agriculture in the EU-27 during 2000-2008. *Sci. Total Environ.*, doi:10.1016/j.scitotenv.2013.04.058.
- 16 Vent, O., Sabarmatee, and N. Uphoff, 2017: The System of Rice Intensification and its impacts on 17 women: Reducing pain, discomfort, and labor in rice farming while enhancing households' food security. Women in Agriculture Worldwide: Key issues and practical approaches, A., Fletcher and 18 19 Routledge. London Kubik. Eds.. and New 20 https://books.google.co.za/books?id=myeTDAAAQBAJ&pg=PT7&lpg=PT7&dq=The+System +of+Rice+Intensification+and+its+impacts+on+women:+Reducing+pain,+discomfort,+and+lab 21 or+in+rice+farming+while+enhancing+households'+food+security.&source=bl&ots=43HYQDJ 22 23 eR (Accessed April 4, 2019).
- Venton, C. C., 2018: *The economics of resilience to drought*. https://www.usaid.gov/sites/default/files/documents/1867/Kenya_Economics_of_Resilience_Fin al_Jan_4_2018_-_BRANDED.pdf.
- Venton, C. C. C., C. Fitzgibbon, T. Shitarek, L. Coulter, and O. Dooley, 2012: *The Economics of Early Response and Disaster Resilience: Lessons from Kenya and Ethiopia*. 1-84 pp. http://collection.europarchive.org/tna/20121003151823/http://dfid.gov.uk/Documents/publications1/Econ-Ear-Rec-Res-Full-Report.pdf.
- Verburg, P. H., and Coauthors, 2015: Land system science and sustainable development of the earth system: A global land project perspective. *Anthropocene*, **12**, 29–41, doi:10.1016/j.ancene.2015.09.004.
- 34 Verbyla, D., 2011: Browning boreal forests of western North America. *Environ. Res. Lett.*, **6**, 41003.
- Verchot, L. V, and Coauthors, 2007: Climate change: linking adaptation and mitigation through agroforestry. *Mitig. Adapt. Strateg. Glob. Chang.*, **12**, 901–918.
- Verdegem, M. C. J., and R. H. Bosma, 2009: Water withdrawal for brackish and inland aquaculture, and options to produce more fish in ponds with present water use. *Water Policy*, **11**, 52–68.
- Vergara-Asenjo, G., and C. Potvin, 2014: Forest protection and tenure status: The key role of indigenous peoples and protected areas in Panama. *Glob. Environ. Chang.*, **28**, 205–215, doi:10.1016/J.GLOENVCHA.2014.07.002.
- https://www.sciencedirect.com/science/article/pii/S0959378014001289 (Accessed April 9, 2019).
- Verma, S., D. A. Kampman, P. van der Zaag, and A. Y. Hoekstra, 2009: Going against the flow: a critical analysis of inter-state virtual water trade in the context of India's National River Linking Program. *Phys. Chem. Earth, Parts A/B/C*, **34**, 261–269.
- Verschuuren, J., 2017: Towards a Regulatory Design for Reducing Emissions from Agriculture:
 Lessons from Australia's Carbon Farming Initiative. *Clim. Law*, **7**, 1–51, doi:10.1163/18786561-

- 1 00701001. http://booksandjournals.brillonline.com/content/journals/10.1163/18786561-00701001 (Accessed October 8, 2018). 2
- 3 Vervoort, J., and A. Gupta, 2018: Anticipating climate futures in a 1.5 °C era: the link between foresight 4 and governance. Curr. Opin. Environ. Sustain., doi:10.1016/j.cosust.2018.01.004.
- Verweij, M., and Coauthors, 2006: Clumsy solutions for a complex world: The case of climate change. 5 6 Public Adm., 84, 817–843, doi:10.1111/j.1467-9299.2006.00614.x.
- 7 Viige, M. J., and A. Gupta, 2014: Framing REDD+ in India: Carbonizing and centralizing Indian forest 8 governance? Environ. Sci. Policy, 38, 17–27.
- 9 Villagra, P., and C. Quintana, 2017: Disaster Governance for Community Resilience in Coastal Towns: 10 Chilean Case Studies, Int. J. Environ, Res. Public Health, 14, 1063, doi:10.3390/jierph14091063. 11 http://www.mdpi.com/1660-4601/14/9/1063.
- 12 Vincent, K., S. Besson, T. Cull, and C. Menzel, 2018: Sovereign insurance to incentivize the shift from 13 disaster response to adaptation to climate change—African Risk Capacity's Extreme Climate 14 Facility. Clim. Dev., 10, 385–388, doi:10.1080/17565529.2018.1442791.
- 15 Vira, B., B. Adams, C. Agarwal, S. Badiger, R. a Hope, J. Krishnaswamy, and C. Kumar, 2012: 16 Negotiating trade-offs. Econ. Polit. Wkly., 47, 67.
- 17 Vörösmarty, C. J., and Coauthors, 2010: Global threats to human water security and river biodiversity. **467**, doi:10.1038/nature09440. 18 555-561. 19 http://www.ncbi.nlm.nih.gov/pubmed/20882010 (Accessed May 25, 2018).
- 20 Voß, J.-P., and N. Amelung, 2016: Innovating public participation methods: Technoscientization and 21 reflexive engagement. Soc. Stud. Sci., 46, 749-772, doi:10.1177/0306312716641350.
- 22 Voß, J. P., and A. Simons, 2018: A novel understanding of experimentation in governance: co-23 producing innovations between "lab" and "field." *Policy Sci.*, doi:10.1007/s11077-018-9313-9.
- 24 Waas, T., J. Hugé, T. Block, T. Wright, F. Benitez-Capistros, and A. Verbruggen, 2014: Sustainability 25 assessment and indicators: Tools in a decision-making strategy for sustainable development. 26 Sustain., 6, 5512–5534, doi:10.3390/su6095512.
- 27 Wada, Y., L. P. H. van Beek, C. M. van Kempen, J. W. T. M. Reckman, S. Vasak, and M. F. P. Bierkens, 2010: Global depletion of groundwater resources. Geophys. Res. Lett., 37, n/a-n/a, 28 29 doi:10.1029/2010GL044571. http://doi.wilev.com/10.1029/2010GL044571 (Accessed May 18. 30 2018).
- 31 Wada, Y., A. K. Gain, and C. Giupponi, 2016: Measuring global water security towards sustainable 32 development goals. Environ. Res. Lett., 11, 2–13.
- 33 Waddock, S., 2013: The wicked problems of global sustainability need wicked (good) leaders and 34 wicked (good) collaboraative solutions. J. Manag. Glob. Sustain., 1, 35 doi:10.13185/JM2013.01106.
- 36 Wagenbrenner, N. S., M. J. Germino, B. K. Lamb, P. R. Robichaud, and R. B. Foltz, 2013: Wind erosion 37 from a sagebrush steppe burned by wildfire: Measurements of PM10 and total horizontal sediment 38 flux. Aeolian Res.. 25–36, doi:10.1016/j.aeolia.2012.10.003. 39 http://dx.doi.org/10.1016/j.aeolia.2012.10.003.
- 40 Wagner, G., 2013: Carbon Cap and Trade. Encycl. Energy, Nat. Resour. Environ. Econ., 1-3, 1-5, doi:10.1016/B978-0-12-375067-9.00071-1. 41
- 42 Waite, S. H., 2011: Blood Forests: Post Lacey Act, Why Cohesive Global Governance Is Essential to Extinguish the Market for Illegally Harvested Timber. Seattle J. Environ. Law, 2. 43 44 https://heinonline.org/HOL/Page?handle=hein.journals/sjel4&id=314&div=9&collection=journa 45 ls (Accessed November 2, 2018).
- Walker, W., and Coauthors, 2014: Forest carbon in Amazonia: the unrecognized contribution of 46 47 indigenous territories and protected natural areas. Carbon Manag., 5, 479-485,

- 1 doi:10.1080/17583004.2014.990680.
- 2 http://www.tandfonline.com/doi/full/10.1080/17583004.2014.990680 (Accessed April 11, 2019).
- 3 Walter, A., J. E. A. Seabra, P. G. Machado, B. de Barros Correia, and C. O. F. de Oliveira, 2018:
- 4 Sustainability of Biomass. *Biomass and Green Chemistry*, Springer International Publishing,
- 5 Cham, 191–219 http://link.springer.com/10.1007/978-3-319-66736-2_8 (Accessed April 8, 2019).
- Wam, H. K., N. Bunnefeld, N. Clarke, and O. Hofstad, 2016: Conflicting interests of ecosystem services: Multi-criteria modelling and indirect evaluation of trade-offs between monetary and non-monetary measures. *Ecosyst. Serv.*, doi:10.1016/j.ecoser.2016.10.003.
- Wang, C., J. Liu, J. Shen, D. Chen, Y. Li, B. Jiang, and J. Wu, 2018: Effects of biochar amendment on net greenhouse gas emissions and soil fertility in a double rice cropping system: A 4-year field experiment. *Agric. Ecosyst. Environ.*, **262**, 83–96, doi:10.1016/J.AGEE.2018.04.017.
- 13 https://www-sciencedirect-
- 14 com.ezp.sub.su.se/science/article/pii/S016788091830166X?via%3Dihub (Accessed April 15, 2019).
- Wang, S., and B. Fu, 2013: Trade-offs between forest ecosystem services. *For. Policy Econ.*, doi:10.1016/j.forpol.2012.07.014.
- Wang, X., G. Zhou, D. Zhong, X. Wang, Y. Wang, Z. Yang, L. Cui, and G. Yan, 2016: Life-table studies revealed significant effects of deforestation on the development and survivorship of
- 20 Anopheles minimus larvae. *Parasit. Vectors*, **9**, 323, doi:10.1186/s13071-016-1611-5.
- http://parasitesandvectors.biomedcentral.com/articles/10.1186/s13071-016-1611-5 (Accessed December 29, 2017).
- Ward, F. A., and M. Pulido-Velazquez, 2008: Water conservation in irrigation can increase water use. *Proc. Natl. Acad. Sci.*, **105**, 18215–18220.
- Ward, P. S., 2016: Transient poverty, poverty dynamics, and vulnerability to poverty: An empirical analysis using a balanced panel from rural China. *World Dev.*, **78**, 541–553, doi:10.1016/j.worlddev.2015.10.022.
- Warner, K., 2018: Coordinated approaches to large-scale movements of people: contributions of the Paris Agreement and the Global Compacts for migration and on refugees. *Popul. Environ.*, **39**, 384–401, doi:https://doi.org/10.1007/s11111-018-0299-1.
- Warner, K., and T. Afifi, 2011: Special issue ENVIRONMENTALLY INDUCED MIGRATION IN THE CONTEXT OF SOCIAL VULNERABILITY. *Int. Migr.*, doi:10.1111/j.1468-2435.2011.00697.x.
- Warner, K., and T. Afifi, 2014: Where the rain falls: Evidence from 8 countries on how vulnerable households use migration to manage the risk of rainfall variability and food insecurity. *Clim. Dev.*, doi:10.1080/17565529.2013.835707.
- 37 —, K. Van Der Geest, S. Kreft, S. Huq, S. Harmeling, K. Kusters, and A. De Sherbinin, 2012:
 38 Evidence from the frontlines of climate change: Loss and damage to communities despite coping
 39 and adaptation.
- 40 ——, Z. Zommers, A. Wreford, M. Hurlbert, D. Viner, J. Scantlan, K. Halsey, and C. Tamang, 2018: Characteristics of transformational adaptation in land-society-climate interactions. *Sustainability*,
- 42 —, and Coauthors, 2019: Characteristics of Transformational Adaptation in Climate-Land-Society Interactions. *Sustainability*, doi:10.3390/sul1020356.
- Wathore, R., K. Mortimer, and A. P. Grieshop, 2017: In-Use Emissions and Estimated Impacts of Traditional, Natural- and Forced-Draft Cookstoves in Rural Malawi. *Environ. Sci. Technol.*, **51**, 1929–1938, doi:10.1021/acs.est.6b05557. http://pubs.acs.org/doi/10.1021/acs.est.6b05557
- 47 (Accessed April 15, 2019).
- Watts, N., and Coauthors, 2015: Health and climate change: policy responses to protect public health.

- 1 *Lancet*, **386**, 1861–1914, doi:10.1016/S0140-6736(15)60854-6. 2 http://linkinghub.elsevier.com/retrieve/pii/S0140673615608546 (Accessed December 29, 2017).
- and Coauthors, 2018: The 2018 report of the Lancet Countdown on health and climate change:
 shaping the health of nations for centuries to come. *Lancet*, doi:10.1016/S0140-6736(18)32594 7.
- Weichselgartner, J., and I. Kelman, 2015: Geographies of resilience: Challenges and opportunities of a descriptive concept. *Prog. Hum. Geogr.*, doi:10.1177/0309132513518834.
- Weick, K. E., and K. M. Sutcliffe, 2001: *Managing the Unexpected. Resilient performance in a time of change.* 200 pp.
- Weitz, N., H. Carlsen, M. Nilsson, and K. Skånberg, 2017a: Towards systemic and contextual priority setting for implementing the 2030 Agenda. *Sustainability Science*.
- ——, C. Strambo, E. Kemp-Benedict, and M. Nilsson, 2017b: Closing the governance gaps in the water-energy-food nexus: Insights from integrative governance. *Glob. Environ. Chang.*, doi:10.1016/j.gloenvcha.2017.06.006.
- Welcomme, R. L., I. G. Cowx, D. Coates, C. Béné, S. Funge-Smith, A. Halls, and K. Lorenzen, 2010:
 Inland capture fisheries. *Philos. Trans. R. Soc. London B Biol. Sci.*, 365, 2881–2896.
- Wellesley, L., F. Preston, J. Lehne, and R. Bailey, 2017: Chokepoints in global food trade: Assessing the risk. *Res. Transp. Bus. Manag.*, doi:10.1016/j.rtbm.2017.07.007.
- Wenkel, K.-O., M. Berg, W. Mirschel, R. Wieland, C. Nendel, and B. Köstner, 2013: LandCaRe DSS
 An interactive decision support system for climate change impact assessment and the analysis of potential agricultural land use adaptation strategies. *J. Environ. Manage.*, 127, S168–S183, doi:10.1016/J.JENVMAN.2013.02.051.
- http://www.sciencedirect.com.ezp.sub.su.se/science/article/pii/S0301479713001497 (Accessed December 22, 2017).
- West, T. A. P., 2016: Indigenous community benefits from a de-centralized approach to REDD+ in Brazil. *Clim. Policy*, **16**, 924–939, doi:10.1080/14693062.2015.1058238. http://www.tandfonline.com/doi/full/10.1080/14693062.2015.1058238 (Accessed October 15, 2018).
- Westberg, C. J., and F. X. Johnson, 2013: *The Path Not Yet Taken: Bilateral Agreements to Promote*Sustainable Biofuels under the EU Renewable Energy Directive Stockholm Environment Institute,
 Working Paper 2013-02. Stockholm, www.sei.org (Accessed April 13, 2019).
- Westerling, A. L., H. G. Hidalgo, D. R. Cayan, and T. W. Swetnam, 2006: Warming and Earlier Spring Increase Western U.S. Forest Wildfire Activity. *Science* (80-.)., **313**, 940–943, doi:10.1126/SCIENCE.1128834.
- Weyant, C. L., and Coauthors, 2019a: Emission Measurements from Traditional Biomass Cookstoves in South Asia and Tibet. *Environ. Sci. Technol.*, **53**, 3306–3314, doi:10.1021/acs.est.8b05199. http://pubs.acs.org/doi/10.1021/acs.est.8b05199 (Accessed April 14, 2019).
- 38 —, and Coauthors, 2019b: Emission Measurements from Traditional Biomass Cookstoves in South Asia and Tibet. *Environ. Sci. Technol.*, **53**, 3306–3314, doi:10.1021/acs.est.8b05199.
- Wheaton, E., and S. Kulshreshtha, 2017: Environmental sustainability of agriculture stressed by changing extremes of drought and excess moisture: A conceptual review. *Sustain.*, **9**, doi:10.3390/su9060970.
- Wheeler, T., and J. Von Braun, 2013: Climate change impacts on global food security. *Science* (80-.)., doi:10.1126/science.1239402.
- Whitaker, J., and Coauthors, 2018: Consensus, uncertainties and challenges for perennial bioenergy crops and land use. *GCB Bioenergy*, doi:10.1111/gcbb.12488.
- White, B., S. M. Borras, R. Hall, I. Scoones, and W. Wolford, 2012: The new enclosures: Critical

- 1 perspectives on corporate land deals. *J. Peasant Stud.*, **39**, 619–647, doi:10.1080/03066150.2012.691879.
- White, J., and J. Morton, 2005: Mitigating impacts of HIV/AIDS on rural livelihoods: NGO experiences in sub-Saharan Africa. *Dev. Pract.*, **15**, 186–199, doi:10.1080/09614520500041757. http://www.tandfonline.com/doi/abs/10.1080/09614520500041757 (Accessed April 7, 2019).
- Whitmee, S., and Coauthors, 2015: Safeguarding human health in the Anthropocene epoch: Report of the Rockefeller Foundation-Lancet Commission on planetary health. *Lancet*, doi:10.1016/S0140-6736(15)60901-1.
- Wiebe, K., and Coauthors, 2015a: Climate change impacts on agriculture in 2050 under a range of plausible socioeconomic and emissions scenarios. *Environ. Res. Lett.*, **10**, 085010, doi:10.1088/1748-9326/10/8/085010. http://stacks.iop.org/1748-
- 12 9326/10/i=8/a=085010?key=crossref.acb559d1aa179071d5d2466fd63ceb3b (Accessed April 12, 2019).
- ----, and Coauthors, 2015b: Climate change impacts on agriculture in 2050 under a range of plausible socioeconomic and emissions scenarios. *Environ. Res. Lett.*, **10**, 085010, doi:10.1088/1748-9326/10/8/085010.
- Wiebe, K., and Coauthors, 2018: *Scenario development and foresight analysis: Exploring options to inform choices.*
- Wiggering, H., and U. Steinhardt, 2015: A conceptual model for site-specific agricultural land-use. 20 *Ecol. Modell.*, **295**, 42–46, doi:10.1016/j.ecolmodel.2014.08.011.
- Wilby, R. L., and S. Dessai, 2010: Robust adaptation to climate change. *Weather*, **65**, 180–185, doi:http://dx.doi.org/10.1002/wea.543.
- Wilkes, A., A. Reisinger, E. Wollenberg, and S. Van Dijk, 2017: Measurement, reporting and verification of livestock GHG emissions by developing countries in the UNFCCC: current practices and opportunities for improvement. *CCAFS Rep. No. 17*, www.ccafs.cgiar.org.
- Wilkinson, E., 2018: Forecasting hazards: averting disasters early action at scale.
- Wilkinson, E., L. Weingärtner, R. Choularton, M. Bailey, M. Todd, D. Kniveton, and C. C. Venton, 28 2018: *Implementing forecast-based early action at scale*.
- Willemen, L., B. Burkhard, N. Crossman, E. G. Drakou, and I. Palomo, 2015: Editorial: Best practices for mapping ecosystem services. *Ecosystem Services*.
- Willenbockel, D., 2012: Extreme weather events and crop price spikes in a changing climate.

 Illustrative global simulation scenarios.
- Williams, A. P., and J. T. Abatzoglou, 2016: Recent Advances and Remaining Uncertainties in Resolving Past and Future Climate Effects on Global Fire Activity. *Curr. Clim. Chang. Reports*, 2, 1–14, doi:10.1007/s40641-016-0031-0.
- Williams, B. K., 2011: Adaptive management of natural resources-framework and issues. *J. Environ. Manage.*, **92**, 1346–1353, doi:10.1016/j.jenvman.2010.10.041.
- 38 Williams, D. A., and K. E. Dupuy, 2018: Will REDD+ Safeguards Mitigate Corruption? Qualitative Evidence from Southeast Asia. *J. Dev. Stud.*, 1–16, doi:10.1080/00220388.2018.1510118. https://www.tandfonline.com/doi/full/10.1080/00220388.2018.1510118 (Accessed November 2, 2018).
- Williams, S. E., E. Bolitho, and S. Fox, 2003: Climate change in Australian tropical rainforests: an impending environmental catastrophe. *Proc. R. Soc. London. Ser. B Biol. Sci.*, **270**, 1887–1892, doi:10.1098/rspb.2003.2464. http://www.royalsocietypublishing.org/doi/10.1098/rspb.2003.2464 (Accessed April 14, 2019).
- Williamson, T. B., and H. W. Nelson, 2017: Barriers to enhanced and integrated climate change adaptation and mitigation in Canadian forest management. *Can. J. For. Res.*, doi:10.1139/cjfr-

- 1 2017-0252.
- Wilson, G. L., B. J. Dalzell, D. J. Mulla, T. Dogwiler, and P. M. Porter, 2014: Estimating water quality effects of conservation practices and grazing land use scenarios. *J. Soil Water Conserv.*, doi:10.2489/jswc.69.4.330.
- Wilson, R. S., and Coauthors, 2016: A typology of time-scale mismatches and behavioral interventions to diagnose and solve conservation problems. *Conserv. Biol.*, **30**, 42–49, doi:10.1111/cobi.12632.
- Win, Z. C., N. Mizoue, T. Ota, T. Kajisa, S. Yoshida, T. N. Oo, and H.-O. Ma, 2018: Differences in consumption rates and patterns between firewood and charcoal_ A case study in a rural area of Yedashe Township, Myanmar. *Biomass and Bioenergy*, **109**, 39–46, doi:10.1016/j.biombioe.2017.12.011. https://doi.org/10.1016/j.biombioe.2017.12.011 (Accessed April 15, 2019).
- Winemiller, K. O., and Coauthors, 2016: DEVELOPMENT AND ENVIRONMENT. Balancing hydropower and biodiversity in the Amazon, Congo, and Mekong. *Science*, **351**, 128–129, doi:10.1126/science.aac7082. http://www.ncbi.nlm.nih.gov/pubmed/26744397 (Accessed May 25, 2018).
- Winickoff, D. E., and M. Mondou, 2017: The problem of epistemic jurisdiction in global governance:

 The case of sustainability standards for biofuels. *Soc. Stud. Sci.*, **47**, 7–32, doi:10.1177/0306312716667855. https://doi.org/10.1177/0306312716667855 (Accessed April 12, 2019).
- Wise, R. M., I. Fazey, M. Stafford Smith, S. E. Park, H. C. Eakin, E. R. M. Archer Van Garderen, and B. Campbell, 2014: Reconceptualising adaptation to climate change as part of pathways of change and response. *Glob. Environ. Chang.*, **28**, 325–336, doi:10.1016/j.gloenycha.2013.12.002.
- —, J. R. A. Butler, W. Suadnya, K. Puspadi, I. Suharto, and T. D. Skewes, 2016: How climate compatible are livelihood adaptation strategies and development programs in rural Indonesia? *Clim. Risk Manag.*, **12**, doi:10.1016/j.crm.2015.11.001.
- Wittmann, M., S. Chandra, K. Boyd, and C. Jerde, 2016: Implementing invasive species control: a case study of multi-jurisdictional coordination at Lake Tahoe, USA. *Manag. Biol. Invasions*, doi:10.3391/mbi.2015.6.4.01.
- Wodon, Q., and H. Zaman, 2010: Higher Food Prices in Sub-Saharan Africa: Poverty Impact and Policy Responses. *World Bank Res. Obs.*, **25**, 157–176, doi:10.1093/wbro/lkp018.
- Woodward, M., Z. Kapelan, and B. Gouldby, 2014: Adaptive flood risk management under climate change uncertainty using real options and optimisation. *Risk Anal.*, **34**.
- Woolf, D., D. Solomon, and J. Lehmann, 2018: Land restoration in food security programmes: synergies with climate change mitigation. *Clim. Policy*, 1–11, doi:10.1080/14693062.2018.1427537.
- 36 https://www.tandfonline.com/doi/full/10.1080/14693062.2018.1427537 (Accessed May 24, 2018).
- Woollen, E., and Coauthors, 2016: Charcoal production in the Mopane woodlands of Mozambique:
 what are the trade-offs with other ecosystem services? *Philos. Trans. R. Soc. B Biol. Sci.*, **371**,
 40 20150315, doi:10.1098/rstb.2015.0315.
 http://rstb.royalsocietypublishing.org/lookup/doi/10.1098/rstb.2015.0315 (Accessed May 18,
 2018).
- World Bank., 2009a: Environmental crisis or sustainable development opportunity?

 http://siteresources.worldbank.org.ezp.sub.su.se/EXTAFRREGTOPENERGY/Resources/71730

 5-1355261747480/World_Bank_Transforming_the_Charcoal_Sector_in_Tanzania.pdf
- 46 (Accessed April 5, 2019).
- 47 —, 2009b: Environmental crisis or sustainable development opportunity?
- 48 World Bank, 2018: The State of Social Safety Nets 2018. Washington, DC.,

Subject to Copy-editing

- 1 https://openknowledge.worldbank.org/handle/10986/29115.
- World Food Programme, 2018: Food Security Climate REsilience Facility (FoodSECuRE).
- World Health Organization, 2014: Quantitative risk assessment of the effects of climate change on selected causes of death, 2030s and 2050s. World Health Organization,
- 5 http://apps.who.int/iris/bitstream/10665/134014/1/9789241507691_eng.pdf (Accessed December 29, 2017).
- Wreford, A., and A. Renwick, 2012: Estimating the costs of climate change adaptation in the agricultural sector. *CAB Rev. Perspect. Agric. Vet. Sci. Nutr. Nat. Resour.*, 7, doi:10.1079/PAVSNNR20127040.
- Wreford, A., A. Ignaciuk, and G. Gruère, 2017: Overcoming barriers to the adoption of climate-friendly practices in agriculture. *OECD Food, Agric. Fish. Pap.*, **101**, doi:10.1787/97767de8-en.
- Wu, X., Y. Lu, S. Zhou, L. Chen, and B. Xu, 2016: Impact of climate change on human infectious diseases: Empirical evidence and human adaptation. *Environ. Int.*, **86**, 14–23, doi:10.1016/J.ENVINT.2015.09.007.
- https://www.sciencedirect.com/science/article/pii/S0160412015300489 (Accessed October 1, 2018).
- Wunder, S., and R. Bodle, 2019: Achieving land degradation neutrality in Germany: Implementation process and design of a land use change based indicator. *Environ. Sci. Policy*, **92**, 46–55, doi:10.1016/J.ENVSCI.2018.09.022.
- 20 https://www.sciencedirect.com/science/article/pii/S146290111830652X (Accessed April 24, 2019).
- Xu, J., E. T. Ma, D. Tashi, Y. Fu, Z. Lu, and D. Melick, 2005: Integrating sacred knowledge for conservation: Cultures and landscapes in Southwest China. *Ecol. Soc.*, doi:10.5751/ES-01413-100207.
- Yamagata, Y., N. Hanasaki, A. Ito, T. Kinoshita, D. Murakami, and Q. Zhou, 2018: Estimating water—food—ecosystem trade-offs for the global negative emission scenario (IPCC-RCP2.6). *Sustain. Sci.*, doi:10.1007/s11625-017-0522-5.
- Yamana, T. K., A. Bomblies, and E. A. B. Eltahir, 2016: Climate change unlikely to increase malaria burden in West Africa. *Nat. Clim. Chang.*, **6**, 1009–1013, doi:10.1038/nclimate3085. http://www.nature.com/doifinder/10.1038/nclimate3085 (Accessed December 29, 2017).
- Yami, M., C. Vogl, and M. Hauser, 2009: Comparing the Effectiveness of Informal and Formal Institutions in Sustainable Common Pool Resources Management in Sub-Saharan Africa. *Conserv. Soc.*, **7**, 153, doi:10.4103/0972-4923.64731.
- 34 —, —, and —, 2011: Informal institutions as mechanisms to address challenges in communal 35 grazing land management in Tigray, Ethiopia. *Int. J. Sustain. Dev. World Ecol.*, **18**, 78–87, 36 doi:10.1080/13504509.2010.530124.
- Yang, J., H. Tian, B. Tao, W. Ren, J. Kush, Y. Liu, and Y. Wang, 2014a: Spatial and temporal patterns of global burned area in response to anthropogenic and environmental factors: Reconstructing global fire history for the 20th and early 21st centuries. *J. Geophys. Res. Biogeosciences*, 119, 249–263, doi:10.1002/2013JG002532. http://doi.wiley.com/10.1002/2013JG002532 (Accessed April 14, 2019).
- 42 —, —, —, —, and —, 2014b: Spatial and temporal patterns of global burned 43 area in response to anthropogenic and environmental factors: Reconstructing global fire history 44 for the 20th and early 21st centuries. *J. Geophys. Res. Biogeosciences*, **119**, 249–263, 45 doi:10.1002/2013JG002532.
- 46 Yang, W., and Q. Lu, 2018: Integrated evaluation of payments for ecosystem services programs in China: a systematic review. *Ecosyst. Heal. Sustain.*, doi:10.1080/20964129.2018.1459867.
- 48 Youn, S.-J., W. W. Taylor, A. J. Lynch, I. G. Cowx, T. D. Beard Jr, D. Bartley, and F. Wu, 2014: Inland

- capture fishery contributions to global food security and threats to their future. *Glob. Food Sec.*, **3**, 142–148.
- Young, H. S., and Coauthors, 2017a: Interacting effects of land use and climate on rodent-borne pathogens in central Kenya. *Philos. Trans. R. Soc. B Biol. Sci.*, **372**, 20160116, doi:10.1098/rstb.2016.0116.
- http://rstb.royalsocietypublishing.org/lookup/doi/10.1098/rstb.2016.0116 (Accessed April 23, 2019).
- 8 —, and Coauthors, 2017b: Interacting effects of land use and climate on rodent-borne pathogens in central Kenya. *Philos. Trans. R. Soc. B Biol. Sci.*, doi:10.1098/rstb.2016.0116.
- Young, O. R., 2017a: Governing Complex Systems. Social Capital for the Anthropocene.
 MassachusettsInstitute of Technology, Massachusetts,.
- 12 —, 2017b: Beyond Regulation: Innovative strategies for governing large complex systems. *Sustain.*, doi:10.3390/su9060938.
- Yousefpour, R., and M. Hanewinkel, 2016: Climate Change and Decision-Making Under Uncertainty.

 Curr. For. Reports, 2, 143–149, doi:10.1007/s40725-016-0035-y. http://dx.doi.org/10.1007/s40725-016-0035-y.
- Yumkella, K. K., and P. T. Yillia, 2015: Framing the Water-energy Nexus for the Post-2015

 Development Agenda. *Aquat. Procedia*, **5**, 8–12, doi:https://doi.org/10.1016/j.aqpro.2015.10.003.

 http://www.sciencedirect.com/science/article/pii/S2214241X15002813.
- Zahawi, R. A., J. L. Reid, and K. D. Holl, 2014: Hidden costs of passive restoration. *Restor. Ecol.*, 22, 284–287.
- Zahran, S., S. D. Brody, W. E. Highfield, and A. Vedlitz, 2010: Non-linear incentives, plan design, and flood mitigation: The case of the Federal Emergency Management Agency's community rating system. *J. Environ. Plan. Manag.*, doi:10.1080/09640560903529410.
- Zanzanaini, C., B. T. Trần, C. Singh, A. Hart, J. Milder, and F. DeClerck, 2017: Integrated landscape initiatives for agriculture, livelihoods and ecosystem conservation: An assessment of experiences from South and Southeast Asia. *Landsc. Urban Plan.*, doi:10.1016/j.landurbplan.2017.03.010.
- Zarfl, C., A. E. Lumsdon, J. Berlekamp, L. Tydecks, and K. Tockner, 2014: A global boom in hydropower dam construction. *Aquat. Sci.*, 77, 161–170, doi:10.1007/s00027-014-0377-0.
- Zeng, Z., J. Liu, P. H. Koeneman, E. Zarate, and A. Y. Hoekstra, 2012: Assessing water footprint at river basin level: a case study for the Heihe River Basin in northwest China. *Hydrol. Earth Syst. Sci.*, **16**, 2771–2781, doi:10.5194/hess-16-2771-2012. https://www.hydrol-earth-syst-sci.net/16/2771/2012/ (Accessed April 14, 2019).
- Zhang, J., C. He, L. Chen, and S. Cao, 2018a: Improving food security in China by taking advantage of marginal and degraded lands. *J. Clean. Prod.*, doi:10.1016/j.jclepro.2017.10.110.
- Zhang, W., T. Zhou, L. Zou, L. Zhang, and X. Chen, 2018b: Reduced exposure to extreme precipitation from 0.5 °C less warming in global land monsoon regions. *Nat. Commun.*, **9**, 3153, doi:10.1038/s41467-018-05633-3. http://www.nature.com/articles/s41467-018-05633-3 (Accessed April 12, 2019).
- Zhao, C., and Coauthors, 2017: Temperature increase reduces global yields of major crops in four independent estimates. *Proc. Natl. Acad. Sci.*, doi:10.1073/pnas.1701762114.
- Zhao, L., M. Oppenheimer, Q. Zhu, J. W. Baldwin, K. L. Ebi, E. Bou-Zeid, K. Guan, and X. Liu, 2018:
 Interactions between urban heat islands and heat waves. *Environ. Res. Lett.*, 13, doi:10.1088/1748-9326/aa9f73.

- Zheng, H., and Coauthors, 2016: Using ecosystem service trade-offs to inform water conservation policies and management practices. *Front. Ecol. Environ.*, **14**, 527–532.
- Ziv, G., E. Baran, S. Nam, I. Rodríguez-Iturbe, and S. A. Levin, 2012: Trading-off fish biodiversity, food security, and hydropower in the Mekong River Basin. *Proc. Natl. Acad. Sci.*, **109**, 5609–5614.
- Zomer, R. J., A. Trabucco, D. A. Bossio, and L. V. Verchot, 2008: Climate change mitigation: A spatial analysis of global land suitability for clean development mechanism afforestation and reforestation. *Agric. Ecosyst. Environ.*, **126**, 67–80, doi:10.1016/j.agee.2008.01.014. http://www.cgiar-csi.org/wp-content/uploads/2012/11/Zomer-et-al-2008-A-Spatial-Analysis-of-Global-Land-Suitability-for-Clean-Development-Mechanism-Affresotation-and-Reforestation.pdf (Accessed May 18, 2018).
- Zoogah, D. B., M. W. Peng, and H. Woldu, 2015: Institutions, Resources, and Organizational Effectiveness in Africa. *Acad. Manag. Perspect.*, **29**, 7–31, doi:10.5465/amp.2012.0033.
- Zulu, L. C., and R. B. Richardson, 2013a: Charcoal, livelihoods, and poverty reduction: Evidence from sub-Saharan Africa. *Energy Sustain. Dev.*, 17, 127–137, doi:10.1016/j.esd.2012.07.007. http://dx.doi.org/10.1016/j.esd.2012.07.007 (Accessed April 14, 2019).
- 17 —, and —, 2013b: Charcoal, livelihoods, and poverty reduction: Evidence from sub-Saharan Africa. *Energy Sustain. Dev.*, **17**, 127–137, doi:10.1016/j.esd.2012.07.007.
- ScienceDirect Articles Related To: How the characteristics of innovations impact their adoption: An exploration of climate-smart agricultural innovations in South Africa Original Research ArticleJournal of Cleaner Production, Volume 172, 20 January 2018, Pages 3825-3840. http://www.sciencedirect.com/science?_ob=ArticleListURL&_method=list&_ArticleListID=- 1247310770&_sort=v&_st=17&view=c&_origin=related_art&panel=citeRelatedArt&_mlktTyp e=Journal&md5=4504f38f5b3851b78a50c7192af6a30d&searchtype=a (Accessed December 29, 2017).

References to be included in bibliography using Mendeley for the cross chapter box on Indigenous and Local Knowledge

- Altieri, Miguel A., and Clara I. Nicholls. 2017. The adaptation and mitigation potential of traditional agriculture in a changing climate. *Climatic Change* 140.1:33–45
- Brondizio, Eduardo S., and François-Michel Le Tourneau. 2016. Environmental governance for all. *Science* 352.6291: 1272–1273.
- Cochran, Ferdooz V., Nathaniel A. Bronsell, Aloisio Cabalzar, et al. 2015. Indigenous ecological calendars define scales for climate change and sustainability assessments. *Sustainability Science* 11.1: 69–89.
- Ens, Emilie J., Pentina Pert, Philip A. Clarke, et al. 2015. Indigenous biocultural knowledge in ecosystem science and management: Review and insight from Australia. *Biological Conservation* 181:133–149.
- Falkowski, Tomasz B., Stewart A. W. Diemont, Adolfo Chankin, and David Douterlungne. 2016.
 Lacandon Maya traditional ecological knowledge and rainforest restoration: Soil fertility beneath six agroforestry system trees. *Ecological Engineering* 92:210–217.
- Gómez-Baggethun, E., et al. 2010. Traditional Ecological Knowledge Trends in the Transition to a Market Economy: Empirical Study in the Doñana Natural Areas. *Conservation Biology*, 24.
- Janif, Shaiza Z., Patrick D. Nunn, Paul Geraghty, William Aalbersberg, Frank R. Thomas, and
 Mereoni Camailakeba. 2016. Value of traditional oral narratives in building climate-change
- resilience: Insights from rural communities in Fiji. *Ecology and Society* 21.2: art7.
- Kimmerer, Robin Wall. 2000. Native knowledges for native ecosystems. *Journal of Forestry* 98.8: 4–9.
- 49 Krätli, S. (2008). Cattle breeding, complexity and mobility in a structurally unpredictable
- environment: the WoDaaBe herders of Niger. *Nomadic Peoples*, 12(1), 11-41.

2627

28

- McCarter, Joe, et al. "The Challenges of Maintaining Indigenous Ecological Knowledge." *Ecology* and Society, vol. 19, no. 3, 2014.
- Myers, Fred. 1991. *Pintupi country, Pintupi self: Sentiment, place, and politics among western desert aborigines.* Berkeley: Univ. of California Press
- 5 Orlove, Ben, Carla Roncoli, Merit R. Kabugo, and Abushen Majugu. 2010. Indigenous climate
- knowledge in southern Uganda: The multiple components of a dynamic regional system. *Climatic Change* 100.2: 243–265.
- Oteros-Rozas, E., et al. 2013. Traditional Ecological Knowledge Among Transhumant Pastoralists in Mediterranean Spain: Learning for Adaptation to Global Change. *Ecology and Society* 18 (3).
- Pungetti, Gloria, Gonzalo Oviedo, and Della Hooke. 2012. *Sacred species and sites: Advances in biocultural conservation*. Cambridge, UK: Cambridge Univ. Press
- Richards, Paul. 1985. *Indigenous agricultural revolution: Ecology and food production in West Africa*. Boulder, CO: Westview
- Spoon, Jeremy. "Quantitative, Qualitative, and Collaborative Methods: Approaching Indigenous Ecological Knowledge Heterogeneity." *Ecology and Society* 19, no. 3 (2014): art33. http://www.ecologyandsociety.org/vol19/iss3/art33/.
- Stringer L, Dyer J, Reed MS, Dougill AJ, Twyman C, Mkwambisi D. 2009. Adaptations to climate change, drought and desertification: insights to enhance policy in southern Africa. *Environmental Science and Policy*. 12(7), pp. 748-765.
- Stringer LC, Quinn CH, Le HTV, Msuya F, Pezzuti J, Dallimer M, Afionis S, Berman R, Orchard SE, Rijal M. 2018. A new framework to enable equitable outcomes: resilience and nexus approaches combined. *Earth's Future*. 6(6), pp. 902-918
- Tengö, Maria, Eduardo S. Brondizio, Thomas Elmqvist, Pernilla Maler, and Marja Spierenburg. 2014. Connecting diverse knowledge systems for enhanced ecosystem governance: The multiple evidence base approach. *Ambio* 43.5: 579–591.
- Usher, Peter J. 2000. Traditional ecological knowledge in environmental assessment and
 management. *Arctic* 53.2: 183–193
- White, J., & Morton, J. (2005). Mitigating impacts of HIV/AIDS on rural livelihoods: NGO experiences in sub-Saharan Africa. *Development in Practice*, 15(2), 186-199.

Supplementary Material

- 2 Additional material on Section 7.3.2 in separate file.
- 3 Additional material from Section 7.3.4:

5 Table 7.1 Appendix

Land-Climate-Society interaction Hazard	Exposure	Vulnerability	Risk	Policy Response (Indicative)	References
Inefficient carbon capture and storage	Global	Developing countries	 Disincetivising low carbon pathways/renewables Loss of water resources, biodiversity and ecosystemservices Dangerous climate change ie SSP2 and SSP3 pathways 	Certification Transdisciplinary research on feasibility and pilot projects	(Smith et al. 2016; Fuss et al. 2014; Torvanger 2019b)
Increasing incidences of wildfires at the wildland-urban interface	USA, Canada, Australia	Peri-urban communities next to forests	• Loss of life and property	 Willingness to pay for prescribed fire Local early warning and communication Wildlife frequency and risk mapping 	(Abatzoglou and Williams 2016; Gan et al. 2014; Kaval et al. 2007; Mozumder et al. 2009; Brenkert— Smith et al. 2006)(Radeloff et al. 2018)
			•	•	

Chapter 7

Land-Climate-Society interaction Hazard	Exposure	Vulnerability	Risk	Policy Response	References
				(Indicative)	
Use of land for renewable energy	India, China, semi-arid regions	Pastoralists Farmers Biodiversity	• Loss of biodiversity and ecosystem services	• See 7.6.6	See 7.6.6
			•	•	
			•	•	
Urban air pollution from surrounding land-use	Urban centres existing and emerging in developing countries	Marginalized communities, pedestrians, commuters, street vendors, children	Health riskallergic respiratory diseases	 Air pollution regulation Fuel conversion to clean energy Incentives to reduce crop stubble burning 	(Sharma et al., 2013, D'Amato et al., 2010)
Sewere weather hazards for cultural heritage (sensitive historic material)	Regions with increase precipitation Increase in the freezethaw cycle in northern regions	Buildings and sites in areas with increasing intensities of rain and humidity	• Loss of culture and identity	• Restoration and protection measures incorporated in regulations and management plan	(Ses ana et al, 2018, Sabbioni et al., 2008)
	Extreme heat and drought in dry area				
	Lands lide and				

Final Government Distribution Chapter 7 IPCC SRCCL

Land-Climate-Society interaction Hazard	Exposure	Vulnerability	Risk	Policy Response	References
				(Indicative)	
	groundwater flooding				